

	H. E.	M.	Visitor		Jonah	VS.	L	ittle	Snak	e Rive Home	r		
Overall F	Record	Now	<u>7-3</u> Stac	lium	War Me	emoria	1 Sta	dium		Overall	Record	Now	10-0
Date <u>1</u>	1-12	_ Yr. <u>10</u>)_Site_Lara	amie,	Wyomin (City	ng ⁄, State)		-	Atter	ndance _	-		
Score	by Qı	uarters		1	2	3	4	ОТ	ОТ	OT	ОТ	F	inal
(∨) _{н.е.м.} 0 6 6							0					/	12
(H) Little Snake River 12 24 25 6												6	57
Sample: FSU	1	7:43	John Sr	nith 36 F	Pass from	m Bill Jo	ones	Т	im Brov	wn Kick	7-6	54	7-0
(Team)	(Qtr.)	(Time Left)	(Scoring						(Conve	rsion)	(Dri Plays-	ve	(Score)
LSR	1		Rietve	1011	yd r	eust	1	Fa	iled				6-0
LSR	1		Read	41	id R	eust	``	FO	ilea	L			12-0
LSR	2		Stante	and a			4	FC	rilea	d			18-0
-SR	2		Engell	math	, and the second se	5 I		NFO	ilea	1			24-0
4EM	2		Long to	Hoh	n 46	vd R	1 (rile				24-6
.5R	2		Rietve		1 4	deu	tý.		aile				30-6
LSR	2		D. Will	e in	t. 3) yd	eus	FC	rilea	1			36-6
LSR	3		Encelha	Wat and	n Stri	vole	15. v	- FA	ilec	ł			42-6
SR	3		Rietvel	d-toi	Ence	hart	oassi	Pas	6 CON	nplet ip to	e Lee		49-0
HEM	3		Long to	Puck	ut:	5yd	<i>w</i>	Fa	ileo	ĺ			49-1
_SR	3	·	Engelh	art-	+oD	, Will	le 32	xHFO	úlea	1			55-
-SR	3		Lee th	Dyd	pur	et pl	tur	hFC	ilea	c			61-1
_SR	4		Rietvei	dil	yd k	eust		Fo	ulea	1			67-1
		-		• • • • • • • • • • • • • • • • • • • 	<u>.</u>	· · · · · · · · · · · · · · · · · · ·							
ne of Ga	ame: Ki Myro	ckoff	12:00 (R); Dave	End of Beem	Game_ er (U)]:): Sta	54 n Lun	Tot	al Elaps	sed Time	Warde	<u>54</u>	(11):

-03

NCAA® FINAL TEAM STATISTICS

36

40

79

30

1+d

	H.E.M.	Little Snake River
	Visitor	Home
First Downs.	9	18
Rushing	3	14
Passing.	5	. 4
Penalty		. 0
Rushing Attempts	20	.33
Yards Gained Rushing	64	362
Yards Lost Rushing.	13	.7
Net Yards Rushing	61	355
Net Yards Passing	148	100
Passes Attempted	33	8
Passes Completed	16	5
Had Intercepted	2	0
Total Offensive Plays	53	41
Total Net Yards	199	455
Average Gain Per Play	3.8	11.1
Fumbles: Number—Lost	3-1	1-0
Penalties: Number—Yards	3 - / 2	3-34
Number of Punts—Yards	4-156	$\circ - \circ$
Average Per Punt	39	\bigcirc
Punt Returns: Number—Yards	0-0	1 - 4
Kickoff Returns: Number—Yards	7-119	3-70
Interception Returns: Number—Yards	0 = 0	2 - 30
*Fumble Returns: Number—Yards	0 - 0	0 - 0
**Time of Possession		
Third-Down Conversions (Include overtimes)	of	of
Fourth-Down Conversions (Include overtimes)	of	of
Sacks By: Number—Yards		

*Record only fumbles (includes backward passes) returned for yardage. **Time of Possession does not include overtime periods and should total 60 minutes.

NCAA® FINAL INDIVIDUAL STATISTICS

	H.E.M.										
		V	isitor								
Rushing		Att.	Gai	n	Lost	Net	TD	Long			
5 PUCKL	tt	13	2		2	25	10	7			
17 Hohn		3	23		<u> </u>	23	0	11			
TLong		def	12	›	5	8	\Box	8			
0								_			
							+				
							+				
				+							
Totals		20	6.5	3	7	48	\Box				
Passing	Att	CompI	5	Yard	is T	40.	ong	Sacks			
7 Long		-16- c		14		di	Hol				
BRichards		-/-(r B	0		0				
Totals] 34 ·	-[7-]	21	46	5	24	6				
Pass Receivi	ng		No).	Yar	ds	TD	Long			
17Hohn			6	5		<u>§</u>	1	46			
43 Housta	> 11	·····	4		26	2	0	12			
5 FUCKA	<u>-11</u>		12		21	5	\bigcirc	17			
L. A. Start Start Street, 500-30	Ď				Baser all						
	····										
Totals			.17		14	8 c	2				
Punting			No		Yard	ls A	Avg.	Long			
MHohn			4		156	2 5	39	hf the			
Totals			he		15	63	9	45			
Field Goals											
(After player's nan	ne list d	istances	sofea	ach	attem	npt and	d circ	le FGs			
Made, e.g., 46- (2	(35- رق Pur		i	Kicka	offe	In	t. Pas	2000			
All Returns*	Pur No. Yds				ons s. LF			sses s. LP			
GEDRER			2	S.							
Hohn		-		8	3-	-	-				
		-									
	-						-				

ſ

Little Snake River Home Rushing Att. Gain Lost Net ΤD Long 21 Rietveld 218 20 19 and 211 3 19 Stanley 104 60 2 104 0 1 32 Ready -main 0 1 1 53 55 D. Wille 18 18 0 0 and a 21 16 Quinteros 2) 0 0 10 Engelhaet engener Engener \mathcal{D} and the $D \cap$ **Wal** 362 7 Q 12) 26-6-Totals Long Passing Att.-Comp.-Int. Yards TD Long Sacks 6-4-3 32 6 Engelhart and the second 71 21 Rietveld 2-1 20 - \mathcal{O} 29 _ - 5- 0 100 8 hearing Totals Pass Receiving No. Yards Long TD 19 Stanley 30 16 2 2 25 D. Wille en for 41 1 3 29 Enachard 20 M 1 Totals 5 Lf 100 Punting No. Yards Avg. Long Totals **Field Goals** (After player's name list distances of each attempt and circle FGs Made, e.g., 46- (23) -35) Punts Kickoffs Int. Passes All Returns* No. Yds. LP No. Yds. LP No. Yds. LP

-

Lee		40	40	1	-24			-	
Stanley				2	- 55	23	·	-	
D.Wille							2.	30	30
· · · · · · · · · · · · · · · · · · ·							'	•	
					575				
Totals	1	40		3	.79		æ.	. 30	
10(213									

*Fumble Returns listed on Defensive Statistics Chart. NCAA 15830-6/01

Totals

- ____

7-119

Copyright 2001 National Collegiate Athletic Association

NCAA® DEFENSIVE STATISTICS TEAM: Little Snake River Purple

-29

Solo	Tackle		TFL-	* FR -	Pass	Pass	Pass	
Solo							Coolis	
1	AT	Total	Yds.	Yds.	Int Yds	Def.	Sacks Yds. 1-	Other
4	3	7	1-6	1-14	_1_14	1	5	
)								
111	18	per						
		5						
	<u> </u>							ð
		1						
-								
TTA II	me	12						
1		8	1-3					
	I							
	118	3						
11	1	3				١	1-62	
139		Ч				11		
11#1	ġ j	6				l		
1	١	2	(-1		- 30 TE	1	[
	1							
11	1112	6						
							1	
	1							1
								1
								+
_								<u> </u>
								1
		1						<u> </u>
								+
								+
								+
for	- Takes Loss	Fumble Recovery	Pass Interceptic	Passes	Sacks- Pass	BP = Blo	cked Punt	
	/### /### //### // // // // // /	111 11 111 11 111 11 111 14 111 14 111 14 111 11 111 11 111 11 111 11 111 11 111 11 111 11 111 111 <	III IN S III IN S INNI IN S INNI IN S IN IN S IN IN S IN IN S IN IN S III IN S III IN S III IN S IIII IN S IIII IN S IIII IN S IIIII IN S IIIIIIIIIIIIIIIIIIIIIIIIIIIIIIIIIIII	III III III III III III III IIII IVALI IVALI IVALI IVALI IVALI IVALI IVALI IVALI	III II I I III I I I III I I I INI II I I INI II I I INI II I I INI III I I III I I I III I I I III I I I III I I I IIII I I I IIIIIIIIIIIIIIIIIIIIIIIIIIIIIIIIIIII	111 11 S	111 11 5 1 1 111 1 1 1 1 1 111 1 1 1 1 1 111 1 1 1 1 1 111 3 1 1 1 1 111 3 1 1 1 1 111 3 1 1 1 1 111 3 1 1 1 1 111 1 1 1 1 1 1 111 1 1 1 1 1 1 111 1 1 1 1 1 1 111 1 1 1 1 1 1 1 11 1	111 11 1

* Record only fumbles (includes backward passes) returned

NCAA® DEFENSIVE STATISTICS

-89

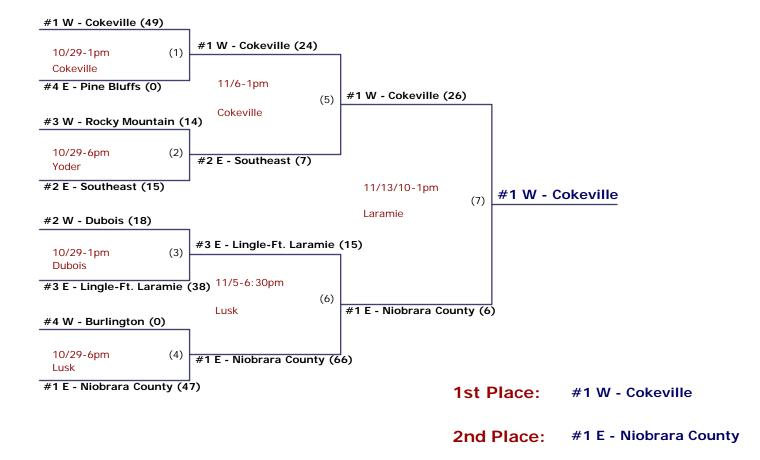
TEAM: HEM		$ \omega $	nite							
			Tackles	5	TFL-	* FR -	Pass	Pass	Pass	
Sample:		Solo	AT	Total	Yds.	Yds.	Int Yds	Def.	Sacks Yds. 1-	Other
55 Jones, R.	LB	4	3	7	1-6	1-14	1-14	1	5	
(No.) (Player)	/(Pos.)									
1 Tomkins, Roy	CB	54	111	R					1	
5 Puckett, Ryan	LB	1		5						
7 Long, Mitch	LB	/	1	2						
11 George, Charlie	СВ		1/11	11				ļ,	·,	
13 Richardson, Rylie	CB		1/1 1	5						
17 Hohn, Raymond	DE	1HL	8	6						
19 Griffith, Joe	CB							ļ		
21 Tolbert, Josh	CB		١	1						
43 Houston, Wyatt	LB	11		2	1-7					
44 Palm, Quade	DL									
53 Benefield, Kyle	LB	1111	11	6	1-6					
64 Gonzales, Paul	DL									
65 Irene, Justin	DL									
67 Ramsey, Nate	NG									
68 Barger, Garrett	DL		1							
					l					
· · · · · · · · · · · · · · · · · · ·								1		
	,,,							1		
		<u>``</u>						1	1	
									+	
								1		
								-		
					<u> </u>					
		<u> </u>								
Legend: Solo - Unassisted AT - Assis	ted Tot-	TFL Yds	- Takes	FR-Yds -	Pass Int	Pass Def	Pass	Other -	<u></u>	l
Tackles Tackles	Total Tackles	for	Loss	Fumble	Pass Interceptio	Passes	Sacks- Pass Sacks- Yards	FF = For BP = Blo BF = Blo	ced Fumble cked Punt cked Field cked Extra	Goal

* Record only fumbles (includes backward passes) returned



2010 State 1A - 11 Man Football Championship Bracket





Scoring Summary (Final) Niobrara Co. Tigers vs Cokeville Panthers (Nov 13, 2010 at Laramie, Wyoming)

Niobrara Co. Tigers (10-1) vs. Cokeville Panthers (11-0) Date: Nov 13, 2010 • Site: Laramie, Wyoming • Stadium: War Memorial Stadium Attendance:

Score by Quarters	1	2	3	4	Total
Niobrara Co. Tigers	6	0	0	0	6
Cokeville Panthers	7	7	0	12	26

Qtr Time	Scoring Play	V-H
1st 07:58	NIOBRARA - DeGering, J. 10 yd run (Arnett, Tyler kick failed), 10-80 4:02	6 - 0
06:29	COKEHS - Maddock, C. 5 yd run (Henderson, A. kick), 4-63 1:29	6 - 7
2nd 00:31	COKEHS - Petersen, B. 1 yd run (Henderson, A. kick), 5-42 1:32	6 - 14
4th 04:32	COKEHS - Davis, D. 18 yd pass from Petersen, B. (Henderson, A. kick failed), 9-52 3:38	6 - 20
03:22	COKEHS - Davis, D. 22 yd run (Henderson, A. kick failed), 4-40 0:59	6 - 26

Kickoff time: 1:00 pm • End of Game: 3:12 pm • Total elapsed time: 2:12 Officials:

Temperature: 27 • Wind: 18mph • Weather: Cloudy

Team Statistics (Final) Niobrara Co. Tigers vs Cokeville Panthers (Nov 13, 2010 at Laramie, Wyoming)

	NIOBRAR	COKEHS
FIRST DOWNS	11	16
Rushing	9	12
Passing	1	2
Penalty	1	2
NET YARDS RUSHING	186	242
Rushing Attempts	47	52
Average Per Rush	4.0	4.7
Rushing Touchdowns	1	3
Yards Gained Rushing	197	257
Yards Lost Rushing	11	15
NET YARDS PASSING	8	51
Completions-Attempts-Int	1-4-2	2-3-0
Average Per Attempt	2.0	17.0
Average Per Completion	8.0	25.5
Passing Touchdowns	0	1
TOTAL OFFENSE YARDS	194	293
Total offense plays	51	55
Average Gain Per Play	3.8	5.3
Fumbles: Number-Lost	2-2	3-2
Penalties: Number-Yards	6-53	4-43
PUNTS-YARDS	4-155	2-102
Average Yards Per Punt	38.8	51.0
Net Yards Per Punt	38.8	51.0
Inside 20	0	1
50+ Yards	0	1
Touchbacks	0	0
Fair catch	0	0
KICKOFFS-YARDS	1-44	6-284
Average Yards Per Kickoff	44.0	47.3
Net Yards Per Kickoff	23.0	36.2
Touchbacks	0	1
Punt returns: Number-Yards-TD	0-0-0	1-0-0
Average Per Return	0.0	0.0
Kickoff returns: Number-Yds-TD	5-47-0	1-21-0
Average Per Return	9.4	21.0
Interceptions: Number-Yds-TD	0-0-0	2-10-0
Fumble Returns: Number-Yds-TD	0-0-0	0-0-0
Miscellaneous Yards	0	0
Possession Time	24:47	23:13
1st Quarter	9:14	2:46
2nd Quarter	6:30	5:30
3rd Quarter	6:21	5:39
4th Quarter	2:42	9:18
Third-Down Conversions	3 of 11	4 of 11
Fourth-Down Conversions	2 of 4	1 of 3
Red-Zone Scores-Chances	1-2	3-4
Touchdowns	1-2	3-4
Field goals	0-2	0-4
Sacks By: Number-Yards	0-0	1-8
PAT Kicks	0-1	2-4
Field Goals	0-0	0-0

Individual Statistics (Final) Niobrara Co. Tigers vs Cokeville Panthers (Nov 13, 2010 at Laramie, Wyoming)

Niobrara Co. Tigers

Cokeville Panthers

Rushing	No. Gain Loss Net TD Lg Avg	Rushing No. Gain Loss Net TD Lg Avg
DeGering, J.	25 84 0 84 1 15 3.4	Thornock, K. 13 98 0 98 0 24 7.5
Hladky, Ľ.	9 66 11 55 0 26 6.1	Maddock, C. 22 90 3 87 1 18 4.0
Smith, D.	8 32 0 32 0 9 4.0	Petersen, B. 14 42 12 30 1 12 2.1
Thurston, A.	4 14 0 14 0 4 3.5	Davis, D. 2 24 0 24 1 22 12.0
Larson, C.	<u>1 1 0 1 0 1 1.0</u>	<u>Teichert, Bron. 1 3 0 3 0 3 3.0</u>
Totals	47 197 11 186 1 26 4.0	Totals 52 257 15 242 3 24 4.7
Passing	C-A-I Yds TD Long Sack	Passing C-A-I Yds TD Long Sack
Hladky, L.	1-3-1 8 0 8 1	Petersen, B. 2-3-0 51 1 33 0
Larson, C.	0-1-1 0 0 0 0	Totals 2-3-0 51 1 33 0
Totals	1-4-2 8 0 8 1	
Receiving	No. Yards TD Long	Receiving No. Yards TD Long
Johnson, T.	1 8 0 8	Davis, D. 2 51 1 33
Totals	1 8 0 8	Totals 2 51 1 33
Punting	No. Yds Avg Long In20 TB	Punting No. Yds Avg Long In20 TB
Smith, D.	<u>4 155 38.8 42 0 0</u>	Maddock, C. 2 102 51.0 55 1 0
Totals	4 155 38.8 42 0 0	Totals 2 102 51.0 55 1 0
Totals	Punt Kickoff Intercept	Totals 2 102 51.0 55 1 0 Punt Kickoff Intercept
Returns	Punt Kickoff Intercept No Yds Lg No Yds Lg No Yds Lg	Punt Kickoff Intercept <u>Returns No Yds Lg No Yds Lg No Yds Lg</u>
	PuntKickoffInterceptNo YdsLgNo YdsLg000100	Punt Kickoff Intercept
Returns	Punt Kickoff Intercept No Yds Lg No Yds Lg 0 0 0 1 0 0 0 0 0 0 0 1 0 0 0 0 0 0 0 1 0 0 0 0	Punt Kickoff Intercept Returns No Yds Lg No Yds Lg No Yds Lg Maddock, C. 1 0 0 1 21 1 0 0 Petersen, B. 0 0 0 0 0 1 10 10
Returns Larson, C.	Punt Kickoff Intercept No Yds Lg No Yds Lg No Yds Lg 0 0 0 1 0 0 0 0 0 0 0 1 0 0 0 0 0 0 0 1 0 0 0 0 0 0 0 3 47 17 0 0	PuntKickoffInterceptReturnsNo YdsLgNo YdsLgMaddock, C.101212110
Returns Larson, C. Thurston, A.	Punt Kickoff Intercept No Yds Lg No Yds Lg 0 0 0 1 0 0 0 0 0 0 0 1 0 0 0 0 0 0 0 1 0 0 0 0	Punt Kickoff Intercept Returns No Yds Lg No Yds Lg No Yds Lg Maddock, C. 1 0 1 21 1 0 0 Petersen, B. 0 0 0 0 1 10 10
Returns Larson, C. Thurston, A. DeGering, J.	Punt Kickoff Intercept No Yds Lg No Yds Lg No Yds Lg 0 0 0 1 0 0 0 0 0 0 0 1 0 0 0 0 0 0 0 1 0 0 0 0 0 0 0 3 47 17 0 0	Punt Kickoff Intercept Returns No Yds Lg No Yds Lg No Yds Lg Maddock, C. 1 0 0 1 21 1 0 0 Petersen, B. 0 0 0 0 0 1 10 10
Returns Larson, C. Thurston, A. DeGering, J. Totals Field goals	Punt Kickoff Intercept No Yds Lg No Yds Lg 0 0 0 1 0 0 0 0 0 0 0 1 0 0 0 0 0 0 0 1 0 0 0 0 0 0 0 3 47 17 0 0 0 0 0 0 5 47 17 0 0 0 0 0 0 5 47 17 0 0 0 Otr Time Dist Result Image: No Image: No	Returns No Yds Lg No Yds Lg No Yds Lg Maddock, C. 1 0 0 1 21 1 0 0 Petersen, B. 0 0 0 1 21 2 10 10 Totals 1 0 0 1 21 2 10 10
Returns Larson, C. Thurston, A. DeGering, J. Totals Field goals Kickoffs	Punt Kickoff Intercept No Yds Lg No Yds Lg 0 0 0 1 0 0 0 0 0 0 0 1 0 0 0 0 0 0 0 1 0 0 0 0 0 0 0 3 47 17 0 0 0 0 0 0 5 47 17 0 0 0 Qtr Time Dist Result Kesult Kesult	Punt Kickoff Intercept Returns No Yds Lg No Yds Lg No Yds Lg Maddock, C. 1 0 0 1 21 1 0 0 Petersen, B. 0 0 0 0 1 11 10 10 Totals 1 0 0 1 21 2 10 10 Field goals Qtr Time Dist Result Kickoffs No. Yards Avg TB OB
Returns Larson, C. Thurston, A. DeGering, J. Totals Field goals	Punt Kickoff Intercept No Yds Lg No Yds Lg 0 0 0 1 0 0 0 0 0 0 0 1 0 0 0 0 0 0 0 1 0 0 0 0 0 0 0 3 47 17 0 0 0 0 0 0 5 47 17 0 0 0 Qtr Time Dist Result Kesult Kesult	Punt Kickoff Intercept Returns No Yds Lg No Yds Lg No Yds Lg Maddock, C. 1 0 0 1 21 1 0 0 Petersen, B. 0 0 0 0 0 1 10 10 Totals 1 0 0 1 21 2 10 10 Field goals Qtr Time Dist Result Kickoffs No. Yards Avg TB OB
ReturnsLarson, C.Thurston, A.DeGering, J.TotalsField goalsKickoffsArnett, TylerAll-purpose	Punt Kickoff Intercept No Yds Lg No Yds Lg No Yds Lg 0 0 0 1 0 0 0 0 0 0 0 1 0 0 0 0 0 0 0 3 47 17 0 0 0 Ot 0 0 5 47 17 0 0 0 Ot 0 0 5 47 17 0 0 0 Ot 0 0 5 47 17 0 0 0 Ot 0 0 5 47 17 0 0 0 Ot 0 0 5 47 17 0 0 0 Mo Yards Avg TB OB 0 0 0 No Yards Avg FB IB OB 0 0 Run Rcv KR	Punt Kickoff Intercept Returns No Yds Lg No Yds Lg Maddock, C. 1 0 0 1 21 1 0 0 Petersen, B. 0 0 0 0 0 1 10 10 Totals 1 0 0 1 21 2 10 10 Field goals Otr Time Dist Result Result Kickoffs No. Yards Avg TB OB Henderson, A. 6 284 47.3 1 0 All-purpose Run Rcv KR PR IR Total
ReturnsLarson, C.Thurston, A.DeGering, J.TotalsField goalsKickoffsArnett, TylerAll-purposeDeGering, J.	Punt Kickoff Intercept No Yds Lg No Yds Lg No Yds Lg 0 0 0 1 0 0 0 0 0 0 0 1 0 0 0 0 0 0 0 3 47 17 0 0 0 Ot 0 0 5 47 17 0 0 0 Ot 0 0 5 47 17 0 0 0 Ot 0 0 5 47 17 0 0 0 Ot 0 0 5 47 17 0 0 0 Ot 0 0 5 47 17 0 0 0 Ot Yards Avg TB OB OB OB OB OB OB OB No. Yards Avg PR IR Total OB OB OB	Punt Kickoff Intercept Returns No Yds Lg No Yds Lg Maddock, C. 1 0 0 1 21 1 0 0 Petersen, B. 0 0 0 0 0 1 10 10 Totals 1 0 0 1 21 21 10 10 Field goals Qtr Time Dist Result Result Kickoffs No. Yards Avg TB OB Henderson, A. 6 284 47.3 1 0 All-purpose Run Rcv KR PR IR Total
ReturnsLarson, C.Thurston, A.DeGering, J.TotalsField goalsKickoffsArnett, TylerAll-purpose	Punt Kickoff Intercept No Yds Lg No Yds Lg No Yds Lg 0 0 0 1 0 0 0 0 0 0 0 1 0 0 0 0 0 0 0 3 47 17 0 0 0 Ot 0 0 5 47 17 0 0 0 Ot 0 0 5 47 17 0 0 0 Ot 0 0 5 47 17 0 0 0 Ot 0 0 5 47 17 0 0 0 Ot 0 5 47 17 0 0 0 No. Yards Avg TB OB OB 1 44 44.0 0 0 0 131 84 0 47 0 0 131 55	Punt Kickoff Intercept Returns No Yds Lg No Yds Lg Maddock, C. 1 0 0 1 21 1 0 0 Petersen, B. 0 0 0 0 0 1 10 10 Totals 1 0 0 1 21 21 1 0 0 Field goals Otr Time Dist Result Kickoffs No. Yards Avg TB OB Henderson, A. 6 284 47.3 1 0 0 108 All-purpose Run Rcv KR PR IR Total Maddock, C. 87 0 21 0 0 108
ReturnsLarson, C.Thurston, A.DeGering, J.TotalsField goalsKickoffsArnett, TylerAll-purposeDeGering, J.Hladky, L.Smith, D.	Punt Kickoff Intercept No Yds Lg No Yds Lg No Yds Lg 0 0 0 1 0 0 0 0 0 0 0 1 0 0 0 0 0 0 0 3 47 17 0 0 0 Ot 0 0 5 47 17 0 0 0 Ot 0 0 5 47 17 0 0 0 Ot 0 0 5 47 17 0 0 0 Ot 0 5 47 17 0 0 0 Ot 0 5 47 17 0 0 0 No. Yards Avg TB OB 1 44 44.0 0 0 0 131 S5 0 0 0 0 32 32	Punt Kickoff Intercept Returns No Yds Lg No Yds Lg Maddock, C. 1 0 0 1 21 21 1 0 0 Petersen, B. 0 0 0 0 0 1 10 10 Totals 1 0 0 1 21 21 1 0 0 Field goals Otr Time Dist Result Kickoffs No. Yards Avg TB OB Henderson, A. 6 284 47.3 1 0 0 108 Maddock, C. 87 0 21 0 0 108 Henderson, A. 6 284 47.3 1 0 0 108 Maddock, C. 87 0 21 0 0 108 108 108 108 108 108 108 108 108
ReturnsLarson, C.Thurston, A.DeGering, J.TotalsField goalsKickoffsArnett, TylerAll-purposeDeGering, J.Hladky, L.	Punt Kickoff Intercept No Yds Lg No Yds Lg No Yds Lg 0 0 0 1 0 0 0 0 0 0 0 1 0 0 0 0 0 0 0 3 47 17 0 0 0 Ot 0 0 5 47 17 0 0 0 Ot 0 0 5 47 17 0 0 0 Ot 0 0 5 47 17 0 0 0 Ot 0 0 5 47 17 0 0 0 Ot 0 5 47 17 0 0 0 No. Yards Avg TB OB OB 1 44 44.0 0 0 0 131 84 0 47 0 0 131 55	Punt Kickoff Intercept Returns No Yds Lg No Yds Lg Maddock, C. 1 0 0 1 21 1 0 0 Petersen, B. 0 0 0 0 0 1 10 10 Totals 1 0 0 1 21 21 1 0 0 Field goals Otr Time Dist Result Kickoffs No. Yards Avg TB OB Henderson, A. 6 284 47.3 1 0 0 108 All-purpose Run Rcv KR PR IR Total Maddock, C. 87 0 21 0 0 108

FUMBLES: Niobrara Co. Tigers-Larson, C. 1-1; DeGering, J. 1-1. Cokeville Panthers-Petersen, B. 2-1; Maddock, C. 1-1.

Defensive Statistics (Final) Niobrara Co. Tigers vs Cokeville Panthers (Nov 13, 2010 at Laramie, Wyoming)

# Niobrara Co. Tigers	Solo	Ast	Total S	Sacks-Yds	TFL-Yds	FF	FR-Yds	Int-Yds	BrUp	Blks	QBH
32 Thurston, A.	8	7	11.5	-	-	1	1-0	-	-	_	-
30 Smith, D.	5	5	7.5	-	1.5-6	-	-	-	-	-	-
12 Hladky, L.	6	1	6.5	-	-	1	-	-	-	-	-
75 Arnett, Taylen	3	6	6.0	-	-	-	-	-	-	-	-
24 DeGering, J.	3	3	4.5	-	0.5-2	-	-	-	-	-	-
10 Larson, C.	1	6	4.0	-	-	-	-	-	-	-	-
55 Spivey, J.	3	1	3.5	-	1.0-2	-	-	-	-	-	-
66 Mason, T.	1	4	3.0	-	1.0-5	-	1-0	-	-	-	-
62 Arnett, Tyler	1	2	2.0	-	-	-	-	-	-	-	-
83 Kinchen, T.	1	1	1.5	-	-	-	-	-	-	-	-
43 Johnson, T.	1	0	1.0	-	-	-	-	-	-	-	-
60 Poeling, K.	0	1	0.5	-	-	-	-	-	-	-	-
76 Bergstrom, C.	0	1	0.5	-	-	-	-	-	-	-	_
Totals	33	38	52.0	0.0-0	4.0-15	2	2-0	0-0	0	0	0
101010		00	02.0	0.0 0	1.0 10	~	20	00	0	0	0
								00	Ũ	Ū	Ū
# Cokeville Panthers	Solo	Ast	Total S	Sacks-Yds	TFL-Yds		FR-Yds	Int-Yds	BrUp	Ū	0
# Cokeville Panthers 10 Petersen, B.			Total \$ 9.0						-	Ū	0
 # Cokeville Panthers 10 Petersen, B. 24 Teichert, Bron. 	Solo	Ast 2 3	Total \$ 9.0 8.5		TFL-Yds			Int-Yds 1-10 -	-	Ū	0
# Cokeville Panthers 10 Petersen, B.	Solo 8	Ast 2 3 3	Total \$ 9.0		TFL-Yds			Int-Yds 1-10	-	Ū	0
 # Cokeville Panthers 10 Petersen, B. 24 Teichert, Bron. 20 Maddock, C. 3 Teichert, Brig. 	Solo 8 7	Ast 2 3 3 3	Total 9 .0 8.5 5.5 5.5		TFL-Yds			Int-Yds 1-10 -	-	Ū	0
 # Cokeville Panthers 10 Petersen, B. 24 Teichert, Bron. 20 Maddock, C. 3 Teichert, Brig. 51 Tonga, M. 	Solo 8 7 4 4 4 4	Ast 2 3 3	Total 9 .0 8.5 5.5 5.5 5.0		TFL-Yds	FF - -	FR-Yds - - -	<u>Int-Yds</u> 1-10 - 1-0	-	Ū	0
 # Cokeville Panthers 10 Petersen, B. 24 Teichert, Bron. 20 Maddock, C. 3 Teichert, Brig. 51 Tonga, M. 4 Teichert, T. 	Solo 8 7 4 4 4 4 3	Ast 2 3 3 3 2 2 1	Total 9 .0 8.5 5.5 5.5		TFL-Yds	FF - -	FR-Yds - - -	<u>Int-Yds</u> 1-10 - 1-0	-	Ū	0
 # Cokeville Panthers 10 Petersen, B. 24 Teichert, Bron. 20 Maddock, C. 3 Teichert, Brig. 51 Tonga, M. 	Solo 8 7 4 4 4 4	Ast 2 3 3 3 3 2	Total 9 .0 8.5 5.5 5.5 5.0		TFL-Yds	FF - -	FR-Yds - - -	<u>Int-Yds</u> 1-10 - 1-0	-	Ū	0
 # Cokeville Panthers 10 Petersen, B. 24 Teichert, Bron. 20 Maddock, C. 3 Teichert, Brig. 51 Tonga, M. 4 Teichert, T. 	Solo 8 7 4 4 4 4 3	Ast 2 3 3 3 2 2 1	Total 9.0 8.5 5.5 5.5 5.0 3.5		TFL-Yds	FF - -	FR-Yds - - -	<u>Int-Yds</u> 1-10 - 1-0	-	Ū	0
 # Cokeville Panthers 10 Petersen, B. 24 Teichert, Bron. 20 Maddock, C. 3 Teichert, Brig. 51 Tonga, M. 4 Teichert, T. 32 Davis, D. 	Solo 8 7 4 4 4 3 2	Ast 2 3 3 2 2 1 3	Total 9 9.0 8.5 5.5 5.5 5.0 3.5 3.5	Sacks-Yds - - - - - - - -	TFL-Yds 1.0-3 - - - - - - -	FF - -	FR-Yds - - 1-0 - - -	<u>Int-Yds</u> 1-10 - 1-0	-	Ū	0
 # Cokeville Panthers 10 Petersen, B. 24 Teichert, Bron. 20 Maddock, C. 3 Teichert, Brig. 51 Tonga, M. 4 Teichert, T. 32 Davis, D. 67 Johnson, J. 	Solo 8 7 4 4 4 4 3 2 2 2	Ast 2 3 3 2 2 1 3 3 3 3 3 3	Total 9 9.0 8.5 5.5 5.5 5.0 3.5 3.5 3.5 3.5	Sacks-Yds - - - - - - - -	TFL-Yds 1.0-3 - - - - - - -	FF - -	FR-Yds - - 1-0 - - -	<u>Int-Yds</u> 1-10 - 1-0	-	Ū	0
 # Cokeville Panthers 10 Petersen, B. 24 Teichert, Bron. 20 Maddock, C. 3 Teichert, Brig. 51 Tonga, M. 4 Teichert, T. 32 Davis, D. 67 Johnson, J. 25 Thornock, K. 5 Fiscus, J. 70 Henderson, A. 	Solo 8 7 4 4 3 2 2 2 2 1	Ast 2 3 3 2 1 3 3 3 3 2 2 2	Total 9 9.0 8.5 5.5 5.5 5.0 3.5 3.5 3.5 3.5 2.0	Sacks-Yds - - - - - - - -	TFL-Yds 1.0-3 - - - - - - -	FF - -	FR-Yds - - 1-0 - - -	<u>Int-Yds</u> 1-10 - 1-0	-	Ū	0
 # Cokeville Panthers 10 Petersen, B. 24 Teichert, Bron. 20 Maddock, C. 3 Teichert, Brig. 51 Tonga, M. 4 Teichert, T. 32 Davis, D. 67 Johnson, J. 25 Thornock, K. 5 Fiscus, J. 	Solo 8 7 4 4 3 2 2 2 1 1 1	Ast 2 3 3 2 1 3 2 1 3 3 2 2 0	Total 9 9.0 8.5 5.5 5.5 5.0 3.5 3.5 3.5 2.0 1.0	Sacks-Yds - - - - - - - -	TFL-Yds 1.0-3 - - - - - - -	FF - -	FR-Yds - - 1-0 - - -	<u>Int-Yds</u> 1-10 - 1-0	-	Ū	0

 66 Nate, C.
 0
 1
 0.5
 <

Drive Chart (By Team) (Final) Niobrara Co. Tigers vs Cokeville Panthers (Nov 13, 2010 at Laramie, Wyoming)

			Drive S	tarted		Drive	e Ended	Consumed		
Team	Qtr	Spot	Time	Obtained	Spot	Time	How lost	PI - Yds	TOP	
NIOBRA	1st	N20	12:00	Kickoff	C00	07:58	*TOUCHDOWN	10 - 80	4:02.	
NIOBRA		N21	06:29	Kickoff	N17	04:11	Punt	3 - (4)	2:18	
NIOBRA		N43	02:54	Fumble	C34	11:12	Interception	8 - 23	3:42	
NIOBRA	2nd	C30	09:45	Fumble	C00	06:46	Fumble	8 - 30	2:59.	
NIOBRA		N09	04:15	Punt	N07	02:03	Punt	3 - (2)	2:12	
NIOBRA		N25	00:31	Kickoff	N27	00:00	End of half	1 - 2	0:31	
NIOBRA	3rd	N09	12:00	Kickoff	N18	10:03	Punt	3 - 9	1:57	
NIOBRA		N28	06:00	Downs	N37	03:04	Punt	3 - 9	2:56	
NIOBRA		N34	01:28	Punt	N41	11:54	Downs	4 - 7	1:34	
NIOBRA	4th	N32	10:12	Downs	C48	08:10	Downs	6 - 20	2:02	
NIOBRA		N29	04:28	Kickoff	N29	04:21	Interception	1 - 0	0:07	
NIOBRA		N29	03:12	Kickoff	N45	02:59	Fumble	1 - 16	0:13	

	1st	2nd	3rd	4th	1st	2nd	
Niobrara Co. Tigers	Qtr	Qtr	Qtr	Qtr	Half	Half	Total
Time of possession	09:14	06:30	06:21	02:42	15:44	09:03	24:47
3rd down conversions	2-3	1-4	0-3	0-1	3-7	0-4	3-11
Average field position	N28	N34	N23	N30	N31	N26	N29
4th down conversions	0-0	2-2	0-0	0-2	2-2	0-2	2-4

			Drive St	arted		Drive	e Ended	Consum	ed
Team (Qtr	Spot	Time	Obtained	Spot	Time	How lost	PI - Yds	TOP
COKEHS '	1st	C37	07:58	Kickoff	N00	06:29	*TOUCHDOWN	4 - 63	1:29.
COKEHS		C46	04:11	Punt	N43	02:54	Fumble	3 - 11	1:17
COKEHS 2	2nd	C25	11:12	Interception	C30	09:45	Fumble	3 - 5	1:27
COKEHS		C20	06:46	Fumble	C36	04:15	Punt	4 - 16	2:31
COKEHS		N42	02:03	Punt	N00	00:31	*TOUCHDOWN	5 - 42	1:32 .
COKEHS 3	3rd	C40	10:03	Punt	N28	06:00	Downs	10 - 32	4:03
COKEHS		C22	03:04	Punt	C19	01:28	Punt	3 - (3)	1:36
COKEHS 4	4th	N41	11:54	Downs	N32	10:12	Downs	4 - 9	1:42
COKEHS		C48	08:10	Downs	NOO	04:32	*TOUCHDOWN	9 - 52	3:38.
COKEHS		N40	04:21	Interception	N00	03:22	*TOUCHDOWN	4 - 40	0:59
COKEHS		N45	02:59	Fumble	N23	00:00	End of half	6 - 22	2:59.

	1st	2nd	3rd	4th	1st	2nd	
Cokeville Panthers	Qtr	Qtr	Qtr	Qtr	Half	Half	Total
Time of possession	02:46	05:30	05:39	09:18	08:16	14:57	23:13
3rd down conversions	0-0	1-3	2-4	1-4	1-3	3-8	4-11
Average field position	C41	C34	C31	N45	C37	C47	C42
4th down conversions	0-0	0-0	0-1	1-2	0-0	1-3	1-3

Drive Chart (By Quarter) (Final) Niobrara Co. Tigers vs Cokeville Panthers (Nov 13, 2010 at Laramie, Wyoming)

			Drive St	arted		Drive	e Ended	Consum	ned
Team	Qtr	Spot	Time	Obtained	Spot	Time	How lost	PI - Yds	TOP
NIOBRA	1st	N20	12:00	Kickoff	C00	07:58	*TOUCHDOWN	10 - 80	4:02.
COKEHS		C37	07:58	Kickoff	N00	06:29	*TOUCHDOWN	4 - 63	1:29.
NIOBRA		N21	06:29	Kickoff	N17	04:11	Punt	3 - (4)	2:18
COKEHS		C46	04:11	Punt	N43	02:54	Fumble	3 - 11	1:17
NIOBRA		N43	02:54	Fumble	C34	11:12	Interception	8 - 23	3:42
COKEHS	2nd	C25	11:12	Interception	C30	09:45	Fumble	3 - 5	1:27
NIOBRA		C30	09:45	Fumble	C00	06:46	Fumble	8 - 30	2:59.
COKEHS		C20	06:46	Fumble	C36	04:15	Punt	4 - 16	2:31
NIOBRA		N09	04:15	Punt	N07	02:03	Punt	3 - (2)	2:12
COKEHS		N42	02:03	Punt	N00	00:31	*TOUCHDOWN	5 - 42	1:32.
NIOBRA		N25	00:31	Kickoff	N27	00:00	End of half	1 - 2	0:31
NIOBRA	3rd	N09	12:00	Kickoff	N18	10:03	Punt	3 - 9	1:57
COKEHS		C40	10:03	Punt	N28	06:00	Downs	10 - 32	4:03
NIOBRA		N28	06:00	Downs	N37	03:04	Punt	3 - 9	2:56
COKEHS		C22	03:04	Punt	C19	01:28	Punt	3 - (3)	1:36
NIOBRA		N34	01:28	Punt	N41	11:54	Downs	4 - 7	1:34
COKEHS	4th	N41	11:54	Downs	N32	10:12	Downs	4 - 9	1:42
NIOBRA		N32	10:12	Downs	C48	08:10	Downs	6 - 20	2:02
COKEHS		C48	08:10	Downs	N00	04:32	*TOUCHDOWN	9 - 52	3:38.
NIOBRA		N29	04:28	Kickoff	N29	04:21	Interception	1 - 0	0:07
COKEHS		N40	04:21	Interception	N00	03:22	*TOUCHDOWN	4 - 40	0:59
NIOBRA		N29	03:12	Kickoff	N45	02:59	Fumble	1 - 16	0:13
COKEHS		N45	02:59	Fumble	N23	00:00	End of half	6 - 22	2:59.

Play-by-Play Summary (1st quarter)

Niobrara Co. Tigers vs Cokeville Panthers (Nov 13, 2010 at Laramie, Wyoming)

1-10) Niobrara 40	COKEHS ball on COKEHS40.	
		Henderson, A. kickoff 60 yards to the NIOBRARAO, touchback.	
1-10	Niobrara 20	Smith, D. rush for 2 yards to the NIOBRARA22 (Henderson, A.).	
2-8	Niobrara 22	Hladky, L. rush for 26 yards to the NIOBRARA48, 1ST DOWN NIOBRARA (Teichert, T.).	R1
1-10) Niobrara 48	DeGering, J. rush for 15 yards to the COKEHS37, 1ST DOWN NIOBRARA (Teichert, Bron.).	R2
1-10) Cokehs 37	Smith, D. rush for 9 yards to the COKEHS28 (Linford, C.; Maddock, C.).	
2-1	Cokehs 28	Thurston, A. rush for 2 yards to the COKEHS26, 1ST DOWN NIOBRARA (Teichert, Bron.).	R3
1-10) Cokehs 26	Hladky, L. rush for 7 yards to the COKEHS19 (Petersen, B.).	
2-3	Cokehs 19	DeGering, J. rush for 4 yards to the COKEHS15, 1ST DOWN NIOBRARA (Teichert, T.).	R4
1-1() Cokehs 15	DeGering, J. rush for 3 yards to the COKEHS12 (Tonga, M.).	
2-7	Cokehs 12	DeGering, J. rush for 2 yards to the COKEHS10 (Davis, D.; Tonga, M.).	
3-5	Cokehs 10	DeGering, J. rush for 10 yards to the COKEHSO, 1ST DOWN NIOBRARA, TOUCHDOWN, clock 07:58.	R5
1-G	Cokehs 03	Arnett, Tyler kick attempt failed.	
		Niobrara Co. Tigers 6, Cokeville Panthers 0	
		10 plays 80 vards 4.02	

10 plays, 80 yards, 4:02

Arnett, Tyler kickoff 44 yards to the COKEHS16, Maddock, C. return 21 yards to the COKEHS37 (Johnson, T.).

СОК

σκεν	ILLE	PANTHERS	drive start at 07:58.	
	1-10	Cokehs 37	Thornock, K. rush for 19 yards to the NIOBRARA44, 1ST DOWN COKEHS (Kinchen, T.).	R1
	1-10	Niobrara 44	PENALTY NIOBRARA face mask 9 yards to the NIOBRARA35, 1ST DOWN COKEHS.	X2
	1-10	Niobrara 35	Thornock, K. rush for 6 yards to the NIOBRARA29 (Thurston, A.).	
	2-4	Niobrara 29	Thornock, K. rush for 24 yards to the NIOBRARA5, 1ST DOWN COKEHS (Smith, D.; Thurston, A.).	R3
	1 C	Niobrara OF	Maddock C rush for 5 vards to the NIORPARAD TOUCHDOWN clock 06:20	

- 1-G Niobrara 05 Maddock, C. rush for 5 yards to the NIOBRARAO, TOUCHDOWN, clock 06:29.
- 1-G Niobrara 03 Henderson, A. kick attempt good.

Cokeville Panthers 7, Niobrara Co. Tigers 6

4 plays, 63 yards, 1:29

Henderson, A. kickoff 56 yards to the NIOBRARA4, DeGering, J. return 17 yards to the NIOBRARA21 (Teichert, Bron.; Nate, C.).

NIOBRARA CO. TIGERS drive start at 06:29.

1-10 Niobrara 21 PENALTY NIOBRARA holding 8 yards to the NIOBRARA13.

- 1-18 Niobrara 13 PENALTY NIOBRARA false start 5 yards to the NIOBRARA8.
- 1-23 Niobrara 08 Timeout Niobrara Co. Tigers, clock 06:10.
- 1-23 Niobrara 08 DeGering, J. rush for 3 yards to the NIOBRARA11 (Petersen, B.).
- 2-20 Niobrara 11 Hladky, L. sacked for loss of 8 yards to the NIOBRARA3 (Johnson, J.).
- 3-28 Niobrara 03 Hladky, L. rush for 14 yards to the NIOBRARA17 (Teichert, T.; Petersen, B.).
- 4-14 Niobrara 17 Smith, D. punt 37 yards to the COKEHS46, downed.

3 plays, minus 4 yards, 2:18

COKEVILLE PANTHERS drive start at 04:11.

1-10 Cokehs 46 Petersen, B. rush for 8 yards to the NIOBRARA46 (Thurston, A.; Arnett, Taylen).

- 2-2 Niobrara 46 Thornock, K. rush for 2 yards to the NIOBRARA44, 1ST DOWN COKEHS (Arnett, Taylen).
- 1-10 Niobrara 44 Petersen, B. rush for 2 yards to the NIOBRARA42, fumble forced by Hladky, L., fumble by
 - Petersen, B. recovered by NIOBRARA Mason, T. at NIOBRARA43.

3 plays, 11 yards, 1:17

R4

NIOBRARA CO. TIGERS drive start at 02:54.

- 1-10 Niobrara 43 Smith, D. rush for 3 yards to the NIOBRARA46 (Johnson, J.).
- 2-7 Niobrara 46 DeGering, J. rush for 1 yard to the NIOBRARA47 (Teichert, Brig.; Teichert, Bron.).

Niobrara 47 DeGering, J. rush for 8 yards to the COKEHS45, 1ST DOWN NIOBRARA (Teichert, Brig.; Davis, R6 3-6 D.).

PENALTY NIOBRARA holding 6 yards to the NIOBRARA49. 1-10 Cokehs 45

1-16 Niobrara 49 Thurston, A. rush for 4 yards to the COKEHS47 (Tonga, M.; Johnson, J.).

DeGering, J. rush for 3 yards to the COKEHS44 (Teichert, Bron.). 2-12 Cokehs 47 END OF 1st OLIAPTER: Cokeville Panthers 7 Nichra 0--

END OF 1st QUARTER: Cokeville Pant	hers 7, Niobrara Co. Tigers 6

		Time		1st D	owns	5	Conver	sions			
Quarter Summary	Score	Poss	R	Ρ	Х	Т	3rd	4th	Rushing	Passing	Penalties
Niobrara Co. Tigers	6	09:14	6	0	0	6	1-2	0-0	18-108	0-0-0-0	4-28
Cokeville Panthers	7	02:46	3	0	1	4	0-0	0-0	7-65	0-0-0-0	0-0

Quickie Statistics (1st quarter only) Niobrara Co. Tigers vs Cokeville Panthers (Nov 13, 2010 at Laramie, Wyoming)

	NIOBRARA	COKEHS
Score	6	7
FIRST DOWNS	6	4
RUSHES-YARDS (NET)	18-108	7-65
PASSING YDS (NET)	0	0
Passes Att-Comp-Int	0-0-0	0-0-0
TOTAL OFFENSE PLAYS-YARDS	18-108	7-65
Fumble Returns-Yards	0-0	0-0
Punt Returns-Yards	0-0	0-0
Kickoff Returns-Yards	1-17	1-21
Interception Returns-Yards	0-0	0-0
Punts (Number-Avg)	1-37.0	0-0.0
Fumbles-Lost	0-0	1-1
Penalties-Yards	4-28	0-0
Possession Time	09:14	02:46
Third-Down Conversions	2 of 3	0 of 0
Fourth-Down Conversions	0 of 0	0 of 0

Cokeville Panthers

Niobrara Co. Tigers

Rushing	No. Gain Loss Net TD Lg Avg	Rushing	No. Gain Loss Net TD Lg Avg
DeGering, J.	9 49 0 49 1 15 5.4	Thornock, K.	4 51 0 51 0 24 12.8
Hladky, L.	4 47 8 39 0 26 9.8	Petersen, B.	2 9 0 9 0 8 4.5
Smith, D.	3 14 0 14 0 9 4.7	Maddock, C.	1 5 0 5 1 5 5.0
Thurston, A.	2 6 0 6 0 4 3.0		
Passing	C-A-I Yds TD Long Sack	Passing	C-A-I Yds TD Long Sack
Hladky, L.	0-0-0 0 0 1		
Receiving	No. Yards TD Long	Receiving	No. Yards TD Long
Punting	No. Yds Avg Long In20 T	<u> Punting</u>	No. Yds Avg Long In20 TB
Smith, D.	1 37 37.0 37 0)	
Punt Returns	No. Yards TD Long	Punt Returns	No. Yards TD Long
Punt Returns Kick Returns	<u>No. Yards TD Long</u> No. Yards TD Long	<u>Punt Returns</u> Kick Returns	No. Yards TD Long No. Yards TD Long
Kick Returns	No. Yards TD Long	Kick Returns	No. Yards TD Long
Kick Returns DeGering, J.	No. Yards TD Long 1 17 0 17	Kick Returns Maddock, C.	No. Yards TD Long 1 21 0 21
Kick Returns DeGering, J. Tackles Thurston, A.	No. Yards TD Long 1 17 0 17 UA-A Total Sacks TFL	Kick Returns Maddock, C. Tackles	No. Yards TD Long 1 21 0 21 UA-A Total Sacks TFL
Kick Returns DeGering, J. Tackles Thurston, A. Arnett, Taylen	No. Yards TD Long 1 17 0 17 UA-A Total Sacks TFL 1-2 2.0 0.0 0.0	Kick Returns Maddock, C. Tackles Teichert, Bron.	No. Yards TD Long 1 21 0 21 UA-A Total Sacks TFL 3-2 4.0 0.0 0.0
Kick Returns DeGering, J. Tackles Thurston, A.	No. Yards TD Long 1 17 0 17 UA-A Total Sacks TFL 1-2 2.0 0.0 0.0 1-1 1.5 0.0 0.0	Kick Returns Maddock, C. Tackles Teichert, Bron. Teichert, T.	No. Yards TD Long 1 21 0 21 UA-A Total Sacks TFL 3-2 4.0 0.0 0.0 2-1 2.5 0.0 0.0
Kick Returns DeGering, J. Tackles Thurston, A. Arnett, Taylen Johnson, T. Hladky, L.	No. Yards TD Long 1 17 0 17 UA-A Total Sacks TFL 1-2 2.0 0.0 0.0 1-1 1.5 0.0 0.0 1-0 1.0 0.0 0.0 1-0 1.0 0.0 0.0	Kick Returns Maddock, C. Tackles Teichert, Bron. Teichert, T. Petersen, B.	No. YardsTDLong121021UA-ATotalSacksTFL3-24.00.00.02-12.50.00.02-12.51.01.0
Kick Returns DeGering, J. Tackles Thurston, A. Arnett, Taylen Johnson, T. Hladky, L. <u>Otr Time</u>	No. Yards TD Long 1 17 0 17 UA-A Total Sacks TFL 1-2 2.0 0.0 0.0 1-1 1.5 0.0 0.0 1-0 1.0 0.0 0.0 1-0 1.0 0.0 0.0 Scoring Play	Kick Returns Maddock, C. Tackles Teichert, Bron. Teichert, T. Petersen, B. Johnson, J.	No. Yards TD Long 1 21 0 21 UA-A Total Sacks TFL 3-2 4.0 0.0 0.0 2-1 2.5 0.0 0.0 2-1 2.5 0.0 0.0 2-1 2.5 1.0 1.0
Kick Returns DeGering, J. Tackles Thurston, A. Arnett, Taylen Johnson, T. Hladky, L.	No. Yards TD Long 1 17 0 17 UA-A Total Sacks TFL 1-2 2.0 0.0 0.0 1-1 1.5 0.0 0.0 1-0 1.0 0.0 0.0 1-0 1.0 0.0 0.0	Kick Returns Maddock, C. Tackles Teichert, Bron. Teichert, T. Petersen, B. Johnson, J.	No. Yards TD Long 1 21 0 21 UA-A Total Sacks TFL 3-2 4.0 0.0 0.0 2-1 2.5 0.0 0.0 2-1 2.5 0.0 0.0 2-1 2.5 1.0 1.0 V-H V-H K-H

Play-by-Play Summary (2nd quarter) Niobrara Co. Tigers vs Cokeville Panthers (Nov 13, 2010 at Laramie, Wyoming)

3-9 4-5	Cokehs 44 Cokehs 40 Cokehs 34	Start of 2nd quarter, clock 12:00. Hladky, L. rush for 4 yards to the COKEHS40 (Teichert, T.). DeGering, J. rush for 6 yards to the COKEHS34, 1ST DOWN NIOBRARA (Davis, D.). Hladky, L. pass intercepted by Petersen, B. at the COKEHS15, Petersen, B. return 10 yards to the COKEHS25 (Smith, D.). 8 plays, 23 yards, 3:42	R7
сокет	LLE PANTHE	RS drive start at 11:12.	
2-	-10 Cokehs 2 -7 Cokehs 2 -5 Cokehs 3	28 Davis, D. rush for 2 yards to the COKEHS30 (Thurston, A.).	
NIOBRA		ERS drive start at 09:45.	
2-7 3-1 1-10 2-8	Cokehs 27 Cokehs 21 Cokehs 17 Cokehs 15	DeGering, J. rush for 3 yards to the COKEHS27 (Tonga, M.). DeGering, J. rush for 6 yards to the COKEHS21, out-of-bounds (Petersen, B.). Thurston, A. rush for 4 yards to the COKEHS17, 1ST DOWN NIOBRARA (Teichert, Bron.). DeGering, J. rush for 2 yards to the COKEHS15 (Maddock, C.). Smith, D. rush for 6 yards to the COKEHS9 (Petersen, B.).	R8
4-2	Cokehs 09 Cokehs 01	DeGering, J. rush for no gain to the COKEHS9 (Teichert, Bron.). Hladky, L. rush for 8 yards to the COKEHS1, 1ST DOWN NIOBRARA (Maddock, C.). DeGering, J. rush for no gain to the COKEHS1, fumble forced by Teichert, Brig., fumble by DeGering, J. recovered by COKEHS Teichert, Brig. at COKEHS0, touchback.	R9
COKEVII		8 plays, 30 yards, 2:59 RS drive start at 06:46.	
1- 1- 2- 3- 3-	 10 Cokehs 2 10 Cokehs 3 10 Cokehs 4 8 Cokehs 4 6 Cokehs 4 19 Cokehs 3 12 Cokehs 3 	 Maddock, C. rush for 18 yards to the COKEHS38, 1ST DOWN COKEHS (Hladky, L.). Maddock, C. rush for 2 yards to the COKEHS40 (Arnett, Tyler; Arnett, Taylen). Thornock, K. rush for 2 yards to the COKEHS42 (Larson, C.; Bergstrom, C.). PENALTY COKEHS crackback 13 yards to the COKEHS29. Maddock, C. rush for 7 yards to the COKEHS36 (Smith, D.). 	R5
1-10 2-13 3-12 3-12	Niobrara 09 Niobrara 06 Niobrara 07 Niobrara 07 Niobrara 07	ERS drive start at 04:15. Hladky, L. rush for loss of 3 yards to the NIOBRARA6 (Petersen, B.). DeGering, J. rush for 1 yard to the NIOBRARA7 (Maddock, C.). Timeout Cokeville Panthers, clock 02:58. Smith, D. rush for no gain to the NIOBRARA7 (Davis, D.;Johnson, J.). Smith, D. punt 35 yards to the NIOBRARA42, Maddock, C. return 0 yards to the NIOBRARA42 (Arnett, Tyler).	
COKEVII		3 plays, minus 2 yards, 2:12	
1- 2-	-10 Niobrara -8 Niobrara	 RS drive start at 02:03. 42 Maddock, C. rush for 2 yards to the NIOBRARA40 (Arnett, Taylen). 40 Timeout Cokeville Panthers, clock 01:21. 	5.4
2- 1-		 40 Petersen, B. pass complete to Davis, D. for 33 yards to the NIOBRARA7, 1ST DOWN COKEHS (DeGering, J.). 07 Maddock, C. rush for 6 yards to the NIOBRARA1 (Larson, C.; Mason, T.). 	P6
3-	-G Niobrara -G Niobrara -G Niobrara	 Maddock, C. rush for no gain to the NIOBRARA1 (Smith, D.; Arnett, Taylen). Timeout Cokeville Panthers, clock 00:35. Petersen, B. rush for 1 yard to the NIOBRARA0, TOUCHDOWN, clock 00:31. 	
1-	-G Niobrara	03 Henderson, A. kick attempt good.	
		Cokeville Panthers 14, Niobrara Co. Tigers 6 5 plays, 42 yards, 1:32	
		Henderson, A. kickoff 35 yards to the NIOBRARA25, Thurston, A. return 0 yards to the NIOBRARA25.	
	Niobrara 25	ERS drive start at 00:31. DeGering, J. rush for 2 yards to the NIOBRARA27 (Tonga, M.). End of half, clock 00:00.	
		<i>1 play, 2 yards, 0:31</i> END OF 2nd QUARTER: Cokeville Panthers 14, Niobrara Co. Tigers 6	

		Time		1st Downs Conversions				rsions			
Quarter Summary	Score	Poss	R	Ρ	Х	Т	3rd	4th	Rushing	Passing	Penalties
Niobrara Co. Tigers	0	06:30	3	0	0	3	1-4	2-2	14-40	0-1-1-0	0-0
Cokeville Panthers	7	05:30	1	1	0	2	1-3	0-0	11-43	1-1-0-33	1-13

Quickie Statistics (2nd quarter only) Niobrara Co. Tigers vs Cokeville Panthers (Nov 13, 2010 at Laramie, Wyoming)

	NIOBRARA	COKEHS
Score	0	7
FIRST DOWNS	3	2
RUSHES-YARDS (NET)	14-40	11-43
PASSING YDS (NET)	0	33
Passes Att-Comp-Int	1-0-1	1-1-0
TOTAL OFFENSE PLAYS-YARDS	15-40	12-76
Fumble Returns-Yards	0-0	0-0
Punt Returns-Yards	0-0	1-0
Kickoff Returns-Yards	1-0	0-0
Interception Returns-Yards	0-0	1-10
Punts (Number-Avg)	1-35.0	1-55.0
Fumbles-Lost	1-1	1-1
Penalties-Yards	0-0	1-13
Possession Time	06:30	05:30
Third-Down Conversions	1 of 4	1 of 3
Fourth-Down Conversions	2 of 2	0 of 0

Cokeville Panthers

Niobrara Co. Tigers

	igers					
Rushing	No. Gain Loss Net TD Lg Avg	Rushing No. Gain Loss Net TD) Lg Avg			
DeGering, J.	8 21 0 21 0 6 2.6	Maddock, C. 7 35 0 35 0) 18 5.0			
Hladky, L.	3 12 3 9 0 8 3.0	Thornock, K. 2 5 0 5 0 Davis, D. 1 2 0 2 0				
Smith, D.	2 6 0 6 0 6 3.0	Davis, D. 1 2 0 2 0) 2 2.0			
Thurston, A.	1 4 0 4 0 4 4.0	Petersen, B. 1 1 0 1 1	1 1.0			
Passing	C-A-I Yds TD Long Sack	Passing C-A-I Yds TD Lo	ong Sack			
Hladky, L.	0-1-1 0 0 0 0	Petersen, B. 1-1-0 33 0	33 0			
Receiving	No. Yards TD Long	Receiving No. Yards TD Lon Davis, D. 1 33 0 3	g 3			
			5			
Punting	No. Yds Avg Long In20 TB	Punting No. Yds Avg Long				
Smith, D.	1 35 35.0 35 0 0	Maddock, C. 1 55 55.0 55	1 0			
Punt Returns	No. Yards TD Long	Punt Returns No. Yards TD Long	a			
			Ō			
Kick Returns	No. Yards TD Long	Kick Returns No. Yards TD Long	a			
Thurston, A.	1 0 0 0	<u></u>	2			
Tackles	UA-A Total Sacks TFL	Tackles UA-A Total Sacks	TFL			
Thurston, A.	3-0 3.0 0.0 0.0	Maddock, C. 3-0 3.0 0.0	0.0			
Smith, D.	2-1 2.5 0.0 0.0	Petersen, B. 3-0 3.0 0.0	1.0			
Arnett, Taylen	1-2 2.0 0.0 0.0	Teichert, Bron. 2-0 2.0 0.0	0.0			
Arnett, Tyler	1-1 1.5 0.0 0.0	Tonga, M. 2-0 2.0 0.0	0.0			
Qtr Time	Scoring Play		V-H			
1st 07:58	NIOBRARA - DeGering, J. 10 yd run (Ar	nett Tyler kick failed) 10-80 4:02	6 - 0			
06:29	COKEHS - Maddock, C. 5 yd run (Hende		6 - 7			
2nd 00:31	COKEHS - Petersen, B. 1 yd run (Hende		0 - 7			
2110 00.31	COREITS - FETERSEN, D. T YUTUN (HENUE	$13011, \pi, \text{KICK}$, $3^{-4}2, 1.32$	0-7			

Play-by-Play Summary (3rd quarter) Niobrara Co. Tigers vs Cokeville Panthers (Nov 13, 2010 at Laramie, Wyoming)

Start of 3rd quarter, clock 12:00, COKEHS ball on COKEHS40.

Henderson, A. kickoff 56 yards to the NIOBRARA4, DeGering, J. return 15 yards to the

NIOBRARA19 (Petersen, B.), PENALTY NIOBRARA holding 10 yards to the NIOBRARA9, 1st and 10, NIOBRARA ball on NIOBRARA9.

R7

NIOBRARA CO. TIGERS drive start at 12:00.

- 1-10 Niobrara 09 DeGering, J. rush for 9 yards to the NIOBRARA18 (Davis, D.).
- 2-1 Niobrara 18 DeGering, J. rush for no gain to the NIOBRARA18 (Teichert, Bron.).
- 3-1 Niobrara 18 DeGering, J. rush for no gain to the NIOBRARA18 (Teichert, Bron.).
- 4-1 Niobrara 18 Smith, D. punt 42 yards to the COKEHS40, downed.

3 plays, 9 yards, 1:57

COKEVILLE PANTHERS drive start at 10:03.

- 1-10 Cokehs 40 Maddock, C. rush for 2 yards to the COKEHS42 (Thurston, A.).
- 2-8 Cokehs 42 Thornock, K. rush for 1 yard to the COKEHS43 (Larson, C.; Poeling, K.).
- 3-7 Cokehs 43 Maddock, C. rush for 12 yards to the NIOBRARA45, 1ST DOWN COKEHS (Smith, D.).
- 1-10 Niobrara 45 Thornock, K. rush for 6 yards to the NIOBRARA39 (Hladky, L.).
- 2-4 Niobrara 39 Maddock, C. rush for 2 yards to the NIOBRARA37 (Smith, D.).
- 3-2 Niobrara 37 Petersen, B. rush for 2 yards to the NIOBRARA35, 1ST DOWN COKEHS (Larson, C.; Arnett, R8 Tyler).
- 1-10 Niobrara 35 Thornock, K. rush for 2 yards to the NIOBRARA33 (Thurston, A.; Arnett, Taylen).
- 2-8 Niobrara 33 Petersen, B. rush for no gain to the NIOBRARA33, fumble by Petersen, B. recovered by COKEHS Petersen, B. at NIOBRARA33.
- 3-8 Niobrara 33 Maddock, C. rush for 5 yards to the NIOBRARA28 (Thurston, A.).
- 4-3 Niobrara 28 Maddock, C. rush for no gain to the NIOBRARA28 (Thurston, A.; Mason, T.).
 - 10 plays, 32 yards, 4:03

NIOBRARA CO. TIGERS drive start at 06:00.

- 1-10 Niobrara 28 DeGering, J. rush for no gain to the NIOBRARA28 (Maddock, C.; Thornock, K.).
- 2-10 Niobrara 28 Smith, D. rush for 6 yards to the NIOBRARA34 (Petersen, B.).
- 3-4 Niobrara 34 Hladky, L. rush for 3 yards to the NIOBRARA37 (Thornock, K.; Johnson, J.).
- 4-1 Niobrara 37 Smith, D. punt 41 yards to the COKEHS22, downed. 3 plays, 9 yards, 2:56

COKEVILLE PANTHERS drive start at 03:04.

- 1-10 Cokehs 22 PENALTY COKEHS holding 10 yards to the COKEHS12.
- 1-20 Cokehs 12 Maddock, C. rush for 3 yards to the COKEHS15 (Larson, C.; Hladky, L.).
- 2-17 Cokehs 15 Petersen, B. pass incomplete to Teichert, Bron..
- 3-17 Cokehs 15 Maddock, C. rush for 4 yards to the COKEHS19 (Smith, D.; Spivey, J.).
- 4-13 Cokehs 19 Maddock, C. punt 47 yards to the NIOBRARA34, downed.
- 3 plays, minus 3 yards, 1:36

NIOBRARA CO. TIGERS drive start at 01:28.

- 1-10 Niobrara 34 DeGering, J. rush for 1 yard to the NIOBRARA35 (Tonga, M.).
- 2-9 Niobrara 35 Smith, D. rush for 5 yards to the NIOBRARA40 (Maddock, C.).
- 3-4 Niobrara 40 Smith, D. rush for 1 yard to the NIOBRARA41 (Petersen, B.; Maddock, C.).

END OF 3rd QUARTER: Cokeville Panthers 14, Niobrara Co. Tigers 6

		Time		1st D	owns	5	Conve	rsions			
Quarter Summary	Score	Poss	R	Р	Х	Т	3rd	4th	Rushing	Passing	Penalties
Niobrara Co. Tigers	0	06:21	0	0	0	0	0-2	0-0	9-25	0-0-0-0	1-10
Cokeville Panthers	0	05:39	2	0	0	2	2-4	0-1	12-39	0-1-0-0	1-10

Quickie Statistics (3rd quarter only) Niobrara Co. Tigers vs Cokeville Panthers (Nov 13, 2010 at Laramie, Wyoming)

	NIOBRARA	COKEHS
Score	0	0
FIRST DOWNS	0	2
RUSHES-YARDS (NET)	9-25	12-39
PASSING YDS (NET)	0	0
Passes Att-Comp-Int	0-0-0	1-0-0
TOTAL OFFENSE PLAYS-YARDS	9-25	13-39
Fumble Returns-Yards	0-0	0-0
Punt Returns-Yards	0-0	0-0
Kickoff Returns-Yards	1-15	0-0
Interception Returns-Yards	0-0	0-0
Punts (Number-Avg)	2-41.5	1-47.0
Fumbles-Lost	0-0	1-0
Penalties-Yards	1-10	1-10
Possession Time	06:21	05:39
Third-Down Conversions	0 of 3	2 of 4
Fourth-Down Conversions	0 of 0	0 of 1

Niobrara Co. Tigers

Niobrara Co. T	ïgers	Cokeville Panthers				
Rushing	No. Gain Loss Net TD Lg Avg	Rushing No. Gain Loss Net	<u> </u>			
Smith, D. DeGering, J.	3 12 0 12 0 6 4.0 5 10 0 10 0 9 2.0	Maddock, C. 7 28 0 28 Thornock, K. 3 9 0 9				
Hladky, Ľ.	1 3 0 3 0 3 3.0	Petersen, B. 2 2 0 2	0 2 1.0			
Passing	C-A-I Yds TD Long Sack		D Long Sack			
		Petersen, B. 0-1-0 0 (0 0 0			
Receiving	No. Yards TD Long	Receiving No. Yards TD	Long			
Punting	No. Yds Avg Long In20 TB	Punting No. Yds Avg Lo	ong In20 TB			
Smith, D.	2 83 41.5 42 0 0	Maddock, C. 1 47 47.0	47 0 0			
Punt Returns	No. Yards TD Long	Punt Returns No. Yards TD	Long			
Kick Returns	No. Yards TD Long	Kick Returns No. Yards TD	Long			
DeGering, J.	1 15 0 15					
Tackles	UA-A Total Sacks TFL	Tackles UA-A Total Sack	<u>ks TFL</u>			
Thurston, A.	2-2 3.0 0.0 0.0	Petersen, B. 2-1 2.5 0.	.0 0.0			
Smith, D.	2-1 2.5 0.0 0.0	Teichert, Bron. 2-0 2.0 0.				
Hladky, L.	1-1 1.5 0.0 0.0	Maddock, C. 1-2 2.0 0.	.0 0.0			
Larson, C.	0-3 1.5 0.0 0.0	Davis, D. 1-0 1.0 0.	.0 0.0			
Qtr Time	Scoring Play		V-H			
1st 07:58 NIOBRARA - DeGering, J. 10 yd run (Arnett, Tyler kick failed), 10-80 4:02 6						
06:29	COKEHS - Maddock, C. 5 yd run (Hend	derson, A. kick), 4-63 1:29	6 - 7			
2nd 00:31	COKEHS - Petersen, B. 1 yd run (Hend	derson, A. kick), 5-42 1:32	6 - 14			

Play-by-Play Summary (4th quarter) Niobrara Co. Tigers vs Cokeville Panthers (Nov 13, 2010 at Laramie, Wyoming)

4-3 Niobrara 41 Start of 4th quarter, clock 12:00.

	Diala 41 Dev	Gering, J. rush for no gain to the NIOBRARA41 (Teichert, Brig.).	
		4 plays, 7 yards, 1:34	
		drive start at 11:54.	
		Timeout Cokeville Panthers, clock 11:54.	
		Maddock, C. rush for 2 yards to the NIOBRARA39 (Thurston, A.).	
2-8		Petersen, B. rush for 4 yards to the NIOBRARA35 (Mason, T.).	
3-4		Maddock, C. rush for no gain to the NIOBRARA35 (Hladky, L.).	
4-4		Timeout Cokeville Panthers, clock 10:18.	
4-4	NIODrara 35	Maddock, C. rush for 3 yards to the NIOBRARA32 (Hladky, L.). 4 plays, 9 yards, 1:42	
		drive start at 10:12.	
		Irston, A. rush for 4 yards to the NIOBRARA36 (Teichert, Brig.; Teichert, Bron.).	_
2-6 Nio		dky, L. pass complete to Johnson, T. for 8 yards to the NIOBRARA44, 1ST DOWN NIOBRARA tersen, B.).	P10
		dky, L. rush for 4 yards to the NIOBRARA48 (Teichert, Brig.).	
		dky, L. pass incomplete to Smith, D	
		Gering, J. rush for 3 yards to the COKEHS49 (Thornock, K.).	
4-3 Cok	cehs 49 De	Gering, J. rush for 1 yard to the COKEHS48 (Teichert, Brig.). 6 plays, 20 yards, 2:02	
COKEVILLE	PANTHERS	drive start at 08:10.	
1-10		Teichert, Bron. rush for 3 yards to the NIOBRARA49 (Larson, C.).	
2-7		Maddock, C. rush for 8 yards to the NIOBRARA41, 1ST DOWN COKEHS (Hladky, L.).	R9
1-10		Thornock, K. rush for 9 yards to the NIOBRARA32 (Thurston, A.; Kinchen, T.).	
2-1		Maddock, C. rush for 5 yards to the NIOBRARA27, 1ST DOWN COKEHS (Larson, C.; Thurston, A.).	R10
		Thornock, K. rush for 13 yards to the NIOBRARA14, 1ST DOWN COKEHS (DeGering, J.).	R11
		Thornock, K. rush for 4 yards to the NIOBRARA10 (DeGering, J.; Arnett, Taylen).	
2-6		Petersen, B. rush for no gain to the NIOBRARA10 (Spivey, J.).	
3-6		Maddock, C. rush for loss of 3 yards to the NIOBRARA13 (DeGering, J.; Mason, T.).	
4-9		PENALTY COKEHS substitution infraction 5 yards to the NIOBRARA18.	D10
4-14	Nioprara 18	Petersen, B. pass complete to Davis, D. for 18 yards to the NIOBRARAO, 1ST DOWN COKEHS,	P12
1-G	Niobrara 02	TOUCHDOWN, clock 04:32. Henderson, A. kick attempt failed.	
1-0		Thenderson, A. Nick attempt falled.	
		Cokeville Panthers 20, Niobrara Co, Tigers 6	
		Cokeville Panthers 20, Niobrara Co. Tigers 6 9 plays, 52 yards, 3:42	
		9 plays, 52 yards, 3:42	
NIOBRARA	CO. TIGERS	<i>9 plays, 52 yards, 3:42</i> Henderson, A. kickoff 31 yards to the NIOBRARA29, Larson, C. return 0 yards to the	
	brara 29 Lar	9 plays, 52 yards, 3:42 Henderson, A. kickoff 31 yards to the NIOBRARA29, Larson, C. return 0 yards to the NIOBRARA29.	
	brara 29 Lar	<i>9 plays, 52 yards, 3:42</i> Henderson, A. kickoff 31 yards to the NIOBRARA29, Larson, C. return 0 yards to the NIOBRARA29. 5 drive start at 04:28. son, C. pass intercepted by Maddock, C. at the NIOBRARA40, Maddock, C. return 0 yards	
1-10 Nio	brara 29 Lar to t	<i>9 plays, 52 yards, 3:42</i> Henderson, A. kickoff 31 yards to the NIOBRARA29, Larson, C. return 0 yards to the NIOBRARA29. 5 drive start at 04:28. son, C. pass intercepted by Maddock, C. at the NIOBRARA40, Maddock, C. return 0 yards the NIOBRARA40. <i>1 play, 0 yards, 0:07</i> drive start at 04:21.	
1-10 Nio	brara 29 Lar to t PANTHERS Niobrara 40	<i>9 plays, 52 yards, 3:42</i> Henderson, A. kickoff 31 yards to the NIOBRARA29, Larson, C. return 0 yards to the NIOBRARA29. 5 drive start at 04:28. son, C. pass intercepted by Maddock, C. at the NIOBRARA40, Maddock, C. return 0 yards the NIOBRARA40. <i>1 play, 0 yards, 0:07</i> drive start at 04:21. Maddock, C. rush for 4 yards to the NIOBRARA36 (Smith, D.;Arnett, Taylen).	
1-10 Nio COKEVILLE 1-10 2-6	brara 29 Lar to t PANTHERS Niobrara 40 Niobrara 36	<i>9 plays, 52 yards, 3:42</i> Henderson, A. kickoff 31 yards to the NIOBRARA29, Larson, C. return 0 yards to the NIOBRARA29. 5 drive start at 04:28. son, C. pass intercepted by Maddock, C. at the NIOBRARA40, Maddock, C. return 0 yards the NIOBRARA40. <i>1 play, 0 yards, 0:07</i> drive start at 04:21. Maddock, C. rush for 4 yards to the NIOBRARA36 (Smith, D.;Arnett, Taylen). Thornock, K. rush for 7 yards to the NIOBRARA29, 1ST DOWN COKEHS (DeGering, J.;Thurston, A.).	R13
1-10 Nio COKEVILLE 1-10 2-6 1-10	brara 29 Lar to 1 PANTHERS Niobrara 40 Niobrara 36 Niobrara 29	<i>9 plays, 52 yards, 3:42</i> Henderson, A. kickoff 31 yards to the NIOBRARA29, Larson, C. return 0 yards to the NIOBRARA29. 5 drive start at 04:28. son, C. pass intercepted by Maddock, C. at the NIOBRARA40, Maddock, C. return 0 yards the NIOBRARA40. <i>1 play, 0 yards, 0:07</i> drive start at 04:21. Maddock, C. rush for 4 yards to the NIOBRARA36 (Smith, D.;Arnett, Taylen). Thornock, K. rush for 7 yards to the NIOBRARA36 (Smith, D.;Arnett, Taylen). Thornock, K. rush for 7 yards to the NIOBRARA29, 1ST DOWN COKEHS (DeGering, J.;Thurston, A.). Timeout Niobrara Co. Tigers, clock 03:39.	R13
1-10 Nio COKEVILLE 1-10 2-6 1-10 1-10	brara 29 Lar to 1 PANTHERS Niobrara 40 Niobrara 36 Niobrara 29 Niobrara 29	<i>9 plays, 52 yards, 3:42</i> Henderson, A. kickoff 31 yards to the NIOBRARA29, Larson, C. return 0 yards to the NIOBRARA29. 5 drive start at 04:28. son, C. pass intercepted by Maddock, C. at the NIOBRARA40, Maddock, C. return 0 yards the NIOBRARA40. <i>1 play, 0 yards, 0:07</i> drive start at 04:21. Maddock, C. rush for 4 yards to the NIOBRARA36 (Smith, D.;Arnett, Taylen). Thornock, K. rush for 7 yards to the NIOBRARA36 (Smith, D.;Arnett, Taylen). Thornock, K. rush for 7 yards to the NIOBRARA29, 1ST DOWN COKEHS (DeGering, J.;Thurston, A.). Timeout Niobrara Co. Tigers, clock 03:39. Petersen, B. rush for 7 yards to the NIOBRARA22 (Arnett, Taylen).	R13
1-10 Nio COKEVILLE 1-10 2-6 1-10 1-10 2-3	brara 29 Lar to 1 PANTHERS Niobrara 40 Niobrara 36 Niobrara 29 Niobrara 29 Niobrara 22	<i>9 plays, 52 yards, 3:42</i> Henderson, A. kickoff 31 yards to the NIOBRARA29, Larson, C. return 0 yards to the NIOBRARA29. 5 drive start at 04:28. son, C. pass intercepted by Maddock, C. at the NIOBRARA40, Maddock, C. return 0 yards the NIOBRARA40. <i>1 play, 0 yards, 0:07</i> drive start at 04:21. Maddock, C. rush for 4 yards to the NIOBRARA36 (Smith, D.;Arnett, Taylen). Thornock, K. rush for 7 yards to the NIOBRARA29, 1ST DOWN COKEHS (DeGering, J.;Thurston, A.). Timeout Niobrara Co. Tigers, clock 03:39. Petersen, B. rush for 7 yards to the NIOBRARA22 (Arnett, Taylen). Timeout Niobrara Co. Tigers, clock 03:30.	
1-10 Nio COKEVILLE 1-10 2-6 1-10 1-10 2-3 2-3	brara 29 Lar to 1 PANTHERS Niobrara 40 Niobrara 36 Niobrara 29 Niobrara 29 Niobrara 22 Niobrara 22	<i>9 plays, 52 yards, 3:42</i> Henderson, A. kickoff 31 yards to the NIOBRARA29, Larson, C. return 0 yards to the NIOBRARA29. 5 drive start at 04:28. son, C. pass intercepted by Maddock, C. at the NIOBRARA40, Maddock, C. return 0 yards the NIOBRARA40. <i>1 play, 0 yards, 0:07</i> drive start at 04:21. Maddock, C. rush for 4 yards to the NIOBRARA36 (Smith, D.;Arnett, Taylen). Thornock, K. rush for 7 yards to the NIOBRARA29, 1ST DOWN COKEHS (DeGering, J.;Thurston, A.). Timeout Niobrara Co. Tigers, clock 03:39. Petersen, B. rush for 7 yards to the NIOBRARA22 (Arnett, Taylen). Timeout Niobrara Co. Tigers, clock 03:30. Davis, D. rush for 22 yards to the NIOBRARA0, 1ST DOWN COKEHS, TOUCHDOWN, clock 03:22.	R13
1-10 Nio COKEVILLE 1-10 2-6 1-10 1-10 2-3	brara 29 Lar to 1 PANTHERS Niobrara 40 Niobrara 36 Niobrara 29 Niobrara 29 Niobrara 22 Niobrara 22	<i>9 plays, 52 yards, 3:42</i> Henderson, A. kickoff 31 yards to the NIOBRARA29, Larson, C. return 0 yards to the NIOBRARA29. 5 drive start at 04:28. son, C. pass intercepted by Maddock, C. at the NIOBRARA40, Maddock, C. return 0 yards the NIOBRARA40. <i>1 play, 0 yards, 0:07</i> drive start at 04:21. Maddock, C. rush for 4 yards to the NIOBRARA36 (Smith, D.;Arnett, Taylen). Thornock, K. rush for 7 yards to the NIOBRARA29, 1ST DOWN COKEHS (DeGering, J.;Thurston, A.). Timeout Niobrara Co. Tigers, clock 03:39. Petersen, B. rush for 7 yards to the NIOBRARA22 (Arnett, Taylen). Timeout Niobrara Co. Tigers, clock 03:30. Davis, D. rush for 22 yards to the NIOBRARA0, 1ST DOWN COKEHS, TOUCHDOWN, clock 03:22. Henderson, A. kick attempt failed.	
1-10 Nio COKEVILLE 1-10 2-6 1-10 1-10 2-3 2-3	brara 29 Lar to 1 PANTHERS Niobrara 40 Niobrara 36 Niobrara 29 Niobrara 29 Niobrara 22 Niobrara 22	9 plays, 52 yards, 3:42 Henderson, A. kickoff 31 yards to the NIOBRARA29, Larson, C. return 0 yards to the NIOBRARA29. 5 drive start at 04:28. son, C. pass intercepted by Maddock, C. at the NIOBRARA40, Maddock, C. return 0 yards the NIOBRARA40. <i>1 play, 0 yards, 0:07</i> drive start at 04:21. Maddock, C. rush for 4 yards to the NIOBRARA36 (Smith, D.;Arnett, Taylen). Thornock, K. rush for 7 yards to the NIOBRARA29, 1ST DOWN COKEHS (DeGering, J.;Thurston, A.). Timeout Niobrara Co. Tigers, clock 03:39. Petersen, B. rush for 7 yards to the NIOBRARA22 (Arnett, Taylen). Timeout Niobrara Co. Tigers, clock 03:30. Davis, D. rush for 22 yards to the NIOBRARA0, 1ST DOWN COKEHS, TOUCHDOWN, clock 03:22. Henderson, A. kick attempt failed. Cokeville Panthers 26, Niobrara Co. Tigers 6	
1-10 Nio COKEVILLE 1-10 2-6 1-10 1-10 2-3 2-3	brara 29 Lar to 1 PANTHERS Niobrara 40 Niobrara 36 Niobrara 29 Niobrara 29 Niobrara 22 Niobrara 22	9 plays, 52 yards, 3:42 Henderson, A. kickoff 31 yards to the NIOBRARA29, Larson, C. return 0 yards to the NIOBRARA29. 5 drive start at 04:28. son, C. pass intercepted by Maddock, C. at the NIOBRARA40, Maddock, C. return 0 yards the NIOBRARA40. <i>1 play, 0 yards, 0:07</i> drive start at 04:21. Maddock, C. rush for 4 yards to the NIOBRARA36 (Smith, D.; Arnett, Taylen). Thornock, K. rush for 7 yards to the NIOBRARA36 (Smith, D.; Arnett, Taylen). Thornock, K. rush for 7 yards to the NIOBRARA29, 1ST DOWN COKEHS (DeGering, J.; Thurston, A.). Timeout Niobrara Co. Tigers, clock 03:39. Petersen, B. rush for 7 yards to the NIOBRARA22 (Arnett, Taylen). Timeout Niobrara Co. Tigers, clock 03:30. Davis, D. rush for 22 yards to the NIOBRARA0, 1ST DOWN COKEHS, TOUCHDOWN, clock 03:22. Henderson, A. kick attempt failed. Cokeville Panthers 26, Niobrara Co. Tigers 6 <i>4 plays, 40 yards, 1:09</i>	
1-10 Nio COKEVILLE 1-10 2-6 1-10 1-10 2-3 2-3	brara 29 Lar to 1 PANTHERS Niobrara 40 Niobrara 36 Niobrara 29 Niobrara 29 Niobrara 22 Niobrara 22	<i>9 plays, 52 yards, 3:42</i> Henderson, A. kickoff 31 yards to the NIOBRARA29, Larson, C. return 0 yards to the NIOBRARA29. 5 drive start at 04:28. son, C. pass intercepted by Maddock, C. at the NIOBRARA40, Maddock, C. return 0 yards the NIOBRARA40. <i>1 play, 0 yards, 0:07</i> drive start at 04:21. Maddock, C. rush for 4 yards to the NIOBRARA36 (Smith, D.; Arnett, Taylen). Thornock, K. rush for 7 yards to the NIOBRARA36 (Smith, D.; Arnett, Taylen). Thornock, K. rush for 7 yards to the NIOBRARA29, 1ST DOWN COKEHS (DeGering, J.; Thurston, A.). Timeout Niobrara Co. Tigers, clock 03:39. Petersen, B. rush for 7 yards to the NIOBRARA22 (Arnett, Taylen). Timeout Niobrara Co. Tigers, clock 03:30. Davis, D. rush for 22 yards to the NIOBRARA0, 1ST DOWN COKEHS, TOUCHDOWN, clock 03:22. Henderson, A. kick attempt failed. Cokeville Panthers 26, Niobrara Co. Tigers 6 <i>4 plays, 40 yards, 1:09</i> Henderson, A. kickoff 46 yards to the NIOBRARA14, DeGering, J. return 15 yards to the	
1-10 Nio COKEVILLE 1-10 2-6 1-10 1-10 2-3 2-3 1-G	brara 29 Lar to 1 Diobrara 40 Niobrara 36 Niobrara 29 Niobrara 29 Niobrara 22 Niobrara 22 Niobrara 22	<pre>9 plays, 52 yards, 3:42 Henderson, A. kickoff 31 yards to the NIOBRARA29, Larson, C. return 0 yards to the NIOBRARA29. idvive start at 04:28. son, C. pass intercepted by Maddock, C. at the NIOBRARA40, Maddock, C. return 0 yards the NIOBRARA40.</pre>	
1-10 Nio COKEVILLE 1-10 2-6 1-10 1-10 2-3 2-3 1-G NIOBRARA	brara 29 Lar to 1 PANTHERS Niobrara 40 Niobrara 36 Niobrara 29 Niobrara 29 Niobrara 22 Niobrara 22 Niobrara 03 CO. TIGERS	<pre>9 plays, 52 yards, 3:42 Henderson, A. kickoff 31 yards to the NIOBRARA29, Larson, C. return 0 yards to the NIOBRARA29. idrive start at 04:28. son, C. pass intercepted by Maddock, C. at the NIOBRARA40, Maddock, C. return 0 yards the NIOBRARA40.</pre>	R14
1-10 Nio COKEVILLE 1-10 2-6 1-10 1-10 2-3 2-3 1-G NIOBRARA 1-10 Nio	brara 29 Lar to 1 PANTHERS Niobrara 40 Niobrara 36 Niobrara 29 Niobrara 29 Niobrara 22 Niobrara 22 Niobrara 03 CO. TIGERS brara 29 PEN	9 plays, 52 yards, 3:42 Henderson, A. kickoff 31 yards to the NIOBRARA29, Larson, C. return 0 yards to the NIOBRARA29. 5 drive start at 04:28. son, C. pass intercepted by Maddock, C. at the NIOBRARA40, Maddock, C. return 0 yards the NIOBRARA40. <i>1 play, 0 yards, 0:07</i> drive start at 04:21. Maddock, C. rush for 4 yards to the NIOBRARA36 (Smith, D.; Arnett, Taylen). Thornock, K. rush for 7 yards to the NIOBRARA29, 1ST DOWN COKEHS (DeGering, J.; Thurston, A.). Timeout Niobrara Co. Tigers, clock 03:39. Petersen, B. rush for 7 yards to the NIOBRARA22 (Arnett, Taylen). Timeout Niobrara Co. Tigers, clock 03:30. Davis, D. rush for 22 yards to the NIOBRARA0, 1ST DOWN COKEHS, TOUCHDOWN, clock 03:22. Henderson, A. kick attempt failed. <i>Cokeville Panthers 26, Niobrara Co. Tigers 6</i> <i>4 plays, 40 yards, 1:09</i> Henderson, A. kickoff 46 yards to the NIOBRARA14, DeGering, J. return 15 yards to the NIOBRARA29 (Fiscus, J.). 5 drive start at 03:12. VALTY COKEHS pass interference 15 yards to the NIOBRARA44, 1ST DOWN NIOBRARA.	
1-10 Nio COKEVILLE 1-10 2-6 1-10 1-10 2-3 2-3 1-G NIOBRARA 1-10 Nio	brara 29 Lar to 1 PANTHERS Niobrara 40 Niobrara 36 Niobrara 29 Niobrara 29 Niobrara 22 Niobrara 22 Niobrara 03 CO. TIGERS brara 29 PEN brara 44 Lar	<pre>9 plays, 52 yards, 3:42 Henderson, A. kickoff 31 yards to the NIOBRARA29, Larson, C. return 0 yards to the NIOBRARA29. idrive start at 04:28. son, C. pass intercepted by Maddock, C. at the NIOBRARA40, Maddock, C. return 0 yards the NIOBRARA40.</pre>	R14
1-10 Nio COKEVILLE 1-10 2-6 1-10 1-10 2-3 2-3 1-G NIOBRARA 1-10 Nio	brara 29 Lar to 1 PANTHERS Niobrara 40 Niobrara 36 Niobrara 29 Niobrara 29 Niobrara 22 Niobrara 22 Niobrara 03 CO. TIGERS brara 29 PEN brara 44 Lar	<pre>9 plays, 52 yards, 3:42 Henderson, A. kickoff 31 yards to the NIOBRARA29, Larson, C. return 0 yards to the NIOBRARA29. idvive start at 04:28. son, C. pass intercepted by Maddock, C. at the NIOBRARA40, Maddock, C. return 0 yards the NIOBRARA40.</pre>	R14
1-10 Nio COKEVILLE 1-10 2-6 1-10 1-10 2-3 2-3 1-G NIOBRARA 1-10 Nio 1-10 Nio	brara 29 Lar to 1 PANTHERS Niobrara 40 Niobrara 36 Niobrara 29 Niobrara 29 Niobrara 22 Niobrara 22 Niobrara 03 CO. TIGERS brara 29 PEN brara 44 Lar Joh	<pre>9 plays, 52 yards, 3:42 Henderson, A. kickoff 31 yards to the NIOBRARA29, Larson, C. return 0 yards to the NIOBRARA29. Grive start at 04:28. Son, C. pass intercepted by Maddock, C. at the NIOBRARA40, Maddock, C. return 0 yards the NIOBRARA40.</pre>	R14
1-10 Nio COKEVILLE 1-10 2-6 1-10 1-10 2-3 2-3 1-G NIOBRARA 1-10 Nio 1-10 Nio COKEVILLE 1-10	brara 29 Lar to 1 PANTHERS Niobrara 40 Niobrara 36 Niobrara 29 Niobrara 29 Niobrara 22 Niobrara 22 Niobrara 03 CO. TIGERS brara 29 PEN brara 44 Lar Joh PANTHERS Niobrara 45	<pre>9 plays, 52 yards, 3:42 Henderson, A. kickoff 31 yards to the NIOBRARA29, Larson, C. return 0 yards to the NIOBRARA29. idvive start at 04:28. son, C. pass intercepted by Maddock, C. at the NIOBRARA40, Maddock, C. return 0 yards the NIOBRARA40.</pre>	R14

- 2-12 Niobrara 47 Petersen, B. rush for no gain to the NIOBRARA47 (Spivey, J.).
- 3-12 Niobrara 47 Petersen, B. rush for 12 yards to the NIOBRARA35, 1ST DOWN COKEHS (Thurston, A.). R15
- 1-10 Niobrara 35 PENALTY NIOBRARA personal foul 15 yards to the NIOBRARA20, 1ST DOWN COKEHS. X16
- 1-10 Niobrara 20 Petersen, B. rush for loss of 2 yards to the NIOBRARA22 (Spivey, J.).
- 2-12 Niobrara 22 Petersen, B. rush for 7 yards to the NIOBRARA15 (DeGering, J.).
- 3-5 Niobrara 15 Petersen, B. rush for loss of 8 yards to the NIOBRARA23 (Smith, D.; Mason, T.). End of game, clock 00:00.

Play-by-Play Summary (4th quarter) Niobrara Co. Tigers vs Cokeville Panthers (Nov 13, 2010 at Laramie, Wyoming)

6 plays, 22 yards, 2:59 FINAL SCORE: Cokeville Panthers 26, Niobrara Co. Tigers 6											
Time 1st Downs Conversions											
Quarter Summary	Score	Poss	R	Р	Х	Т	3rd	4th	Rushing	Passing	Penalties
Niobrara Co. Tigers	0	02:28	0	1	1	2	0-1	0-2	6-13	1-3-1-8	1-15
Cokeville Panthers	12	09:32	6	1	1	8	1-4	1-2	22-95	1-1-0-18	2-20

Quickie Statistics (4th quarter only) Niobrara Co. Tigers vs Cokeville Panthers (Nov 13, 2010 at Laramie, Wyoming)

	NIOBRARA	COKEHS
Score	0	12
FIRST DOWNS	2	8
RUSHES-YARDS (NET)	6-13	22-95
PASSING YDS (NET)	8	18
Passes Att-Comp-Int	3-1-1	1-1-0
TOTAL OFFENSE PLAYS-YARDS	9-21	23-113
Fumble Returns-Yards	0-0	0-0
Punt Returns-Yards	0-0	0-0
Kickoff Returns-Yards	2-15	0-0
Interception Returns-Yards	0-0	1-0
Punts (Number-Avg)	0-0.0	0-0.0
Fumbles-Lost	1-1	0-0
Penalties-Yards	1-15	2-20
Possession Time	02:28	09:32
Third-Down Conversions	0 of 1	1 of 4
Fourth-Down Conversions	0 of 2	1 of 2

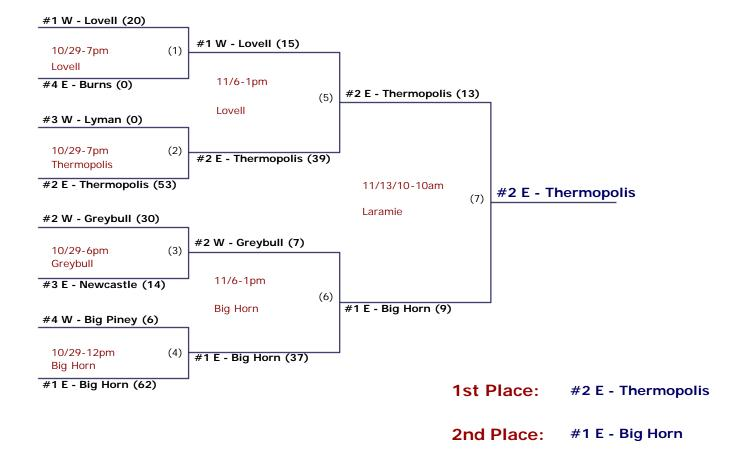
Niobrara Co. Tigers

Niobrara Co. T	igers	Cokeville Panthers						
Rushing	No. Gain Loss Net TD Lg Avg	Rushing No. Gain Loss Net	TD Lg Avg					
Hladky, L.	1 4 0 4 0 4 4.0	Thornock, K. 4 33 0 33	0 13 8.2					
DeGering, J.	3 4 0 4 0 3 1.3	Davis, D. 1 22 0 22	1 22 22.0					
Thurston, A.	1 4 0 4 0 4 4.0	Maddock, C. 7 22 3 19	0 8 2.7					
Larson, C.	1 1 0 1 0 1 1.0	Petersen, B. 9 30 12 18	0 12 2.0					
Passing	C-A-I Yds TD Long Sack		Long Sack					
Hladky, L.	1-2-0 8 0 8 0	Petersen, B. 1-1-0 18 1	18 0					
Larson, C.	0-1-1 0 0 0 0							
Receiving	No. Yards TD Long	Receiving No. Yards TD Lo	ong					
Johnson, T.	1 8 0 8	Davis, D. 1 18 1	18					
Punting	No. Yds Avg Long In20 TB	Punting No. Yds Avg Lon	g In20 TB					
Punt Returns	No. Yards TD Long	Punt Returns No. Yards TD Lo	ong					
Kick Returns	No. Yards TD Long	Kick Returns No. Yards TD Lo	ong					
DeGering, J.	1 15 0 15							
Larson, Č.	1 0 0 0							
Tackles	UA-A Total Sacks TFL	Tackles UA-A Total Sacks	TFL					
DeGering, J.	2-3 3.5 0.0 0.5	Teichert, Brig. 3-1 3.5 0.0	0.0					
Thurston, A.	2-3 3.5 0.0 0.0	Thornock, K. 1-0 1.0 0.0	0.0					
Hladky, L.	3-0 3.0 0.0 0.0	Fiscus, J. 1-0 1.0 0.0	0.0					
Spivey, J.	3-0 3.0 0.0 1.0	Petersen, B. 1-0 1.0 0.0	0.0					
Qtr Time	Scoring Play		V-H					
1st 07:58	NIOBRARA - DeGering, J. 10 yd run (Ar	nett, Tyler kick failed), 10-80 4:02	6 - 0					
06:29								
2nd 00:31								
4th 04:32	COKEHS - Davis, D. 18 yd pass from Petersen, B. (Her		0 - 6					
03:22	COKEHS - Davis, D. 22 yd run (Henderson, A. kick failed), 4-40 1:09							



2010 State 2A Football Championship Bracket





Scoring Summary (Final) Thermopolis Bobcats vs Big Horn Rams (Nov 13, 2010 at Laramie, Wyo.)

Thermopolis Bobcats (10-1) vs. Big Horn Rams (10-1) Date: Nov 13, 2010 • Site: Laramie, Wyo. • Stadium: War Memorial Attendance:

Score by Quarters	1	2	3	4	Total
Thermopolis Bobcats	0	7	0	6	13
Big Horn Rams	3	3	0	3	9

Qtr Time	Scoring Play	V-H
1st 05:30	BIGHORN - Wollenman, C. 28 yd field goal, 14-60 6:41	0 - 3
2nd 03:24	BIGHORN - Wollenman, C. 36 yd field goal, 15-53 5:46	0 - 6
00:19	THERMOP - Syverson, M. 1 yd run (Larson, K. kick), 8-71 1:03	7 - 6
4th 06:55	BIGHORN - Wollenman, C. 30 yd field goal, 11-42 4:12	7 - 9
01:03	THERMOP - Syverson, M. 5 yd run (Syverson, M. pass failed), 16-75 5:52	13 - 9

Kickoff time: 10:00 AM • End of Game: 12:28 pm • Total elapsed time: 2:28 Officials:

Temperature: 24 • Wind: NNE 4mph • Weather: Cold and cloudy

Team Statistics (Final) Thermopolis Bobcats vs Big Horn Rams (Nov 13, 2010 at Laramie, Wyo.)

	THERMOP	BIGHORN
FIRST DOWNS	14	19
Rushing	8	9
Passing	6	9
Penalty	0	1
NET YARDS RUSHING	114	143
Rushing Attempts	36	31
Average Per Rush	3.2	4.6
Rushing Touchdowns	2	0
Yards Gained Rushing	133	148
Yards Lost Rushing	19	5
NET YARDS PASSING	123	144
Completions-Attempts-Int	11-20-1	14-31-2
Average Per Attempt	6.2	4.6
Average Per Completion	11.2	10.3
Passing Touchdowns	0	0
TOTAL OFFENSE YARDS	237	287
Total offense plays	56	62
Average Gain Per Play	4.2	4.6
Fumbles: Number-Lost	3-2	1-0
Penalties: Number-Yards	9-56	5-25
PUNTS-YARDS	3-124	4-108
Average Yards Per Punt	41.3	27.0
Net Yards Per Punt	36.0	18.2
Inside 20	0	1
50+ Yards	0	0
Touchbacks	0	0
Fair catch	1	0
KICKOFFS-YARDS	3-117	4-215
Average Yards Per Kickoff	39.0	53.8
Net Yards Per Kickoff	27.0	27.2
Touchbacks	0	0
Punt returns: Number-Yards-TD	4-35-0	2-16-0
Average Per Return	8.8	8.0
Kickoff returns: Number-Yds-TD	4-106-0	3-36-0
Average Per Return	26.5	12.0
Interceptions: Number-Yds-TD	2-25-0	1-0-0
Fumble Returns: Number-Yds-TD	0-0-0	0-0-0
Miscellaneous Yards	0	0
Possession Time	23:07	24:53
1st Quarter	3:52	8:08
2nd Quarter	4:51	7:09
3rd Quarter	7:01	4:59
4th Quarter	7:23	4:37
Third-Down Conversions	8 of 13	4 of 12
Fourth-Down Conversions	1 of 1	2 of 2
Red-Zone Scores-Chances	2-2	3-3
Touchdowns	2-2	0-3
Field goals	0-2	3-3
Sacks By: Number-Yards	0-0	1-9
PAT Kicks	1-1	0-0
Field Goals	0-0	3-4

Individual Statistics (Final) Thermopolis Bobcats vs Big Horn Rams (Nov 13, 2010 at Laramie, Wyo.)

Big Horn Rams

Thermopolis Bobcats

–		–	
Rushing	No. Gain Loss Net TD Lg Avg	Rushing	No. Gain Loss Net TD Lg Avg
Syverson, M.	20 88 15 73 2 17 3.7	Rougeau, D.	16 69 5 64 0 26 4.0
Pebbles, K.	11 39 0 39 0 16 3.5	Wollenman, C.	7 42 0 42 0 19 6.0
Brown, J.	2 5 2 3 0 5 1.5	Klepperich, M.	7 23 0 23 0 6 3.3
Larson, K.	1 1 0 1 0 1 1.0	Alzheimer, N.	1 14 0 14 0 14 14.0
TEAM	2 0 2 -2 0 0 -1.0	Totals	31 148 5 143 0 26 4.6
Totals	36 133 19 114 2 17 3.2		
Passing	C-A-I Yds TD Long Sack	Passing	C-A-I Yds TD Long Sack
Syverson, M.	<u>11-20-1 123 0 33 1</u>	Wollenman, C.	14-30-2 144 0 18 0
Totals	11-20-1 123 0 33 1	Rougeau, D.	0-1-0 0 0 0 0
		Totals	14-31-2 144 0 18 0
Receiving	No. Yards TD Long	Receiving	No. Yards TD Long
Brown, J.	4 64 0 31	Mirich, W.	7 78 0 18
Ryan, C.	3 52 0 33	Klepperich, M.	2 23 0 18
Pebbles, K.	3 3 0 4	Wollenman, L.	2 23 0 16
Casciato, L.	1 4 0 4	Ponce, C.	1 16 0 16
Totals	11 123 0 33	Stookey, D.	1 3 0 3
		Rougeau, D.	<u> </u>
		Totals	14 144 0 18
Punting	No. Yds Avg Long In20 TB	Punting	No. Yds Avg Long In20 TB
Cornwell, T.	3 124 41.3 47 0 0	Metzger, B.	3 108 36.0 42 1 0
Totals	3 124 41.3 47 0 0	TEAM	1 0 0.0 0 0
		T 1 1	
		Totals	4 108 27.0 42 1 0
	Punt Kickoff Intercept	lotais	4 108 27.0 42 1 0 Punt Kickoff Intercept
Returns	Punt Kickoff Intercept No Yds Lg No Yds Lg No Yds Lg	Returns	
Returns Pebbles, K.			Punt Kickoff Intercept
	No Yds Lg No Yds Lg No Yds Lg	Returns	Punt Kickoff Intercept No Yds Lg No Yds Lg No Yds Lg
Pebbles, K.	No Yds Lg No Yds Lg No Yds Lg 2 26 18 0 0 1 12 12	Returns Ponce, C.	PuntKickoffInterceptNo YdsLgNo YdsLg113131141400
Pebbles, K. Ryan, C.	No Yds Lg No Yds Lg No Yds Lg 2 26 18 0 0 1 12 12 1 4 4 0 0 0 0 0 1 5 0 0 0 0 0 0 0 0 0 4 106 42 1 13 13	Returns Ponce, C. Mirich, W.	Punt Kickoff Intercept No Yds Lg No Yds Lg No Yds Lg 1 13 13 1 14 14 0 0 0 1 3 3 0 0 0 0 0 0 0 0 0 2 22 17 0 0 0 0 0 0 0 0 0 1 0 0
Pebbles, K. Ryan, C. Cornwell, T.	No Yds Lg No Yds Lg No Yds Lg 2 26 18 0 0 1 12 12 1 4 4 0 0 0 0 0 1 5 0 0 0 0 0 0	Returns Ponce, C. Mirich, W. O'Dell, W.	Punt Kickoff Intercept No Yds Lg No Yds Lg No Yds Lg 1 13 13 1 14 14 0 0 0 1 3 3 0
Pebbles, K. Ryan, C. Cornwell, T. Brown, J.	No Yds Lg No Yds Lg No Yds Lg 2 26 18 0 0 1 12 12 1 4 4 0 0 0 0 0 1 5 0 0 0 0 0 0 0 0 0 0 4 106 42 1 13 13	Returns Ponce, C. Mirich, W. O'Dell, W. Passini, T.	Punt Kickoff Intercept No Yds Lg No Yds Lg No Yds Lg 1 13 13 1 14 14 0 0 0 1 3 3 0 0 0 0 0 0 0 0 0 2 22 17 0 0 0 0 0 0 0 0 0 1 0 0
Pebbles, K. Ryan, C. Cornwell, T. <u>Brown, J.</u> Totals	No Yds Lg No Yds Lg No Yds Lg 2 26 18 0 0 1 12 12 1 4 4 0 0 0 0 0 0 1 5 0 0 0 0 0 0 0 0 0 0 4 106 42 1 13 13 4 35 18 4 106 42 2 25 13	Returns Ponce, C. Mirich, W. O'Dell, W. Passini, T. Totals	Punt Kickoff Intercept No Yds Lg No Yds Lg No Yds Lg 1 13 13 1 14 14 0 0 0 1 3 3 0 0 0 0 0 0 0 0 0 2 22 17 0 0 0 0 0 0 0 0 0 1 0 0 2 16 13 3 36 17 1 0 0
Pebbles, K. Ryan, C. Cornwell, T. <u>Brown, J.</u> Totals	No Yds Lg No Yds Lg No Yds Lg 2 26 18 0 0 1 12 12 1 4 4 0 0 0 0 0 0 1 5 0 0 0 0 0 0 0 0 0 0 4 106 42 1 13 13 4 35 18 4 106 42 2 25 13	Returns Ponce, C. Mirich, W. O'Dell, W. <u>Passini, T.</u> Totals Field goals	Punt Kickoff Intercept No Yds Lg No Yds Lg No Yds Lg 1 13 13 1 14 14 0 0 0 1 3 3 0 0 0 0 0 0 0 0 0 2 22 17 0 0 0 0 0 0 0 0 1 0 0 2 16 13 3 36 17 1 0 0 Qtr Time Dist Result Est Est </td
Pebbles, K. Ryan, C. Cornwell, T. <u>Brown, J.</u> Totals	No Yds Lg No Yds Lg No Yds Lg 2 26 18 0 0 1 12 12 1 4 4 0 0 0 0 0 0 1 5 0 0 0 0 0 0 0 0 0 0 4 106 42 1 13 13 4 35 18 4 106 42 2 25 13	Returns Ponce, C. Mirich, W. O'Dell, W. <u>Passini, T.</u> Totals Field goals Wollenman, C.	Punt Kickoff Intercept No Yds Lg No Yds Lg No Yds Lg 1 13 13 1 14 14 0 0 0 1 3 3 0 0 0 0 0 0 0 0 2 22 17 0 0 0 0 0 0 0 0 0 1 0 0 2 16 13 3 36 17 1 0 0 2tr Time Dist Result 1 1 1 1
Pebbles, K. Ryan, C. Cornwell, T. <u>Brown, J.</u> Totals	No Yds Lg No Yds Lg No Yds Lg 2 26 18 0 0 1 12 12 1 4 4 0 0 0 0 0 0 1 5 0 0 0 0 0 0 0 0 0 0 4 106 42 1 13 13 4 35 18 4 106 42 2 25 13	Returns Ponce, C. Mirich, W. O'Dell, W. Passini, T. Totals Field goals Wollenman, C. Wollenman, C.	Punt Kickoff Intercept No Yds Lg No Yds Lg No Yds Lg 1 13 13 1 14 14 0 0 0 1 3 3 0 0 0 0 0 0 0 0 2 22 17 0 0 0 0 0 0 0 0 0 1 0 0 2 16 13 3 36 17 1 0 0 2 16 13 3 36 17 1 0 0 Otr Time Dist Result Result <thr< td=""></thr<>
Pebbles, K. Ryan, C. Cornwell, T. <u>Brown, J.</u> Totals Field goals	No Yds Lg No Yds Lg No Yds Lg 2 26 18 0 0 1 12 12 1 4 4 0 0 0 0 0 0 1 5 0 0 0 0 0 0 0 0 0 0 4 106 42 1 13 13 4 35 18 4 106 42 2 25 13 Qtr Time Dist Result X	Returns Ponce, C. Mirich, W. O'Dell, W. Passini, T. Totals Field goals Wollenman, C. Wollenman, C. Wollenman, C. Wollenman, C.	Punt Kickoff Intercept No Yds Lg No Yds Lg No Yds Lg 1 13 13 1 14 14 0 0 0 1 3 3 0 0 0 0 0 0 0 0 0 2 22 17 0 0 0 0 0 0 0 0 0 1 0 0 2 16 13 3 36 17 1 0 0 2 16 13 3 36 17 1 0 0 2 16 13 3 36 17 1 0 0 2 16 13 28 yards Good 2 2 1st 05:30 28 yards Good 2 2 3 3 3
Pebbles, K. Ryan, C. Cornwell, T. <u>Brown, J.</u> Totals	No Yds Lg No Yds Lg No Yds Lg 2 26 18 0 0 1 12 12 1 4 4 0 0 0 0 0 0 1 5 0 0 0 0 0 0 0 0 0 0 4 106 42 1 13 13 4 35 18 4 106 42 2 25 13	Returns Ponce, C. Mirich, W. O'Dell, W. Passini, T. Totals Field goals Wollenman, C. Wollenman, C. Wollenman, C.	Punt Kickoff Intercept No Yds Lg No Yds Lg No Yds Lg 1 13 13 1 14 14 0 0 0 1 3 3 0 0 0 0 0 0 0 0 0 2 22 17 0 0 0 0 0 0 0 0 0 1 0 0 2 16 13 3 36 17 1 0 0 2 16 13 3 36 17 1 0 0 Otr Time Dist Result Resul
Pebbles, K. Ryan, C. Cornwell, T. Brown, J. Totals Field goals Kickoffs	No Yds Lg No Yds Lg No Yds Lg 2 26 18 0 0 1 12 12 1 4 4 0 0 0 0 0 0 1 5 0 0 0 0 0 0 0 0 0 0 4 106 42 1 13 13 4 35 18 4 106 42 2 25 13 Otr Time Dist Result Kesult Kesult Kesult	Returns Ponce, C. Mirich, W. O'Dell, W. Passini, T. Totals Field goals Wollenman, C. Wollenman, C. Wollenman, C. Wollenman, C. Wollenman, C.	Punt Kickoff Intercept No Yds Lg No Yds Lg No Yds Lg 1 13 13 1 14 14 0 0 0 1 3 3 0 0 0 0 0 0 0 0 0 2 22 17 0 0 0 0 0 0 0 0 0 1 0 0 0 0 0 0 0 1 0 0 0 2 16 13 3 36 17 1 0 0 2 16 13 3 36 17 1 0 0 2 16 13 3 36 17 1 0 0 2 16 13 28 yards Good 2 2 17 1 0 0 1st 05:30 28 yards Good 2
Pebbles, K. Ryan, C. Cornwell, T. Brown, J. Totals Field goals Kickoffs Larson, K.	No Yds Lg No Yds Lg No Yds Lg 2 26 18 0 0 0 1 12 12 1 4 4 0 0 0 0 0 0 0 1 5 0 0 0 0 0 0 0 0 0 0 4 106 42 1 13 13 4 35 18 4 106 42 2 25 13 Otr Time Dist Result Kesult Kesult Kes 13 117 39.0 0 0 0 0 0	Returns Ponce, C. Mirich, W. O'Dell, W. Passini, T. Totals Field goals Wollenman, C. Wollenman, C. Wollenman, C. Wollenman, C. Kickoffs Wollenman, C.	Punt Kickoff Intercept No Yds Lg No Yds Lg No Yds Lg 1 13 13 1 14 14 0 0 0 1 3 3 0 0 0 0 0 0 0 0 0 2 22 17 0 0 0 0 0 0 0 0 0 1 0 0 0 0 0 0 0 1 0 0 2 16 13 3 36 17 1 0 0 2 16 13 3 36 17 1 0 0 2 16 13 3 36 17 1 0 0 Otr Time Dist Result Result 1st 05:30 28 yards Good 20 20 21 30 yards Good 4 4 <td< td=""></td<>
Pebbles, K. Ryan, C. Cornwell, T. Brown, J. Totals Field goals Kickoffs Larson, K. All-purpose	No Yds Lg No Yds Lg No Yds Lg 2 26 18 0 0 1 12 12 1 4 4 0 0 0 0 0 0 1 5 0 0 0 0 0 0 0 0 0 0 4 106 42 1 13 13 4 35 18 4 106 42 2 25 13 Otr Time Dist Result Result No. Yards Avg TB OB 3 117 39.0 0 0 Run Rcv KR PR IR Total	ReturnsPonce, C.Mirich, W.O'Dell, W.Passini, T.TotalsField goalsWollenman, C.Wollenman, C.Wollenman, C.Wollenman, C.Wollenman, C.Wollenman, C.Wollenman, C.Wollenman, C.Mollenman, C.Mollenman, C.Mollenman, C.Mollenman, C.KickoffsWollenman, C.All-purpose	Punt Kickoff Intercept No Yds Lg No Yds Lg No Yds Lg 1 13 13 1 14 14 0 0 0 1 3 3 0 0 0 0 0 0 0 0 0 2 22 17 0 0 0 0 0 0 0 0 0 1 0 0 0 0 0 0 0 1 0 0 2 16 13 3 36 17 1 0 0 2 16 13 3 36 17 1 0 0 2 16 13 3 36 17 1 0 0 Ottr Time Dist Result Result 1st 05:30 28 yards Good 20 20 21 30 yards Good 4 4 <t< td=""></t<>
Pebbles, K. Ryan, C. Cornwell, T. Brown, J. Totals Field goals Kickoffs Larson, K. All-purpose Brown, J.	No Yds Lg No Yds Lg No Yds Lg 2 26 18 0 0 1 12 12 1 4 4 0 0 0 0 0 0 1 5 0 0 0 0 0 0 0 0 0 0 4 106 42 1 13 13 4 35 18 4 106 42 2 25 13 Otr Time Dist Result Kesult Kesult Kesult No. Yards Avg TB OB 0 0 0 3 117 39.0 0 0 0 0 0 Run Rcv KR PR IR Total 3 64 106 0 13 186	ReturnsPonce, C.Mirich, W.O'Dell, W.Passini, T.TotalsField goalsWollenman, C.Wollenman, C.Wollenman, C.Wollenman, C.Wollenman, C.Wollenman, C.Mollenman, C.Mollenman, C.Mollenman, C.Milenman, C.Milenman, C.Mirich, W.	Punt Kickoff Intercept No Yds Lg No Yds Lg No Yds Lg 1 13 13 1 14 14 0 0 0 1 3 3 0 0 0 0 0 0 0 0 0 2 22 17 0 0 0 0 0 0 0 0 0 1 0 0 0 0 0 0 0 0 0 0 0 2 16 13 3 36 17 1 0 0 2 16 13 3 36 17 1 0 0 2 16 13 3 36 17 1 0 0 2 16 13 3 36 yards Good 2 2 1st 05:30 28 yards Good 2 3 3 3
Pebbles, K. Ryan, C. Cornwell, T. Brown, J. Totals Field goals Kickoffs Larson, K. All-purpose Brown, J. Pebbles, K.	No Yds Lg No Yds Lg No Yds Lg 2 26 18 0 0 0 1 12 12 1 4 4 0 0 0 0 0 0 0 1 5 0 0 0 0 0 0 0 0 0 0 0 4 106 42 1 13 13 4 35 18 4 106 42 2 25 13 Otr Time Dist Result Result No. Yards Avg TB OB 3 117 39.0 0 0 0 Run Rcv KR PR IR Total 3 64 106 0 13 186 39 3 0 26 12 80	ReturnsPonce, C.Mirich, W.O'Dell, W.Passini, T.TotalsField goalsWollenman, C.Wollenman, C.Wollenman, C.Wollenman, C.Wollenman, C.Wollenman, C.Mollenman, C.Mollenman, C.Milenman, C.Milenman, C.KickoffsWollenman, C.KickoffsWollenman, C.KickoffsWollenman, C.KickoffsWollenman, C.KickoffsWollenman, C.KickoffsWollenman, C.KickoffsWollenman, C.	Punt Kickoff Intercept No Yds Lg No Yds Lg No Yds Lg 1 13 13 1 14 14 0 0 0 1 3 3 0 0 0 0 0 0 0 0 0 2 22 17 0 0 0 0 0 0 0 0 0 1 0 0 0 0 0 0 0 0 0 0 0 2 16 13 3 36 17 1 0 0 2 16 13 3 36 17 1 0 0 2 16 13 3 36 17 1 0 0 2 16 13 28 yards Good 20 20 2 16 13 3 36 yards Good 20 2 <td< td=""></td<>

FUMBLES: Thermopolis Bobcats-Brown, J. 2-2; Pebbles, K. 1-0. Big Horn Rams-Wollenman, C. 1-0.

Defensive Statistics (Final) Thermopolis Bobcats vs Big Horn Rams (Nov 13, 2010 at Laramie, Wyo.)

# Thermopolis Bobca	Solo	Ast	Total	Sacks-Yds	TFL-Yds	FF	FR-Yds	Int-Yds	BrUp	Blks	QBH
20 Brown, J.	10	0	10.0	-	-	-	-	1-13	1	-	-
33 Larson, K.	8	4	10.0	-	1.0-5	1	-	-	-	-	-
88 Moore, J.	5	7	8.5	-	-	-	-	-	-	-	-
8 Pebbles, K.	3	2	4.0	-	-	-	-	1-12	-	-	-
61 Cornwell, T.	3	2	4.0	-	-	-	-	-	-	1	-
79 Enis, W.	1	3	2.5	-	-	-	-	-	-	-	-
54 Loos, K.	0	5	2.5	-	-	-	-	-	-	-	-
10 Syverson, M.	2	0	2.0	-	-	-	-	-	2	-	-
17 Ryan, C.	2	0	2.0	-	-	-	-	-	1	-	-
3 Casciato, L.	0	4	2.0	-	-	-	-	-	-	-	-
28 Brown, C.	1	0	1.0	-	-	-	-	-	-	-	-
50 Syverson, C.	0	1	0.5	-	-	-	-	-	-	-	-
Totals	35	28	49.0	0.0-0	1.0-5	1	0-0	2-25	4	1	0
# Big Horn Rams	Solo			Sacks-Yds	TFL-Yds	FF	FR-Yds	Int-Yds	BrUp	Blks	QBH
73 Perry, C.	6	9	10.5	-	2.5-4	-	-	-	-	-	-
56 Metzger, B.	4	4	6.0	1.0-9	2.0-12	-	1-0	-	-	-	-
36 Klepperich, M.	2	6	5.0	-	0.5-1	-	-	-	-	-	-
72 Alzheimer, N.	3	2	4.0	-	-	-	-	-	-	-	-
48 Passini, S.	1	5	3.5	-	-	-	-	-	-	-	-
75 Collins, C.	1	5	3.5	-	1.0-1	-	-	-	-	-	-
58 Eisenach, K.	3	0	3.0	-	-	-	-	-	-	-	-
14 Rougeau, D.	3	0	3.0	-	-	-	-	-	1	-	-
15 Ponce, C.	3	0	3.0	-	1.0-2	1	-	-	-	-	-
7 Wollenman, C.	2	0	2.0	-	-	1	1-0	-	-	-	-
18 Wollenman, L.	2	0	2.0	-	-	-	-	-	-	-	-
6 Passini, T.	1	1	1.5	-	-	-	-	1-0	-	-	-
25 Brandt, S.	1	0	1.0	-	-	-	-	-	-	-	-
22 Carzoli, C.	1	0	1.0	-	-	-	-	-	-	-	-
79 Eisley, K.	1	0	1.0	-	-	-	-	-	-	-	-
Totals	34	32	50.0	1.0-9	7.0-20	2	2-0	1-0	1	0	0

Drive Chart (By Team) (Final) Thermopolis Bobcats vs Big Horn Rams (Nov 13, 2010 at Laramie, Wyo.)

			Drive St	arted		Drive	Ended	Consum	ed
Team 0	Qtr	Spot	Time	Obtained	Spot	Time	How lost	PI - Yds	TOP
THERMO	1st	T48	05:30	Kickoff	T48	05:19	Fumble	0 - 0	0:11
THERMO		T40	05:00	Interception	B37	01:43	Fumble	8 - 23	3:17
THERMO		T39	00:35	Punt	T47	09:10	Punt	6 - 8	3:25
THERMO 2	2nd	T29	03:24	Kickoff	T29	02:26	Punt	3 - 0	0:58
THERMO		T29	01:22	Punt	B00	00:19	*TOUCHDOWN	8 - 71	1:03 .
THERMO		T35	00:00	Missed FG	T35	00:00	End of half	0 - 0	0:00
THERMO 3	3rd	T29	12:00	Kickoff	B21	06:01	Interception	10 - 50	5:59
THERMO		T17	01:02	Punt	T11	11:07	Punt	3 - (6)	1:55
THERMO 4	4th	T25	06:55	Kickoff	B00	01:03	*TOUCHDOWN	16 - 75	5:52.
THERMO		T37	00:38	Interception	T35	00:00	End of half	2 - (2)	0:38

	1st	2nd	3rd	4th	1st	2nd	
Thermopolis Bobcats	Qtr	Qtr	Qtr	Qtr	Half	Half	Total
Time of possession	03:52	04:51	07:01	07:23	08:43	14:24	23:07
3rd down conversions	0-1	2-4	2-3	4-5	2-5	6-8	8-13
Average field position	T39	T29	T23	T31	T34	T27	T30
4th down conversions	1-1	0-0	0-0	0-0	1-1	0-0	1-1

			Drive St	arted		Drive	e Ended	Consum	ned
Team	Qtr	Spot	Time	Obtained	Spot	Time	How lost	PI - Yds	TOP
BIGHOR	1st	B29	12:00	Kickoff	T11	05:19	*FIELD GOAL	14 - 60	6:41.
BIGHOR		T48	05:19	Fumble	T43	05:00	Interception	2 - 5	0:19
BIGHOR		B37	01:43	Fumble	B37	00:35	Punt	3 - 0	1:08
BIGHOR	2nd	B28	09:10	Punt	T19	03:24	*FIELD GOAL	15 - 53	5:46.
BIGHOR		B32	02:26	Punt	B48	01:22	Punt	4 - 16	1:04
BIGHOR		B28	00:19	Kickoff	T35	00:00	Missed FG	3 - 37	0:19
BIGHOR	3rd	B01	06:01	Interception	T48	01:02	Punt	11 - 51	4:59
BIGHOR	4th	B45	11:07	Punt	T13	06:55	*FIELD GOAL	11 - 42	4:12.
BIGHOR		B42	01:03	Kickoff	T42	00:38	Interception	3 - 16	0:25

	1st	2nd	3rd	4th	1st	2nd	
Big Horn Rams	Qtr	Qtr	Qtr	Qtr	Half	Half	Total
Time of possession	08:08	07:09	04:59	04:37	15:17	09:36	24:53
3rd down conversions	1-3	1-4	1-3	1-2	2-7	2-5	4-12
Average field position	B39	B29	B01	B43	B34	B29	B32
4th down conversions	0-0	1-1	1-1	0-0	1-1	1-1	2-2

Drive Chart (By Quarter) (Final) Thermopolis Bobcats vs Big Horn Rams (Nov 13, 2010 at Laramie, Wyo.)

			Drive St	arted		Drive	Ended	Consum	ned
Team	Qtr	Spot	Time	Obtained	Spot	Time	How lost	PI - Yds	TOP
BIGHOR	1st	B29	12:00	Kickoff	T11	05:19	*FIELD GOAL	14 - 60	6:41.
THERMO		T48	05:30	Kickoff	T48	05:19	Fumble	0 - 0	0:11
BIGHOR		T48	05:19	Fumble	T43	05:00	Interception	2 - 5	0:19
THERMO		T40	05:00	Interception	B37	01:43	Fumble	8 - 23	3:17
BIGHOR		B37	01:43	Fumble	B37	00:35	Punt	3 - 0	1:08
THERMO		T39	00:35	Punt	T47	09:10	Punt	6 - 8	3:25
BIGHOR	2nd	B28	09:10	Punt	T19	03:24	*FIELD GOAL	15 - 53	5:46 .
THERMO		T29	03:24	Kickoff	T29	02:26	Punt	3 - 0	0:58
BIGHOR		B32	02:26	Punt	B48	01:22	Punt	4 - 16	1:04
THERMO		T29	01:22	Punt	B00	00:19	*TOUCHDOWN	8 - 71	1:03.
BIGHOR		B28	00:19	Kickoff	T35	00:00	Missed FG	3 - 37	0:19
THERMO		T35	00:00	Missed FG	T35	00:00	End of half	0 - 0	0:00
THERMO	3rd	T29	12:00	Kickoff	B21	06:01	Interception	10 - 50	5:59
BIGHOR		B01	06:01	Interception	T48	01:02	Punt	11 - 51	4:59
THERMO		T17	01:02	Punt	T11	11:07	Punt	3 - (6)	1:55
BIGHOR	4th	B45	11:07	Punt	T13	06:55	*FIELD GOAL	11 - 42	4:12.
THERMO		T25	06:55	Kickoff	B00	01:03	*TOUCHDOWN	16 - 75	5:52.
BIGHOR		B42	01:03	Kickoff	T42	00:38	Interception	3 - 16	0:25
THERMO		T37	00:38	Interception	T35	00:00	End of half	2 - (2)	0:38

Play-by-Play Summary (1st quarter) Thermopolis Bobcats vs Big Horn Rams (Nov 13, 2010 at Laramie, Wyo.)

1-10 Thermop 40 THERMOP ball on THERMOP40.	
1-10 Thermop 40 THERMOP ball on THERMOP40.	
Larson, K. kickoff 45 yards to the BIGHORN15, Ponce, C. return 14 yards to the BIGHORN29	
(Brown, J.).	
1-10 Bighorn 29 Rougeau, D. rush for 7 yards to the BIGHORN36 (Pebbles, K.).	
2-3 Bighorn 36 Rougeau, D. rush for 2 yards to the BIGHORN38 (Cornwell, T.).	_
3-1 Bighorn 38 Rougeau, D. rush for 4 yards to the BIGHORN42, 1ST DOWN BIGHORN (Loos, K.; Moore, J.).	R1
1-10 Bighorn 42 Klepperich, M. rush for 4 yards to the BIGHORN46 (Larson, K.; Loos, K.).	
2-6 Bighorn 46 Wollenman, C. pass complete to Mirich, W. for 12 yards to the THERMOP42, 1ST DOWN BIGHORN	P2
(Brown, J.).	
1-10 Thermop 42 Klepperich, M. rush for 4 yards to the THERMOP38 (Larson, K.).	Do
2-6 Thermop 38 Klepperich, M. rush for 6 yards to the THERMOP32, 1ST DOWN BIGHORN (Moore, J.).	R3
1-10 Thermop 32 Wollenman, C. pass complete to Mirich, W. for 14 yards to the THERMOP18, 1ST DOWN BIGHORN	Ρ4
(Brown, J.).	
1-10 Thermop 18 Klepperich, M. rush for no gain to the THERMOP18 (Loos, K.; Cornwell, T.).	
2-10 Thermop 18 Klepperich, M. rush for 3 yards to the THERMOP15 (Larson, K.).	VE
3-7 Thermop 15 PENALTY THERMOP pass interference 8 yards to the THERMOP7, 1ST DOWN BIGHORN.	X5
1-G Thermop 07 Rougeau, D. rush for loss of 5 yards to the THERMOP12 (Larson, K.).	
2-G Thermop 12 Rougeau, D. rush for 1 yard to the THERMOP11 (Cornwell, T.; Moore, J.).	
3-G Thermop 11 Wollenman, C. pass incomplete to Ponce, C	
4-G Thermop 11 (Syverson, M.). 4-G Thermop 11 Wollenman, C. field goal attempt from 28 GOOD, clock 05:30.	
4-G Thermop 11 Wollenman, C. field goal attempt from 28 GOOD, clock 05:30. Big Horn Rams 3, Thermopolis Bobcats 0	
14 plays, 60 yards, 6:30	
Wollenman, C. kickoff 54 yards to the THERMOP6, Brown, J. return 42 yards to the	
THERMOP48, fumble forced by Wollenman, C., fumble by Brown, J. recovered by BIGHORN	
Wollenman, C. at THERMOP48.	
BIG HORN RAMS drive start at 05:19.	
1-10 Thermop 48 PENALTY THERMOP offside 5 yards to the THERMOP43.	
1-5 Thermop 43 Wollenman, C. pass incomplete to Stookey, D	
2-5 Thermop 43 Wollenman, C. pass intercepted by Brown, J. at the THERMOP27, Brown, J. return 13 yards	
to the THERMOP40 (Klepperich, M.; Collins, C.).	
2 plays, 5 yards, 0:19	
THERMOPOLIS BOBCATS drive start at 05:00.	
1-10 Thermop 40 Syverson, M. pass complete to Pebbles, K. for loss of 1 yard to the THERMOP39 (Collins,	
C.).	
2-11 Thermop 39 Syverson, M. rush for 6 yards to the THERMOP45 (Klepperich, M.; Alzheimer, N.).	
3-5 Thermop 45 Syverson, M. pass complete to Casciato, L. for 4 yards to the THERMOP49.	
4-1 Thermop 49 Syverson, M. rush for 2 yards to the BIGHORN49, 1ST DOWN THERMOP (Alzheimer, N.).	R1
1-10 Bighorn 49 Syverson, M. pass incomplete to Brown, J	
2-10 Bighorn 49 Pebbles, K. rush for 16 yards to the BIGHORN33, 1ST DOWN THERMOP (Ponce, C.).	R2
1-10 Bighorn 33 Syverson, M. pass complete to Ryan, C. for loss of 2 yards to the BIGHORN35 (Perry, C.).	
2-12 Bighorn 35 Brown, J. rush for loss of 2 yards to the BIGHORN37, fumble forced by Ponce, C., fumble	
by Brown, J. recovered by BIGHORN Metzger, B. at BIGHORN37.	
8 plays, 23 yards, 3:17	
BIG HORN RAMS drive start at 01:43.	
1-10 Bighorn 37 Rougeau, D. rush for 2 yards to the BIGHORN39 (Brown, J.).	
2-8 Bighorn 39 Wollenman, C. pass incomplete to Ponce, C	
3-8 Bighorn 39 PENALTY BIGHORN false start 5 yards to the BIGHORN34.	
3-13 Bighorn 34 Wollenman, C. pass complete to Stookey, D. for 3 yards to the BIGHORN37, out-of-bounds	
(Larson, K.).	
4-10 Bighorn 37 Metzger, B. punt 42 yards to the THERMOP21, Pebbles, K. return 18 yards to the THERMOP39,	
out-of-bounds (Brandt, S.).	
3 plays 0 vards 1.08	

3 plays, C) yards,	1:08
------------	----------	------

THERMOPOLIS BOBCATS drive start at 00:35.

1-10 Thermop 39 Pebbles, K. rush for no gain to the THERMOP39 (Passini, S.;Perry, C.). END OF 1st QUARTER: Big Horn Rams 3, Thermopolis Bobcats 0

		Time		1st D	owns	5	Conve	rsions			
Quarter Summary	Score	Poss	R	Р	Х	Т	3rd	4th	Rushing	Passing	Penalties
Thermopolis Bobcat	0	04:03	2	0	0	2	0-1	1-1	5-22	3-4-0-1	2-13
Big Horn Rams	3	07:57	2	2	1	5	1-3	0-0	11-28	3-7-1-29	1-5

Quickie Statistics (1st quarter) Thermopolis Bobcats vs Big Horn Rams (Nov 13, 2010 at Laramie, Wyo.)

	THERMOP	BIGHORN
Score	0	3
FIRST DOWNS	2	5
RUSHES-YARDS (NET)	5-22	11-28
PASSING YDS (NET)	1	29
Passes Att-Comp-Int	4-3-0	7-3-1
TOTAL OFFENSE PLAYS-YARDS	9-23	18-57
Fumble Returns-Yards	0-0	0-0
Punt Returns-Yards	1-18	0-0
Kickoff Returns-Yards	1-42	1-14
Interception Returns-Yards	1-13	0-0
Punts (Number-Avg)	0-0.0	1-42.0
Fumbles-Lost	2-2	0-0
Penalties-Yards	2-13	1-5
Possession Time	04:03	07:57
Third-Down Conversions	0 of 1	1 of 3
Fourth-Down Conversions	1 of 1	0 of 0

Big Horn Rams

Thermopolis Bobcats

mermepens B		Big norm Rams	
Rushing	No. Gain Loss Net TD Lg Avg	Rushing	No. Gain Loss Net TD Lg Avg
Pebbles, K.	2 16 0 16 0 16 8.0	Klepperich, M.	5 17 0 17 0 6 3.4
Syverson, M.	2 8 0 8 0 6 4.0	Rougeau, D.	6 16 5 11 0 7 1.8
Brown, J.	1 0 2 -2 0 0 -2.0	-	
Passing	C-A-I Yds TD Long Sack	Passing	C-A-I Yds TD Long Sack
Syverson, M.	3-4-0 1 0 4 0	Wollenman, C.	3-7-1 29 0 14 0
Receiving	No. Yards TD Long	Receiving	No. Yards TD Long
Casciato, L.	1 4 0 4	Mirich, W.	2 26 0 14
Pebbles, K.	1 -1 0 0	Stookey, D.	1 3 0 3
Ryan, C.	1 -2 0 0		
Punting	No. Yds Avg Long In20 TE	Punting	No. Yds Avg Long In20 TB
		Metzger, B.	1 42 42.0 42 0 0
		Metzger, D.	1 42 42.0 42 0 0
Punt Returns	No. Yards TD Long	Punt Returns	No. Yards TD Long
Punt Returns Pebbles, K.	No. Yards TD Long 1 18 0 18	0	
		Punt Returns Kick Returns	
Pebbles, K.	1 18 0 18	Punt Returns	No. Yards TD Long
Pebbles, K. Kick Returns	1 18 0 18 No. Yards TD Long	Punt Returns Kick Returns	No. Yards TD Long No. Yards TD Long
Pebbles, K. <u>Kick Returns</u> Brown, J.	1 18 0 18 <u>No. Yards TD Long</u> 1 42 0 42	Punt Returns Kick Returns Ponce, C.	No. Yards TD Long No. Yards TD Long 1 14 0 14
Pebbles, K. Kick Returns Brown, J. Tackles	1 18 0 18 <u>No. Yards TD Long</u> 1 42 0 42 <u>UA-A Total Sacks TFL</u>	Punt Returns Kick Returns Ponce, C. Tackles	No. Yards TD Long No. Yards TD Long 1 14 0 14 UA-A Total Sacks TFL
Pebbles, K. <u>Kick Returns</u> Brown, J. <u>Tackles</u> Larson, K.	1 18 0 18 No. Yards TD Long 1 42 0 42 UA-A Total Sacks TFL 4-1 4.5 0.0 1.0	Punt Returns Kick Returns Ponce, C. Tackles Ponce, C.	No. Yards TD Long No. Yards TD Long 1 14 0 14 UA-A Total Sacks TFL 2-0 2.0 0.0 1.0
Pebbles, K. <u>Kick Returns</u> Brown, J. <u>Tackles</u> Larson, K. Brown, J.	1 18 0 18 No. Yards TD Long 1 42 0 42 UA-A Total Sacks TFL 4-1 4.5 0.0 1.0 4-0 4.0 0.0 0.0	Punt Returns Kick Returns Ponce, C. Tackles Ponce, C. Perry, C.	No. Yards TD Long No. Yards TD Long 1 14 0 14 UA-A Total Sacks TFL 2-0 2.0 0.0 1.0 1-1 1.5 0.0 1.0
Pebbles, K. Kick Returns Brown, J. Tackles Larson, K. Brown, J. Cornwell, T.	1 18 0 18 No. Yards TD Long 1 42 0 42 UA-A Total Sacks TFL 4-1 4.5 0.0 1.0 4-0 4.0 0.0 0.0 1-2 2.0 0.0 0.0	Punt ReturnsKick ReturnsPonce, C.TacklesPonce, C.Perry, C.Alzheimer, N.	No. Yards TD Long No. Yards TD Long 1 14 0 14 UA-A Total Sacks TFL 2-0 2.0 0.0 1.0 1-1 1.5 0.0 1.0 1-1 1.5 0.0 0.0

Play-by-Play Summary (2nd quarter) Thermopolis Bobcats vs Big Horn Rams (Nov 13, 2010 at Laramie, Wyo.)

	•
2-10 Thermop 39 Start of 2nd guarter, clock 12:00.	
2-10 Thermop 39 Syverson, M. pass complete to Pebbles, K. for 4 yards to the THERMOP43 (Metzger, B.).	
3-6 Thermop 43 Syverson, M. pass complete to Brown, J. for 13 yards to the BIGHORN44, 1ST DOWN THERMOP	P3
(Ponce, C.).	
1-10 Bighorn 44 Syverson, M. rush for no gain to the BIGHORN44 (Klepperich, M.; Perry, C.).	
2-10 Bighorn 44 Syverson, M. pass incomplete to Pebbles, K. (Rougeau, D.).	
3-10 Bighorn 44 Syverson, M. sacked for loss of 9 yards to the THERMOP47 (Metzger, B.).	
4-19 Thermop 47 Cornwell, T. punt 38 yards to the BIGHORN15, Ponce, C. return 13 yards to the BIGHORN28	
(Larson, K.). 6 plays, 8 yards, 3:25	
BIG HORN RAMS drive start at 09:10.	
1-10 Bighorn 28 Rougeau, D. rush for 9 yards to the BIGHORN37 (Ryan, C.).	
2-1 Bighorn 37 Rougeau, D. rush for 4 yards to the BIGHORN41, 1ST DOWN BIGHORN (Pebbles, K.; Moore, J.).	R6
1-10 Bighorn 41 Timeout Thermopolis Bobcats, clock 08:28.	
1-10 Bighorn 41 Wollenman, C. pass complete to Mirich, W. for 7 yards to the BIGHORN48 (Brown, J.).	
2-3 Bighorn 48 Klepperich, M. rush for 2 yards to the 50 yardline (Casciato, L.; Larson, K.).	
3-1 Bighorn 50 Wollenman, C. rush for 8 yards to the THERMOP42, 1ST DOWN BIGHORN (Moore, J.).	R7
1-10 Thermop 42 Wollenman, C. pass incomplete to Mirich, W	
2-10 Thermop 42 Wollenman, C. pass incomplete to Ponce, C	
 3-10 Thermop 42 Wollenman, C. pass complete to Klepperich, M. for 5 yards to the THERMOP37 (Pebbles, K.). 4-5 Thermop 37 Wollenman, C. pass complete to Mirich, W. for 10 yards to the THERMOP27, 1ST DOWN BIGHORN 	DQ
(Brown, C.).	rσ
1-10 Thermop 27 Timeout Big Horn Rams, clock 05:36.	
1-10 Thermop 27 Klepperich, M. rush for 4 yards to the THERMOP23 (Casciato, L.; Moore, J.).	
2-6 Thermop 23 Wollenman, C. rush for 6 yards to the THERMOP17, 1ST DOWN BIGHORN (Syverson, C.; Moore,	R9
J.).	
1-10 Thermop 17 Rougeau, D. rush for 3 yards to the THERMOP14 (Cornwell, T.).	
2-7 Thermop 14 PENALTY BIGHORN illegal block 5 yards to the THERMOP19.	
2-12 Thermop 19 Wollenman, C. pass incomplete to Mirich, W	
 3-12 Thermop 19 Wollenman, C. pass incomplete to Wollenman, L 4-12 Thermop 19 Wollenman, C. field goal attempt from 36 GOOD, clock 03:24. 	
Big Horn Rams 6, Thermopolis Bobcats 0	
15 plays, 53 yards, 5:46	
Wollenman, C. kickoff 57 yards to the THERMOP3, Brown, J. return 26 yards to the	
THERMOP29 (Alzheimer, N.).	
THERMOPOLIS BOBCATS drive start at 03:24.	
1-10 Thermop 29 Syverson, M. pass complete to Pebbles, K. for no gain to the THERMOP29 (Rougeau, D.). 2-10 Thermop 29 Syverson, M. pass incomplete to Ryan, C	
3-10 Thermop 29 Syverson, M. pass incomplete to Brown, J	
4-10 Thermop 29 Cornwell, T. punt 39 yards to the BIGHORN32, fair catch by Ponce, C	
3 plays, 0 yards, 0:58	
BIG HORN RAMS drive start at 02:26.	
1-10 Bighorn 32 Wollenman, C. pass complete to Ponce, C. for 16 yards to the BIGHORN48, 1ST DOWN BIGHORN	P10
(Larson, K.).	
1-10 Bighorn 48 Wollenman, C. pass incomplete to Mirich, W 2-10 Bighorn 48 Rougeau, D. rush for no gain to the BIGHORN48 (Casciato, L.;Enis, W.).	
3-10 Bighorn 48 Wollenman, C. pass incomplete to Wollenman, L.	
4-10 Bighorn 48 Metzger, B. punt 31 yards to the THERMOP21, Pebbles, K. return 0 yards to the THERMOP21,	
fumble by Pebbles, K. recovered by THERMOP Casciato, L. at THERMOP29.	
4 plays, 16 yards, 1:04	
THERMOPOLIS BOBCATS drive start at 01:22, THERMOP ball on THERMOP29.	
1-10 Thermop 29 Pebbles, K. rush for 4 yards to the THERMOP33, out-of-bounds (Alzheimer, N.).	
2-6 Thermop 33 Syverson, M. rush for 11 yards to the THERMOP44, 1ST DOWN THERMOP (Perry, C.).	R4
1-10 Thermop 44 Syverson, M. pass incomplete to Casciato, L.	
2-10 Thermop 44 Syverson, M. pass incomplete to Brown, J	DE
3-10 Thermop 44 Syverson, M. pass complete to Ryan, C. for 33 yards to the BIGHORN23, 1ST DOWN THERMOP (Passini, T.).	P5
(Passini, 1.). 1-10 Bighorn 23 Larson, K. rush for 1 yard to the BIGHORN22 (Klepperich, M.; Perry, C.).	
2-9 Bighorn 22 Timeout Thermopolis Bobcats, clock 00:30.	
2-9 Bighorn 22 Syverson, M. pass complete to Ryan, C. for 21 yards to the BIGHORN1, 1ST DOWN THERMOP	P6
(Rougeau, D.).	
1-G Bighorn 01 Timeout Thermopolis Bobcats, clock 00:23.	
1-G Bighorn 01 Syverson, M. rush for 1 yard to the BIGHORNO, TOUCHDOWN, clock 00:19.	
1-G Bighorn 03 Larson, K. kick attempt good.	
Thermopolis Bobcats 7, Big Horn Rams 6	

8 plays, 71 yards, 1:03 Larson, K. kickoff 37 yards to the BIGHORN23, O'Dell, W. return 5 yards to the BIGHORN28

(Brown, J.).

BIG HORN RAMS drive start at 00:19.

Play-by-Play Summary (2nd quarter) Thermopolis Bobcats vs Big Horn Rams (Nov 13, 2010 at Laramie, Wyo.)

1-10 Bighorn 28 Wollenman, C. pass complete to Klepperich, M. for 18 yards to the BIGHORN46, 1ST DOWN P11 BIGHORN (Moore, J.).

1-10 Bighorn 46 Timeout Big Horn Rams, clock 00:09.

1-10 Bighorn 46 Wollenman, C. rush for 19 yards to the THERMOP35, 1ST DOWN BIGHORN, out-of-bounds. R12

1-10 Thermop 35 Timeout Big Horn Rams, clock 00:01.

1-10 Thermop 35 Wollenman, C. field goal attempt from 52 MISSED - short, spot at THERMOP35, clock 00:00.

3 plays, 37 yards, 0:19 End of half, clock 00:00.

END OF 2nd QUARTER: Thermopolis Bobcats 7, Big Horn Rams 6											
Time 1st Downs Conversions											
Quarter Summary	Score	Poss	R	Р	Х	Т	3rd	4th	Rushing	Passing	Penalties
Thermopolis Bobcat	7	04:51	1	3	0	4	2-4	0-0	6-8	5-10-0-71	0-0
Big Horn Rams	3	06:50	4	3	0	7	1-4	1-1	9-55	5-11-0-56	1-5

Quickie Statistics (Halftime) Thermopolis Bobcats vs Big Horn Rams (Nov 13, 2010 at Laramie, Wyo.)

	THERMOP	BIGHORN
Score	7	6
FIRST DOWNS	6	12
RUSHES-YARDS (NET)	11-30	20-83
PASSING YDS (NET)	72	85
Passes Att-Comp-Int	14-8-0	18-8-1
TOTAL OFFENSE PLAYS-YARDS	25-102	38-168
Fumble Returns-Yards	0-0	0-0
Punt Returns-Yards	2-26	1-13
Kickoff Returns-Yards	2-68	2-19
Interception Returns-Yards	1-13	0-0
Punts (Number-Avg)	2-38.5	2-36.5
Fumbles-Lost	3-2	0-0
Penalties-Yards	2-13	2-10
Possession Time	08:54	14:47
Third-Down Conversions	2 of 5	2 of 7
Fourth-Down Conversions	1 of 1	1 of 1

Big Horn Rams

Thermopolis Bobcats

		2.9				
Rushing	No. Gain Loss Net TD Lg Avg	Rushing	No. G	ain Los	s Net TD	Lg Avg
Pebbles, K.	3 20 0 20 0 16 6.7	Wollenman, C.	3	33 (O 33 O	19 11.0
Syverson, M.	6 20 9 11 1 11 1.8	Rougeau, D.	10	32	5 27 0	9 2.7
Larson, K.	1 1 0 1 0 1 1.0	Klepperich, M.	7	23 (0 23 0	6 3.3
Brown, J.	1 0 2 -2 0 0 -2.0					
Passing	C-A-I Yds TD Long Sack	Passing	C-A		ds TD Lo	ng Sack
Syverson, M.	8-14-0 72 0 33 1	Wollenman, C.	8-18	8-1	85 0	18 0
Receiving	No. Yards TD Long	Receiving		Yards	TD Long	
Ryan, C.	3 52 0 33	Mirich, W.	4	43	0 14	
Pebbles, K.	3 3 0 4	Klepperich, M.	2	23	0 18	
Brown, J.	1 13 0 13	Ponce, C.	1	16	0 16	
Casciato, L.	1 4 0 4	Stookey, D.	1	3	0 3	
Punting	No. Yds Avg Long In20 TB	Punting	No.	Yds A	vg Long I	<u>n20 TB</u>
Cornwell, T.	2 77 38.5 39 0 0	Metzger, B.	2	73 3	6.5 42	0 0
Punt Returns	No. Yards TD Long	Punt Returns	No.	Yards	TD Long	
Pebbles, K.	2 26 0 18	Ponce, C.	1	13	0 13	
Kick Returns	No. Yards TD Long	Kick Returns	No.	Yards	TD Long	
Brown, J.	2 68 0 42	O'Dell, W.	1	5	0 5	
		Ponce, C.	1	14	0 14	
Tackles	UA-A Total Sacks TFL	Tackles	UA-A	Total	Sacks	TFL
Larson, K.	6-2 7.0 0.0 1.0	Alzheimer, N.	3-1	3.5	0.0	0.0
Brown, J.	6-0 6.0 0.0 0.0	Perry, C.	2-3	3.5	0.0	1.0
Moore, J.	3-5 5.5 0.0 0.0	Ponce, C.	3-0	3.0	0.0	1.0
			~ ~	~ ~ ~	~ ~	~ ~
Cornwell, T.	2-2 3.0 0.0 0.0	Rougeau, D.	2-0	2.0	0.0	0.0
	2-2 3.0 0.0 0.0 Scoring Play	Rougeau, D.	2-0	2.0	0.0	0.0 V-H
Cornwell, T.	Scoring Play BIGHORN - Wollenman, C. 28 yd field o	joal, 14-60 6:30	2-0	2.0	0.0	
Cornwell, T. <u>Qtr Time</u>	Scoring Play	joal, 14-60 6:30	2-0	2.0	0.0	V-H

Play-by-Play Summary (3rd quarter) Thermopolis Bobcats vs Big Horn Rams (Nov 13, 2010 at Laramie, Wyo.)

		S	tart of 3rd quarter, clock 12:00, BIGHORN ball on BIGHORN40. Wollenman, C. kickoff 48 yards to the THERMOP12, Brown, J. return 17 yards to the	
			THERMOP29 (Perry, C.). ATS drive start at 12:00.	
			yverson, M. rush for 7 yards to the THERMOP36 (Passini, S.;Perry, C.).	
2-3			ebbles, K. rush for 1 yard to the THERMOP30 (Passini, S., Perry, C.).	
2-3 3-2			yverson, M. rush for 8 yards to the THERMOP45, 1ST DOWN THERMOP (Passini, T.; Metzger,	R7
		B).	Π/
			yverson, M. rush for loss of 2 yards to the THERMOP43 (Perry, C.).	
			ENALTY THERMOP false start 5 yards to the THERMOP38.	
2-1	7 The		yverson, M. rush for 13 yards to the BIGHORN49 (Perry, C.).	
3-4	Big		yverson, M. pass complete to Brown, J. for 10 yards to the BIGHORN39, 1ST DOWN THERMOP Vollenman, L.).	P8
1-1	0 Big		yverson, M. rush for 17 yards to the BIGHORN22, 1ST DOWN THERMOP (Klepperich, M.).	R9
	0		ebbles, K. rush for 2 yards to the BIGHORN20 (Eisenach, K.).	
2-8	Big	horn 20 P	ENALTY THERMOP false start 5 yards to the BIGHORN25.	
2-1	3 Big	horn 25 P	ebbles, K. rush for 4 yards to the BIGHORN21 (Perry, C.).	
3-9	Big	horn 21 S	yverson, M. pass intercepted by Passini, T. at the BIGHORN1, Passini, T. return 0 yards	
		to	the BIGHORN1.	
			10 plays, 50 yards, 5:59	
BIGH			e start at 06:01.	
			Rougeau, D. rush for 26 yards to the BIGHORN27, 1ST DOWN BIGHORN (Moore, J.).	R13
			Wollenman, C. rush for 1 yard to the BIGHORN28 (Larson, K.).	
	2-9		Wollenman, C. pass incomplete to Mirich, W.	
	3-9		Rougeau, D. rush for 2 yards to the BIGHORN30 (Larson, K.;Loos, K.).	
	4-7	Bighorn 30	Metzger, B. punt BLOCKED, recovered by BIGHORN Alzheimer, N. at BIGHORN25 (blocked by	R14
			Cornwell, T.), Alzheimer, N. rush for 14 yards to the BIGHORN39, 1ST DOWN BIGHORN (Ryan, C.).	
	1-10	Bighorn 39		
	2-9	Bighorn 40		
	3-9	Bighorn 40	5 7 1 1	P15
		5	(Brown, J.).	
	1-10		9 Rougeau, D. rush for 1 yard to the THERMOP48 (Pebbles, K.; Enis, W.).	
	2-9	Thermop 4	8 Wollenman, C. rush for 1 yard to the THERMOP47, fumble forced by Larson, K., fumble by Wollenman, C. recovered by BIGHORN Wollenman, C. at THERMOP48.	
	3-9	Thermop 4	8 Timeout Thermopolis Bobcats, clock 01:12.	
	3-9	Thermop 4	8 Wollenman, C. pass incomplete to Mirich, W	
	4-9		8 Metzger, B. punt 35 yards to the THERMOP13, Ryan, C. return 4 yards to the THERMOP17 (Eisley, K.).	
			11 plays, 56 yards, 4:59	

THERMOPOLIS BOBCATS drive start at 01:02.

1-10 Thermop 17 PENALTY THERMOP holding 8 yards to the THERMOP9.

1-18	Thermop 09	Syverson, N	A. rush for 2	yards to the THERMOP11	(Klepperich, M.).
------	------------	-------------	---------------	------------------------	-------------------

END OF 3rd QUARTER: Thermopolis Bobcats 7, Big Horn Rams 6												
		٦	Time		1st Downs			Conve	rsions			
Quarter Summ	ary Sc	ore l	Poss	R	Р	Х	Т	3rd	4th	Rushing	Passing	Penalties

		Time		1st D	owns	5	Conve	rsions			
Quarter Summary	Score	Poss	R	Р	Х	Т	3rd	4th	Rushing	Passing	Penalties
Thermopolis Bobcat	0	07:01	2	1	0	3	2-3	0-0	9-52	1-2-1-10	3-18
Big Horn Rams	0	04:59	2	1	0	3	1-3	1-1	7-45	1-4-0-11	0-0

Quickie Statistics (3rd quarter) Thermopolis Bobcats vs Big Horn Rams (Nov 13, 2010 at Laramie, Wyo.)

	THERMOP	BIGHORN
Score	7	6
FIRST DOWNS	9	15
RUSHES-YARDS (NET)	20-82	27-128
PASSING YDS (NET)	82	96
Passes Att-Comp-Int	16-9-1	22-9-1
TOTAL OFFENSE PLAYS-YARDS	36-164	49-224
Fumble Returns-Yards	0-0	0-0
Punt Returns-Yards	4-35	1-13
Kickoff Returns-Yards	3-85	2-19
Interception Returns-Yards	1-13	1-0
Punts (Number-Avg)	2-38.5	4-27.0
Fumbles-Lost	3-2	1-0
Penalties-Yards	5-31	2-10
Possession Time	15:55	20:05
Third-Down Conversions	4 of 8	3 of 10
Fourth-Down Conversions	1 of 1	2 of 2

Big Horn Rams

Thermopolis Bobcats

mermopons b	obcats	big norm kams		
Rushing	No. Gain Loss Net TD Lg Avg	Rushing	No. Gain Loss Net TD	Lg Avg
Syverson, M.	12 67 11 56 1 17 4.7	Rougeau, D.	14 62 5 57 0	26 4.1
Pebbles, K.	6 27 0 27 0 16 4.5	Wollenman, C.	5 34 0 34 0	19 6.8
Larson, K.	1 1 0 1 0 1 1.0	Klepperich, M.	7 23 0 23 0	6 3.3
Brown, J.	1 0 2 -2 0 0 -2.0	Alzheimer, N.	1 14 0 14 0	14 14.0
Passing	C-A-I Yds TD Long Sack	Passing	C-A-I Yds TD Lo	ong Sack
Syverson, M.	9-16-1 82 0 33 1	Wollenman, C.	9-21-1 96 0	18 0
		Rougeau, D.	0-1-0 0 0	0 0
Receiving	No. Yards TD Long	Receiving	No. Yards TD Lon	g
Ryan, C.	3 52 0 33	Mirich, W.		4
Pebbles, K.	3 3 0 4	Klepperich, M.		8
Brown, J.	2 23 0 13	Ponce, C.	1 16 0 1	
Casciato, L.	1 4 0 4	Stookey, D.	1 3 0	3
Punting	No. Yds Avg Long In20 TB	Punting	No. Yds Avg Long	In20 TB
Cornwell, T.	2 77 38.5 39 0 0	Metzger, B.	3 108 36.0 42	1 0
		TEAM	1 0 0.0 0	0 0
Punt Returns	No. Yards TD Long	Punt Returns	No. Yards TD Long	3
Pebbles, K.	2 26 0 18	Ponce, C.	1 13 0 1	3
Ryan, C.	1 4 0 4			
Kick Returns	No. Yards TD Long	Kick Returns	No. Yards TD Long	1
Brown, J.	3 85 0 42	O'Dell, W.		5
		Ponce, C.	1 14 0 14	4
Tackles	UA-A Total Sacks TFL	Tackles	UA-A Total Sacks	TFL
Larson, K.	8-3 9.5 0.0 1.0	Perry, C.	6-4 8.0 0.0	2.0
Brown, J.	7-0 7.0 0.0 0.0	Klepperich, M.	2-4 4.0 0.0	0.0
Moore, J.	4-5 6.5 0.0 0.0	Alzheimer, N.	3-1 3.5 0.0	0.0
Cornwell, T.	2-2 3.0 0.0 0.0	Ponce, C.	3-0 3.0 0.0	1.0
Qtr Time	Scoring Play			V-H
1st 05:30	BIGHORN - Wollenman, C. 28 yd field g			0 - 3
2nd 03:24	BIGHORN - Wollenman, C. 36 yd field g	oal, 15-53 5:46		0 - 6
00:19	THERMOP - Syverson, M. 1 yd run (Lars	son, K. kick), 8-71 1:	03	7 - 6

Play-by-Play Summary (4th quarter) Thermopolis Bobcats vs Big Horn Rams (Nov 13, 2010 at Laramie, Wyo.)

2-16 Ihern	11 dor	Start of	4th quarter,	Clock	12:00.
------------	--------	----------	--------------	-------	--------

- 2-16 Thermop 11 Pebbles, K. rush for no gain to the THERMOP11 (Perry, C.; Collins, C.).
- 3-16 Thermop 11 Syverson, M. pass incomplete to Casciato, L..

4-16 Thermop 11 Cornwell, T. punt 47 yards to the BIGHORN42, Mirich, W. return 3 yards to the BIGHORN45 (Brown, J.).

3 plays, minus 6 yards, 1:55

BIG HORN RAMS drive start at 11:07.

- 1-10 Bighorn 45 Rougeau, D. rush for 1 yard to the BIGHORN46 (Enis, W.).
- 2-9 Bighorn 46 Wollenman, C. pass incomplete to Stookey, D. (Ryan, C.).

3-9	Bighorn 46	Wollenman, C. pass complete to Mirich,	W. for 18 yards to the THERMOP36, 1ST DOWN	P16
		BIGHORN, out-of-bounds (Brown, J.).		

- 1-10 Thermop 36 Rougeau, D. rush for 6 yards to the THERMOP30 (Moore, J.).
- Thermop 30 Wollenman, C. rush for 5 yards to the THERMOP25, 1ST DOWN BIGHORN (Loos, K.; Moore, J.). 2-4 R17
- 1-10 Thermop 25 Wollenman, C. pass complete to Mirich, W. for 6 yards to the THERMOP19 (Syverson, M.).
- 2-4 Thermop 19 Wollenman, C. pass complete to Wollenman, L. for 7 yards to the THERMOP12, 1ST DOWN P18 BIGHORN (Brown, J.).

1-10 Thermop 12 Wollenman, C. rush for 3 yards to the THERMOP9 (Larson, K.; Moore, J.).

- 2-7 Thermop 09 PENALTY BIGHORN delay of game 5 yards to the THERMOP14.
- 2-12 Thermop 14 Wollenman, C. pass complete to Rougeau, D. for 1 yard to the THERMOP13 (Cornwell, T.).
- 3-11 Thermop 13 Timeout Big Horn Rams, clock 07:03.
- 3-11 Thermop 13 PENALTY THERMOP Encroachment 5 yards to the THERMOP8.
- Thermop 08 Wollenman, C. pass incomplete to Mirich, W. (Syverson, M.). 3-6
- Thermop 08 PENALTY BIGHORN false start 5 yards to the THERMOP13. 4-6
- 4-11 Thermop 13 Wollenman, C. field goal attempt from 30 GOOD, clock 06:55

Big Horn Rams 9, Thermopolis Bobcats 7

11 plays, 42 yards, 4:12

Wollenman, C. kickoff 56 yards to the THERMOP4, Brown, J. return 21 yards to the

THERMOP25 (Carzoli, C.). THERMOPOLIS BOBCATS drive start at 06:55.

1-10 Thermop 25 Syverson, M. rush for 3 yards to the THERMOP28 (Perry, C.; Collins, C.).

- 2-7 Thermop 28 Brown, J. rush for 5 yards to the THERMOP33 (Perry, C.; Collins, C.).
- 3-2 Thermop 33 Syverson, M. rush for 5 yards to the THERMOP38, 1ST DOWN THERMOP (Metzger, B.; Alzheimer, R10 N.).
- 1-10 Thermop 38 Syverson, M. pass incomplete to Pebbles, K...
- 2-10 Thermop 38 PENALTY THERMOP false start 5 yards to the THERMOP33.
- 2-15 Thermop 33 Syverson, M. rush for no gain to the THERMOP33 (Eisenach, K.).
- 3-15 Thermop 33 Syverson, M. pass complete to Brown, J. for 31 yards to the BIGHORN36, 1ST DOWN THERMOP P11 (Wollenman, L.).
- 1-10 Bighorn 36 Pebbles, K. rush for 5 yards to the BIGHORN31 (Metzger, B.).
- 2-5 Bighorn 31 Timeout Big Horn Rams, clock 03:43.
- Pebbles, K. rush for 1 yard to the BIGHORN30 (Eisenach, K.). 2-5 Bighorn 31
- 3-4 Syverson, M. rush for 5 yards to the BIGHORN25, 1ST DOWN THERMOP (Klepperich, M.; Perry, Bighorn 30 R12 C.).
- 1-10 Bighorn 25 Pebbles, K. rush for 4 yards to the BIGHORN21 (Passini, S.; Metzger, B.).
- Bighorn 21 2-6 Syverson, M. rush for loss of 1 yard to the BIGHORN22 (Klepperich, M.; Perry, C.).
- 3-7 Bighorn 22 PENALTY BIGHORN face mask 5 yards to the BIGHORN17.
- 3-2 Bighorn 17 2nd and 2.

Bighorn 17 Pebbles, K. rush for 2 yards to the BIGHORN15, 1ST DOWN THERMOP (Passini, S.; Collins, C.). R13 2-2 1-10 Bighorn 15 Syverson, M. rush for 3 yards to the BIGHORN12, out-of-bounds (Passini, S.). 2-7

- Bighorn 12 Syverson, M. rush for loss of 3 yards to the BIGHORN15 (Metzger, B.).
- 3-10 Bighorn 15 Timeout Thermopolis Bobcats, clock 01:30.

3-10 Bighorn 15 Syverson, M. pass complete to Brown, J. for 10 yards to the BIGHORN5, 1ST DOWN THERMOP P14 (Wollenman, C.).

- 1-G Bighorn 05 Syverson, M. rush for 5 yards to the BIGHORNO, TOUCHDOWN, clock 01:03.
- Bighorn 03 PENALTY THERMOP delay of game 5 yards to the BIGHORN8. 1-G 1-G

Bighorn 08 Syverson, M. pass attempt failed

Thermopolis Bobcats 13, Big Horn Rams 9

16 plays, 75 yards, 5:52

Larson, K. kickoff 35 yards to the BIGHORN25, O'Dell, W. return 17 yards to the BIGHORN42 (Pebbles, K.).

BIG HORN RAMS drive start at 01:03.

1-10 Bighorn 42 Wollenman, C. pass complete to Wollenman, L. for 16 yards to the THERMOP42, 1ST DOWN P19 BIGHORN, out-of-bounds (Syverson, M.).

1-10 Thermop 42 Wollenman, C. pass incomplete to Rougeau, D..

2-10 Thermop 42 Wollenman, C. pass intercepted by Pebbles, K. at the THERMOP35, Pebbles, K. return 12 yards to the THERMOP47 (Rougeau, D.).

3 plays, 16 yards, 0:25

THERMOPOLIS BOBCATS drive start at 00:38.

1-10 Thermop 47 PENALTY THERMOP illegal block 10 yards to the THERMOP37.

Play-by-Play Summary (4th quarter) Thermopolis Bobcats vs Big Horn Rams (Nov 13, 2010 at Laramie, Wyo.)

Thermop 37 THERMOP ball on THERMOP37.
 Thermop 37 1st and 10.
 Thermop 37 TEAM rush for loss of 1 yard to the THERMOP36.

2-11 Thermop 36 Timeout Big Horn Rams, clock 00:27.

2-11 Thermop 36 TEAM rush for loss of 1 yard to the THERMOP35.

End of game, clock 00:00.

2 plays, minus 2 yards, 0:38

FINAL SCORE: Thermopolis Bobcats 13, Big Horn Rams 9											
Time 1st Downs Conversions											
Quarter Summary	Score	Poss	R	Р	Х	Т	3rd	4th	Rushing	Passing	Penalties
Thermopolis Bobcat	6	07:23	3	2	0	5	4-5	0-0	16-32	2-4-0-41	4-25
Big Horn Rams	3	04:37	1	3	0	4	1-2	0-0	4-15	5-9-1-48	3-15

Quickie Statistics (4th quarter) Thermopolis Bobcats vs Big Horn Rams (Nov 13, 2010 at Laramie, Wyo.)

	THERMOP	BIGHORN
Score	13	9
FIRST DOWNS	14	19
RUSHES-YARDS (NET)	36-114	31-143
PASSING YDS (NET)	123	144
Passes Att-Comp-Int	20-11-1	31-14-2
TOTAL OFFENSE PLAYS-YARDS	56-237	62-287
Fumble Returns-Yards	0-0	0-0
Punt Returns-Yards	4-35	2-16
Kickoff Returns-Yards	4-106	3-36
Interception Returns-Yards	2-25	1-0
Punts (Number-Avg)	3-41.3	4-27.0
Fumbles-Lost	3-2	1-0
Penalties-Yards	9-56	5-25
Possession Time	23:18	24:42
Third-Down Conversions	8 of 13	4 of 12
Fourth-Down Conversions	1 of 1	2 of 2

Big Horn Rams

Thermopolis Bobcats

mermopons E	Jobcut3	Big Horn Runs		
Rushing	No. Gain Loss Net TD Lg Avg	Rushing	No. Gain Loss Net TD	Lg Avg
Syverson, M.	20 88 15 73 2 17 3.7	Rougeau, D.	16 69 5 64 0	26 4.0
Pebbles, K.	11 39 0 39 0 16 3.5	Wollenman, C.	7 42 0 42 0	19 6.0
Brown, J.	2 5 2 3 0 5 1.5	Klepperich, M.	7 23 0 23 0	6 3.3
Larson, K.	1 1 0 1 0 1 1.0	Alzheimer, N.	1 14 0 14 0	14 14.0
Passing	C-A-I Yds TD Long Sack	Passing	C-A-I Yds TD Lor	ng Sack
Syverson, M.	11-20-1 123 0 33 1	Wollenman, C.	14-30-2 144 0	18 0
-		Rougeau, D.	0-1-0 0 0	0 0
Receiving	No. Yards TD Long	Receiving	No. Yards TD Long	
Brown, J.	4 64 0 31	Mirich, W.	7 78 0 18	
Ryan, C.	3 52 0 33	Klepperich, M.	2 23 0 18	
Pebbles, K.	3 3 0 4	Wollenman, L.	2 23 0 16	
Casciato, L.	1 4 0 4	Ponce, C.	1 16 0 16	
Punting	No. Yds Avg Long In20 TB	Punting	No. Yds Avg Long I	n20 TE
Cornwell, T.	3 124 41.3 47 0 0	Metzger, B.	3 108 36.0 42	1 C
		TEAM	1 0 0.0 0	0 0
Punt Returns	No. Yards TD Long	Punt Returns	No. Yards TD Long	
Pebbles, K.	2 26 0 18	Ponce, C.	1 13 0 13	
Ryan, C.	1 4 0 4	Mirich, W.	1 3 0 3	
Kick Returns	No. Yards TD Long	Kick Returns	No. Yards TD Long	
Brown, J.	4 106 0 42	O'Dell, W.	2 22 0 17	
		Ponce, C.	1 14 0 14	
Tackles	UA-A Total Sacks TFL	Tackles	UA-A Total Sacks	TFL
Brown, J.	10-0 10.0 0.0 0.0	Perry, C.	6-9 10.5 0.0	2.5
Larson, K.	8-4 10.0 0.0 1.0	Metzger, B.	4-4 6.0 1.0	2.0
Moore, J.	5-7 8.5 0.0 0.0	Klepperich, M.	2-6 5.0 0.0	0.5
Cornwell, T.	3-2 4.0 0.0 0.0	Alzheimer, N.	3-2 4.0 0.0	0.0
Qtr Time	Scoring Play			V-H
1st 05:30	BIGHORN - Wollenman, C. 28 yd field o	joal, 14-60 6:30		0 - 3
2nd 03:24	BIGHORN - Wollenman, C. 36 yd field o			0 - 6
00:19	THERMOP - Syverson, M. 1 yd run (Lars		03	7 - 6
4th 06:55	BIGHORN - Wollenman, C. 30 yd field g			7 - 9
01 02	THEDMOD Commence M. E. M. S.			10 0

THERMOP - Syverson, M. 5 yd run (Syverson, M. pass failed), 16-75 5:52 01:03

13 - 9



2010 State 3A Football Championship Bracket





Scoring Summary (Final) Buffalo Bison vs Douglas Bearcats (Nov 12, 2010 at Laramie, Wyoming)

Buffalo Bison (9-2) vs. Douglas Bearcats (11-0) Date: Nov 12, 2010 • Site: Laramie, Wyoming • Stadium: War Memorial Stadium Attendance:

Score by Quarters	1	2	3	4	Total
Buffalo Bison	7	7	0	0	14
Douglas Bearcats	0	14	12	0	26

Qtr Time	Scoring Play	V-H
1st 05:30	BUFFALO - Jensen, J. 1 yd run (Witty, W. kick), 5-80 2:09	7 - 0
2nd 11:01	BUFFALO - Jensen, J. 2 yd run (Witty, W. kick), 11-66 4:42	14 - 0
06:43	DOUGLAS - Melton, J. 48 yd pass from Barker, H. (Bull, S. kick), 7-76 4:18	14 - 7
00:23	DOUGLAS - Melton, J. 18 yd pass from Barker, H. (Bull, S. kick), 6-54 2:13	14 - 14
3rd 10:32	DOUGLAS - Barker, H. 1 yd run (Bull, S. kick failed), 1-1 0:03	14 - 20
06:38	DOUGLAS - Barker, H. 3 yd run (Barker, H. pass failed), 5-3 2:43	14 - 26
00:23 3rd 10:32	DOUGLAS - Melton, J. 18 yd pass from Barker, H. (Bull, S. kick), 6-54 2:13 DOUGLAS - Barker, H. 1 yd run (Bull, S. kick failed), 1-1 0:03	14 - 14 14 - 20

Kickoff time: 3:00 pm • End of Game: 5:17 pm • Total elapsed time: 2:17 Officials: Temperature: 30 • Wind: None • Weather: Sunny and Cold

Team Statistics (Final) Buffalo Bison vs Douglas Bearcats (Nov 12, 2010 at Laramie, Wyoming)

	BUFFALO	DOUGLAS
FIRST DOWNS	15	12
Rushing	9	4
Passing	4	7
Penalty	2	1
NET YARDS RUSHING	135	119
Rushing Attempts	42	36
Average Per Rush	3.2	3.3
Rushing Touchdowns	2	2
Yards Gained Rushing	166	135
Yards Lost Rushing	31	16
NET YARDS PASSING	106	159
Completions-Attempts-Int	7-27-3	10-14-0
Average Per Attempt	3.9	11.4
Average Per Completion	15.1	15.9
Passing Touchdowns	0	2
TOTAL OFFENSE YARDS	241	278
Total offense plays	69	50
Average Gain Per Play	3.5	5.6
Fumbles: Number-Lost	1-1	3-2
Penalties: Number-Yards	3-17	7-77
PUNTS-YARDS	3-118	4-112
Average Yards Per Punt	39.3	28.0
Net Yards Per Punt	23.3	28.0
Inside 20	1	1
50+ Yards	0	0
Touchbacks	0	0
Fair catch	0	0
KICKOFFS-YARDS	3-180	5-274
Average Yards Per Kickoff	60.0	54.8
Net Yards Per Kickoff	38.7	37.0
Touchbacks	2	2
Punt returns: Number-Yards-TD	0-0-0	1-48-0
Average Per Return	0.0	48.0
Kickoff returns: Number-Yds-TD	3-49-0	1-24-0
Average Per Return	16.3	24.0
Interceptions: Number-Yds-TD	0-0-0	3-25-0
Fumble Returns: Number-Yds-TD	0-0-0	0-0-0
Miscellaneous Yards	0	0
Possession Time	23:54	24:06
1st Quarter	5:52	6:08
2nd Quarter	4:43	7:17
3rd Quarter	7:15	4:45
4th Quarter	6:04	5:56
Third-Down Conversions	3 of 15	2 of 8
Fourth-Down Conversions	4 of 6	0 of 1
Red-Zone Scores-Chances	2-5	3-3
Touchdowns	2-5	3-3
Field goals	0-5	0-3
Sacks By: Number-Yards	1-10	0-0
PAT Kicks	2-2	2-3
Field Goals	0-0	0-0

Individual Statistics (Final) Buffalo Bison vs Douglas Bearcats (Nov 12, 2010 at Laramie, Wyoming)

Buffalo Bison

Net TD No. Gain Loss Net TD Rushing No. Gain Loss Lg Avg Rushing Lg Avg Jensen, J. 3.5 Klava, D. 4.2 Kessler, H. 3.1 Foy, P. 5.2 Iberlin, L. 3.1 ТΜ 0.0 Ostrom, C 2.0 McKenzie, C. -1 -1.0 Totals 3.2 Barker, H. -3 -0.6 Totals 3.3 Passing Passing Yds TD Long Sack C-A-I Yds TD Long Sack C-A-I 10-13-0 7-25-3 Kessler, H. Barker, H. Melton, J. TEAM 0-2-0 0-1-0 7-27-3 Totals 10-14-0 Totals Receiving No. Yards TD Long Receiving No. Yards TD Long Jensen, J. Jamerman, A. Tyser, A. Melton, J. Ostrom, C Foy, P. Klava, D. Totals Espeland, M. Totals Punting No. Yds Avg Long In20 ΤВ Punting No. Yds Avg Long In20 ΤВ 39.3 Bolinger, G. 28.0 Tyser, A. 28.0 39.3 Totals Totals Punt Kickoff Intercept Punt Kickoff Intercept No Yds Lg No Yds Lg No Yds Returns Lg No Yds Returns Lg No Yds Lg No Yds Lg Kessler, H. Melton, J. Jensen, J. Klava, D. Totals Espeland, M. Lisco, T. Totals Field goals Qtr Time Dist Field goals Result Qtr Time Dist Result **Kickoffs** No. Yards Avg ΤВ ΟВ Kickoffs No. Yards Avg ΤВ OB Read, L. Witty, W. 60.0 54.8 Total All-purpose Run Rcv KR PR IR Total All-purpose Run Rcv KR PR IR Melton, J. Tyser, A. Jensen, J. Klava, D. Jamerman, A. Kessler, H. Iberlin, L. Foy, P.

FUMBLES: Buffalo Bison-Kessler, H. 1-1. Douglas Bearcats-McKenzie, C. 1-1; Barker, H. 1-1; Foy, P. 1-0.

Douglas Bearcats

Defensive Statistics (Final) Buffalo Bison vs Douglas Bearcats (Nov 12, 2010 at Laramie, Wyoming)

# Buffalo Bison	Solo	Ast	Total S	Sacks-Yds	TFL-Yds	FF	FR-Yds	Int-Yds	BrUp	Blks	QBH
4 Iberlin, L.	3	6	6.0	-	-	1	-	-	-	-	1
10 Jensen, J.	3	4	5.0	-	1.5-3	-	1-0	-	-	-	-
55 Hepp, J.	2	5	4.5	-	-	-	-	-	-	-	-
66 Myrick, M.	2	3	3.5	-	0.5-1	-	-	-	-	-	-
54 Long, D.	2	3	3.5	-	-	-	-	-	-	-	-
8 Rodriguez, K.	1	4	3.0	-	0.5-1	-	-	-	-	-	-
3 Kessler, H.	2	1	2.5	-	-	-	-	-	-	-	-
6 Rodriguez, C.	2	1	2.5	-	-	-	-	-	-	-	-
22 Fenner, A.	1	3	2.5	1.0-10	1.0-10	-	1-0	-	-	-	-
20 Ostrom, C.	1	2	2.0	-	-	-	-	-	-	-	-
17 Tyser, A.	1	1	1.5	-	-	-	-	-	-	-	-
50 Chesbro, J.	0	3	1.5	-	0.5-0	-	-	-	-	-	-
Τ ΤΕΑΜ	1	0	1.0	-	-	-	-	-	-	-	-
5 Marton, D.	1	0	1.0	-	-	-	-	-	-	-	-
9 Witty, W.	1	0	1.0	-	-	-	-	-	1	-	_
Totals	23	36	41.0	1.0-10	4.0-15	1	2-0	0-0	1	0	1
			11.0		1.0 10	•	= •	00	•	•	•
										Ū	
# Douglas Bearcats	Solo	Ast	Total S	Sacks-Yds	TFL-Yds		FR-Yds	Int-Yds	BrUp	Blks	QBH
# Douglas Bearcats 18 Bolinger, G.	Solo 8	Ast 4	Total : 10.0						BrUp -	Blks	<u>QBH</u>
 <i>#</i> Douglas Bearcats 18 Bolinger, G. 54 Boner, T. 	Solo 8 3	Ast 4 10	Total 10.0 8.0	Sacks-Yds - -	TFL-Yds 0.5-1				BrUp -	Blks -	<u>QBH</u>
 <i>#</i> Douglas Bearcats 18 Bolinger, G. 54 Boner, T. 7 Miller, T. 	Solo 8 3 4	Ast 4 10 2	Total 10.0 8.0 5.0	Sacks-Yds -	TFL-Yds 0.5-1 - 1.0-5				-	Blks - -	<u>OBH</u> - -
 <i>#</i> Douglas Bearcats 18 Bolinger, G. 54 Boner, T. 7 Miller, T. 31 Klava, D. 	Solo 8 3 4 3	Ast 4 10 2 3	Total 10.0 8.0 5.0 4.5	Sacks-Yds - -	TFL-Yds 0.5-1			<u>Int-Yds</u> - - - -	- - - 1	Blks - - - -	<u>OBH</u> - - -
 <i>#</i> Douglas Bearcats 18 Bolinger, G. 54 Boner, T. 7 Miller, T. 31 Klava, D. 4 Espeland, M. 	Solo 8 3 4 3 3	Ast 4 10 2 3 2	Total 3 10.0 8.0 5.0 4.5 4.0	Sacks-Yds - -	TFL-Yds 0.5-1 - 1.0-5 2.0-9		FR-Yds - - - - -		-	BIks - - - -	<u>QBH</u> - - - -
 <i>#</i> Douglas Bearcats 18 Bolinger, G. 54 Boner, T. 7 Miller, T. 31 Klava, D. 4 Espeland, M. 33 Foy, P. 	Solo 8 3 4 3 3 3 2	Ast 4 10 2 3 2 2 2	Total 9 10.0 8.0 5.0 4.5 4.0 3.0	Sacks-Yds - -	TFL-Yds 0.5-1 - 1.0-5 2.0-9 - 2.0-9			<u>Int-Yds</u> - - - -	- - - 1	BIks - - - - - -	OBH - - - - - - -
 <i>#</i> Douglas Bearcats 18 Bolinger, G. 54 Boner, T. 7 Miller, T. 31 Klava, D. 4 Espeland, M. 33 Foy, P. 32 Sieg, B. 	Solo 8 3 4 3 3 2 2 2	Ast 4 10 2 3 2 2 2 2 2	Total 9 10.0 8.0 5.0 4.5 4.0 3.0 3.0	Sacks-Yds - -	TFL-Yds 0.5-1 - 1.0-5 2.0-9 - 2.0-9 1.0-5		FR-Yds - - - - -	Int-Yds - - - 1-0 - -	- - - 1	Blks - - - - - - - - -	<u>OBH</u> - - - - - -
 # Douglas Bearcats 18 Bolinger, G. 54 Boner, T. 7 Miller, T. 31 Klava, D. 4 Espeland, M. 33 Foy, P. 32 Sieg, B. 58 Lisco, T. 	Solo 8 3 4 3 3 2 2 2 2 1	Ast 4 10 2 3 2 2 2 2 2 4	Total 9 10.0 8.0 5.0 4.5 4.0 3.0 3.0 3.0 3.0	Sacks-Yds - -	TFL-Yds 0.5-1 - 1.0-5 2.0-9 - 2.0-9		FR-Yds - - - - -	<u>Int-Yds</u> - - - -	- - - 1	Blks - - - - - - - - - - - - - - -	OBH - - - - - - - - - -
 # Douglas Bearcats 18 Bolinger, G. 54 Boner, T. 7 Miller, T. 31 Klava, D. 4 Espeland, M. 33 Foy, P. 32 Sieg, B. 58 Lisco, T. 30 Jamerman, A. 	Solo 8 3 4 3 2 2 2 2 1 2 2	Ast 4 10 2 3 2 2 2 2 4 0	Total 9 10.0 8.0 5.0 4.5 4.0 3.0 3.0 3.0 2.0	Sacks-Yds - -	TFL-Yds 0.5-1 - 1.0-5 2.0-9 - 2.0-9 1.0-5		FR-Yds - - - - -	Int-Yds - - - 1-0 - -	- - - 1	Blks - - - - - - - - - - -	<u>OBH</u> - - - - - - - - - - - - - - -
 # Douglas Bearcats 18 Bolinger, G. 54 Boner, T. 7 Miller, T. 31 Klava, D. 4 Espeland, M. 33 Foy, P. 32 Sieg, B. 58 Lisco, T. 30 Jamerman, A. 2 Etchemendy, T. 	Solo 8 3 4 3 2 2 2 2 1 1 2 2 2 2	Ast 4 10 2 3 2 2 2 2 4 0 0 0	Total 9 10.0 8.0 5.0 4.5 4.0 3.0 3.0 3.0 2.0 2.0	Sacks-Yds - - - - - - - - - - - -	TFL-Yds 0.5-1 - 1.0-5 2.0-9 - 2.0-9 1.0-5 0.5-1 - -		FR-Yds - - - - -	Int-Yds - - - 1-0 - - - - - - - - - - - - - - -	- - - 1	Blks - - - - - - - - - - - - - - - - - -	OBH - - - - - - - - - - - - - - - - - - -
 # Douglas Bearcats 18 Bolinger, G. 54 Boner, T. 7 Miller, T. 31 Klava, D. 4 Espeland, M. 33 Foy, P. 32 Sieg, B. 58 Lisco, T. 30 Jamerman, A. 2 Etchemendy, T. 21 Melton, J. 	Solo 8 3 4 3 2 2 2 2 1 1 2 2 1 2 1	Ast 4 10 2 3 2 2 2 2 4 0 0 0 2	Total 9 10.0 8.0 5.0 4.5 4.0 3.0 3.0 3.0 2.0 2.0 2.0 2.0	Sacks-Yds - - - - - - - - - - - -	TFL-Yds 0.5-1 - 1.0-5 2.0-9 - 2.0-9 1.0-5 0.5-1 - - 1.0-6		FR-Yds - - - - -	Int-Yds - - - 1-0 - -	- - - 1	Blks - - - - - - - - - - - - - - - -	OBH - - - - - - - - - - - - - - - - - - -
 # Douglas Bearcats 18 Bolinger, G. 54 Boner, T. 7 Miller, T. 31 Klava, D. 4 Espeland, M. 33 Foy, P. 32 Sieg, B. 58 Lisco, T. 30 Jamerman, A. 2 Etchemendy, T. 21 Melton, J. 44 Marker, C. 	Solo 8 3 4 3 2 2 2 1 1 2 2 1 2 1 1 1	Ast 4 10 2 3 2 2 2 2 4 0 0 0 2 1	Total 9 10.0 8.0 5.0 4.5 4.0 3.0 3.0 3.0 2.0 2.0 2.0 2.0 1.5	Sacks-Yds - - - - - - - - - - - -	TFL-Yds 0.5-1 - 1.0-5 2.0-9 - 2.0-9 1.0-5 0.5-1 - -		FR-Yds - - - - -	Int-Yds - - - 1-0 - - - - - - - - - - - - - - -	- - - 1	Blks 	OBH - - - - - - - - - - - - - - - - - - -
 # Douglas Bearcats 18 Bolinger, G. 54 Boner, T. 7 Miller, T. 31 Klava, D. 4 Espeland, M. 33 Foy, P. 32 Sieg, B. 58 Lisco, T. 30 Jamerman, A. 2 Etchemendy, T. 21 Melton, J. 44 Marker, C. 51 Delgado, J. 	Solo 8 3 4 3 2 2 2 2 1 1 2 2 1 2 1	Ast 4 10 2 3 2 2 2 2 4 0 0 2 1 0 2 1 0	Total 9 10.0 8.0 5.0 4.5 4.0 3.0 3.0 3.0 2.0 2.0 2.0 2.0 1.5 1.0	Sacks-Yds - - - - - - - - - - - -	TFL-Yds 0.5-1 - 1.0-5 2.0-9 - 2.0-9 1.0-5 0.5-1 - - 1.0-6		FR-Yds - - - - -	Int-Yds - - - 1-0 - - - - - - - - - - - - - - -	- - - 1	Blks 	OBH - - - - - - - - - - - - - - - - - - -
 # Douglas Bearcats 18 Bolinger, G. 54 Boner, T. 7 Miller, T. 31 Klava, D. 4 Espeland, M. 33 Foy, P. 32 Sieg, B. 58 Lisco, T. 30 Jamerman, A. 2 Etchemendy, T. 21 Melton, J. 44 Marker, C. 	Solo 8 3 4 3 2 2 2 1 1 2 2 1 2 1 1 1	Ast 4 10 2 3 2 2 2 2 4 0 0 0 2 1	Total 9 10.0 8.0 5.0 4.5 4.0 3.0 3.0 3.0 2.0 2.0 2.0 2.0 1.5	Sacks-Yds - - - - - - - - - - - -	TFL-Yds 0.5-1 - 1.0-5 2.0-9 - 2.0-9 1.0-5 0.5-1 - - 1.0-6		FR-Yds - - - - -	Int-Yds - - - 1-0 - - - - - - - - - - - - - - -	- - - 1	BIks 	OBH

Drive Chart (By Team) (Final) Buffalo Bison vs Douglas Bearcats (Nov 12, 2010 at Laramie, Wyoming)

			Drive S	tarted		Drive	e Ended	Consumed	
Team	Qtr	Spot	Time	Obtained	Spot	Time	How lost	PI - Yds	TOP
BUFFAL	1st	B20	07:39	Downs	D00	05:30	*TOUCHDOWN	5 - 80	2:09.
BUFFAL		B34	03:43	Punt	D00	11:01	*TOUCHDOWN	11 - 66	4:42.
BUFFAL	2nd	B20	06:43	Kickoff	B12	04:12	Punt	4 - (8)	2:31
BUFFAL		D48	03:26	Fumble	D45	02:36	Interception	3 - 3	0:50
BUFFAL		B25	00:23	Kickoff	B35	00:00	End of half	1 - 10	0:23
BUFFAL	3rd	B20	12:00	Kickoff	B13	10:35	Interception	3 - (7)	1:25
BUFFAL		B20	10:32	Kickoff	B18	09:21	Punt	3 - (2)	1:11
BUFFAL		B30	06:31	Kickoff	B37	05:48	Fumble	2 - 7	0:43
BUFFAL		B19	03:49	Punt	D43	11:47	Punt	11 - 38	4:02
BUFFAL	4th	D48	07:23	Punt	D17	04:56	Downs	8 - 31	2:27.
BUFFAL		D15	04:53	Fumble	D10	02:43	Downs	7 - 5	2:10.
BUFFAL		D48	02:08	Punt	D10	00:54	Interception	11 - 38	1:14.

	1st	2nd	3rd	4th	1st	2nd	
Buffalo Bison	Qtr	Qtr	Qtr	Qtr	Half	Half	Total
Time of possession	05:52	04:43	07:15	06:04	10:35	13:19	23:54
3rd down conversions	1-2	1-3	0-3	1-7	2-5	1-10	3-15
Average field position	B27	B32	B22	D37	B30	B39	B35
4th down conversions	1-1	0-0	1-1	2-4	1-1	3-5	4-6

		Drive S	Started		Driv	Consumed		
Team Qtr	Spot	Time	Obtained	Spot	Time	How lost	PI - Yds	TOP
DOUGLA 1st	D20	12:00	Kickoff	B20	07:39	Downs	8 - 60	4:21
DOUGLA	D20	05:30	Kickoff	D30	03:43	Punt	5 - 10	1:47
DOUGLA 2nd	D24	11:01	Kickoff	B00	06:43	*TOUCHDOWN	7 - 76	4:18
DOUGLA	D41	04:12	Punt	D48	03:26	Fumble	2 - 7	0:46
DOUGLA	D46	02:36	Interception	B00	00:23	*TOUCHDOWN	6 - 54	2:13 .
DOUGLA 3rd	B01	10:35	Interception	B00	10:32	*TOUCHDOWN	1 - 1	0:03.
DOUGLA	B03	09:21	Punt	B00	06:38	*TOUCHDOWN	5 - 3	2:43 .
DOUGLA	B37	05:48	Fumble	B48	03:49	Punt	3 - (11)	1:59
DOUGLA 4th	D05	11:47	Punt	D33	07:23	Punt	7 - 28	4:24
DOUGLA	D16	04:56	Downs	D15	04:53	Fumble	1 - (1)	0:03
DOUGLA	D10	02:43	Downs	D16	02:08	Punt	3 - 6	0:35
DOUGLA	D20	00:54	Interception	D20	00:00	End of half	2 - 0	0:54

	1st	2nd	3rd	4th	1st	2nd	
Douglas Bearcats	Qtr	Qtr	Qtr	Qtr	Half	Half	Total
Time of possession	06:08	07:17	04:45	05:56	13:25	10:41	24:06
3rd down conversions	0-2	2-2	0-2	0-2	2-4	0-4	2-8
Average field position	D20	D37	B14	D12	D30	D44	D38
4th down conversions	0-1	0-0	0-0	0-0	0-1	0-0	0-1

Drive Chart (By Quarter) (Final) Buffalo Bison vs Douglas Bearcats (Nov 12, 2010 at Laramie, Wyoming)

			Drive St	arted		Drive	e Ended	Consum	ned
Team	Qtr	Spot	Time	Obtained	Spot	Time	How lost	PI - Yds	TOP
DOUGLA	1st	D20	12:00	Kickoff	B20	07:39	Downs	8 - 60	4:21
BUFFAL		B20	07:39	Downs	D00	05:30	*TOUCHDOWN	5 - 80	2:09.
DOUGLA		D20	05:30	Kickoff	D30	03:43	Punt	5 - 10	1:47
BUFFAL		B34	03:43	Punt	D00	11:01	*TOUCHDOWN	11 - 66	4:42.
DOUGLA	2nd	D24	11:01	Kickoff	B00	06:43	*TOUCHDOWN	7 - 76	4:18
BUFFAL		B20	06:43	Kickoff	B12	04:12	Punt	4 - (8)	2:31
DOUGLA		D41	04:12	Punt	D48	03:26	Fumble	2 - 7	0:46
BUFFAL		D48	03:26	Fumble	D45	02:36	Interception	3 - 3	0:50
DOUGLA		D46	02:36	Interception	B00	00:23	*TOUCHDOWN	6 - 54	2:13.
BUFFAL		B25	00:23	Kickoff	B35	00:00	End of half	1 - 10	0:23
BUFFAL	3rd	B20	12:00	Kickoff	B13	10:35	Interception	3 - (7)	1:25
DOUGLA		B01	10:35	Interception	B00	10:32	*TOUCHDOWN	1 - 1	0:03.
BUFFAL		B20	10:32	Kickoff	B18	09:21	Punt	3 - (2)	1:11
DOUGLA		B03	09:21	Punt	B00	06:38	*TOUCHDOWN	5 - 3	2:43.
BUFFAL		B30	06:31	Kickoff	B37	05:48	Fumble	2 - 7	0:43
DOUGLA		B37	05:48	Fumble	B48	03:49	Punt	3 - (11)	1:59
BUFFAL		B19	03:49	Punt	D43	11:47	Punt	11 - 38	4:02
DOUGLA	4th	D05	11:47	Punt	D33	07:23	Punt	7 - 28	4:24
BUFFAL		D48	07:23	Punt	D17	04:56	Downs	8 - 31	2:27.
DOUGLA		D16	04:56	Downs	D15	04:53	Fumble	1 - (1)	0:03
BUFFAL		D15	04:53	Fumble	D10	02:43	Downs	7 - 5	2:10.
DOUGLA		D10	02:43	Downs	D16	02:08	Punt	3 - 6	0:35
BUFFAL		D48	02:08	Punt	D10	00:54	Interception	11 - 38	1:14.
DOUGLA		D20	00:54	Interception	D20	00:00	End of half	2 - 0	0:54

Play-by-Play Summary (1st quarter) Buffalo Bison vs Douglas Bearcats (Nov 12, 2010 at Laramie, Wyoming)

1-10 Buffalo 40 BUFFALO ball on BUFFALO40.	
Witty, W. kickoff 60 yards to the DOUGLAS0, touchback.	
1-10 Douglas 20 Foy, P. rush for 1 yard to the DOUGLAS21 (Long, D.; Jensen, J.).	R1
 2-9 Douglas 21 Klava, D. rush for 40 yards to the BUFFALO39, 1ST DOWN DOUGLAS (Kessler, H.). 1-10 Buffalo 39 Klava, D. rush for 6 yards to the BUFFALO33 (Iberlin, L.). 	RI
2-4 Buffalo 33 Barker, H. pass complete to Foy, P. for 4 yards to the BUFFALO29, 1ST DOWN DOUGLAS	P2
(Jensen, J.).	12
1-10 Buffalo 29 Klava, D. rush for 6 yards to the BUFFALO23 (Rodriguez, C.).	
2-4 Buffalo 23 Klava, D. rush for 2 yards to the BUFFALO21 (Fenner, A.; Iberlin, L.).	
3-2 Buffalo 21 Klava, D. rush for loss of 1 yard to the BUFFALO22 (Jensen, J.).	
4-3 Buffalo 22 Barker, H. rush for 2 yards to the BUFFALO20 (Long, D.).	
8 plays, 60 yards, 4:21	
BUFFALO BISON drive start at 07:39.	
1-10 Buffalo 20 Kessler, H. pass complete to Tyser, A. for 74 yards to the DOUGLAS6, 1ST DOWN BUFFALO (Miller, T.).	P1
1-G Douglas 06 Jensen, J. rush for 2 yards to the DOUGLAS4 (Bolinger, G.; Boner, T.).	
2-G Douglas 04 Jensen, J. rush for 3 yards to the DOUGLAS1 (Bolinger, G.).	
3-G Douglas 01 Jensen, J. rush for no gain to the DOUGLAS1 (Bolinger, G.).	
4-G Douglas 01 Jensen, J. rush for 1 yard to the DOUGLASO, TOUCHDOWN, clock 05:30.	
1-G Douglas 03 PENALTY BUFFALO false start 5 yards to the DOUGLAS8.	
1-G Douglas 08 Witty, W. kick attempt good.	
Buffalo Bison 7, Douglas Bearcats 0	
1-G Buffalo 40 BUFFALO ball on BUFFALO40.	
<i>5 plays, 80 yards, 2:09</i> Witty, W. kickoff 60 yards to the DOUGLASO, touchback.	
DOUGLAS BEARCATS drive start at 05:30.	
1-10 Douglas 20 Klava, D. rush for 6 yards to the DOUGLAS26 (Jensen, J.; Fenner, A.).	
2-4 Douglas 26 Klava, D. rush for 14 yards to the DOUGLAS20 (Jensen, J., Fenner, A.).	R3
1-10 Douglas 40 Barker, H. pass incomplete to Melton, J	N3
2-10 Douglas 40 Barker, H. sacked for loss of 10 yards to the DOUGLAS30 (Fenner, A.).	
3-20 Douglas 30 Barker, H. pass incomplete to Etchemendy, T. (Witty, W.).	
4-20 Douglas 30 Bolinger, G. punt 36 yards to the BUFFALO34, downed.	
5 plays, 10 yards, 1:47	
BUFFALO BISON drive start at 03:43.	
1-10 Buffalo 34 Iberlin, L. rush for 8 yards to the BUFFALO42 (Lisco, T.; Miller, T.).	
2-2 Buffalo 42 Iberlin, L. rush for 6 yards to the BUFFALO48, 1ST DOWN BUFFALO (Lisco, T.).	R2
1-10 Buffalo 48 Kessler, H. rush for 6 yards to the DOUGLAS46 (Bolinger, G.).	
2-4 Douglas 46 PENALTY DOUGLAS holding 15 yards to the DOUGLAS31, 1ST DOWN BUFFALO.	X3
1-10 Douglas 31 Kessler, H. pass incomplete to Tyser, A. (Espeland, M.).	
2-10 Douglas 31 Iberlin, L. rush for 5 yards to the DOUGLAS26 (Boner, T.).	_
3-5 Douglas 26 Kessler, H. rush for 6 yards to the DOUGLAS20, 1ST DOWN BUFFALO (Boner, T.; Klava, D.).	R4
1-10 Douglas 20 Jensen, J. rush for 7 yards to the DOUGLAS13 (Klava, D.).	
2-3 Douglas 13 Iberlin, L. rush for 2 yards to the DOUGLAS11 (Boner, T.; Bolinger, G.).	
END OF 1st QUARTER: Buffalo Bison 7, Douglas Bearcats 0	
Time 1st Downs Conversions	

		Time		1st D	owns	5	Conver	sions			
Quarter Summary	Score	Poss	R	Р	Х	Т	3rd	4th	Rushing	Passing	Penalties
Buffalo Bison	7	05:52	2	1	1	4	0-1	1-1	11-46	1-2-0-74	1-5
Douglas Bearcats	0	06:08	2	1	0	3	0-2	0-1	10-66	1-3-0-4	1-15

Quickie Statistics (1st quarter) Buffalo Bison vs Douglas Bearcats (Nov 12, 2010 at Laramie, Wyoming)

	BUFFALO	DOUGLAS
Score	7	0
FIRST DOWNS	4	3
RUSHES-YARDS (NET)	11-46	10-66
PASSING YDS (NET)	74	4
Passes Att-Comp-Int	2-1-0	3-1-0
TOTAL OFFENSE PLAYS-YARDS	13-120	13-70
Fumble Returns-Yards	0-0	0-0
Punt Returns-Yards	0-0	0-0
Kickoff Returns-Yards	0-0	0-0
Interception Returns-Yards	0-0	0-0
Punts (Number-Avg)	0-0.0	1-36.0
Fumbles-Lost	0-0	0-0
Penalties-Yards	1-5	1-15
Possession Time	05:52	06:08
Third-Down Conversions	1 of 2	0 of 2
Fourth-Down Conversions	1 of 1	0 of 1

Douglas Bearcats

Buffalo Bison

Rushing Iberlin, L. Jensen, J. Kessler, H.	No. Gain Loss Net TD Lg Avg 4 21 0 21 0 8 5.2 5 13 0 13 1 7 2.6 2 12 0 12 0 6.0	Rushing Klava, D. Foy, P. Barker, H.	No. Gain LossNetTDLgAvg77417304010.41101011.02210-802-4.0
Passing	C-A-I Yds TD Long Sack	Passing	C-A-I Yds TD Long Sack
Kessler, H.	1-2-0 74 0 74 0	Barker, H.	1-3-0 4 0 4 1
Receiving	No. Yards TD Long	Receiving	No. Yards TD Long
Tyser, A.	1 74 0 74	Foy, P.	1 4 0 4
Punting	No. Yds Avg Long In20 TB	Punting	No. Yds Avg Long In20 TB
	¥¥	Bolinger, G.	1 36 36.0 36 0 0
Punt Returns	No. Yards TD Long	Punt Returns	No. Yards TD Long
Punt Returns Kick Returns	No. Yards TD Long No. Yards TD Long	Punt Returns Kick Returns	No. Yards TD Long No. Yards TD Long
	No. Yards TD Long UA-A Total Sacks TFL	Kick Returns Tackles	
Kick Returns	No. Yards TD Long	Kick Returns	No. Yards TD Long
Kick Returns Tackles Jensen, J. Fenner, A.	No. Yards TD Long UA-A Total Sacks TFL	Kick Returns Tackles	No. Yards TD Long UA-A Total Sacks TFL
Kick Returns Tackles Jensen, J.	No. Yards TD Long UA-A Total Sacks TFL 2-2 3.0 0.0 1.0	Kick Returns Tackles Bolinger, G.	No. Yards TD Long UA-A Total Sacks TFL 3-2 4.0 0.0 0.0
Kick Returns Tackles Jensen, J. Fenner, A.	No. Yards TD Long UA-A Total Sacks TFL 2-2 3.0 0.0 1.0 1-2 2.0 1.0 1.0	Kick Returns Tackles Bolinger, G. Boner, T.	No. Yards TD Long UA-A Total Sacks TFL 3-2 4.0 0.0 0.0 1-3 2.5 0.0 0.0
Kick Returns Tackles Jensen, J. Fenner, A. Long, D.	No. YardsTDLongUA-ATotalSacksTFL2-23.00.01.01-22.01.01.01-11.50.00.0	Kick Returns Tackles Bolinger, G. Boner, T. Klava, D. Miller, T.	No. Yards TD Long UA-A Total Sacks TFL 3-2 4.0 0.0 0.0 1-3 2.5 0.0 0.0 1-1 1.5 0.0 0.0

Play-by-Play Summary (2nd quarter) Buffalo Bison vs Douglas Bearcats (Nov 12, 2010 at Laramie, Wyoming)

Bunalo B		
	tart of 2nd quarter, clock 12:00.	
	ensen, J. rush for 3 yards to the DOUGLAS8, 1ST DOWN BUFFALO (Miller, T.).	R5
	essler, H. rush for 6 yards to the DOUGLAS2 (Foy, P.;Espeland, M.). ensen, J. rush for 2 yards to the DOUGLAS0, TOUCHDOWN, clock 11:01.	
	/itty, W. kick attempt good.	
	Buffalo Bison 14, Douglas Bearcats 0	
	11 plays, 66 yards, 4:42	
	itty, W. kickoff 60 yards to the DOUGLASO, Klava, D. return 24 yards to the DOUGLAS24	
	Aarton, D.).	
DOUGLAS BEARCATS		
	Klava, D. rush for no gain to the DOUGLAS24 (Tyser, A.).	
	4 Klava, D. rush for 2 yards to the DOUGLAS26 (Myrick, M.; Iberlin, L.). 6 Barker, H. pass complete to Jamerman, A. for 14 yards to the DOUGLAS40, 1ST DOWN DOUGLAS	D/
5-0 Douglas Z	(Rodriguez, C.).	. 4
1-10 Douglas 4		
	Foy, P. rush for 12 yards to the BUFFALO48, fumble forced by Iberlin, L., fumble by Foy,	R5
0	P. recovered by DOUGLAS Foy, P. at BUFFALO45, 1ST DOWN DOUGLAS.	
1-10 Buffalo 45	PENALTY DOUGLAS illegal participation 5 yards to the 50 yardline.	
1-15 Douglas 5		
2-13 Buffalo 48		P6
	TOUCHDOWN, clock 06:43.	
1-G Buffalo 03	Bull, S. kick attempt good. Buffalo Bison 14, Douglas Bearcats 7	
	7 plays, 76 yards, 4:18	
	Read, L. kickoff 56 yards to the BUFFALO4, Kessler, H. return 16 yards to the BUFFALO20	
	(Etchemendy, T.).	
BUFFALO BISON drive		
	essler, H. rush for 1 yard to the BUFFALO21 (Lake, Joe; Boner, T.).	
	perlin, L. rush for 1 yard to the BUFFALO22 (Lake, Joe; Melton, J.).	
	ENALTY BUFFALO holding 10 yards to the BUFFALO12.	
	nd and 18. ensen, J. rush for 4 yards to the BUFFALO16 (Boner, T.;Lisco, T.).	
	essler, H. pass complete to Jensen, J. for loss of 4 yards to the BUFFALO12 (Klava, D.).	
	yser, A. punt 47 yards to the DOUGLAS41, downed.	
	4 plays, minus 8 yards, 2:31	
OUGLAS BEARCATS		
1-10 Douglas 4	1 Klava, D. rush for 6 yards to the DOUGLAS47 (Rodriguez, K.).	
2-4 Douglas 4	7 Barker, H. rush for 1 yard to the DOUGLAS48, fumble by Barker, H. recovered by BUFFALO	
	Fenner, A. at DOUGLAS48.	
	2 plays, 7 yards, 0:46	
BUFFALO BISON drive		
	essler, H. pass incomplete to Tyser, A. (Espeland, M.).	
	perlin, L. rush for 3 yards to the DOUGLAS45 (Boner, T.;Marker, C.). essler, H. pass intercepted by Lisco, T. at the DOUGLAS44, Lisco, T. return 2 yards to	
5	e DOUGLAS46.	
LI LI	3 plays, 3 yards, 0:50	
OUGLAS BEARCATS	drive start at 02:36.	
1-10 Douglas 4	5 Klava, D. rush for 3 yards to the DOUGLAS49 (Myrick, M.).	
2-7 Douglas 4		
	L.).	
3-5 Buffalo 49	Timeout Douglas Bearcats, clock 01:36.	
3-5 Buffalo 49	Barker, H. pass complete to Foy, P. for 6 yards to the BUFFALO43, 1ST DOWN DOUGLAS	Ρ7
	(Ostrom, C.).	
1-10 Buffalo 43	0 5	
1-24 Douglas 4		
1-33 Douglas 3- 2-6 Buffalo 39		
2-6 Buffalo 39		P8
2 0 Dunai0 37	(Kessler, H.).	. 0
1-10 Buffalo 18	Barker, H. pass complete to Melton, J. for 18 yards to the BUFFALOO, 1ST DOWN DOUGLAS,	Р9
2.12 201010 10	TOUCHDOWN, clock 00:23.	. ,
1-G Buffalo 03	Bull, S. kick attempt good.	
	Douglas Bearcats 14, Buffalo Bison 14	
	6 plays, 54 yards, 2:13	
	Read, L. kickoff 53 yards to the BUFFALO7, Kessler, H. return 18 yards to the BUFFALO25	

Read, L. kickoff 53 yards to the BUFFALO7, Kessler, H. return 18 yards to the BUFFALO25 (Etchemendy, T.).

(Etchemendy, T.). BUFFALO BISON drive start at 00:23.

1-10 Buffalo 25	Jensen, J. rush for 10 yards to the BUFFALO35, 1ST DOWN BUFFALO (Espeland, M.).
	End of half, clock 00:00.

Play-by-Play Summary (2nd quarter) Buffalo Bison vs Douglas Bearcats (Nov 12, 2010 at Laramie, Wyoming)

1 play, 10 yards, 0:23 END OF 2nd QUARTER: Douglas Bearcats 14, Buffalo Bison 14											
			UAR		000	igius	Deale		Dunalo Dis	011 14	
		Time		1st D	owns	:	Conve	rsions			
		11110			•••••	,	001100	1 510115			
Quarter Summary	Score	Poss	R	P	X	<u>́т</u>	3rd	4th	Rushing	Passing	Penalties
<u>Quarter Summary</u> Buffalo Bison	Score 7				<u>x</u>	<u>т</u> 2			Rushing 8-30	Passing 1-3-1-(-4)	Penalties 1-10

Quickie Statistics (Halftime) Buffalo Bison vs Douglas Bearcats (Nov 12, 2010 at Laramie, Wyoming)

	BUFFALO	DOUGLAS
Score	14	14
FIRST DOWNS	6	9
RUSHES-YARDS (NET)	19-76	18-95
PASSING YDS (NET)	70	140
Passes Att-Comp-Int	5-2-1	10-8-0
TOTAL OFFENSE PLAYS-YARDS	24-146	28-235
Fumble Returns-Yards	0-0	0-0
Punt Returns-Yards	0-0	0-0
Kickoff Returns-Yards	2-34	1-24
Interception Returns-Yards	0-0	1-2
Punts (Number-Avg)	1-47.0	1-36.0
Fumbles-Lost	0-0	2-1
Penalties-Yards	2-15	4-43
Possession Time	10:35	13:25
Third-Down Conversions	2 of 5	2 of 4
Fourth-Down Conversions	1 of 1	0 of 1

Douglas Bearcats

Buffalo Bison

Rushing	No. Gain Loss Net TD Lg Avg	Rushing	No. Gain Loss Net TD Lg Avg
Jensen, J.	9 32 0 32 2 10 3.6	Klava, D.	13 87 1 86 0 40 6.6
Iberlin, L.	6 25 0 25 0 8 4.2	Foy, P.	2 16 0 16 0 12 8.0
Kessler, H.	4 19 0 19 0 6 4.8	Barker, H.	3 3 10 -7 0 2 -2.3
Passing	C-A-I Yds TD Long Sack	Passing	C-A-I Yds TD Long Sack
Kessler, H.	2-5-1 70 0 74 0	Barker, H.	8-10-0 140 2 48 1
Receiving	No. Yards TD Long	Receiving	No. Yards TD Long
Tyser, A.	1 74 0 74	Melton, J.	2 66 2 48
Jensen, J.	1 -4 0 0	Jamerman, A.	2 41 0 27
		Foy, P.	2 10 0 6
		Espeland, M.	1 21 0 21
Punting	No. Yds Avg Long In20 TB	Punting	No. Yds Avg Long In20 TB
Tyser, A.	1 47 47.0 47 0 0	Bolinger, G.	1 36 36.0 36 0 0
Punt Returns	No. Yards TD Long	Punt Returns	No. Yards TD Long
Punt Returns Kick Returns		Punt Returns Kick Returns	
	<u>_</u>		
Kick Returns	No. Yards TD Long 2 34 0 18	Kick Returns	No. Yards TD Long 1 24 0 24
Kick Returns Kessler, H.	<u>No. Yards TD Long</u> 2 34 0 18	Kick Returns Klava, D. Tackles	No. Yards TD Long 1 24 0 24
Kick Returns Kessler, H. Tackles	No. Yards TD Long 2 34 0 18 UA-A Total Sacks TFL	<u>Kick Returns</u> Klava, D.	No. Yards TD Long 1 24 0 24 UA-A Total Sacks TFL
Kick Returns Kessler, H. Tackles Iberlin, L. Jensen, J.	No. Yards TD Long 2 34 0 18 UA-A Total Sacks TFL 2-5 4.5 0.0 0.0	Kick Returns Klava, D. Tackles Bolinger, G.	No. Yards TD Long 1 24 0 24 UA-A Total Sacks TFL 3-2 4.0 0.0 0.0
Kick Returns Kessler, H. Tackles Iberlin, L.	No. Yards TD Long 2 34 0 18 UA-A Total Sacks TFL 2-5 4.5 0.0 0.0 2-2 3.0 0.0 1.0	Kick Returns Klava, D. Tackles Bolinger, G. Boner, T.	No. Yards TD Long 1 24 0 24 UA-A Total Sacks TFL 3-2 4.0 0.0 0.0 1-6 4.0 0.0 0.0
Kick Returns Kessler, H. Tackles Iberlin, L. Jensen, J. Myrick, M.	No. Yards TD Long 2 34 0 18 UA-A Total Sacks TFL 2-5 4.5 0.0 0.0 2-2 3.0 0.0 1.0 2-1 2.5 0.0 0.0	Kick Returns Klava, D. Tackles Bolinger, G. Boner, T. Miller, T.	No. Yards TD Long 1 24 0 24 UA-A Total Sacks TFL 3-2 4.0 0.0 0.0 1-6 4.0 0.0 0.0 2-1 2.5 0.0 0.0
Kick Returns Kessler, H. Tackles Iberlin, L. Jensen, J. Myrick, M. Fenner, A.	No. Yards TD Long 2 34 0 18 UA-A Total Sacks TFL 2-5 4.5 0.0 0.0 2-2 3.0 0.0 1.0 2-1 2.5 0.0 0.0 1-3 2.5 1.0 1.0	Kick Returns Klava, D. Tackles Bolinger, G. Boner, T. Miller, T. Klava, D.	No. Yards TD Long 1 24 0 24 UA-A Total Sacks TFL 3-2 4.0 0.0 0.0 1-6 4.0 0.0 0.0 2-1 2.5 0.0 0.0 2-1 2.5 0.0 1.0
Kick Returns Kessler, H. <u>Tackles</u> Iberlin, L. Jensen, J. Myrick, M. Fenner, A. <u>Otr Time</u>	No. Yards TD Long 2 34 0 18 UA-A Total Sacks TFL 2-5 4.5 0.0 0.0 2-2 3.0 0.0 1.0 2-1 2.5 0.0 0.0 1-3 2.5 1.0 1.0 Scoring Play BUFFALO - Jensen, J. 1 yd run (Witty, V	Kick Returns Klava, D. Tackles Bolinger, G. Boner, T. Miller, T. Klava, D. V. kick), 5-80 2:09	No. Yards TD Long 1 24 0 24 UA-A Total Sacks TFL 3-2 4.0 0.0 0.0 1-6 4.0 0.0 0.0 2-1 2.5 0.0 0.0 2-1 2.5 0.0 1.0
Kick Returns Kessler, H. Tackles Iberlin, L. Jensen, J. Myrick, M. Fenner, A. <u>Otr Time</u> 1st 05:30	No. Yards TD Long 2 34 0 18 UA-A Total Sacks TFL 2-5 4.5 0.0 0.0 2-2 3.0 0.0 1.0 2-1 2.5 0.0 0.0 1-3 2.5 1.0 1.0 Scoring Play BUFFALO - Jensen, J. 1 yd run (Witty, W BUFFALO - Jensen, J. 2 yd run (Witty, W	Kick Returns Klava, D. Tackles Bolinger, G. Boner, T. Miller, T. Klava, D. V. kick), 5-80 2:09 V. kick), 11-66 4:42	No. Yards TD Long 1 24 0 24 UA-A Total Sacks TFL 3-2 4.0 0.0 0.0 1-6 4.0 0.0 0.0 2-1 2.5 0.0 0.0 2-1 2.5 0.0 1.0 V-H Total Total Total 3-2 4.0 0.0 0.0 2-1 2.5 0.0 1.0 V-H Total Total Total 1 2.5 0.0 1.0
Kick Returns Kessler, H. Tackles Iberlin, L. Jensen, J. Myrick, M. Fenner, A. <u>Otr Time</u> 1st 05:30 2nd 11:01	No. Yards TD Long 2 34 0 18 UA-A Total Sacks TFL 2-5 4.5 0.0 0.0 2-2 3.0 0.0 1.0 2-1 2.5 0.0 0.0 1-3 2.5 1.0 1.0 Scoring Play BUFFALO - Jensen, J. 1 yd run (Witty, V	Kick Returns Klava, D. Tackles Bolinger, G. Boner, T. Miller, T. Klava, D. V. kick), 5-80 2:09 V. kick), 11-66 4:42 Barker, H. (Bull, S. ki	No. Yards TD Long 1 24 0 24 UA-A Total Sacks TFL 3-2 4.0 0.0 0.0 1-6 4.0 0.0 0.0 2-1 2.5 0.0 0.0 2-1 2.5 0.0 1.0 V-H 7 - 0 14 - 0 ck), 7-76 4:18 14 - 7

Play-by-Play Summary (3rd quarter) Buffalo Bison vs Douglas Bearcats (Nov 12, 2010 at Laramie, Wyoming)

Start of 3rd quarter, clock 12:00, DOUGLAS ball on DOUGLAS40.

Read, L. kickoff 60 yards to the BUFFALOO, touchback.

BUFFALO BISON drive start at 12:00.

- 1-10 Buffalo 20 Iberlin, L. rush for loss of 2 yards to the BUFFALO18 (Lisco, T.; Bolinger, G.).
- 2-12 Buffalo 18 Iberlin, L. rush for loss of 5 yards to the BUFFALO13 (Foy, P.).
- 3-17 Buffalo 13 Kessler, H. pass intercepted by Melton, J. at the BUFFALO24, Melton, J. return 23 yards to the BUFFALO1 (TEAM).

3 plays, minus 7 yards, 1:25

DOUGLAS BEARCATS drive start at 10:35.

1-G Buffalo 01 Barker, H. rush for 1 yard to the BUFFALOO, TOUCHDOWN, clock 10:32.

1-G Buffalo 03 Bull, S. kick attempt failed.

Douglas Bearcats 20, Buffalo Bison 14

1 play, 1 yard, 0:03

Read, L. kickoff 60 yards to the BUFFALOO, touchback.

BUFFALO BISON drive start at 10:32.

1-10 Buffalo 20 Kessler, H. pass incomplete to Ostrom, C...

- 2-10 Buffalo 20 Kessler, H. pass complete to Ostrom, C. for loss of 4 yards to the BUFFALO16 (Foy, P.).
- 3-14 Buffalo 16 Kessler, H. rush for 2 yards to the BUFFALO18, out-of-bounds (Foy, P.; Klava, D.).
- 4-12 Buffalo 18 Tyser, A. punt 33 yards to the DOUGLAS49, Melton, J. return 48 yards to the BUFFALO3
 - (Hepp, J.; Tyser, A.).

3 plays, minus 2 yards, 1:11

DOUGLAS BEARCATS drive start at 09:21.

1-G Buffalo 03 Klava, D. rush for 1 yard to the BUFFALO2 (Hepp, J.; Rodriguez, K.).

- 2-G Buffalo 02 Klava, D. rush for 1 yard to the BUFFALO1 (Hepp, J.).
 - 3-G Buffalo 01 Klava, D. rush for loss of 3 yards to the BUFFALO4 (Jensen, J.; Rodriguez, K.).
 - 4-G Buffalo 04 PENALTY BUFFALO roughing the kicker 2 yards to the BUFFALO2, 1ST DOWN DOUGLAS.
- 1-G Buffalo 02 Klava, D. rush for loss of 1 yard to the BUFFALO3 (Myrick, M.; Chesbro, J.).
- 2-G Buffalo 03 Barker, H. rush for 3 yards to the BUFFALOO, TOUCHDOWN, clock 06:38.
- 1-G Buffalo 03 Barker, H. pass attempt failed.

Douglas Bearcats 26, Buffalo Bison 14

5 plays, 3 yards, 2:50

Read, L. kickoff 45 yards to the BUFFALO15, Jensen, J. return 15 yards to the BUFFALO30 (Bolinger, G.).

X10

BUFFALO BISON drive start at 06:31.

- 1-10 Buffalo 30 Kessler, H. rush for loss of 5 yards to the BUFFALO25 (Sieg, B.).
- 2-15 Buffalo 25 Kessler, H. rush for 12 yards to the BUFFALO37, fumble forced by Bolinger, G., fumble by
 - Kessler, H. recovered by DOUGLAS Foy, P. at BUFFALO37.
 - 2 plays, 7 yards, 0:43

DOUGLAS BEARCATS drive start at 05:48.

- 1-10 Buffalo 37 Klava, D. rush for 2 yards to the BUFFALO35 (Rodriguez, K.; Long, D.).
- 2-8 Buffalo 35 Foy, P. rush for no gain to the BUFFALO35 (Hepp, J.; Jensen, J.).
- 3-8 Buffalo 35 PENALTY DOUGLAS holding 13 yards to the BUFFALO48.
- 3-21 Buffalo 48 Melton, J. pass incomplete to Klava, D...
- 4-21 Buffalo 48 Bolinger, G. punt 29 yards to the BUFFALO19.

3 plays, minus 11 yards, 1:59

BUFFALO BISON drive start at 03:49.

1-10	Buffalo 19	Jensen, J. rush for 1 yard to the BUFFALO20 (Boner, T.; Sieg, B.).	
2-9	Buffalo 20	Iberlin, L. rush for 12 yards to the BUFFALO32, 1ST DOWN BUFFALO (Espeland, M.).	R7
1-10	Buffalo 32	Iberlin, L. rush for 7 yards to the BUFFALO39 (Boner, T.; Bolinger, G.).	
2-3	Buffalo 39	Jensen, J. rush for 6 yards to the BUFFALO45, 1ST DOWN BUFFALO (Sieg, B.).	R8
1-10	Buffalo 45	Kessler, H. rush for 1 yard to the BUFFALO46, out-of-bounds (Miller, T.).	
2-9	Buffalo 46	Jensen, J. rush for 4 yards to the 50 yardline (Klava, D.; Boner, T.).	
3-5	Buffalo 50	Jensen, J. rush for 3 yards to the DOUGLAS47 (Bolinger, G.).	
4-2	Douglas 47	Ostrom, C. rush for 2 yards to the DOUGLAS45, 1ST DOWN BUFFALO (Espeland, M.).	R9
1-10	Douglas 45	Kessler, H. pass incomplete to Iberlin, L	
2-10	Douglas 45	Kessler, H. pass complete to Jensen, J. for 2 yards to the DOUGLAS43 (Lisco, T.; Sieg, B.).	

END OF 3rd QUARTER: Douglas Bearcats 26, Buffalo Bison 14

		Time		1st D	owns	5	Conve	rsions			
Quarter Summary	Score	Poss	R	Р	Х	Т	3rd	4th	Rushing	Passing	Penalties
Buffalo Bison	0	07:08	3	0	0	3	0-2	0-0	13-38	2-5-1-(-2)	1-2
Douglas Bearcats	12	04:52	0	0	1	1	0-2	0-0	8-4	0-1-0-0	1-13

Quickie Statistics (3rd quarter) Buffalo Bison vs Douglas Bearcats (Nov 12, 2010 at Laramie, Wyoming)

	BUFFALO	DOUGLAS
Score	14	26
FIRST DOWNS	9	10
RUSHES-YARDS (NET)	32-114	26-99
PASSING YDS (NET)	68	140
Passes Att-Comp-Int	10-4-2	11-8-0
TOTAL OFFENSE PLAYS-YARDS	42-182	37-239
Fumble Returns-Yards	0-0	0-0
Punt Returns-Yards	0-0	1-48
Kickoff Returns-Yards	3-49	1-24
Interception Returns-Yards	0-0	2-25
Punts (Number-Avg)	2-40.0	2-32.5
Fumbles-Lost	1-1	2-1
Penalties-Yards	3-17	5-56
Possession Time	17:43	18:17
Third-Down Conversions	2 of 8	2 of 6
Fourth-Down Conversions	2 of 2	0 of 1

Douglas Bearcats

Buffalo Bison

Rushing Jensen, J. Iberlin, L. Kessler, H. Ostrom, C.	No. Gain LossNetTDLgAvg13460462103.510447370123.78345290123.61202022.0		lo. Gain Loss 18 91 5 3 16 0 5 7 10	NetTDLgAvg860404.8160125.3-323-0.6
Passing Kessler, H.	C-A-I Yds TD Long Sack 4-10-2 68 0 74 0	Passing Barker, H. Melton, J.		IsTDLongSack4024810000
Receiving Jensen, J. Tyser, A. Ostrom, C.	No.YardsTDLong2-2021740741-400	Receiving Melton, J. Jamerman, A. Foy, P. Espeland, M.	No. Yards 2 66 2 41 2 10 1 21	TD Long 2 48 0 27 0 6 0 21
Punting Tyser, A.	No. Yds Avg Long In20 TB 2 80 40.0 47 0 0	Punting N Bolinger, G.	lo. Yds Av 2 65 32	/<u>g Long In20 TB</u> .5 36 1 0
Punt Returns	No. Yards TD Long	C C	No. Yards 1 48	TD Long 0 48
Kick Returns	No. Yards TD Long	Kick Returns	No. Yards	TD Long
Kessler, H. Jensen, J.	2 34 0 18 1 15 0 15	Klava, D.	1 24	0 24
Tackles	UA-A Total Sacks TFL	Tackles L	JA-A Total	Sacks TFL
Iberlin, L.	2-5 4.5 0.0 0.0		6-4 8.0	0.0 0.5
Jensen, J.	2-4 4.0 0.0 1.5		1-9 5.5	0.0 0.0
Myrick, M.	2-2 3.0 0.0 0.5	-1	3-1 3.5	0.0 0.0
Hepp, J.	1-4 3.0 0.0 0.0	Miller, T.	3-1 3.5	0.0 0.0
Qtr Time	Scoring Play			V-H
1st 05:30	BUFFALO - Jensen, J. 1 yd run (Witty, V	N. kick), 5-80 2:09		7 - 0
2nd 11:01	BUFFALO - Jensen, J. 2 yd run (Witty, V			14 - 0
06:43	DOUGLAS - Melton, J. 48 yd pass from			14 - 7
00:23	DOUGLAS - Melton, J. 18 yd pass from		x), 6-54 2:13	14 - 14
3rd 10:32	DOUGLAS - Barker, H. 1 yd run (Bull, S			14 - 20
06:38	DOUGLAS - Barker, H. 3 yd run (Barker	r, H. pass failed), 5-3 2:	:50	14 - 26

Play-by-Play Summary (4th quarter) Buffalo Bison vs Douglas Bearcats (Nov 12, 2010 at Laramie, Wyoming)

- Douglas 43 Start of 4th quarter, clock 12:00. 3-8 3-8 Douglas 43 Kessler, H. pass incomplete to Ostrom, C... 4-8 Douglas 43 Tyser, A. punt 38 yards to the DOUGLAS5, out-of-bounds. 11 plays, 38 yards, 4:02 DOUGLAS BEARCATS drive start at 11:47. 1-10 Douglas 05 Klava, D. rush for 3 yards to the DOUGLAS8 (Long, D.). 2-7 Douglas 08 Barker, H. pass complete to Jamerman, A. for 15 yards to the DOUGLAS23, 1ST DOWN DOUGLAS P11 (Rodriguez, C.; Kessler, H.). 1-10 Douglas 23 Klava, D. rush for 4 yards to the DOUGLAS27 (Rodriguez, K.; Iberlin, L.). Klava, D. rush for 6 yards to the DOUGLAS33, 1ST DOWN DOUGLAS (Hepp, J.). 2-6 Douglas 27 R12 1-10 Douglas 33 Foy, P. rush for 5 yards to the DOUGLAS38 (Myrick, M.; Hepp, J.). 2-5 Douglas 38 Klava, D. rush for 1 yard to the DOUGLAS39 (Chesbro, J.; Long, D.). 3-4 Douglas 39 Barker, H. pass incomplete to Melton, J.. QB hurry by Iberlin, L.. 4-4 Douglas 39 4-4 Douglas 39 PENALTY DOUGLAS false start 6 yards to the DOUGLAS33. 4-10 Douglas 33 Bolinger, G. punt 15 yards to the DOUGLAS48, downed. 7 plays, 28 yards, 4:24 BUFFALO BISON drive start at 07:23. 1-10 Douglas 48 Kessler, H. rush for 12 yards to the DOUGLAS36, 1ST DOWN BUFFALO (Jamerman, A.). R10 Kessler, H. pass incomplete to Iberlin, L.. 1-10 Douglas 36 2-10 Douglas 36 Iberlin, L. rush for loss of 5 yards to the DOUGLAS41 (Miller, T.). Kessler, H. pass incomplete to Iberlin, L.. 3-15 Douglas 41 4-15 Douglas 41 PENALTY DOUGLAS pass interference 15 yards to the DOUGLAS26, 1ST DOWN BUFFALO. X11 1-10 Douglas 26 Kessler, H. rush for loss of 3 yards to the DOUGLAS29 (Marker, C.). 2-13 Douglas 29 Kessler, H. rush for 12 yards to the DOUGLAS17 (Jamerman, A.). 3-1 Douglas 17 Kessler, H. rush for loss of 5 yards to the DOUGLAS22 (Klava, D.). 4-6 Douglas 22 Iberlin, L. rush for 5 yards to the DOUGLAS17 (Boner, T.). 8 plays, 31 yards, 2:27 DOUGLAS BEARCATS drive start at 04:56. 1-10 Douglas 17 DOUGLAS ball on DOUGLAS16. 1-10 Douglas 16 McKenzie, C. rush for loss of 1 yard to the DOUGLAS15, fumble by McKenzie, C. recovered by BUFFALO Jensen, J. at DOUGLAS15. 1 play, minus 1 yard, 2:13 1-10 Douglas 15 Clock 04:53. 1-10 Douglas 15 Jensen, J. rush for 5 yards to the DOUGLAS10 (Bolinger, G.). Douglas 10 Jensen, J. rush for 2 yards to the DOUGLAS8 (Delgado, J.). 2-5 Kessler, H. rush for 4 yards to the DOUGLAS4, 1ST DOWN BUFFALO (Bolinger, G.). 3-3 Douglas 08 R12 1-G Douglas 04 Kessler, H. rush for loss of 6 yards to the DOUGLAS10 (Melton, J.). Douglas 10 Kessler, H. pass incomplete to Tyser, A. (Espeland, M.). 2-G 3-G Douglas 10 Kessler, H. pass incomplete to Tyser, A... 4-G Douglas 10 Kessler, H. pass incomplete to Iberlin, L.. 7 plays, 5 yards, 0:00 DOUGLAS BEARCATS drive start at 02:43. 1-10 Douglas 10 Klava, D. rush for 2 yards to the DOUGLAS12 (Chesbro, J.; Ostrom, C.). Douglas 12 Timeout Buffalo Bison, clock 02:35. 2-8 Douglas 12 Klava, D. rush for no gain to the DOUGLAS12 (Jensen, J.). 2-8 3-8 Douglas 12 Timeout Buffalo Bison, clock 02:28. 3-8 Douglas 12 Barker, H. pass complete to Klava, D. for 4 yards to the DOUGLAS16 (Iberlin, L.). 4-4 Douglas 16 Timeout Buffalo Bison, clock 02:20.4-4 Douglas 16 Bolinger, G. punt 32 yards to the DOUGLAS48, downed. 3 plays, 6 yards, 0:35 BUFFALO BISON drive start at 02:08. P13 1-10 Douglas 48 Kessler, H. pass complete to Ostrom, C. for 14 yards to the DOUGLAS34, 1ST DOWN BUFFALO (Boner, T.). 1-10 Douglas 34 Kessler, H. pass incomplete to Ostrom, C... 2-10 Douglas 34 Kessler, H. pass incomplete to Ostrom, C.. 3-10 Douglas 34 Kessler, H. pass incomplete to Iberlin, L... 4-10 Douglas 34 Kessler, H. pass complete to Jensen, J. for 14 yards to the DOUGLAS20, 1ST DOWN BUFFALO P14 (Melton, J.; Espeland, M.). 1-10 Douglas 20 TEAM pass incomplete. 2-10 Douglas 20 Kessler, H. pass incomplete to Ostrom, C. (Klava, D.). 3-10 Douglas 20 Kessler, H. pass incomplete to Tyser, A.. 4-10 Douglas 20 Kessler, H. pass complete to Tyser, A. for 10 yards to the DOUGLAS10, 1ST DOWN BUFFALO P15 (Miller, T.; Boner, T.).
 - 1-G Douglas 10 TEAM pass incomplete.
 - 2-G Douglas 10 Kessler, H. pass intercepted by Espeland, M. at the DOUGLASO, Espeland, M. return 0 yards to the DOUGLASO, touchback.

11 plays, 38 yards, 1:14

Play-by-Play Summary (4th quarter) Buffalo Bison vs Douglas Bearcats (Nov 12, 2010 at Laramie, Wyoming)

1-10 Douglas 20 TM rush for no gain to the DOUGLAS20.2-10 Douglas 20 TM rush for no gain to the DOUGLAS20.

End of game, clock 00:00.

2 plays, 0 yards, 0:54 FINAL SCORE: Douglas Bearcats 26, Buffalo Bison 14

	FI	NAL SC	ORE:	Dou	iglas	Bea	arcats 2	26, Buff	falo Bison 1	4	
		Time		1st D	owns	5	Conve	rsions			
Quarter Summary	Score	Poss	R	Р	Х	Т	3rd	4th	Rushing	Passing	Penalties
Buffalo Bison	0	03:54	2	3	1	6	1-7	2-4	10-21	3-17-1-38	0-0
Douglas Bearcats	0	08:06	1	1	0	2	0-2	0-0	10-20	2-3-0-19	2-21

Quickie Statistics (4th quarter) Buffalo Bison vs Douglas Bearcats (Nov 12, 2010 at Laramie, Wyoming)

	BUFFALO	DOUGLAS
Score	14	26
FIRST DOWNS	15	12
RUSHES-YARDS (NET)	42-135	36-119
PASSING YDS (NET)	106	159
Passes Att-Comp-Int	27-7-3	14-10-0
TOTAL OFFENSE PLAYS-YARDS	69-241	50-278
Fumble Returns-Yards	0-0	0-0
Punt Returns-Yards	0-0	1-48
Kickoff Returns-Yards	3-49	1-24
Interception Returns-Yards	0-0	3-25
Punts (Number-Avg)	3-39.3	4-28.0
Fumbles-Lost	1-1	3-2
Penalties-Yards	3-17	7-77
Possession Time	21:37	26:23
Third-Down Conversions	3 of 15	2 of 8
Fourth-Down Conversions	4 of 6	0 of 1

Douglas Bearcats

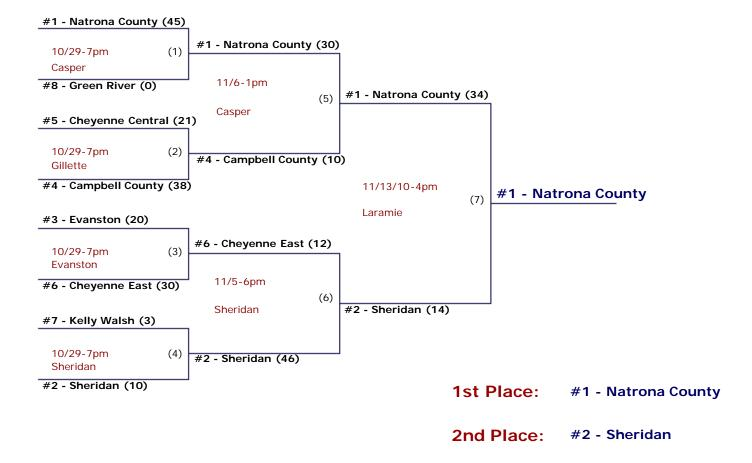
Buffalo Bison

Rushing Jensen, J. Kessler, H. Iberlin, L. Ostrom, C.	No. Gain LossNetTDLgAvg15530532103.5146219430123.1124912370123.11202022.0	Rushing Klava, D. Foy, P. TM McKenzie, C.	4 21 (2 0 (Net TD Lg Avg 5 102 0 40 4.2 0 21 0 12 5.2 0 0 0 0.0 1 -1 0 0 -1.0
Passing Kessler, H. TEAM	C-A-IYdsTDLongSack7-25-310607400-2-00000	Passing Barker, H. Melton, J.		Yds TD Long Sack 159 2 48 1 0 0 0 0
Receiving Jensen, J. Tyser, A. Ostrom, C.	No.YardsTDLong312014284074210014	Receiving Jamerman, A. Melton, J. Foy, P. Klava, D.	No. Yards 3 56 2 66 2 10 2 6	TD Long 0 27 2 48 0 6 0 4
Punting Tyser, A.	No. Yds Avg Long In20 TB 3 118 39.3 47 1 0	Punting Bolinger, G.		Nyg Long In20 TB 8.0 36 1 0
Punt Returns	No. Yards TD Long	Punt Returns Melton, J.	No. Yards 1 48	TD Long 0 48
Kick Returns	No. Yards TD Long	Kick Returns	No. Yards	TD Long
Kessler, H. Jensen, J.	2 34 0 18 1 15 0 15	Klava, D.	1 24	0 24
Tackles	UA-A Total Sacks TFL	Tackles	UA-A Total	Sacks TFL
Iberlin, L.	3-6 6.0 0.0 0.0	Bolinger, G.	8-4 10.0	0.0 0.5
Jensen, J.	3-4 5.0 0.0 1.5	Boner, T.	3-10 8.0	0.0 0.0
Hepp, J.	2-5 4.5 0.0 0.0	Miller, T.	4-2 5.0	0.0 1.0
Long, D.	2-3 3.5 0.0 0.0	Klava, D.	3-3 4.5	0.0 2.0
Qtr Time	Scoring Play			V-H
1st 05:30	BUFFALO - Jensen, J. 1 yd run (Witty, \			7 - 0
2nd 11:01	BUFFALO - Jensen, J. 2 yd run (Witty, \			14 - 0
06:43	DOUGLAS - Melton, J. 48 yd pass from			
00:23	DOUGLAS - Melton, J. 18 yd pass from			14 - 14
3rd 10:32	DOUGLAS - Barker, H. 1 yd run (Bull, S			14 - 20
06:38	DOUGLAS - Barker, H. 3 yd run (Barker	r, H. pass failed), 5-3	2:50	14 - 26



2010 State 4A Football Championship Bracket





Scoring Summary (Final) Sheridan Broncs vs Natrona Co. Mustangs (Nov 13, 2010 at Laramie, Wyo.)

Sheridan Broncs (9-3) vs. Natrona Co. Mustangs (11-1) Date: Nov 13, 2010 • Site: Laramie, Wyo. • Stadium: War Memorial Attendance:

Score by Quarters	1	2	3	4	Total
Sheridan Broncs	0	7	7	0	14
Natrona Co. Mustangs	7	7	7	13	34

Qtr Time Sc	coring Play	V-H
1st 02:58 NO	CHS - Shellenberger,J 3 yd run (Beddes, B. kick), 5-37 2:01	0 - 7
2nd 06:28 NO	CHS - Shellenberger,J 2 yd run (Beddes, B. kick), 7-61 3:07	0 - 14
01:23 SH	HERIDAN - Ryan, R. 11 yd pass from Welch, A. (Slikker, D. kick), 13-80 5:05	7 - 14
3rd 02:16 SH	HERIDAN - Durham, R. 16 yd pass from Zemski, D. (Slikker, D. kick), 7-80 2:49	14 - 14
01:55 NC	CHS - Montgomery, C. 65 yd pass from Shellenberger, J (Beddes, B. kick), 1-65 0:21	14 - 21
4th 07:07 NO	CHS - Shellenberger, J 1 yd run (Beddes, B. kick failed), 8-41 4:34	14 - 27
01:43 NC	CHS - Vollmar, C. 1 yd run (Beddes, B. kick), 7-51 4:10	14 - 34
01.45 10	cho - volimar, c. i yu fun (beddes, b. kick), 7-51 4.10	14 - 54

Kickoff time: 4:00 pm • End of Game: 6:16 pm • Total elapsed time: 2:16 Officials: Temperature: 27 • Wind: Slight • Weather: Cold

Team Statistics (Final) Sheridan Broncs vs Natrona Co. Mustangs (Nov 13, 2010 at Laramie, Wyo.)

	SHERIDA	NCHS
FIRST DOWNS	15	18
Rushing	3	14
Passing	11	4
Penalty	1	0
NET YARDS RUSHING	60	276
Rushing Attempts	18	48
Average Per Rush	3.3	5.8
Rushing Touchdowns	0	4
Yards Gained Rushing	69	289
Yards Lost Rushing	9	13
NET YARDS PASSING	214	105
Completions-Attempts-Int	20-38-2	5-10-2
Average Per Attempt	5.6	10.5
Average Per Completion	10.7	21.0
Passing Touchdowns	2	1
TOTAL OFFENSE YARDS	274	381
Total offense plays	56	58
Average Gain Per Play	4.9	6.6
Fumbles: Number-Lost	0-0	0-0
Penalties: Number-Yards	0-0	7-36
PUNTS-YARDS	4-125	1-34
Average Yards Per Punt	31.2	34.0
Net Yards Per Punt	29.0	14.0
Inside 20	0	0
50+ Yards	1	0
Touchbacks	0	1
Fair catch	0	0
KICKOFFS-YARDS	3-97	6-355
Average Yards Per Kickoff	32.3	59.2
Net Yards Per Kickoff	28.7	40.8
Touchbacks	0	4
Punt returns: Number-Yards-TD	0-0-0	1-9-0
Average Per Return	0.0	9.0
Kickoff returns: Number-Yds-TD	2-30-0	3-11-0
Average Per Return	15.0	3.7
Interceptions: Number-Yds-TD	2-1-0	2-0-0
Fumble Returns: Number-Yds-TD	0-0-0	0-0-0
Miscellaneous Yards	0	0
Possession Time	18:03	29:57
1st Quarter	4:09	7:51
2nd Quarter	7:30	4:30
3rd Quarter	3:55	8:05
4th Quarter	2:29	9:31
Third-Down Conversions	3 of 12	7 of 9
Fourth-Down Conversions	2 of 4	0 of 0
Red-Zone Scores-Chances	2-2	4-5
Touchdowns	2-2	4-5
Field goals	0-2	0-5
Sacks By: Number-Yards	0-0	0-0
PAT Kicks	2-2	4-5
Field Goals	0-0	0-1

Individual Statistics (Final) Sheridan Broncs vs Natrona Co. Mustangs (Nov 13, 2010 at Laramie, Wyo.)

Sheridan Broncs

Rushing	No. Gain Loss Net TD Lg Avg	Rushing	No. Gain Loss Net TD Lg Avg
Welch, A.	7 35 2 33 0 9 4.7	Montgomery, C.	16 129 0 129 0 30 8.1
Will, Z.	6 29 0 29 0 11 4.8	Shellenberger, J	25 137 12 125 3 26 5.0
Durham, R.	1 0 0 0 0 0.0	Vollmar, C.	5 23 1 22 1 14 4.4
Zemski, D.	4 5 7 -2 0 3 -0.5	TEAM	2 0 0 0 0 0 0.0
Totals	18 69 9 60 0 11 3.3	Totals	48 289 13 276 4 30 5.8
Passing	C-A-I Yds TD Long Sack	Passing	C-A-I Yds TD Long Sack
Zemski, D.	19-36-2 203 1 40 0	Shellenberger,J	5-10-2 105 1 65 0
Welch, A.	1-1-0 11 1 11 0	Totals	5-10-2 105 1 65 0
Durham, R.	<u>0-1-0 0 0 0 0</u>		
Totals	20-38-2 214 2 40 0		
Receiving	No. Yards TD Long	Receiving	No. Yards TD Long
Will, Z.	9 76 0 23	Vinich, K.	2 22 0 12
Welch, A.	5 40 0 13	Montgomery, C.	1 65 1 65
Durham, R.	4 79 1 40	Barnes, B.	1 15 0 15
Ryan, R.	1 11 1 11	Vollmar, C.	1 3 0 3
Kraft, T.	1 8 0 8	Totals	5 105 1 65
Totals	20 214 2 40		
Punting	No. Yds Avg Long In20 TB	Punting	No. Yds Avg Long In20 TB
Zemski, D.	4 125 31.2 54 0 0	Shellenberger,J	1 34 34.0 34 0 1
Totals	4 125 31.2 54 0 0	Totals	1 34 34.0 34 0 1
	Punt Kickoff Intercept		Punt Kickoff Intercept
Returns	No Yds Lg No Yds Lg No Yds Lg	Returns	No Yds LgNo Yds LgNo Yds Lg
Durham, R.		Vollmar, C.	1 9 9 1 -1 0 0 0 0
Will, Z.	0 0 0 2 30 17 1 1 1	Barnes, B.	
Totals	0 0 0 2 30 17 2 1 1	Ducello, A.	0 0 0 2 12 12 0 0 0
		Dick, J.	
		Totals	1 9 9 3 11 12 2 0 0
Field goals	Qtr Time Dist Result	Field goals	Qtr Time Dist Result
i leiu guais		Beddes, B.	3rd 05:05 43 yards Missed
		Deddes, D.	
Kickoffs	<u>No. Yards Avg TB OB</u>	Kickoffs	<u>No. Yards Avg TB OB</u>
Slikker, D.	3 97 32.3 0 0	Beddes, B.	6 355 59.2 4 0
All-purpose	Run Rcv KR PR IR Total	All-purpose	Run Rcv KR PR IR Total
Will, Z.	29 76 30 0 1 136	Montgomery, C.	129 65 0 0 0 194
Durham, R.	0 79 0 0 0 79	Shellenberger,J	125 0 0 0 0 125
Welch, A.	33 40 0 0 0 73	Vollmar, C.	22 3 -1 9 0 33
Ryan, R.	0 11 0 0 0 11	Vinich, K.	0 22 0 0 0 22

FUMBLES: Sheridan Broncs-None. Natrona Co. Mustangs-None.

Natrona Co. Mustangs

Defensive Statistics (Final) Sheridan Broncs vs Natrona Co. Mustangs (Nov 13, 2010 at Laramie, Wyo.)

# Sheridan Broncs	Solo	Ast	Total S	Sacks-Yds	TFL-Yds	FF	FR-Yds	Int-Yds	BrUp	Blks	QBH
11 Welch, A.	7	1	7.5	-	1.0-1	-	-	-	-	-	-
52 Osborn, D.	4	4	6.0	-	-	-	-	-	-	-	-
55 Sessions, W.	3	6	6.0	-	-	-	-	-	-	-	-
20 Will, Z.	5	1	5.5	-	-	-	-	1-1	-	-	-
32 Ryan, R.	3	5	5.5	-	1.5-7	-	-	-	-	-	-
75 Giesey, L.	1	5	3.5	-	-	-	-	-	-	-	-
60 Hutchinson, K.	2	2	3.0	-	-	-	-	-	-	-	-
3 Birchby, A.	1	3	2.5	-	-	-	-	-	-	-	-
5 Durham, R.	2	0	2.0	-	-	-	-	1-0	-	-	-
69 Rosalez, C.	1	2	2.0	-	1.5-5	-	-	-	-	-	-
73 Rubio, K.	0	4	2.0	-	-	-	-	-	-	-	-
25 Kraft, T.	0	1	0.5	-	-	-	-	-	-	-	-
30 Wollen, S.	0	1	0.5	-	-	-	-	-	-	-	-
26 Slikker, D.	0	1	0.5	-	-	-	-	-	-	-	-
22 Carter, C.	0	1	0.5	-	-	-	-	-	-	-	-
12 Zemski, D.	0	1	0.5	-	-	-	-	-	-	-	-
Totals	29	38	48.0	0.0-0	4.0-13	0	0-0	2-1	0	0	0
" N I O NA I	<u> </u>		-		TEL 1/1				.	B 11	0.011
# Natrona Co. Mustan				Sacks-Yds	TFL-Yds	FF	FR-Yds	Int-Yds		Blks	QBH
80 Barnes, B.	7	1	7.5	-	TFL-Yds -	FF -	FR-Yds -	1-0	1	Blks -	QBH -
80 Barnes, B. 84 Vinich, K.	7 5	1 1	7.5 5.5	-	-	-	FR-Yds - -	1-0 -	1 2	Blks - -	<u>QBH</u> - -
80 Barnes, B. 84 Vinich, K. 25 Homer, J.	7 5 3	1 1 4	7.5 5.5 5.0	-	TFL-Yds - - -	FF - - -	FR-Yds - - -	1-0 - -	1 2 -	Biks - -	<u>QBH</u> - -
80 Barnes, B. 84 Vinich, K. 25 Homer, J. 27 Dick, J.	7 5 3 3	1 1 4 2	7.5 5.5 5.0 4.0			-	FR-Yds - - - -	1-0 -	1 2 - 2	Blks - - -	<u>QBH</u> - - -
80 Barnes, B. 84 Vinich, K. 25 Homer, J. 27 Dick, J. 24 Bisiar, K.	7 5 3 3 2	1 1 4 2 4	7.5 5.5 5.0 4.0 4.0	-	- - - 1.0-2	-	FR-Yds - - - - -	1-0 - -	1 2 -		<u>OBH</u> - - - -
80 Barnes, B. 84 Vinich, K. 25 Homer, J. 27 Dick, J. 24 Bisiar, K. 48 Webb, D.	7 5 3 3 2 1	1 1 4 2 4 4	7.5 5.5 5.0 4.0 4.0 3.0	- - - -			FR-Yds - - - - - -	1-0 - -	1 2 - 2	Blks - - - - - 1	OBH - - - - - -
 80 Barnes, B. 84 Vinich, K. 25 Homer, J. 27 Dick, J. 24 Bisiar, K. 48 Webb, D. 5 Vollmar, C. 	7 5 3 2 1 1	1 1 4 2 4 4 2	7.5 5.5 5.0 4.0 4.0 3.0 2.0		- - - 1.0-2	-	FR-Yds - - - - - - - -	1-0 - -	1 2 - 2		<u>OBH</u> - - - - - - -
 80 Barnes, B. 84 Vinich, K. 25 Homer, J. 27 Dick, J. 24 Bisiar, K. 48 Webb, D. 5 Vollmar, C. 79 Cimburek, C. 	7 5 3 2 1 1 1	1 4 2 4 4 2 1	7.5 5.5 5.0 4.0 4.0 3.0 2.0 1.5	- - - - - - - - -	- - - 1.0-2 1.0-7 - -		FR-Yds - - - - - - - - - - - -	1-0 - -	1 2 - 2		<u>OBH</u> - - - - - - - -
 80 Barnes, B. 84 Vinich, K. 25 Homer, J. 27 Dick, J. 24 Bisiar, K. 48 Webb, D. 5 Vollmar, C. 79 Cimburek, C. 21 Beddes, B. 	7 5 3 2 1 1 1 1	1 1 4 2 4 4 2 1 0	7.5 5.5 5.0 4.0 4.0 3.0 2.0 1.5 1.0	- - - -	- - - 1.0-2		FR-Yds - - - - - - - - - - - - -	1-0 - -	1 2 - 2		<u>OBH</u> - - - - - - - - -
 80 Barnes, B. 84 Vinich, K. 25 Homer, J. 27 Dick, J. 24 Bisiar, K. 48 Webb, D. 5 Vollmar, C. 79 Cimburek, C. 21 Beddes, B. 57 Britton, A. 	7 5 3 2 1 1 1 1 1 1	1 1 4 2 4 4 2 1 0 0	7.5 5.5 5.0 4.0 3.0 2.0 1.5 1.0 1.0	- - - - - - - - - - - - - - -	- - - 1.0-2 1.0-7 - -		FR-Yds - - - - - - - - - - - - - - -	1-0 - -	1 2 - 2		<u>ОВН</u> - - - - - - - - - - - - - - - - - - -
 80 Barnes, B. 84 Vinich, K. 25 Homer, J. 27 Dick, J. 24 Bisiar, K. 48 Webb, D. 5 Vollmar, C. 79 Cimburek, C. 21 Beddes, B. 57 Britton, A. 81 Laible, N. 	7 5 3 2 1 1 1 1 1 1 0	1 1 4 2 4 4 2 1 0 0 2	7.5 5.5 5.0 4.0 3.0 2.0 1.5 1.0 1.0 1.0	- - - - - - - - -	- - - 1.0-2 1.0-7 - -		FR-Yds - - - - - - - - - - - - - - - - - -	1-0 - -	1 2 - - - - - - - - -		OBH - - - - - - - - - - - - - - - - - - -
 80 Barnes, B. 84 Vinich, K. 25 Homer, J. 27 Dick, J. 24 Bisiar, K. 48 Webb, D. 5 Vollmar, C. 79 Cimburek, C. 21 Beddes, B. 57 Britton, A. 81 Laible, N. 93 Larson, J. 	7 5 3 2 1 1 1 1 1 0 0	1 4 2 4 4 2 1 0 0 2 2	$7.5 \\ 5.5 \\ 5.0 \\ 4.0 \\ 3.0 \\ 2.0 \\ 1.5 \\ 1.0 $	- - - - - - - - - - - - - - -	- - - 1.0-2 1.0-7 - -		FR-Yds - - - - - - - - - - - - -	1-0 - -	1 2 - 2		OBH - - - - - - - - - - - - - - - - - - -
 80 Barnes, B. 84 Vinich, K. 25 Homer, J. 27 Dick, J. 24 Bisiar, K. 48 Webb, D. 5 Vollmar, C. 79 Cimburek, C. 21 Beddes, B. 57 Britton, A. 81 Laible, N. 93 Larson, J. 33 Reese, D. 	7 5 3 2 1 1 1 1 1 0 0 0	1 4 2 4 4 2 1 0 0 2 2 1	7.5 5.5 5.0 4.0 3.0 2.0 1.5 1.0 1.0 1.0 1.0 0.5	- - - - - - - - - - - - - - -	- - - 1.0-2 1.0-7 - -		FR-Yds - - - - - - - - - - - - - - - - - - -	1-0 - -	1 2 - 2 - - - - - - 1 1		OBH - - - - - - - - - - - - - - - - - - -
 80 Barnes, B. 84 Vinich, K. 25 Homer, J. 27 Dick, J. 24 Bisiar, K. 48 Webb, D. 5 Vollmar, C. 79 Cimburek, C. 21 Beddes, B. 57 Britton, A. 81 Laible, N. 93 Larson, J. 33 Reese, D. 14 Montgomery, C. 	7 5 3 2 1 1 1 1 1 0 0 0 0 0	1 4 2 4 4 2 1 0 0 2 2 1 1	7.5 5.5 5.0 4.0 4.0 3.0 2.0 1.5 1.0 1.0 1.0 1.0 0.5 0.5	- - - - - - - - - - - - - - -	- - - 1.0-2 1.0-7 - -		FR-Yds - - - - - - - - - - - - -	1-0 - -	1 2 - - - - - - - - -		OBH
 80 Barnes, B. 84 Vinich, K. 25 Homer, J. 27 Dick, J. 24 Bisiar, K. 48 Webb, D. 5 Vollmar, C. 79 Cimburek, C. 21 Beddes, B. 57 Britton, A. 81 Laible, N. 93 Larson, J. 33 Reese, D. 14 Montgomery, C. 75 Rowley, L. 	7 5 3 2 1 1 1 1 1 0 0 0 0 0 0 0 0	1 4 2 4 4 2 1 0 0 2 2 1 1 1 1	7.5 5.5 5.0 4.0 4.0 3.0 2.0 1.5 1.0 1.0 1.0 1.0 0.5 0.5 0.5	- - - - - - - - - - - - - - -	- - - 1.0-2 1.0-7 - -		FR-Yds - - - - - - - - - - - - -	1-0 - -	1 2 - - - - - - 1 1 - 1 - 1		OBH - - - - - - - - - - - - - - - - - - -
 80 Barnes, B. 84 Vinich, K. 25 Homer, J. 27 Dick, J. 24 Bisiar, K. 48 Webb, D. 5 Vollmar, C. 79 Cimburek, C. 21 Beddes, B. 57 Britton, A. 81 Laible, N. 93 Larson, J. 33 Reese, D. 14 Montgomery, C. 	7 5 3 2 1 1 1 1 1 0 0 0 0 0	1 4 2 4 4 2 1 0 0 2 2 1 1	7.5 5.5 5.0 4.0 4.0 3.0 2.0 1.5 1.0 1.0 1.0 1.0 0.5 0.5	- - - - - - - - - - - - - - -	- - - 1.0-2 1.0-7 - -		FR-Yds	1-0 - -	1 2 - 2 - - - - - - 1 1		OBH - - - - - - - - - - - - - - - - - - -

Drive Chart (By Team) (Final) Sheridan Broncs vs Natrona Co. Mustangs (Nov 13, 2010 at Laramie, Wyo.)

			Drive S	tarted		Driv	e Ended	Consum	ned
Team	Qtr	Spot	Time	Obtained	Spot	Time	How lost	PI - Yds	TOP
SHERID	1st	S18	12:00	Kickoff	S33	10:06	Punt	4 - 15	1:54
SHERID		S20	06:03	Interception	S26	04:59	Interception	3 - 6	1:04
SHERID		S20	02:58	Kickoff	S28	01:57	Downs	4 - 8	1:01
SHERID		S20	00:10	Punt	S41	09:35	Punt	6 - 21	2:35
SHERID	2nd	S20	06:28	Kickoff	N00	01:23	*TOUCHDOWN	13 - 80	5:05 .
SHERID	3rd	S20	05:05	Missed FG	N00	02:16	*TOUCHDOWN	7 - 80	2:49.
SHERID		S20	01:55	Kickoff	S26	01:02	Punt	3 - 6	0:53
SHERID		S30	00:13	Interception	S38	11:41	Punt	3 - 8	0:32
SHERID	4th	S20	07:07	Kickoff	N49	05:53	Downs	7 - 31	1:14
SHERID		S17	01:43	Kickoff	S42	00:47	Interception	6 - 25	0:56

	1st	2nd	3rd	4th	1st	2nd	
Sheridan Broncs	Qtr	Qtr	Qtr	Qtr	Half	Half	Total
Time of possession	04:09	07:30	03:55	02:29	11:39	06:24	18:03
3rd down conversions	0-3	2-4	1-2	0-3	2-7	1-5	3-12
Average field position	S19	S20	S23	S18	S19	S21	S20
4th down conversions	0-1	1-1	0-0	1-2	1-2	1-2	2-4

			Drive Started		Drive Ended		Consumed		
Team	Qtr	Spot	Time	Obtained	Spot	Time	How lost	PI - Yds	TOP
NCHS	1st	N22	10:06	Punt	S32	06:03	Interception	10 - 46	4:03
NCHS		S37	04:59	Interception	S00	02:58	*TOUCHDOWN	5 - 37	2:01.
NCHS		S28	01:57	Downs	S34	00:10	Punt	3 - (6)	1:47
NCHS	2nd	N39	09:35	Punt	S00	06:28	*TOUCHDOWN	7 - 61	3:07.
NCHS		N08	01:23	Kickoff	N21	00:00	End of half	2 - 13	1:23
NCHS	3rd	N36	12:00	Kickoff	S26	05:05	Missed FG	12 - 38	6:55.
NCHS		N35	02:16	Kickoff	S00	01:55	*TOUCHDOWN	1 - 65	0:21
NCHS		N26	01:02	Punt	N31	00:13	Interception	2 - 5	0:49
NCHS	4th	S41	11:41	Punt	S00	07:07	*TOUCHDOWN	8 - 41	4:34 .
NCHS		N49	05:53	Downs	S00	01:43	*TOUCHDOWN	7 - 51	4:10.
NCHS		N23	00:47	Interception	N23	00:00	End of half	2 - 0	0:47

	1st	2nd	3rd	4th	1st	2nd	
Natrona Co. Mustang	Qtr	Qtr	Qtr	Qtr	Half	Half	Total
Time of possession	07:51	04:30	08:05	09:31	12:21	17:36	29:57
3rd down conversions	2-3	0-0	2-3	3-3	2-3	5-6	7-9
Average field position	S48	N23	N32	N43	N40	N38	N39
4th down conversions	0-0	0-0	0-0	0-0	0-0	0-0	0-0

Drive Chart (By Quarter) (Final) Sheridan Broncs vs Natrona Co. Mustangs (Nov 13, 2010 at Laramie, Wyo.)

			Drive Started			Drive Ended			Consumed		
Team	Qtr	Spot	Time	Obtained	Spot	Time	How lost	PI - Yds	TOP		
SHERID	1st	S18	12:00	Kickoff	S33	10:06	Punt	4 - 15	1:54		
NCHS		N22	10:06	Punt	S32	06:03	Interception	10 - 46	4:03		
SHERID		S20	06:03	Interception	S26	04:59	Interception	3 - 6	1:04		
NCHS		S37	04:59	Interception	S00	02:58	*TOUCHDOWN	5 - 37	2:01.		
SHERID		S20	02:58	Kickoff	S28	01:57	Downs	4 - 8	1:01		
NCHS		S28	01:57	Downs	S34	00:10	Punt	3 - (6)	1:47		
SHERID		S20	00:10	Punt	S41	09:35	Punt	6 - 21	2:35		
NCHS	2nd	N39	09:35	Punt	S00	06:28	*TOUCHDOWN	7 - 61	3:07.		
SHERID		S20	06:28	Kickoff	NOO	01:23	*TOUCHDOWN	13 - 80	5:05 .		
NCHS		N08	01:23	Kickoff	N21	00:00	End of half	2 - 13	1:23		
NCHS	3rd	N36	12:00	Kickoff	S26	05:05	Missed FG	12 - 38	6:55.		
SHERID		S20	05:05	Missed FG	N00	02:16	*TOUCHDOWN	7 - 80	2:49.		
NCHS		N35	02:16	Kickoff	S00	01:55	*TOUCHDOWN	1 - 65	0:21		
SHERID		S20	01:55	Kickoff	S26	01:02	Punt	3 - 6	0:53		
NCHS		N26	01:02	Punt	N31	00:13	Interception	2 - 5	0:49		
SHERID		S30	00:13	Interception	S38	11:41	Punt	3 - 8	0:32		
NCHS	4th	S41	11:41	Punt	S00	07:07	*TOUCHDOWN	8 - 41	4:34 .		
SHERID		S20	07:07	Kickoff	N49	05:53	Downs	7 - 31	1:14		
NCHS		N49	05:53	Downs	S00	01:43	*TOUCHDOWN	7 - 51	4:10.		
SHERID		S17	01:43	Kickoff	S42	00:47	Interception	6 - 25	0:56		
NCHS		N23	00:47	Interception	N23	00:00	End of half	2 - 0	0:47		

Play-by-Play Summary (1st quarter)

Sheridan Broncs vs Natrona Co. Mustangs (Nov 13, 2010 at Laramie, Wyo.)

1-10 Sheridan 40 Start of 1st quarter, clock 12:00. 1-10 Sheridan 40 NCHS ball on NCHS40. Beddes, B. kickoff 55 yards to the SHERIDAN5, Will, Z. return 13 yards to the SHERIDAN18 (Cimburek, C.). 1-10 Sheridan 18 Zemski, D. pass complete to Will, Z. for 11 yards to the SHERIDAN29, 1ST DOWN SHERIDAN P1 (Homer, J.). 1-10 Sheridan 29 Will, Z. rush for 4 yards to the SHERIDAN33 (Vollmar, C.; Bisiar, K.). Sheridan 33 Zemski, D. pass complete to Will, Z. for no gain to the SHERIDAN33 (Vinich, K.). 2-6 Sheridan 33 Zemski, D. pass incomplete to Durham, R.. 3-6 4-6 Sheridan 33 Zemski, D. punt 54 yards to the NCHS13, Vollmar, C. return 9 yards to the NCHS22, out-of-bounds (Ryan, R.). 4 plays, 15 yards, 1:54 NATRONA CO. MUSTANGS drive start at 10:06. 1-10 Nchs 22 Shellenberger, J rush for 1 yard to the NCHS23 (Rosalez, C.; Rubio, K.). 2-9 Nchs 23 Montgomery, C. rush for 13 yards to the NCHS36, 1ST DOWN NCHS (Welch, A.). R1 1-10 Nchs 36 Montgomery, C. rush for 5 yards to the NCHS41 (Osborn, D.). 2-5 Nchs 41 Montgomery, C. rush for 4 yards to the NCHS45 (Hutchinson, K.; Rubio, K.). Nchs 45 3-1 Shellenberger, J rush for 2 yards to the NCHS47, 1ST DOWN NCHS (Sessions, W.). R2 1-10 Nchs 47 Shellenberger, J pass complete to Vinich, K. for 12 yards to the SHERIDAN41, 1ST DOWN NCHS P3 (Durham, R.). 1-10 Sheridan 41 Shellenberger, J pass incomplete to Vinich, K... 2-10 Sheridan 41 Montgomery, C. rush for 10 yards to the SHERIDAN31, 1ST DOWN NCHS (Birchby, A.; Osborn, R4 D.). 1-10 Sheridan 31 Shellenberger, J rush for 4 yards to the SHERIDAN27. Sheridan 27 PENALTY NCHS illegal motion 5 yards to the SHERIDAN32. 2-6 2-11 Sheridan 32 Shellenberger, J pass intercepted by Durham, R. at the SHERIDANO, Durham, R. return 0 yards to the SHERIDANO, touchback. 10 plays, 46 yards, 4:03 SHERIDAN BRONCS drive start at 06:03. 1-10 Sheridan 20 Durham, R. rush for no gain to the SHERIDAN20 (Barnes, B.). 2-10 Sheridan 20 Zemski, D. pass complete to Will, Z. for 6 yards to the SHERIDAN26 (Homer, J.). Sheridan 26 Zemski, D. pass intercepted by Barnes, B. at the SHERIDAN37, Barnes, B. return 0 yards to 3-4 the SHERIDAN37. 3 plays, 6 yards, 1:04 NATRONA CO. MUSTANGS drive start at 04:59. 1-10 Sheridan 37 Shellenberger, J pass incomplete to Vinich, K... 2-10 Sheridan 37 Montgomery, C. rush for 30 yards to the SHERIDAN7, 1ST DOWN NCHS (Welch, A.; Ryan, R.). R5 1-G Sheridan 07 Shellenberger, J rush for 2 yards to the SHERIDAN5 (Osborn, D.; Giesey, L.). 2-G Sheridan 05 Montgomery, C. rush for 2 yards to the SHERIDAN3 (Sessions, W.; Rubio, K.) Sheridan 03 Shellenberger, J rush for 3 yards to the SHERIDANO, TOUCHDOWN, clock 02:58. 3-G 1-G Sheridan 03 Beddes, B. kick attempt good. Natrona Co. Mustangs 7, Sheridan Broncs 0 5 plays, 37 yards, 2:01 Beddes, B. kickoff 60 yards to the SHERIDANO, touchback. SHERIDAN BRONCS drive start at 02:58. 1-10 Sheridan 20 Zemski, D. pass incomplete to Will, Z.. 2-10 Sheridan 20 Zemski, D. pass incomplete to Will, Z. (Dick, J.). 3-10 Sheridan 20 Zemski, D. pass complete to Welch, A. for 8 yards to the SHERIDAN28 (Bisiar, K.; Homer, J.). 4-2 Sheridan 28 Zemski, D. pass incomplete to Welch, A. (Larson, J.). 4 plays, 8 yards, 1:01 NATRONA CO. MUSTANGS drive start at 01:57. 1-10 Sheridan 28 Montgomery, C. rush for 5 yards to the SHERIDAN23 (Will, Z.). 2-5 Sheridan 23 PENALTY NCHS holding 10 yards to the SHERIDAN33. 2-15 Sheridan 33 Shellenberger, J rush for loss of 1 yard to the SHERIDAN34 (Rosalez, C.). 3-16 Sheridan 34 Timeout Natrona Co. Mustangs, clock 00:25. 3-16 Sheridan 34 Shellenberger, J pass incomplete to Dick, J... 4-16 Sheridan 34 Shellenberger, J punt 34 yards to the SHERIDANO, touchback. 3 plays, minus 6 yards, 1:47 SHERIDAN BRONCS drive start at 00:10. 1-10 Sheridan 20 Welch, A. rush for 4 yards to the SHERIDAN24 (Barnes, B.) END OF 1st QUARTER: Natrona Co. Mustangs 7, Sheridan Broncs 0 Time 1st Downs Conversions R 4th Rushing Penalties Quarter Summary Score Poss Ρ х т 3rd Passing

Sheridan Broncs

Natrona Co. Mustan

04:09

07:51

0

7

0 1

4 1 0

0 1

5

0-3

2-3

0-1

0-0

3-8

13-80

4-9-1-25

1-5-1-12

0-0

2 - 15

Quickie Statistics (1st quarter) Sheridan Broncs vs Natrona Co. Mustangs (Nov 13, 2010 at Laramie, Wyo.)

	SHERIDAN	NCHS
Score	0	7
FIRST DOWNS	1	5
RUSHES-YARDS (NET)	3-8	13-80
PASSING YDS (NET)	25	12
Passes Att-Comp-Int	9-4-1	5-1-1
TOTAL OFFENSE PLAYS-YARDS	12-33	18-92
Fumble Returns-Yards	0-0	0-0
Punt Returns-Yards	0-0	1-9
Kickoff Returns-Yards	1-13	0-0
Interception Returns-Yards	1-0	1-0
Punts (Number-Avg)	1-54.0	1-34.0
Fumbles-Lost	0-0	0-0
Penalties-Yards	0-0	2-15
Possession Time	04:09	07:51
Third-Down Conversions	0 of 3	2 of 3
Fourth-Down Conversions	0 of 1	0 of 0

Natrona Co. Mustangs

Sheridan Broncs

enerraan Bren		nut ona oor mastange			
Rushing Will, Z. Welch, A. Durham, R.	No. Gain Loss Net TD Lg Avg 1 4 0 4 0 4 4.0 1 4 0 4 0 4 4.0 1 4 0 0 0 0 0 0.0 1 0 0 0 0 0 0.0 0.0	Rushing Montgomery, C. Shellenberger,J	No. Gain Loss Net TD 7 69 0 69 0 6 12 1 11 1		
Passing Zemski, D.	C-A-I Yds TD Long Sack 4-9-1 25 0 11 0	Passing Shellenberger,J	C-A-I Yds TD Lo 1-5-1 12 0	ong Sack 12 0	
Receiving Will, Z. Welch, A.	No. YardsTDLong3170111808	Receiving Vinich, K.	No. Yards TD Long 1 12 0 12		
Punting Zemski, D.	No. Yds Avg Long In20 TB 1 54 54.0 54 0 0	Punting Shellenberger,J	No. Yds Avg Long 1 34 34.0 34	In20 TB 0 1	
Punt Returns	No. Yards TD Long	Punt Returns Vollmar, C.	No. Yards TD Long 1 9 0 9	1 9	
Kick Returns Will, Z.	No. Yards TD Long 1 13 0 13	Kick Returns	No. Yards TD Long	1	
Tackles	UA-A Total Sacks TFL	Tackles	UA-A Total Sacks	TFL	
Tackles Osborn, D.	UA-A Total Sacks TFL 1-2 2.0 0.0 0.0	Tackles Homer, J.	UA-A Total Sacks 2-1 2.5 0.0	TFL 0.0	
Osborn, D.	1-2 2.0 0.0 0.0	Homer, J. Barnes, B. Vinich, K.	2-1 2.5 0.0	0.0	
Osborn, D. Welch, A.	1-22.00.00.01-11.50.00.0	Homer, J. Barnes, B.	2-12.50.02-02.00.0	0.0 0.0	
Osborn, D. Welch, A. Rosalez, C.	1-22.00.00.01-11.50.00.01-11.50.01.0	Homer, J. Barnes, B. Vinich, K. Cimburek, C.	2-12.50.02-02.00.01-01.00.01-01.00.0	0.0 0.0 0.0	

Play-by-Play Summary (2nd quarter) Sheridan Broncs vs Natrona Co. Mustangs (Nov 13, 2010 at Laramie, Wyo.)

	Start of 2nd quarter, clock 12:00.	50
	Welch, A. rush for 6 yards to the SHERIDAN30, 1ST DOWN SHERIDAN (Bisiar, K.; Webb, D.). Welch, A. rush for 9 yards to the SHERIDAN39 (Homer, J.; Webb, D.).	R2
	PENALTY NCHS Encroachment 6 yards to the SHERIDAN45, 1ST DOWN SHERIDAN.	Х3
	Will, Z. rush for 3 yards to the SHERIDAN48 (Beddes, B.).	73
	Zemski, D. rush for loss of 7 yards to the SHERIDAN41 (Webb, D.).	
	Zemski, D. pass incomplete to Ryan, R. (Vinich, K.).	
	Zemski, D. punt 20 yards to the NCHS39, out-of-bounds.	
	6 plays, 21 yards, 2:35	
NATRONA CO. MUST	TANGS drive start at 09:35.	
1-10 Nchs 39	Shellenberger, J rush for loss of 2 yards to the NCHS37 (Ryan, R.).	
2-12 Nchs 37	5 5	R6
	146 Montgomery, C. rush for 5 yards to the SHERIDAN41 (Ryan, R.; Giesey, L.).	
	1 41 Montgomery, C. rush for 8 yards to the SHERIDAN33, 1ST DOWN NCHS (Will, Z.).	R7
	3 Montgomery, C. rush for 9 yards to the SHERIDAN24 (Kraft, T.; Giesey, L.).	
	24 Shellenberger, J rush for 22 yards to the SHERIDAN2, 1ST DOWN NCHS (Giesey, L.).	R8
	02 Shellenberger, J rush for 2 yards to the SHERIDANO, TOUCHDOWN, clock 06:28.	
1-G Sheridar	03 Beddes, B. kick attempt good.	
	Natrona Co. Mustangs 14, Sheridan Broncs 0 7 plays, 61 yards, 3:07	
	Beddes, B. kickoff 60 yards to the SHERIDANO, touchback.	
SHERIDAN BRONGS	drive start at 06:28.	
	Will, Z. rush for 11 yards to the SHERIDAN31, 1ST DOWN SHERIDAN (Montgomery, C.; Dick, J.).	R4
	Will, Z. rush for 9 yards to the SHERIDAN40 (Bisiar, K.; Webb, D.).	
	Zemski, D. pass incomplete to Durham, R.	
	Zemski, D. rush for 3 yards to the SHERIDAN43, 1ST DOWN SHERIDAN (Laible, N.; Larson, J.).	R5
	Welch, A. rush for 8 yards to the NCHS49 (Dick, J.).	
2-2 Nchs 49	Zemski, D. rush for no gain to the NCHS49 (Britton, A.).	
3-2 Nchs 49	Will, Z. rush for no gain to the NCHS49 (Vinich, K.).	
4-2 Nchs 49	Timeout Sheridan Broncs, clock 03:22.	
4-2 Nchs 49	Zemski, D. pass complete to Will, Z. for 15 yards to the NCHS34, 1ST DOWN SHERIDAN	P6
	(Vinich, K.).	
1-10 Nchs 34	Zemski, D. pass incomplete to Durham, R	
2-10 Nchs 34	Zemski, D. pass complete to Will, Z. for 23 yards to the NCHS11, 1ST DOWN SHERIDAN,	P7
	out-of-bounds (Barnes, B.).	
1-10 Nchs 11	Zemski, D. pass complete to Will, Z. for 2 yards to the NCHS9 (Vollmar, C.).	
2-8 Nchs 09	Welch, A. rush for loss of 2 yards to the NCHS11 (Bisiar, K.).	
3-10 Nchs 11	Welch, A. pass complete to Ryan, R. for 11 yards to the NCHSO, 1ST DOWN SHERIDAN,	P8
	TOUCHDOWN, clock 01:23.	
1-G Nchs 03	Slikker, D. kick attempt good.	
	Natrona Co. Mustangs 14, Sheridan Broncs 7 13 plays, 80 yards, 5:05	
	Slikker, D. kickoff 51 yards to the NCHS9, Vollmar, C. return -1 yards to the NCHS8,	
	PENALTY NCHS holding 0 yards to the NCHS8, 1st and 10, NCHS ball on NCHS8.	
NATRONA CO. MUST	FANGS drive start at 01:23.	
1-10 Nchs 08		
2-9 Nchs 09	Montgomery, C. rush for 12 yards to the NCHS21, 1ST DOWN NCHS (Welch, A.).	R9
	End of half, clock 00:00.	
	2 plays, 13 yards, 1:23	
	END OF 2nd QUARTER: Natrona Co. Mustangs 14, Sheridan Broncs 7	
	Time Art Deven	
Quarter Sum	Time 1st Downs Conversions mary Score Poss R P X T 3rd 4th Rushing Passing Penalties	
<u>Quarter Sum</u>	$\frac{1}{2} \frac{1}{2} \frac{1}$	-

2-4 1-1

11-40

9-74

4-7-0-51

0-0-0-0

0-0

2-6

 Sheridan Broncs
 7
 07:30
 3
 1
 7

Natrona Co. Mustan 7 04:30 4 0 0 4 0-0 0-0

Quickie Statistics (Halftime) Sheridan Broncs vs Natrona Co. Mustangs (Nov 13, 2010 at Laramie, Wyo.)

	SHERIDAN	NCHS
Score	7	14
FIRST DOWNS	8	9
RUSHES-YARDS (NET)	14-48	22-154
PASSING YDS (NET)	76	12
Passes Att-Comp-Int	16-8-1	5-1-1
TOTAL OFFENSE PLAYS-YARDS	30-124	27-166
Fumble Returns-Yards	0-0	0-0
Punt Returns-Yards	0-0	1-9
Kickoff Returns-Yards	1-13	11
Interception Returns-Yards	1-0	1-0
Punts (Number-Avg)	2-37.0	1-34.0
Fumbles-Lost	0-0	0-0
Penalties-Yards	0-0	4-21
Possession Time	11:39	12:21
Third-Down Conversions	2 of 7	2 of 3
Fourth-Down Conversions	1 of 2	0 of 0

Natrona Co. Mustangs

Sheridan Broncs

Rushing Will, Z. Welch, A. Durham, R. Zemski, D.	No. Gain Loss Net TD Lg Avg 5 27 0 27 0 11 5.4 5 27 2 25 0 9 5.0 1 0 0 0 0 0.0 0.0 3 3 7 -4 0 3 -1.3	Rushing Montgomery, C. Shellenberger,J	No. Gain Loss Net TD 12 120 0 120 0 10 37 3 34 2	30 10.0
Passing	C-A-I Yds TD Long Sack	Passing	C-A-I Yds TD Lo	ng Sack
Zemski, D.	7-15-1 65 0 23 0	Shellenberger, J	1-5-1 12 0	12 0
Welch, A.	1-1-0 11 1 11 0			
Receiving Will, Z. Ryan, R. Welch, A.	No. YardsTDLong657023111111808	Receiving Vinich, K.	No. Yards TD Long 1 12 0 12	4
Punting	No. Yds Avg Long In20 TB	Punting	No. Yds Avg Long	In20 TB
Zemski, D.	2 74 37.0 54 0 0	Shellenberger, J	1 34 34.0 34	0 1
Punt Returns	No. Yards TD Long	Punt Returns Vollmar, C.	No. Yards TD Long 1 9 0 9	<u>1</u>)
Kick Returns	No. Yards TD Long	Kick Returns	No. Yards TD Long	1
Will, Z.	1 13 0 13	Vollmar, C.	1 -1 0 0	
Tackles	UA-A Total Sacks TFL	Tackles	UA-A Total Sacks	TFL
Welch, A.	3-1 3.5 0.0 0.0	Barnes, B.	3-0 3.0 0.0	0.0
Will, Z.	3-0 3.0 0.0 0.0	Vinich, K.	3-0 3.0 0.0	0.0
Ryan, R.	2-2 3.0 0.0 1.0	Homer, J.	2-2 3.0 0.0	0.0
Giesey, L.	1-3 2.5 0.0 0.0	Bisiar, K.	1-4 3.0 0.0	1.0
<u>Qtr Time</u>	Scoring Play			V-H
1st 02:58	NCHS - Shellenberger, J 3 yd run (Bedd			0 - 7
2nd 06:28	NCHS - Shellenberger, J 2 yd run (Bedd			0 - 14
01:23	SHERIDAN - Ryan, R. 11 yd pass from V	Welch, A. (Slikker, D.	kick), 13-80 5:05	7 - 14

Play-by-Play Summary (3rd quarter)

Sheridan Broncs vs Natrona Co. Mustangs (Nov 13, 2010 at Laramie, Wyo.)

		.,
	Start of 2rd quarter, alogy 12,00, SUEDIDAN ball on NOUSAE	
1-10 Nchs 45 PE	Start of 3rd quarter, clock 12:00, SHERIDAN ball on NCHS45. ENALTY NCHS unsportsmanlike conduct 0 yards to the NCHS45.	
	likker, D. kickoff 9 yards to the NCHS36, Ducello, A. return 0 yards to the NCHS36	
	Carter, C.; Slikker, D.).	
	NGS drive start at 12:00.	
1-10 Nchs 36	PENALTY NCHS holding 10 yards to the NCHS26.	
1-20 Nchs 26	Shellenberger, J rush for 1 yard to the NCHS27 (Sessions, W.).	
2-19 Nchs 27	Shellenberger, J rush for 12 yards to the NCHS39 (Osborn, D.; Sessions, W.).	
3-7 Nchs 39	Shellenberger, J pass complete to Barnes, B. for 15 yards to the SHERIDAN46, 1ST DOWN NCHS	P10
	(Will, Z.).	
	16 Montgomery, C. rush for 2 yards to the SHERIDAN44 (Sessions, W.).	
2-8 Sheridan 4	4 Shellenberger, J pass complete to Vinich, K. for 10 yards to the SHERIDAN34, 1ST DOWN NCHS	P11
	(Durham, R.).	
	Montgomery, C. rush for 4 yards to the SHERIDAN30 (Zemski, D.; Hutchinson, K.).	
	30 Vollmar, C. rush for 2 yards to the SHERIDAN28 (Birchby, A.).	D10
	28 Shellenberger, J rush for 7 yards to the SHERIDAN21, 1ST DOWN NCHS (Ryan, R.; Sessions, W.).	R12
	21 Montgomery, C. rush for 1 yard to the SHERIDAN20 (Osborn, D.). 20 Shellenberger,J pass complete to Vollmar, C. for 3 yards to the SHERIDAN17 (Welch, A.).	
	7 Shellenberger, J rush for loss of 9 yards to the SHERIDAN26 (Ryan, R.; Rosalez, C.).	
	26 Beddes, B. field goal attempt from 43 MISSED - hit crossbar, spot at SHERIDAN20, clock	
	05:05.	
	12 plays, 38 yards, 6:55	
SHERIDAN BRONCS d		
1-10 Sheridan 20 Ze	emski, D. rush for 2 yards to the SHERIDAN22 (Laible, N.;Homer, J.).	
2-8 Sheridan 22 Ze	emski, D. pass complete to Durham, R. for 40 yards to the NCHS38, 1ST DOWN SHERIDAN	P9
(E	Barnes, B.).	
	emski, D. pass incomplete to Durham, R. (Dick, J.).	
	emski, D. pass complete to Kraft, T. for 8 yards to the NCHS30 (Vollmar, C.; Barnes, B.).	
	emski, D. pass complete to Welch, A. for 13 yards to the NCHS17, 1ST DOWN SHERIDAN	P10
	Dick, J.; Vinich, K.).	
	emski, D. pass complete to Welch, A. for 1 yard to the NCHS16 (Barnes, B.).	D11
	emski, D. pass complete to Durham, R. for 16 yards to the NCHS0, 1ST DOWN SHERIDAN,	P11
	OUCHDOWN, clock 02:16. likker, D. kick attempt good.	
1-G Nchs 03 SI	Natrona Co. Mustangs 14, Sheridan Broncs 14	
	7 plays, 80 yards, 2:49	
SI	likker, D. kickoff 37 yards to the NCHS23, Ducello, A. return 12 yards to the NCHS35	
(V	Nollen, S.; Ryan, R.).	
NATRONA CO. MUSTA	NGS drive start at 02:16.	
1-10 Nchs 35	Shellenberger, J pass complete to Montgomery, C. for 65 yards to the SHERIDANO, 1ST DOWN	P13
	NCHS, TOUCHDOWN, clock 01:55.	
1-G Sheridan 0	03 Beddes, B. kick attempt good.	
	Natrona Co. Mustangs 21, Sheridan Broncs 14	
	1 play, 65 yards, 0:21 Reddee, R. kiekoff 60 words to the SUERIDANO, touchheak	
SHERIDAN BRONCS d	Beddes, B. kickoff 60 yards to the SHERIDANO, touchback.	
	emski, D. pass complete to Will, Z. for 4 yards to the SHERIDAN24 (Vinich, K.).	
	/ill, Z. rush for 2 yards to the SHERIDAN26 (Larson, J.; Webb, D.).	
	emski, D. pass incomplete to Durham, R. (Montgomery, C.).	
	emski, D. punt 48 yards to the NCHS26, downed.	
	3 plays, 6 yards, 0:53	
NATRONA CO. MUSTA	NGS drive start at 01:02.	
1-10 Nchs 26	Shellenberger, J rush for 5 yards to the NCHS31 (Osborn, D.; Birchby, A.).	
2-5 Nchs 31	Shellenberger, J pass intercepted by Will, Z. at the SHERIDAN29, Will, Z. return 1 yards	
	to the SHERIDAN30.	
	2 plays, 5 yards, 0:49	
SHERIDAN BRONCS d	emski, D. pass incomplete to Kraft, T	
2-10 Sheridan 30 M	/elch, A. rush for 7 yards to the SHERIDAN37 (Vinich, K.).	
	END OF 3rd QUARTER: Natrona Co. Mustangs 21, Sheridan Broncs 14	
-	Time 1st Downs Conversions	
Quarter Summa	ary Score Poss R P X T 3rd 4th Rushing Passing Penalties	

3-11

9-25

6-9-0-82

4-5-1-93

0-0

2-10

 Sheridan Broncs
 7
 03:55
 0
 3
 0
 3
 1-2
 0-0

 Natrona Co. Mustan
 7
 08:05
 1
 3
 0
 4
 2-3
 0-0

Quickie Statistics (3rd quarter) Sheridan Broncs vs Natrona Co. Mustangs (Nov 13, 2010 at Laramie, Wyo.)

	SHERIDAN	NCHS
Score	14	21
FIRST DOWNS	11	13
RUSHES-YARDS (NET)	17-59	31-179
PASSING YDS (NET)	158	105
Passes Att-Comp-Int	25-14-1	10-5-2
TOTAL OFFENSE PLAYS-YARDS	42-217	41-284
Fumble Returns-Yards	0-0	0-0
Punt Returns-Yards	0-0	1-9
Kickoff Returns-Yards	1-13	3-11
Interception Returns-Yards	2-1	1-0
Punts (Number-Avg)	3-40.7	1-34.0
Fumbles-Lost	0-0	0-0
Penalties-Yards	0-0	6-31
Possession Time	15:34	20:26
Third-Down Conversions	3 of 9	4 of 6
Fourth-Down Conversions	1 of 2	0 of 0

Natrona Co. Mustangs

Sheridan Broncs

Rushing	No. Gain Loss Net TD Lg Avg	Rushing No		ss Net TD	Lg Avg
Welch, A.	6 34 2 32 0 9 5.3	Montgomery, C. 1		0 127 0	
Will, Z.	6 29 0 29 0 11 4.8	Shellenberger, J 1		12 50 2	
Durham, R.	1 0 0 0 0 0 0.0		1 2	0 2 0	2 2.0
Zemski, D.	4 5 7 -2 0 3 -0.5	Volimar, C.	1 2	0 2 0	2 2.0
Zemski, D.	4 3 7 2 0 3 0.3				
Passing	C-A-I Yds TD Long Sack	Passing	C-A-I	Yds TD Lo	ong Sack
Zemski, D.	13-24-1 147 1 40 0		5-10-2	105 1	65 0
Welch, A.	1-1-0 11 1 11 0	3			
Receiving	No. Yards TD Long		o. Yards		
Will, Z.	7 61 0 23	Vinich, K.	2 22		
Welch, A.	3 22 0 13	Montgomery, C.	1 65		
Durham, R.	2 56 1 40	Barnes, B.	1 15		
Ryan, R.	1 11 1 11	Vollmar, C.	1 3	0	3
Describer			Mala	A	
Punting	No. Yds Avg Long In20 TB 3 122 40.7 54 0 0	Punting No		Avg Long 34.0 34	<u>In20 TB</u> 0 1
Zemski, D.	3 122 40.7 54 0 0	Shellenberger,J	1 34	34.0 34	0 1
Punt Returns	No. Yards TD Long	Punt Returns N	o. Yards	TD Long	a
		Vollmar, C.	1 9		9
Kick Returns	No. Yards TD Long		o. Yards	TD Long	
Will, Z.	1 13 0 13	Ducello, A.	2 12	0 1:	
		Vollmar, C.	1 -1	0 (C
Tackles	UA-A Total Sacks TFL	Tackles U/	A-A Tota	I Sacks	TFL
Welch, A.	4-1 4.5 0.0 0.0		-1 5.5		0.0
Sessions, W.	3-3 4.5 0.0 0.0		-1 5.5		0.0
Ryan, R.	2-5 4.5 0.0 1.5	Homer, J. 2	-3 3.5	5 0.0	0.0
Will, Ż.	4-0 4.0 0.0 0.0	Bisiar, K. 1	-4 3.0	0.0	1.0
					V-H
<u>Qtr</u> Time	Scoring Play				
1st 02:58	NCHS - Shellenberger, J 3 yd run (Bedd				0 - 7
1st02:582nd06:28	NCHS - Shellenberger,J 3 yd run (Bedd NCHS - Shellenberger,J 2 yd run (Bedd	es, B. kick), 7-61 3:07			0 - 7 0 - 14
1st02:582nd06:2801:23	NCHS - Shellenberger,J 3 yd run (Bedd NCHS - Shellenberger,J 2 yd run (Bedd SHERIDAN - Ryan, R. 11 yd pass from V	es, B. kick), 7-61 3:07 Welch, A. (Slikker, D. kic	k), 13-80	5:05	0 - 7 0 - 14 7 - 14
1st02:582nd06:28	NCHS - Shellenberger,J 3 yd run (Bedd NCHS - Shellenberger,J 2 yd run (Bedd	es, B. kick), 7-61 3:07 Welch, A. (Slikker, D. kic Slikker, D. kick), 7-80 2:49	k), 13-80	5:05	0 - 7 0 - 14

Play-by-Play Summary (4th quarter) Sheridan Broncs vs Natrona Co. Mustangs (Nov 13, 2010 at Laramie, Wyo.)

 3-3 Sheridan 37 Start of 4th quarter, clock 12:00. 3-3 Sheridan 37 Zemski, D. pass complete to Will, Z. for 1 yard to the SHERIDAN38 (Dick, J.). 4-2 Sheridan 38 Zemski, D. punt 3 yards to the SHERIDAN41, downed (blocked by Webb, D.). 	
3 plays, 8 yards, 0:32	
 NATRONA CO. MUSTANGS drive start at 11:41. 1-10 Sheridan 41 Montgomery, C. rush for 2 yards to the SHERIDAN39 (Hutchinson, K.). 2-8 Sheridan 39 Shellenberger, J rush for 26 yards to the SHERIDAN13, 1ST DOWN NCHS (Ryan, R.). 1-10 Sheridan 13 Vollmar, C. rush for 6 yards to the SHERIDAN7 (Welch, A.). 	R14
 2-4 Sheridan 07 Shellenberger, J rush for 3 yards to the SHERIDAN4 (Will, Z.; Giesey, L.). 3-1 Sheridan 04 Shellenberger, J rush for 3 yards to the SHERIDAN1, 1ST DOWN NCHS (Sessions, W.; Giesey, L.). 	R15
 1-G Sheridan 01 Vollmar, C. rush for loss of 1 yard to the SHERIDAN2 (Welch, A.). 2-G Sheridan 02 Shellenberger,J rush for 1 yard to the SHERIDAN1 (Sessions, W.; Rubio, K.). 3-G Sheridan 01 Timeout Natrona Co. Mustangs, clock 07:11. 3-G Sheridan 01 Shellenberger,J rush for 1 yard to the SHERIDAN0, TOUCHDOWN, clock 07:07. 1-G Sheridan 03 Beddes, B. kick attempt failed. 	
Natrona Co. Mustangs 27, Sheridan Broncs 14	
<i>8 plays, 41 yards, 4:34</i>	
Beddes, B. kickoff 60 yards to the SHERIDANO, touchback. SHERIDAN BRONCS drive start at 07:07.	
1-10 Sheridan 20 Zemski, D. pass incomplete to Durham, R.	
2-10 Sheridan 20 Zemski, D. pass complete to Durham, R. for 12 yards to the SHERIDAN32, 1ST DOWN SHERIDAN,	P12
out-of-bounds (Barnes, B.).	D1 2
1-10 Sheridan 32 Zemski, D. pass complete to Welch, A. for 11 yards to the SHERIDAN43, 1ST DOWN SHERIDAN, out-of-bounds (Dick, J.).	P13
1-10 Sheridan 43 Zemski, D. pass complete to Welch, A. for 7 yards to the 50 yardline, out-of-bounds (Bisiar, K.).	
2-3 Sheridan 50 Welch, A. rush for 1 yard to the NCHS49 (Cimburek, C.; Homer, J.).	
3-2 Nchs 49 Zemski, D. pass incomplete to Kraft, T	
4-2 Nchs 49 Zemski, D. pass incomplete to Durham, R. (Barnes, B.). 7 plays, 31 yards, 1:14	
NATRONA CO. MUSTANGS drive start at 05:53.	
1-10 Nchs 49 Shellenberger, J rush for 6 yards to the SHERIDAN45 (Birchby, A.; Sessions, W.).	
2-4 Sheridan 45 Shellenberger, J rush for 2 yards to the SHERIDAN43 (Osborn, D.).	54.4
 3-2 Sheridan 43 Shellenberger, J rush for 8 yards to the SHERIDAN35, 1ST DOWN NCHS (Welch, A.). 1-10 Sheridan 35 Shellenberger, J rush for 20 yards to the SHERIDAN15, 1ST DOWN NCHS (Osborn, D.). 	R16 R17
1-10 Sheridan 15 Shellenberger, J rush for 5 yards to the SHERIDAN10 (Hutchinson, K.).	1117
2-5 Sheridan 10 PENALTY NCHS false start 5 yards to the SHERIDAN15.	
2-10 Sheridan 15 Timeout Sheridan Broncs, clock 02:20.	
2-10 Sheridan 15 Vollmar, C. rush for 14 yards to the SHERIDAN1, 1ST DOWN NCHS (Will, Z.).	R18
 1-G Sheridan 01 Vollmar, C. rush for 1 yard to the SHERIDANO, TOUCHDOWN, clock 01:43. 1-G Sheridan 03 Beddes, B. kick attempt good. 	
Natrona Co. Mustangs 34, Sheridan Broncs 14	
7 plays, 51 yards, 4:10	
Beddes, B. kickoff 60 yards to the SHERIDANO, Will, Z. return 17 yards to the SHERIDAN17	
(Reese, D.;Rowley, L.). SHERIDAN BRONCS drive start at 01:43.	
1-10 Sheridan 17 Durham, R. pass incomplete to Welch, A. (Shellenberger, J).	
2-10 Sheridan 17 Zemski, D. pass incomplete to Will, Z.	
3-10 Sheridan 17 Zemski, D. pass incomplete to Ryan, R. (Vinich, K.).	
4-10 Sheridan 17 Zemski, D. pass complete to Will, Z. for 14 yards to the SHERIDAN31, 1ST DOWN SHERIDAN (Homer, J.).	P14
1-10 Sheridan 31 Zemski, D. pass complete to Durham, R. for 11 yards to the SHERIDAN42, 1ST DOWN SHERIDAN, out-of-bounds (Barnes, B.).	P15
1-10 Sheridan 42 Zemski, D. pass intercepted by Dick, J. at the NCHS23, Dick, J. return 0 yards to the	
NCHS23.	
6 plays, 25 yards, 0:56 NATRONA CO. MUSTANGS drive start at 00:47.	
1-10 Nchs 23 TEAM rush for no gain to the NCHS23.	
2-10 Nchs 23 TEAM rush for no gain to the NCHS23.	
End of game, clock 00:00.	
2 plays, 0 yards, 0:47	
FINAL SCORE: Natrona Co. Mustangs 34, Sheridan Broncs 14	
Time 1st Downs Conversions	
Quarter Summary Score Poss R P X T 3rd 4th Rushing Passing Penalties	

0-3

3-3

1-2

0-0

1-1

17-97

6-13-1-56

0-0-0-0

0-0

1-5

0 02:29 0 4 0 4 13 09:31 5 0 0 5

13 09:31

Sheridan Broncs

Natrona Co. Mustan

Quickie Statistics (4th quarter) Sheridan Broncs vs Natrona Co. Mustangs (Nov 13, 2010 at Laramie, Wyo.)

	SHERIDAN	NCHS
Score	14	34
FIRST DOWNS	15	18
RUSHES-YARDS (NET)	18-60	48-276
PASSING YDS (NET)	214	105
Passes Att-Comp-Int	38-20-2	10-5-2
TOTAL OFFENSE PLAYS-YARDS	56-274	58-381
Fumble Returns-Yards	0-0	0-0
Punt Returns-Yards	0-0	1-9
Kickoff Returns-Yards	2-30	3-11
Interception Returns-Yards	2-1	2-0
Punts (Number-Avg)	4-31.2	1-34.0
Fumbles-Lost	0-0	0-0
Penalties-Yards	0-0	7-36
Possession Time	18:03	29:57
Third-Down Conversions	3 of 12	7 of 9
Fourth-Down Conversions	2 of 4	0 of 0

Natrona Co. Mustangs

Sheridan Broncs

international continuous masterings			
Rushing	No. Gain Loss Net TD Lg Avg	Rushing No. Gain Loss Net	FD Lg Avg
Welch, A.	7 35 2 33 0 9 4.7	Montgomery, C. 16 129 0 129	0 30 8.1
Will, Z.	6 29 0 29 0 11 4.8	Shellenberger,J 25 137 12 125	3 26 5.0
Durham, R.	1 0 0 0 0 0.0	Vollmar, C. 5 23 1 22	1 14 4.4
Zemski, D.	4 5 7 -2 0 3 -0.5	TEAM 2 0 0 0	0 0 0.0
Passing	C-A-I Yds TD Long Sack		Long Sack
Zemski, D.	19-36-2 203 1 40 0	Shellenberger,J 5-10-2 105 1	65 0
Welch, A.	1-1-0 11 1 11 0		
Receiving	No. Yards TD Long		ong
Will, Z.	9 76 0 23	Vinich, K. 2 22 0	12
Welch, A.	5 40 0 13	Montgomery, C. 1 65 1	65
Durham, R.	4 79 1 40	Barnes, B. 1 15 0	15
Ryan, R.	1 11 1 11	Vollmar, C. 1 3 0	3
Punting	No. Yds Avg Long In20 TB	Punting No. Yds Avg Lon	g In20 TB
Zemski, D.	4 125 31.2 54 0 0	Shellenberger, J 1 34 34.0 3	
Punt Returns	No. Yards TD Long		ong
		Vollmar, C. 1 9 0	9
Kick Returns	No. Yards TD Long	Kick Returns No. Yards TD Lo	ong
Will, Z.	2 30 0 17	Ducello, A. 2 12 0	12
,		Vollmar, C. 1 -1 0	0
Tackles	UA-A Total Sacks TFL	Tackles UA-A Total Sacks	
Welch, A.	7-1 7.5 0.0 1.0	Barnes, B. 7-1 7.5 0.0	
Osborn, D.	4-4 6.0 0.0 0.0	Vinich, K. 5-1 5.5 0.0	
Sessions, W.	3-6 6.0 0.0 0.0	Homer, J. 3-4 5.0 0.0	
Will, Z.	5-1 5.5 0.0 0.0	Dick, J. 3-2 4.0 0.0	0.0
Qtr Time	Scoring Play		V-H
1st 02:58	NCHS - Shellenberger, J 3 yd run (Bedd	es B kick) 5-37.2.01	0 - 7
2nd 06:28	NCHS - Shellenberger, J 2 yd run (Bedd		0 - 14
01:23		Welch, A. (Slikker, D. kick), 13-80 5:05	7 - 14
3rd 02:16	SHERIDAN - Durham, R. 16 yd pass from Zemski, D. (Slikker D kick) 7-80 2-49	14 - 14
01:55	NCHS - Montgomery, C. 65 yd pass from Shellenberge		14 - 21
4th 07:07	NCHS - Shellenberger, J 1 yd run (Bedd		14 - 27
01:43	NCHS - Vollmar, C. 1 yd run (Beddes, E		14 - 34
01.45	None volimar, o. i ya ran (Deddes, E		тт От