

NCAA® OFFICIAL SCORING SUMMARY										
Dubois Rams										
Overall Record Now 9-2 Stadium War Memorial Stadium Overall Record Now 11-0										
Date <u>11-12</u> Yr. <u>11</u> Site <u>Laramie</u> , <u>Wyoming</u> Attendance (City, State)										
Score by Quarters1234OTOTOTFinal								inal		
(V) DUBOIS	0	27	0	0					2	3
(H) LITTLE SNAKE RIVER	21	20	6	7					5	,4
Sample: FSU 1 7:43 John Sm	ith 36 P	ass fror	m Bill J	ones	Т	im Brov	vn Kick	7-	64	7-0
(Team) (Qtr.) (Time (Scoring Left)	Play)					(Conver	sion)		ive -Yds.)	(Score)
LSR 1 9:49 Daniel	wille	.34y	ardi	eush	Filip	o to Qi	intero	s 1	34	7-0
LSR 1 5:33 Conner	Lee	50 ya	tint	<u>ercep</u>	tipBar	iel W	ille ga	a/1-3	50 yd	15-0
LSR 1 1:25 Filipto	Wille	24	yare	ls	Will	le Kic	<u>K nogo</u> i	<u>al 5-</u>	47	21-0
Dub 2 9:54 Baker	, to 1	Bake	<u>rj 2</u>	Tyara	ls Bak	er, S. k	lick ng	. 4-	-15	21-6
LUSR 2. 8:48 Filiptos		1	*		SCHOOL ST	e Kick	< GOOG	1		}
Dub 2 8:38 Teg 63	<i>y</i>			turr	e		айк			29-13
Dub 2 4:19 Hawk	1			· .			- Up	2		29-19
LSR 2 1:48 Wille 1	4v						1		1	
LSR 2 :09 Filipe					1		$\checkmark$			41-19
Dub 2 :01 Baker, S. LSR 3 9:48 Wille 68			P			~	<u>ick goo</u>	1		<u>H1-2</u> -7
Dub 4 9:40 Baker, r	-					V V	no goo	d- 19-	53	47-25 47-3
LSR 4 6:02 Wille 3		-					0	har		54-33
		i.						Ň		
		Ę								
Time of Game: Kickoff <u>10:00000</u> End of Game <u>12:18000</u> Total Elapsed Time <u>2:18</u>										

NCAA 15830-6/01

# NCAA® FINAL TEAM STATISTICS

	DUBOIS	LITTLE SNAKE RIVER
	Visitor	Home
First Downs.	11	10
Rushing	3	3
Passing.	0	1
Penalty	39	38
Rushing Attempts	267	302
Yards Gained Rushing		
Yards Lost Rushing		
Net Yards Rushing	267	302
Net Yards Passing	150	164
Passes Attempted	17	1.7
Passes Completed	- Jac	
Had Intercepted	2	
Total Offensive Plays	56	55
Total Net Yards	hof 1 mg	466
Average Gain Per Play	7.46	8.47
Fumbles: Number—Lost	3-2	0-0
Penalties: Number—Yards	4-36	3-15
Number of Punts—Yards	1-29	3-94
Average Per Punt	29	31,3
Punt Returns: Number—Yards	2-7	0-0
Kickoff Returns: Number—Yards	4-105	2-33
Interception Returns: Number—Yards	1-0	2-64
*Fumble Returns: Number—Yards	o - o	0 - 0
**Time of Possession		
Third-Down Conversions (Include overtimes)	of	of
Fourth-Down Conversions (Include overtimes)	of	of
Sacks By: Number—Yards	0-0	

\*Record only fumbles (includes backward passes) returned for yardage. \*\*Time of Possession does <u>not</u> include overtime periods and should total 60 minutes.

# NCAA® FINAL INDIVIDUAL STATISTICS

		DOR	OTP						
-		V	'isito	or					
Rushing		Att.	Ga	ain	Los	st 1	Vet	TD	Long
HawK.J.		16	12	9				1	22
Bakere, r	Y~~ 1	10	1 S	4				1	16
Baker, S	4	10	10	1				$ \mathcal{O} $	25
lea K.		100-	- Series	>	-			$  \circ \circ$	-2
FINEY		<i>l</i>	-0	6					- 03
								·	
									+
Totals		39	26	7				2	25
Passing	Att	Comp			ards	TD	Lc	ng	Sacks
Baker, S.				10		2	F	6	
Paker m	1	-0-	1	ľ	$\frac{1}{2}$	0	C	>	
			¢	Sø	d"				
Totals	117	-7-0	2	19	50	2	6	6	
Pass Receivi	na		١	10.	. \	/ards	٦	D	Long
Tea.K.		······		)	16	.4	1	1	55
Baker, r	$\overline{n}$ .		 	<u>a</u> 3	1	56	1	1	27
Finley					2	3	(	2	23
Elynn'				1	7		10	2	7
			+						
			+						
							<u> </u>		
Totals			r	7	1	<u> </u>	6	2	66
Punting			· <u> </u>	I		2001 - YBC			
				0.	T C	ards		vg.	Long
Baker, S.					0	<u>x-1</u>	a	1	<u>~</u> ]
Totais			1		2	9	2	9	29
Field Goals					Aur				
After player's nam Made, e.g., 46- (23	ie list d 3) -35)	istance	s of	eac	h att	empt	and	circ	le FGs
	Pur			Kic	ckoffs	;	Int	. Pas	ses
All Returns* N			Nc						s. LP

1-63630-0

2-1160-0

1-31310-0

01.0

0.0

4-105-63

0

 $\bigcirc$ 

 $\bigcirc$ 

 $\bigcirc$ 

 $\bigcirc$ 

Totals

DIIDOTO

#### LITTLE SNAKE RIVER Home Rushing Att. Gain Lost Net TD Long 67 G 0 32 Quinteros 366 195 Wille, D. 2 3 22 ilip ZZ $\bigcirc$ 16 . Alexandre P 0 -1 in $\sim$ 14 10 a'n'ter $\bigcirc$ miresel O and the second 38 302 Totals 2 69 Passing Att.-Comp.-Int. Yards ТD Long Sacks 44 Filip.2 7-7-164 4 - -... -- 7- 1 1641 4 44 117 Totals Pass Receiving No. Yards TD Long 3 Wille.D. 96 Z 4 Enalehaet 2 9 10 $\bigcirc$ Stanley 44 44 Contraction Quinteros Contraction of the second $\bigcirc$ Totals 97580 4 YL 164 Punting No. Yards Avg. Long 94 and and a 31.3 Quinteros UD 2 94 Totals 4 313 Field Goals (After player's name list distances of each attempt and circle FGs Made, e.g., 46- 23 -35) Kickoffs Punts Int. Passes All Returns\* No. Yds. LP No. Yds. LP No. Yds. LP 0.0 50 50 Td LC $\bigcirc$ Quinteros <u>Q</u> - <u>Q</u> <u>0</u> 16 1 - 16 <u>0 - 0</u> 0 0.0 Wille 0 $\underline{O} \cdot \underline{O}$ -- 14 14

\*Fumble Returns listed on Defensive Statistics Chart. NCAA 15830-6/01

Э.

2-1

 $\begin{array}{c} 0 \\ 0 \\ 0 \\ \end{array}$ 

 $\triangle \cdot \triangle$ 

6

0

0

Ô.

 $\bigcirc$ 

Te.a:

Totals

1002

er.m

and b

Copyright 2001 National Collegiate Athletic Association

17

2.64

Ch

2-33

0.0

 $\bigcirc$ 

# NCAA® DEFENSIVE STATISTICS

# TEAM: LSR

										·····	7
		A DESCRIPTION OF THE OWNER OWNER	Tackle		TFL-	* FR -	Pass Int	Pass	Pass Sacks		
Sample:		Solo	AT	Total	Yds.	Yds.	Yds	Def.	Yds. 1-	Other	
55 Jones, R.	LB	4	3	7	1-6	1-14	1-14	1	5		4
No.)(Player)	(Pos.)										
2 Filip, Justin	SS										-
3 Packard, Tim	FS										4
4 Orchard, Clay	NG										4
5 Filip, Zach	DE	đi									4
7 Ready, OB	LB	<u> </u>		ļ							
8 Wille, Jared	LB		. 20	ļ			0 00				-
9 Lee, Conner	SS		M		ļ., ,		1-50	1			4
10 Gourlay, Cole	LB	1111	1		1-6				ļ		4
11 Lee, Grayson	DB										
12 Herold, Blake	DB					<u></u>					
13 Munzing, Garrett	DE										
15 Wille, Ryan	FS										
16 Quinteros, Manuel	DE	JANIII	WI							ost	
17 Engelhart, Miles	FS	MI	111	*	1-2.		1-0	11.	e .		XPBU
18 Jeannerett, Keaton	NG	6									
19 Stanley, Rex	FS	HH	111		1-4	1-0			4	FFFF	
20 Jensen, Tanner	ILB	-									
21 Simmons, Chance	DE										
22 Hedges, Ben	DE		11								
23 Grieves, Garrett	LB		Ň								
24 Mikesell, Cassidy	NG										
25 Wille, Daniel	DE	///	HI				1-17				XPB
32 Ready, Jacob	NG										
40 Paul, Smoke	DE										
41 Miro, Cody	NG										
*****	<u> </u>					1					
				1							1
	<u></u>							1			1
								1	1		1
									1		1
						+			1		1
egend: Solo - Unassisted AT - Assist Tackles Tackles	ed Tot- Total Tackles	TFL Yds for Yds	- Takes Loss	- Fumble	Pass Interceptic	Pass Def Passes Defended	Pass Sacks- Pass Sacks-	BP = Blo	L ced Fumble cked Punt cked Field		<b>J</b> .

S.

# NCAA® DEFENSIVE STATISTICS

# **TEAM:** Dubois

IEAM. DUDOIS										
			Tackles	5	TFL-	* FR -	Pass Int	Pass	Pass Sacks	
Sample:		Solo	AT	Total	Yds.	Yds.	Yds	Def.	Yds. 1-	Other
55 Jones, R.	LB	4	3	7	1-6	1-14	1-14	1	5	
(No.) (Player)	(Pos.)	A CONTRACTOR OF THE OWNER OWNE	8							FF
10 Tea, Kyle	DB	WI	1					<u> </u>	<u> </u>	//
19 Hawk, Rowan	LB		L					<b>_</b>		
20 Price, Alex	DE		1.0							BXP
35 Baker, Mitchell	DB	<u>    </u>	111							6.00
42 Hagert, West	DB				7		1-0			
44 Baker, Sterling	LB		1	6	/-/		1-0	·		
45 Moore, Nathan	DE								1	
50 Clawson, Jocelyn	DB			·						
51 Ellison, Tristan	DE							ļ		ļ
63 Flynn, Cody	DE		1							
66 Bartlett, John	DT		1							
75 Tharp, Austin	DT									
87 Finley, Ty	DE	UMII	uni	<b>5</b> 1	122					
88 Hawk, Jesse	LB	IM	HII		12-2					
		-# <u>#</u>	-							
							1			
										1
			1	<u> .</u>				-		
			+					-		
		+								
				-						
						<u> </u>			-	
							-	_		
						<u></u>				
		<u> </u>								
		ļ		<u> </u>		ļ				
						Dage Def		Other		
Legend: Solo - Unassisted AT - Assist Tackles Tackles	ed Tot- Total Tackles	for	- Takes Los	- Fumble	Interceptic	Passes	Pass Sacks- Pass Sacks- Yards	BP = Blo BF = Blo	ced Fumbl ocked Punt ocked Field ocked Extra	Goal

\* Record only fumbles (includes backward passes) returned

NCAA 15830-6/01

Copyright 2001 National Collegiate Athletic Association

# Dubois vs. Little Snake River 1A 6-Man Football Championship Game November 12, 2011 Jonah Field at War Memorial Stadium, Laramie, Wyoming

Weather: Windy; Sky is slightly cloudy; Temperature is in the 30s Little Snake River won the toss and will defer; they will defend the south goal

L = Little Snake River D = Dubois

1000 - L kicking off to D; 10 is deep for D; 10 kicking; kicks allong the ground; L reocver L has the ball 1-15 on D34 - 5 pitches to 25 who runs for a TD at 0950; kick by 25 is no, its a pass - goo L7 D0 To 16 L kicks to D, again; 10 kicking; into the ens zone D has the ball 1-15 on D15 - 44 pitches to 35 and-pitches-to-2-19 on D11 - 44 fumbles the snap 3-20 on D10 - 44 pass IC to 10 4-20 on D10 - 10 punts; ball is downed 0837 - L has the ball 1-15 on D39 - 5 hands to 25 2-10 on D34 - 5 pass C to 17 1-15on 24 - 5 pitches to 25 2-11 on D20 - 5 pass to 16 IC 3-11 on D20 - 16 takes the snapp tosses to 5 and pass IC to 16 4-11 on D20 - 16 takes the snapp; laterals to 5 and runs 0659 D has the ball 1-15 on D19 - 44 hands off to 88 2-5 on D29 - 44 hands off to 88 3-3 on D31 - 44 pitches to 35 with a run 1-15 on L39 - 44 pass intercepted by 9 who runs all the way for a TD; 50 yd. return 25 kickss a PAT L 15 D 0 0533 - L kicking off to D; 10 kicking; 10 back for D; squib kick taken by D 45 1-15 on L35 - 44 hands to 35 2-8 on L28 - 44 handsto 35 1-G on L12 - 44 hnds to 88 2-G on L9 - 44 hnds to 35 for a loss 3-G on L15 - 44 hads to 88 4-G on L7 - 44 hnds to 35 and fubmle; recoverd by 19 0303 - L has the ball 1-15 on L15 - 5 hnds to 16 1-15 on D33 - 5 hnds to 25 2-12 on \$30 - 5 hnds to 25 3-6 on D24 - 5 pass broken up by 10 4-6 on D24 - 5 pass C to 25 for a TD; PAT 25 is no good L21 DO

# **Dubois vs. Little Snake River** 1A 6-Man Football Championship Game November 12, 2011 Jonah Field at War Memorial Stadium, Laramie, Wyoming

L kick oout of the end zone 1-15 on D15 for D - 44 pass C to 10 2-6 on D24 - 44 keeps and runs 3-1 on D29 - 44 returned by received to 44 who runs a long way 1-5 on L27 -

End of First Quarer

21-0 Little Snake River ahead

2nd Quarter

# **Dubois vs. Little Snake River** 1A 6-Man Football Championship Game November 12, 2011

# Jonah Field at War Memorial Stadium, Laramie, Wyoming

1000 - D has the ball on L27 21-6 Little 1-15 on L27 - 44 pass C 35 for a TD at 0954; PAT by 44 no good 0954 - D kickng off to L; 87 kicking off into the end zone 1-15 for L on L15 - 5 hands to 16 2-9 on L21 penalty on the play; face mask on D 29-6 Little ahead 1-15 on L36 - 5 pass C 19 for a TD at 0848; 25 kick is good 0848 - L kicking off to D; 10 kicking; back is back; squib kick to 10 who runs it back for a TD at 0838; PAI by 44 is a pass from 10 to 88 29-13 0838 - D kickng off to L; 87 kicking off; into the end zoned 1-15 for L on L15 - 5 pass IC to 17 2-15 on L15 - 5 hnds to 25 for a loss 3-16 on L14 - 5 pass IC to 17 4-16 on L14 - punting is 16; back is 10; filds is at th D36 0745 - D has the ball 1-15 on D38 - 44 run by 88 2-10 on L37 - 44 run by 88 who lumbers along 1-15 on L15 - 44 hands to 35 2-15 on L15 - 44 hnds to 88 3-12 on L12 - 44 hnds to 35 4-10 on L10 - time out by Duybois 4-10 on L10 - 44 pass broken up by 17 0518 - L has the ball 1-15 on L10 - 5 pass C to 16 2-10 on L15 - 5 hnds to 16 3-8 on L17 - 5 pass intecepted by 44 0436 - D has teh ball 1-15 on L27 - 44 patachesd back and passes by 35 IC 87 2-15 on L27 - 44 run by 88 1-G on L9 - 44 hnds to 88 for a tD at 0419; PAT 44 pass by 10 broken up 29-19 Little 0419 - D kicking off to L; 87 kicking off; back is 9 9takes it at the three 1-15 on L20 - 5 pitches to 25 2-11 on L24 - time out by Little Snake River

# **Dubois vs. Little Snake River** 1A 6-Man Football Championship Game November 12, 2011 Jonah Field at War Memorial Stadium, Laramie, Wyoming

L still has teh ball 2-11 on L24 - 5 hnds to 25 3-2 on L33 - 5 hands to 16 1-15 on L35 -5 runs withe ball 2-9 on D39 - 5 hands to 25 3-6 on D36 - 5 pitches to 25; penalty on the play; penalty on the offesne 3-11 on L39 - 5 pass C to 17 and pitches to 25 who scores a tD; PAT by 25 is blocked 35-19 Little hook and ladder play 0148 - L kicks to D; onsdie kick recoverd by 45 of D 1-15 on L33 - 44 pitches to 35 2-10on L28 - 44 piches to 35 whose pass in inteceptged by 17 0100 - L has the ball 1-15 on L25 - 5 hands to 16 2-10 on L30- 5 hands to 25 1-15 on D30 - time out called by Little Snake River 1-15 on D30 - 5 pass IC to 16 2-15 on D30 - 5 pass C to 25 for a TD at 0009; PAT by 25 is no good 41-19 Littyle 0009 - L kicking to D; 10 is kilcking out of bounds 1-15 for D on D25 - 44 - time out by Little Snakes River 1-15 on D25 - 44 pass C to 10 for a beautiful long TD; PAT by 44 is good <u>41-27 Little</u>

End of 2nd quarter

Little Snake River 41 Dubois 27

NCAA		KIE S	STATISTIC	CS	
First Quarter	Half		Third Quarter		Final
	(Cir	cle One)			
			DUBOIS		LSR
			Visitor		Home
Score			27		41
First Downs			- 7		8
Rushes—Yardage (Net			21-147		1 - 142
Passing Yardage (Net).			100		155
Passes—AttCompInt			1-3-1	14-	-7-1
Total Offensive Plays-Y			28 - 247	31	
*Fumble Returns—Yards		1	0 - 0	$\overline{\mathcal{O}}$	
Punt Returns-Yards.		۲			
Kickoff Returns—Yards Interception Returns—Ya			3 - 74 3 - 50		_/ +
Punts (Number-Average		-	$\frac{a - 50}{1 - 29}$	1	<u>= 50+0</u>
Fumbles—Lost			à		- 30
Penalties—Yards			$\frac{2}{1} - \frac{2}{15}$	2	
Time of Possession			/	<u> </u>	_ 10
*Record only fumbles (includes backwa					
	INDIVIDUA	L LEAD	ERS		
DUBOIS			LSR		
Visitor			Home		
Rushing Att. Yards	TD Long	Rushing		Net	
Hawk J 9 80	1 22	Quint	Att.	Yards T	
Baker M 8 30	0 16	Wille		87 1	2 32 34
Baker S 3 28	0 24	Filip	e. Z. 2	8 0	
Teg, K. 19	09			-	
Passing AttCompInt. Yards	TD Long	Passing	AttCompInt.	Yards TE	
Baker 7.3.1 100	2 55	Filip,	Z. 14.7.1	155 4	
·					
	TD Long	Pass Rec	eiving No.	Yards TD	Long
Tea, K 2 64	1 55	wille	<u>D</u> <u>3</u>	96 3	41
Baker M 27	1 27	Engle		10 0	10
		Stan	11	441	
100000,	vg. Long	Funding	eros I	No. Avg.	
LUREY, D	<u>9 29</u>	Quin	teros		30

3rd Quarter

# Dubois vs. Little Snake River1A 6-Man Football Championship GameNovember 12, 2011Jonah Field at War Memorial Stadium, Laramie, Wyoming

41-27 Little Snake River

1000-D kicking off to L; 87 kicking; 9 back kick into the end zone 1-15 on L15 - 5 hands to 25 who runs for a TD at 0948; PAT by pass by 5 is no good 47-27 Little

0948 - L kicki ng off to D;10 kicking to 10 of D; onside kick taken by 45 lateral to 35 1-15 on L21 - 44 shovel pass IC to 35 2-15 on L21 - 44 pass C to 35 3-2 on L8 - 44hands off to 88 1-G on L3 - 44 hands off to 35 interceptd at teh two by 25 of L L hs the ball 0808 -1-15 on L16 - 5 hands to 16 2-12 on L19 - 5 pitches to 25 3-10 on L21 - 5 pass IC 4-10 on L21 - punt by16taken at the D34 10 0636 - D has the ball 1-15 on L36 - 10 hands to 44 who hands to someone slse and 44runs it back 2-14 on L35 - 44 runs 3-11 on L32 - time out by Dubois 3-11 on L32 - 10 is taking the snap; 44 runs on the keeper 1-15 on L16 - 44 hands to 88 2-12 on L13 - 44 pitches to some who pitches to 10 3-16 on L17 - 44 pass by 35 is no good in the end zone 4-16 on L17 - 44run by 87 is short 0412 - L takes over the ball 1-15 on L19 - 5 run by 25 2-10 on L24 - 5 hands to 25; penalty on the play; hilding on offense 2-15 on L19 - 5 run by 19 3-11 on L23 - 5 hands to 25 4-5 on L29 - punt by 16; back is 10; downed at the 11 by L 0208 - D has the ball 1-15 on D11 - 44 pass C to 35 1-15 on D27 - 44 pass C to 87 1-15 on L30 - 35 runs for a loss 2-17 on L32 - 44 hands to 88 3-3 on L18 - time out Little Snake River 3-3 on L18 - 44 runs End of 3rd auarter 1-G on L9 - 44 pass C to 63

47-27

# Dubois vs. Little Snake River

4th Quarter

## 1A 6-Man Football Championship Game November 12, 2011

# Jonah Field at War Memorial Stadium, Laramie, Wyoming

1000-D has the bal+2-G-on-L3--

2-G on L1 - 88 runs; penalty on the play 3-G on L6 - 44 gives to 35 who runs for a TD at 0940; PAT try by 10 a pass no good 47-33 Little

0940 - D kicking off to L; kick by 87; 16 runs is back from the 12 1-15 on L26 - 5 hands to 25 2-6 on L35 - 5 pitches to 25 3-1 on 40 - run by 25 1-15 on D38 - 5 25 runs; penalty on the play; face mask on D 1-10 on D33 - 5runs 1-15 on D19 - 5 pass C to 17 after a lot of running around 2-5 on D10 - 5 pass IC to 17 3-5 on D10 - 5 hands to 25 pass IC to 17 4-5 on D10 - 5 lateral to 24 who fumbles but recovers 1-G on D3 - 5 pitches to 25 for a TD at 0602; PAT by 25 5 pass C to 17 is good 54-33 Little 0602 - L kicking off to D; 10 is back; 10 kicking into the EZ 1-15 on D15 - 44 pass IC to 87 2-15 on D15 - 44 runs and fubbles 88 picks it up and runs 3-8 on D22 - 44 pass IC to 35 4-8 on D22 - 44 run by 35 pitches to 44 for a first down 1-15 on 40 - 44 runs 1-G on L15 - 44 runs; penalty on the play; flag on D; 1-G on L25 - 44 pass IC to 87 2-G on L25 - 44 runs and is stood up on a zpectacular tackle 3-G on L24 - 10 hands off to 88 who runs; penalty on the play; flag on D - declined 4-G on L20 - 44 hands to 88 1-15 on L6 - 16 runs 19 runs 2-11 on L10 -3-1 on L20 - run by 25 1-15 on L26 - run by 15 2-4 on L37 - 5 hands to 25 3-2 on L39 - 5 gives to 25

1-15 on D38 - 5 givs to 16 2-13 on D36 - 2 taks a knee

3-15 on D38 - time out Little Snake River

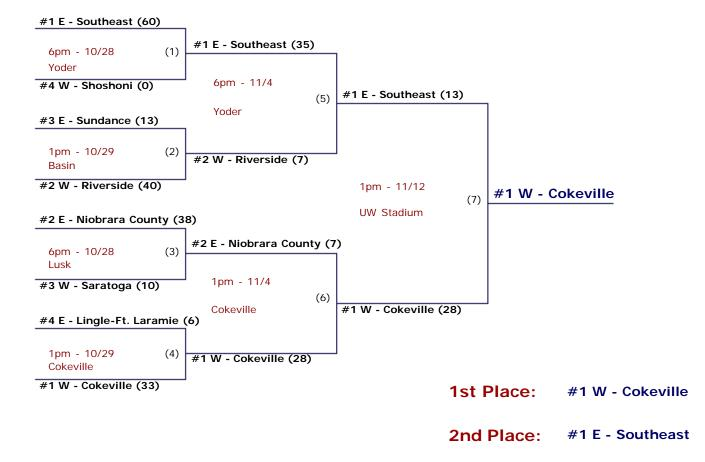
3-15 on D38 - 2 gakes a knee

Final Score: little Snake River 54 33 Dubois



# 2011 State 1A - 11 Man Football Championship Bracket





#### Box Score (Final) The Automated ScoreBook Southeast vs Cokeville (Nov 12, 2011 at Laramie, Wyo.)

Score by Quarters	1	2	3	4	Total
Southeast	7	0	6	0	13
Cokeville	7	7	7	7	28

#### Qtr Time Scoring play

1st	07:38	SE - EASTON, Skyler 4 yd run (HUMPHREY, S kick), 10-72 2:15
	06:00	CO - TEICHERT, Bron. 42 yd run (JOHNSON, Jordan kick), 4-60 1:38
2nd	08:41	CO - PETERSEN, Jace 1 yd run (JOHNSON, Jordan kick), 6-43 2:34
3rd	07:03	SE - EISENBARTH,Zach 5 yd pass from ZIMMERER, Zac (HUMPHREY, S kick failed), 12-80 4:57
	00:25	CO - PETERSEN, Jace 1 yd run (JOHNSON, Jordan kick), 8-34 3:33
4th	01:57	CO - PETERSEN, Jace 5 yd run (JOHNSON, Jordan kick), 5-25 2:23

	SE	CO
FIRST DOWNS	9	14
RUSHES-YARDS (NET)	36-192	56-300
PASSING YDS (NET)	28	0
Passes Att-Comp-Int	14-6-1	5-0-1
TOTAL OFFENSE PLAYS-YARDS	50-220	61-300
Fumble Returns-Yards	0-0	0-0
Punt Returns-Yards	0-0	2-24
Kickoff Returns-Yards	3-31	1-23
Interception Returns-Yards	1-31	1-2
Punts (Number-Avg)	5-41.4	4-39.2
Fumbles-Lost	1-1	2-0
Penalties-Yards	7-53	2-20
Possession Time	19:39	28:21
Third-Down Conversions	2 of 10	5 of 12
Fourth-Down Conversions	2 of 3	1 of 3
Red-Zone Scores-Chances	2-2	3-5
Sacks By: Number-Yards	0-0	0-0

RUSHING: Southeast-EASTON, Skyler 12-68; ZIMMERER, Zac 10-63; SOMSEN, Wyatt 12-45; EISENBARTH, Zach 1-18; KIRCHHEFER, Josh 1-minus 2. Cokeville-PETERSEN, Jace 24-138; TEICHERT, Bron. 19-109; TEICHERT, Brig. 7-45; DAVIS, Dustin 5-10; TEAM 1-minus 2.

PASSING: Southeast-ZIMMERER, Zac 6-13-0-28; SOMSEN, Wyatt 0-1-1-0. Cokeville-PETERSEN, Jace 0-5-1-0.

RECEIVING: Southeast-PRESTON, Jacob 2-16; EISENBARTH,Zach 1-5; SOMSEN, Wyatt 1-4; EASTON, Skyler 1-2; KIRCHHEFER,Josh 1-1. Cokeville-.

INTERCEPTIONS: Southeast-ZIMMERER, Zac 1-31. Cokeville-LINFORD, Colter 1-2.

FUMBLES: Southeast-EASTON, Skyler 1-1. Cokeville-PETERSEN, Jace 2-0.

Southeast (10-1) vs. Cokeville (10-1) Date: Nov 12, 2011 • Site: Laramie, Wyo. • Stadium: War Memorial Attendance:

Kickoff time: 1 p.m. • End of Game: 3:14 p.m • Total elapsed time: 2:14 Officials: Temperature: • Wind: • Weather: SACKS (UA-A): Southeast-None. Cokeville-None.

TACKLES (UA-A): Southeast-EASTON, Skyler 5-8; HUMPHREY, S 4-8; SOMSEN, Wyatt 3-4; STEES, Colton 2-5; RUTT, Austin 3-3; KIRCHHEFER, Josh 5-0; PRESTON, Jacob 4-1; LESSARD, John 4-1; ZIMMERER, Zac 2-3; EISENBARTH, Zach 2-2; JINKS, Travis 0-3; WILLIAMS, Nick 0-2. Cokeville-JOHNSON, Jordan 4-6; TEICHERT, Bron. 4-6; TEICHERT, Brig. 3-5; NATE, Cody 1-7; DAVIS, Dustin 5-2; PETERSEN, Jace 2-4; TEICHERT, Tenor 4-1; TOOMER, Tyrel 1-1; COOK, Brendon 1-1; LINFORD, Colter 1-1; FISCUS, J. 0-2.

Southeast: 4-KIRCHHEFER, Josh, 5-ZIMMERER, Zac, 6-EASTON, Skyler, 10-RUTT, Austin, 13-MILLER, Cody, 20-EISENBARTH, Zach, 33-SOMSEN, Wyatt, 44-PRESTON, Jacob, 50-HUMPHREY, S, 55-LESSARD, John, 58-WILLIAMS, Nick, 71-STEES, Colton, 73-JINKS, Travis.

Cokeville: 3-TEICHERT, Brig., 4-TEICHERT, Tenor, 10-FISCUS, J., 12-PETERSEN, Jace, 24-TEICHERT, Bron., 32-DAVIS, Dustin, 40-TOOMER, Tyrel, 66-NATE, Cody, 67-JOHNSON, Jordan, 77-COOK, Brendon, 82-LINFORD, Colter.

#### Scoring Summary (Final) The Automated ScoreBook Southeast vs Cokeville (Nov 12, 2011 at Laramie, Wyo.)

Southeast (10-1) vs. Cokeville (10-1) Date: Nov 12, 2011 • Site: Laramie, Wyo. • Stadium: War Memorial Attendance:

Score by Quarters	1	2	3	4	Total
Southeast	7	0	6	0	13
Cokeville	7	7	7	7	28

Qtr	Time	Scoring Play	V-H
1st	07:38	SE - EASTON, Skyler 4 yd run (HUMPHREY, S kick), 10-72 2:15	7 - 0
	06:00	CO - TEICHERT, Bron. 42 yd run (JOHNSON, Jordan kick), 4-60 1:38	7 - 7
2nd	08:41	CO - PETERSEN, Jace 1 yd run (JOHNSON, Jordan kick), 6-43 2:34	7 - 14
3rd	07:03	SE - EISENBARTH,Zach 5 yd pass from ZIMMERER, Zac (HUMPHREY, S kick failed), 12-80 4:57	13 - 14
	00:25	CO - PETERSEN, Jace 1 yd run (JOHNSON, Jordan kick), 8-34 3:33	13 - 21
4th	01:57	CO - PETERSEN, Jace 5 yd run (JOHNSON, Jordan kick), 5-25 2:23	13 - 28

Kickoff time: 1 p.m. • End of Game: 3:14 p.m • Total elapsed time: 2:14 Officials:

Temperature: • Wind: • Weather:

### Team Statistics (Final) The Automated ScoreBook Southeast vs Cokeville (Nov 12, 2011 at Laramie, Wyo.)

	SE	CO
FIRST DOWNS	9	14
Rushing	8	13
Passing	1	0
Penalty	0	1
NET YARDS RUSHING	192	300
Rushing Attempts	36	56
Average Per Rush	5.3	5.4
Rushing Touchdowns	1	4
Yards Gained Rushing	213	313
Yards Lost Rushing	21	13
NET YARDS PASSING	28	0
Completions-Attempts-Int	6-14-1	0-5-1
Average Per Attempt	2.0	0.0
Average Per Completion	4.7	0.0
Passing Touchdowns	1	0
TOTAL OFFENSE YARDS	220	300
Total offense plays	50	61
Average Gain Per Play	4.4	4.9
Fumbles: Number-Lost	1-1	2-0
Penalties: Number-Yards	7-53	2-20
PUNTS-YARDS	5-207	4-157
Average Yards Per Punt	41.4	39.2
Net Yards Per Punt	36.6	34.2
Inside 20	1	2
50+ Yards	1	0
Touchbacks	0	1
Fair catch	1	1
KICKOFFS-YARDS	3-95	5-242
Average Yards Per Kickoff	31.7	48.4
Net Yards Per Kickoff	24.0	34.2
Touchbacks	0	2
Punt returns: Number-Yards-TD	0-0-0	2-24-0
Average Per Return	0.0	12.0
Kickoff returns: Number-Yds-TD	3-31-0	1-23-0
Average Per Return	10.3	23.0
Interceptions: Number-Yds-TD	1-31-0	1-2-0
Fumble Returns: Number-Yds-TD	0-0-0	0-0-0
Miscellaneous Yards	0	0
Possession Time	19:39	28:21
1st Quarter	4:43	7:17
2nd Quarter	5:43	6:17
3rd Quarter	6:05	5:55
4th Quarter	3:08	8:52
Third-Down Conversions	2 of 10	5 of 12
Fourth-Down Conversions	2 of 3	1 of 3
Red-Zone Scores-Chances	2-2	3-5
Touchdowns	2-2	3-5
Field goals	0-2	0-5
Sacks By: Number-Yards	0-0	0-0
PAT Kicks	1-2	4-4
Field Goals	0-0	0-0

#### Individual Statistics (Final) The Automated ScoreBook Southeast vs Cokeville (Nov 12, 2011 at Laramie, Wyo.)

#### Southeast

#### Cokeville

Rushing		Gain Lo	oss N	et TD	Lg	Avg	Rushing	No.	Gain Lo	oss	Net	TD Lg	Avg
EASTON, Skyler	12	74	6 0	68 1	31		PETERSEN, Jace	24	141	3	138	3 17	
ZIMMERER, Zac	10	73	10 0	63 0	29		TEICHERT, Bron.	19	114	5	109	1 42	
SOMSEN, Wyatt	12	48	3 4	45 0	31		TEICHERT, Brig.	7	45	0	45	0 18	6.4
EISENBARTH,Zach	1	18	0	18 0	18	18.0	DAVIS, Dustin	5	13	3	10	06	5 2.0
KIRCHHEFER, Josh	1	0	2	-2 0	0		TEAM	1	0	2	-2	0 0	
Totals	36	213	21 19	92 1	31	5.3	Totals	56	313	13	300	4 42	2 5.4
Passing	C-	A-I	Yds	TD Lo	ong	Sack	Passing	C-	A-I	Yds	TD	Long	Sack
ZIMMERER, Zac	6-1	3-0	28	1	9	0	PETERSEN, Jace	0-	5-1	0	0	0	0
SOMSEN, Wyatt	0-	1-1	0	0	0	0	Totals	0-	5-1	0	0	0	0
Totals	6-1	4-1	28	1	9	0							
Receiving	No.	Yard	s TD	Long	9		Receiving	No.	Yards	s TI	) L	ong	
PRESTON, Jacob	2	10	6 0		9		Totals	0	(	) (	C	0	
EISENBARTH,Zach	1	!	51	ę	5								
SOMSEN, Wyatt	1	4	4 0	4	4								
EASTON, Skyler	1	:	2 0	2	2								
KIRCHHEFER, Josh	1		1 0		1								
Totals	6	28	81		9								
Punting	No.	Yds	Avg	Long	In2	0 ТВ	Punting	No.	Yds	Avg	Lon	g In2	20 TB
ZIMMERER, Zac	5	207	41.4	73		1 0	DAVIS, Dustin	4	157	39.2	4	3	2 1
Totals	5	207	41.4	73		1 0	Totals	4	157	39.2	4	3	2 1
	Ρι	unt	Kick		Inte	rcept		Р	int	Kic	koff		rcept
Returns	No Yo	ds Lg	No Yds	s Lg N	lo Y	ds Lg	Returns	No Y	ds Lg	No Yo	ds L	g No Y	ds Lg
ZIMMERER, Zac	0	0 0	1 26	5 26	1 :	31 31	TEICHERT, Brig.	2 2	24 20	1 2	23 2	3 0	0 0
KIRCHHEFER, Josh	0	0 0	1 C	) 0	0	0 0	LINFORD, Colter	0	0 0	0		0 1	2 2 2 2
MILLER, Cody	0	0 0	1 5	5 5	0	0 0	Totals	2 2	24 20	1 2	23 2	3 1	2 2
Totals	0	0 0	3 31	26	1 :	31 31						·	
Field goals	Qtr	Time	Dist	Re	sult		Field goals	Qtr	Time	Dist		Result	
Kickoffs	No.	Yards	Avg	а тв	o	в	Kickoffs	No.	Yards	A	va .	тв о	в
HUMPHREY, S	3	95	31.			0	JOHNSON, Jordan	5	242	48		2	0
All-purpose	Run	Rcv	KR	PR	IR	Total	All-purpose	Run	Rcv	KR	PR	IR	Total
ZIMMERER, Zac	63		26		31	120	PETERSEN, Jace	138	0	0	0	0	138
EASTON, Skyler	68		0	0	0	70	TEICHERT, Bron.	109	0	Õ	Ő	0 0	109
SOMSEN, Wyatt	45	4	0	0 0	0	49	TEICHERT, Brig.	45	Ő	23	24	0	92
EISENBARTH,Zach	18		0	0	0	23	DAVIS, Dustin	10	0	20	27	0	10
	10	5	0	0	0	20		10	0	0	0	0	10

FUMBLES: Southeast-EASTON, Skyler 1-1. Cokeville-PETERSEN, Jace 2-0.

#### Defensive Statistics (Final) The Automated ScoreBook Southeast vs Cokeville (Nov 12, 2011 at Laramie, Wyo.)

##	Southeast	Solo	Ast	Total	Sacks-Yds	TFL-Yds	FF	FR-Yds	Int-Yds	BrUp	Blks	QBH
6	EASTON, Skyler	5	8	13	-	-	-	-	-	-	-	-
50	HUMPHREY, S	4	8	12	-	-	-	-	-	-	-	-
33	SOMSEN, Wyatt	3	4	7	-	1.0-3	-	-	-	-	-	-
71	STEES, Colton	2	5	7	-	-	-	-	-	-	-	-
10	RUTT, Austin	3	3	6	-	2.0-4	-	-	-	-	-	-
4	KIRCHHEFER, Josh	5	0	5	-	-	1	-	-	1	-	-
55	LESSARD, John	4	1	5	-	-	-	-	-	-	-	-
44	PRESTON, Jacob	4	1	5	-	2.0-3	-	-	-	-	-	-
5	ZIMMERER, Zac	2	3	5	-	-	-	-	1-31	1	-	-
20	EISENBARTH,Zach	2	2	4	-	1.0-1	-	-	-	-	-	-
73	JINKS, Travis	0	3	3	-	-	-	-	-	-	-	-
58	WILLIAMS, Nick	0	2	2	-	-	-	-	-	-	-	-
	Totals	34	40	74	0.0-0	6.0-11	1	0-0	1-31	2	0	0
##	Cokeville	Solo	Ast	Total	Sacks-Yds	TFL-Yds	FF	FR-Yds	Int-Yds	BrUp	Blks	QBH
24	TEICHERT, Bron.	4	6	10	Sacks-Yds -	1.5-3	FF -	FR-Yds -	Int-Yds -	BrUp -	Blks -	QBH -
24	TEICHERT, Bron. JOHNSON, Jordan	4 4	6 6	10 10	Sacks-Yds - -	1.5-3 2.5-4		FR-Yds - -	Int-Yds - -	BrUp - -	Blks - -	<u>QBH</u> - -
24 67 3	TEICHERT, Bron. JOHNSON, Jordan TEICHERT, Brig.	4	6 6 5	10 10 8	-	1.5-3 2.5-4 1.5-3		FR-Yds - - -	Int-Yds - - -	BrUp - -	Blks - -	<u>QBH</u> - -
24 67	TEICHERT, Bron. JOHNSON, Jordan TEICHERT, Brig. NATE, Cody	4 4 3 1	6 6 5 7	10 10 8 8	-	1.5-3 2.5-4 1.5-3 1.5-4		FR-Yds - - - -	Int-Yds - - - -	BrUp - - -	Blks - - -	<u>QBH</u> - - -
24 67 3 66 32	TEICHERT, Bron. JOHNSON, Jordan TEICHERT, Brig. NATE, Cody DAVIS, Dustin	4 4 3 1 5	6 6 5 7 2	10 10 8 8 7	-	1.5-3 2.5-4 1.5-3 1.5-4 1.5-2	-	FR-Yds - - - - -	-	BrUp - - - -	Blks - - - -	<u>QBH</u> - - - -
24 67 3 66 32	TEICHERT, Bron. JOHNSON, Jordan TEICHERT, Brig. NATE, Cody DAVIS, Dustin PETERSEN, Jace	4 4 3 1	6 6 5 7 2 4	10 10 8 8 7 6	-	1.5-3 2.5-4 1.5-3 1.5-4	-	FR-Yds - - - - - -	-	BrUp - - - - - -	Blks - - - - -	QBH - - - - -
24 67 3 66 32	TEICHERT, Bron. JOHNSON, Jordan TEICHERT, Brig. NATE, Cody DAVIS, Dustin PETERSEN, Jace TEICHERT, Tenor	4 4 3 1 5	6 6 5 7 2	10 10 8 8 7	- - - -	1.5-3 2.5-4 1.5-3 1.5-4 1.5-2	-	FR-Yds - - - - - - -	-	BrUp - - - - - - - -	Blks - - - - - - - -	QBH - - - - - - -
24 67 3 66 32 12 4 40	TEICHERT, Bron. JOHNSON, Jordan TEICHERT, Brig. NATE, Cody DAVIS, Dustin PETERSEN, Jace TEICHERT, Tenor TOOMER, Tyrel	4 4 3 1 5 2	6 6 5 7 2 4	10 10 8 8 7 6	- - - - -	1.5-3 2.5-4 1.5-3 1.5-4 1.5-2	-	FR-Yds - - - - - - - - -	-	BrUp - - - - - - - - - - - - - -	Blks - - - - - - - - -	QBH - - - - - - - - - -
24 67 3 66 32 12 4 40	TEICHERT, Bron. JOHNSON, Jordan TEICHERT, Brig. NATE, Cody DAVIS, Dustin PETERSEN, Jace TEICHERT, Tenor	4 4 3 1 5 2 4	6 5 7 2 4 1	10 10 8 8 7 6 5 2 2 2	- - - - - - -	1.5-3 2.5-4 1.5-3 1.5-4 1.5-2 2.0-5	-	FR-Yds - - - - - - - - - - - -	-	BrUp - - - - - - - - - - - - - - - - - - -	Blks - - - - - - - - - - - - - - - -	QBH - - - - - - - - - - - - -
24 67 3 66 32 12 4 40 82 77	TEICHERT, Bron. JOHNSON, Jordan TEICHERT, Brig. NATE, Cody DAVIS, Dustin PETERSEN, Jace TEICHERT, Tenor TOOMER, Tyrel LINFORD, Colter COOK, Brendon	4 4 3 1 5 2 4 1	6 6 5 7 2 4 1 1 1 1	10 10 8 7 6 5 2	- - - - - - - - -	1.5-3 2.5-4 1.5-3 1.5-4 1.5-2 2.0-5	-	FR-Yds - - - - - - - - - - - - - - -	- - - - - - - - - - - - - - -	BrUp - - - - - - - - - - - - - - - - - - -	Biks - - - - - - - - - - - - - - - - - - -	QBH - - - - - - - - - - - -
24 67 3 66 32 12 4 40 82 77	TEICHERT, Bron. JOHNSON, Jordan TEICHERT, Brig. NATE, Cody DAVIS, Dustin PETERSEN, Jace TEICHERT, Tenor TOOMER, Tyrel LINFORD, Colter	4 4 3 1 5 2 4 1 1	6 6 5 7 2 4 1 1 1	10 10 8 8 7 6 5 2 2 2	- - - - - - - - - - - - - - - - - - -	1.5-3 2.5-4 1.5-3 1.5-4 1.5-2 2.0-5	-	FR-Yds - - - - - - - - - - - - - - - - - - -	- - - - - - - - - - - - - - -	BrUp - - - - - - - - - - - - - - - - - - -	Biks - - - - - - - - - - - - - -	QBH - - - - - - - - - - - - -

#### Drive Chart (By Team) (Final) The Automated ScoreBook Southeast vs Cokeville (Nov 12, 2011 at Laramie, Wyo.)

			Drive	Started		Dri	ve Ended	Consum	ed
Team	Qtr	Spot	ot Time Obtained		Spot	Time	How lost	PI - Yds	TOP
SE	1st	S28	09:53	Punt	C00	07:38	<b>*TOUCHDOWN</b>	10 - 72	2:15 .
SE		S20	06:00	Kickoff	S16	03:48	Punt	3 - (4)	2:12
SE		S04	00:16	Downs	S07	11:15	Punt	3 - 3	1:01
SE	2nd	S35	08:41	Kickoff	S32	06:28	Punt	3 - (3)	2:13
SE		S11	05:11	Punt	S06	03:34	Punt	3 - (5)	1:37
SE		S39	01:08	Interception	S39	00:00	End of half	4 - 0	1:08
SE	3rd	S20	12:00	Kickoff	C00	07:03	<b>*TOUCHDOWN</b>	12 - 80	4:57.
SE		S20	04:41	Punt	S34	03:58	Fumble	2 - 14	0:43
SE		S20	00:25	Kickoff	S19	10:23	Punt	3 - (1)	2:02
SE	4th	S12	05:26	Punt	S21	04:20	Interception	3 - 9	1:06
SE		S34	01:50	Kickoff	S41	01:32	Downs	4 - 7	0:18

	1st	2nd	3rd	4th	1st	2nd	
Southeast	Qtr	Qtr	Qtr	Qtr	Half	Half	Total
Time of possession	04:43	05:43	06:05	03:08	10:26	09:13	19:39
3rd down conversions	1-3	0-3	1-2	0-2	1-6	1-4	2-10
Average field position	S17	S28	S20	S23	S22	S21	S22
4th down conversions	1-1	0-0	1-1	0-1	1-1	1-2	2-3

			Drive	Started		Dri	ve Ended	Consum	ed
Team	Qtr	Spot	Time	Obtained	Spot	Time	How lost	PI - Yds	TOP
CO	1st	C21	12:00	Kickoff	C29	09:53	Punt	3 - 8	2:07
CO		C40	07:38	Kickoff	S00	06:00	<b>*TOUCHDOWN</b>	4 - 60	1:38
CO		S36	03:48	Punt	S04	00:16	Downs	8 - 32	3:32 .
CO	2nd	S43	11:15	Punt	S00	08:41	<b>*TOUCHDOWN</b>	6 - 43	2:34 .
CO		C47	06:28	Punt	C50	05:11	Punt	3 - 3	1:17
CO		S39	03:34	Punt	S37	01:08	Interception	4 - 2	2:26
CO	3rd	C47	07:03	Kickoff	S37	04:41	Punt	5 - 16	2:22
CO		S34	03:58	Fumble	S00	00:25	<b>*TOUCHDOWN</b>	8 - 34	3:33 .
CO	4th	C08	10:23	Punt	C50	05:26	Punt	11 - 42	4:57
CO		S25	04:20	Interception	S00	01:57	<b>*TOUCHDOWN</b>	5 - 25	2:23 .
CO		S41	01:32	Downs	S21	00:00	End of half	4 - 20	1:32 .

	1st	2nd	3rd	4th	1st	2nd	
Cokeville	Qtr	Qtr	Qtr	Qtr	Half	Half	Total
Time of possession	07:17	06:17	05:55	08:52	13:34	14:47	28:21
3rd down conversions	1-3	0-2	2-3	2-4	1-5	4-7	5-12
Average field position	C41	S45	S44	C47	C48	S49	C49
4th down conversions	0-1	0-1	0-0	1-1	0-2	1-1	1-3

## Drive Chart (By Quarter) (Final) The Automated ScoreBook Southeast vs Cokeville (Nov 12, 2011 at Laramie, Wyo.)

			Drive \$	Started		Dri	Consum	ed	
Team	Qtr	Spot	Time Obtained		Spot	Time	How lost	PI - Yds	TOP
CO	1st	C21	12:00	Kickoff	C29	09:53	Punt	3 - 8	2:07
SE		S28	09:53	Punt	C00	07:38	<b>*TOUCHDOWN</b>	10 - 72	2:15 .
CO		C40	07:38	Kickoff	S00	06:00	<b>*TOUCHDOWN</b>	4 - 60	1:38
SE		S20	06:00	Kickoff	S16	03:48	Punt	3 - (4)	2:12
CO		S36	03:48	Punt	S04	00:16	Downs	8 - 32	3:32 .
SE		S04	00:16	Downs	S07	11:15	Punt	3 - 3	1:01
CO	2nd	S43	11:15	Punt	S00	08:41	<b>*TOUCHDOWN</b>	6 - 43	2:34 .
SE		S35	08:41	Kickoff	S32	06:28	Punt	3 - (3)	2:13
CO		C47	06:28	Punt	C50	05:11	Punt	3 - 3	1:17
SE		S11	05:11	Punt	S06	03:34	Punt	3 - (5)	1:37
CO		S39	03:34	Punt	S37	01:08	Interception	4 - 2	2:26
SE		S39	01:08	Interception	S39	00:00	End of half	4 - 0	1:08
SE	3rd	S20	12:00	Kickoff	C00	07:03	<b>*TOUCHDOWN</b>	12 - 80	4:57.
CO		C47	07:03	Kickoff	S37	04:41	Punt	5 - 16	2:22
SE		S20	04:41	Punt	S34	03:58	Fumble	2 - 14	0:43
CO		S34	03:58	Fumble	S00	00:25	<b>*TOUCHDOWN</b>	8 - 34	3:33 .
SE		S20	00:25	Kickoff	S19	10:23	Punt	3 - (1)	2:02
CO	4th	C08	10:23	Punt	C50	05:26	Punt	11 - 42	4:57
SE		S12	05:26	Punt	S21	04:20	Interception	3 - 9	1:06
CO		S25	04:20	Interception	S00	01:57	<b>*TOUCHDOWN</b>	5 - 25	2:23 .
SE		S34	01:50	Kickoff	S41	01:32	Downs	4 - 7	0:18
CO		S41	01:32	Downs	S21	00:00	End of half	4 - 20	1:32 .

# Quickie Statistics (Final) Southeast vs Cokeville (Nov 12, 2011 at Laramie, Wyo.)

	SE	со
Score	13	28
FIRST DOWNS	9	14
RUSHES-YARDS (NET)	36-192	56-300
PASSING YDS (NET)	28	0
Passes Att-Comp-Int	14-6-1	5-0-1
TOTAL OFFENSE PLAYS-YARDS	50-220	61-300
Fumble Returns-Yards	0-0	0-0
Punt Returns-Yards	0-0	2-24
Kickoff Returns-Yards	3-31	1-23
Interception Returns-Yards	1-31	1-2
Punts (Number-Avg)	5-41.4	4-39.2
Fumbles-Lost	1-1	2-0
Penalties-Yards	7-53	2-20
Possession Time	19:39	28:21
Third-Down Conversions	2 of 10	5 of 12
Fourth-Down Conversions	2 of 3	1 of 3
Red-Zone Scores-Chances	2-2	3-5

Cokeville

#### Southeast

		••••••	
Rushing	No. Gain Loss Net TD Lg Avg	Rushing No. Ga	in Loss Net TD Lg Avg
EASTON, Skyler	12 74 6 68 1 31 5.7	PETERSEN, Jace 24 14	11 3 138 3 17 5.8
ZIMMERER, Zac	10 73 10 63 0 29 6.3	TEICHERT, Bron. 19 11	14 5 109 1 42 5.7
SOMSEN, Wyatt	12 48 3 45 0 31 3.8		15 0 45 0 18 6.4
EISENBARTH,Zach	1 18 0 18 0 18 18.0	DAVIS, Dustin 5 1	3 10 0 6 2.0
Passing	C-A-I Yds TD Long Sack	Passing C-A-I	Yds TD Long Sack
ZIMMERER, Zac	6-13-0 28 1 9 0	PETERSEN, Jace 0-5-1	0 0 0 0
SOMSEN, Wyatt	0-1-1 0 0 0 0		
Receiving	No. Yards TD Long	Receiving No.	<u> Yards TD Long</u>
PRESTON, Jacob	2 16 0 9		
EISENBARTH,Zach	1 5 1 5		
SOMSEN, Wyatt	1 4 0 4		
EASTON, Skyler	1 2 0 2		
Dunting	No Vdo Ave Long In20 TD		
Punting	No.         Yds         Avg         Long         In20         TB           5         207         41.4         73         1         0		Yds         Avg         Long         In20         TB           157         39.2         43         2         1
ZIMMERER, Zac	5 207 41.4 73 1 0	DAVIS, Dustin 4 1	157 39.2 43 2 1
Punt Returns	No. Yards TD Long	Punt Returns No. Y	ards TD Long
		TEICHERT, Brig. 2	24 0 20
Kick Returns	No. Yards TD Long	Kick Returns No. Y	ards TD Long
KIRCHHEFER, Josh	1 0 0 0	TEICHERT, Brig. 1	23 0 23
MILLER, Cody	1 5 0 5		
Tackles	UA-A Total Sacks TFL	Tackles UA-A	Total Sacks TFL
EASTON, Skyler	5-8 13 0.0 0.0	TEICHERT, Bron. 4-6	10 0.0 1.5
HUMPHREY, S	4-8 12 0.0 0.0	JOHNSON, Jordan 4-6	10 0.0 2.5
SOMSEN, Wyatt	3-4 7 0.0 1.0	TEICHERT, Brig. 3-5	8 0.0 1.5
STEES, Colton	2-5 7 0.0 0.0	NATE, Cody 1-7	8 0.0 1.5
	Scoring Play		<u>V-H</u>
	SE - EASTON, Skyler 4 yd run (HUMPHRE)		7 - 0
	CO - TEICHERT, Bron. 42 yd run (JOHNSO		7 - 7
	CO - PETERSEN, Jace 1 yd run (JOHNSON		7 - 14
	SE - EISENBARTH, Zach 5 yd pass from ZIMMERER,		
	CO - PETERSEN, Jace 1 yd run (JOHNSON		13 - 21
4th 01:57	CO - PETERSEN, Jace 5 yd run (JOHNSON	I, Jordan kick), 5-25 2:23	13 - 28

# Play-by-Play Summary (1st quarter) Southeast vs Cokeville (Nov 12, 2011 at Laramie, Wyo.)

Southoost wing the too	a defair. Calcaville will reason a defand north	
Southeast wins the toss	s defer. Cokeville will recieve defend north. HUMPHREY, S kickoff 39 yards to the CO21, downed.	
1-10 CO 21	TEICHERT, Bron. rush for 2 yards to the CO23 (HUMPHREY, S).	
2-8 CO 23	PETERSEN, Jace rush for loss of 1 yard to the CO22 (EISENBARTH,Zach).	
3-9 CO 22	TEICHERT, Bron. rush for 7 yards to the CO29 (EASTON, Skyler).	
4-2 CO 29	DAVIS, Dustin punt 43 yards to the SE28, downed.	
	3 plays, 8 yards, 2:07	
SOUTHEAST drive sta	rt at 09:53.	
1-10 SE 28	ZIMMERER, Zac pass complete to KIRCHHEFER, Josh for 1 yard to the SE29 (DAVIS, Dustin).	
2-9 SE 29	SOMSEN, Wyatt rush for 31 yards to the CO40, 1ST DOWN SE (LINFORD, Colter), PENALTY SE	R1
	holding 10 yards to the 50 yardline.	
1-20 SE 50		
1-10 SE 50	EASTON, Skyler rush for no gain to the 50 yardline (TEICHERT, Brig.; JOHNSON, Jordan).	
2-10 SE 50	SOMSEN, Wyatt rush for loss of 1 yard to the SE49 (PETERSEN, Jace).	Do
3-11 SE 49	EASTON, Skyler rush for 31 yards to the CO20, 1ST DOWN SE (LINFORD, Colter; TEICHERT,	R2
1 10 00 20	Tenor). KIRCHHEFER,Josh rush for loss of 2 yards to the CO22 (JOHNSON, Jordan).	
1-10 CO 20 2-12 CO 22	EASTON, Skyler rush for no gain to the CO22 (TEICHERT, Bron.;NATE, Cody).	
3-12 CO 22	ZIMMERER, Zac pass incomplete to MILLER, Cody (LINFORD, Colter).	
4-12 CO 22	EISENBARTH, Zach rush for 18 yards to the CO4, 1ST DOWN SE (PETERSEN, Jace; TEICHERT,	R3
412 00 22	Bron.).	110
1-G CO 04	EASTON, Skyler rush for 4 yards to the CO0, TOUCHDOWN, clock 07:38.	
1-G CO 03	HUMPHREY, S kick attempt good.	
	Southeast 7, Cokeville 0	
	10 plays, 72 yards, 2:15	
	HUMPHREY, S kickoff 20 yards to the CO40, downed.	
COKEVILLE drive star	t at 07:38.	
1-10 CO 40	DAVIS, Dustin rush for 2 yards to the CO42 (LESSARD, John).	
2-8 CO 42	PETERSEN, Jace rush for 11 yards to the SE47, 1ST DOWN CO (ZIMMERER, Zac;HUMPHREY, S).	R1
1-10 SE 47	TEICHERT, Brig. rush for 5 yards to the SE42 (SOMSEN, Wyatt; JINKS, Travis).	
2-5 SE 42	TEICHERT, Bron. rush for 42 yards to the SE0, 1ST DOWN CO, TOUCHDOWN, clock 06:00.	R2
1-G SE 03	JOHNSON, Jordan kick attempt good.	
	Cokeville 7, Southeast 7 4 plays, 60 yards, 1:38	
	JOHNSON, Jordan kickoff 45 yards to the SE15, MILLER, Cody return 5 yards to the SE20	
	(DAVIS, Dustin).	
SOUTHEAST drive sta		
1-10 SE 20	SOMSEN, Wyatt rush for loss of 1 yard to the SE19 (DAVIS, Dustin).	
2-11 SE 19	ZIMMERER, Zac rush for loss of 1 yard to the SE18 (JOHNSON, Jordan).	
3-12 SE 18	Timeout Southeast, clock 04:31.	
3-12 SE 18	ZIMMERER, Zac rush for loss of 2 yards to the SE16 (TEICHERT, Bron.;NATE, Cody).	
4-14 SE 16	ZIMMERER, Zac punt 40 yards to the CO44, TEICHERT, Brig. return 20 yards to the SE36	
	(HUMPHREY, S).	
	3 plays, minus 4 yards, 2:12	
COKEVILLE drive star		
1-10 SE 36	TEICHERT, Bron. rush for 14 yards to the SE22, 1ST DOWN CO (KIRCHHEFER, Josh).	R3
1-10 SE 22	DAVIS, Dustin rush for 1 yard to the SE21 (LESSARD, John).	
2-9 SE 21	PETERSEN, Jace rush for 6 yards to the SE15 (HUMPHREY, S;JINKS, Travis).	_
3-3 SE 15	TEICHERT, Bron. rush for 7 yards to the SE8, 1ST DOWN CO (KIRCHHEFER, Josh).	R4
1-G SE 08	TEICHERT, Bron. rush for 1 yard to the SE7 (EASTON, Skyler;STEES, Colton).	
2-G SE 07	TEICHERT, Bron. rush for loss of 3 yards to the SE10 (RUTT, Austin).	
3-G SE 10	PETERSEN, Jace rush for 6 yards to the SE4 (ZIMMERER, Zac;HUMPHREY, S).	
4-G SE 04	PETERSEN, Jace pass incomplete to TEICHERT, Brig. (KIRCHHEFER, Josh).	
	8 plays, 32 yards, 3:32	
SOUTHEAST drive sta	IT at 00:16. ZIMMEDED Zoo ruch for 5 yorde to the SEQ (TEICHEDT, Brig.)	

		00111010	J		0 - 0	(	••••••	g.//					
END OF 1st QUARTER: Cokeville 7, Southeast 7													
							•						
		Time		1st D	owns		Conve	ersions					
Quarter Summary	Score	Poss	R	Р	Х	Т	3rd	4th	Rushing	Passing	Penalties		
Southeast	7	04:43	3	0	0	3	1-3	1-1	12-82	1-2-0-1	1-10		
Cokeville	7	07:17	4	0	0	4	1-3	0-1	14-100	0-1-0-0	0-0		

## Play-by-Play Summary (2nd quarter) Southeast vs Cokeville (Nov 12, 2011 at Laramie, Wyo.)

2-5 SE 09	Start of 2nd quarter, clock 12:00.	
2-5 SE 09	ZIMMERER, Zac pass incomplete to SOMSEN, Wyatt.	
3-5 SE 09	EASTON, Skyler rush for loss of 2 yards to the SE7 (TEICHERT, Bron.).	
4-7 SE 07	ZIMMERER, Zac punt 36 yards to the SE43, fair catch by TEICHERT, Brig 3 plays, 3 yards, 1:01	
COKEVILLE drive star		
1-10 SE 43	PETERSEN, Jace rush for 2 yards to the SE41, fumble by PETERSEN, Jace recovered by CO	
2-8 SE 41	TEAM at SE41. PETERSEN, Jace rush for 17 yards to the SE24, 1ST DOWN CO (ZIMMERER, Zac;LESSARD, John).	R5
1-10 SE 24	TEICHERT, Bron. rush for 7 yards to the SE17 (KIRCHHEFER, Josh).	110
2-3 SE 17	PETERSEN, Jace rush for 16 yards to the SE1, 1ST DOWN CO (ZIMMERER, Zac).	R6
1-G SE 01	TEICHERT, Bron. rush for no gain to the SE1 (EASTON, Skyler;HUMPHREY, S).	
2-G SE 01 2-G SE 01	Timeout Cokeville, clock 08:46. Timeout Southeast, clock 08:46.	
2-G SE 01 2-G SE 01	PETERSEN, Jace rush for 1 yard to the SE0, TOUCHDOWN, clock 08:41.	
1-G SE 03	JOHNSON, Jordan kick attempt good.	
	Cokeville 14, Southeast 7	
	6 plays, 43 yards, 2:34	
	JOHNSON, Jordan kickoff 51 yards to the SE9, ZIMMERER, Zac return 26 yards to the SE35 (NATE, Cody;JOHNSON, Jordan).	
SOUTHEAST drive sta		
1-10 SE 35	ZIMMERER, Zac rush for loss of 6 yards to the SE29 (NATE, Cody;PETERSEN, Jace).	
2-16 SE 29	SOMSEN, Wyatt rush for 1 yard to the SE30 (TEICHERT, Bron.;NATE, Cody).	
3-15 SE 30	EASTON, Skyler rush for 2 yards to the SE32 (JOHNSON, Jordan).	
4-13 SE 32	ZIMMERER, Zac punt 25 yards to the CO43, TEICHERT, Brig. return 4 yards to the CO47 (EASTON, Skyler).	
	3 plays, minus 3 yards, 2:13	
COKEVILLE drive star		
1-10 CO 47	TEICHERT, Brig. rush for 4 yards to the SE49 (EASTON, Skyler).	
2-6 SE 49 3-7 CO 50	TEICHERT, Bron. rush for loss of 1 yard to the 50 yardline (PRESTON, Jacob). PETERSEN, Jace pass incomplete to TEICHERT, Brig	
4-7 CO 50	DAVIS, Dustin punt 39 yards to the SE11, fair catch by MILLER, Cody.	
	3 plays, 3 yards, 1:17	
SOUTHEAST drive sta		
1-10 SE 11 2-10 SE 11	ZIMMERER, Zac pass incomplete to EASTON, Skyler. EASTON, Skyler rush for loss of 3 yards to the SE8 (TEICHERT, Brig.;DAVIS, Dustin).	
3-13 SE 08	PENALTY SE delay of game 4 yards to the SE4.	
3-17 SE 04	Timeout Southeast, clock 04:16.	
3-17 SE 04	SOMSEN, Wyatt rush for 2 yards to the SE6 (JOHNSON, Jordan).	
4-15 SE 06	ZIMMERER, Zac punt 33 yards to the SE39. 3 plays, minus 5 yards, 1:37	
COKEVILLE drive star		
1-10 SE 39	PETERSEN, Jace rush for loss of 2 yards to the SE41 (PRESTON, Jacob).	
2-12 SE 41	TEICHERT, Bron. rush for loss of 1 yard to the SE42 (RUTT, Austin).	
3-13 SE 42	PENALTY CO delay of game 5 yards to the SE47.	
3-18 SE 47 4-8 SE 37	TEICHERT, Bron. rush for 10 yards to the SE37 (JINKS, Travis;EASTON, Skyler). PETERSEN, Jace pass intercepted by ZIMMERER, Zac at the SE8, ZIMMERER, Zac return 31	
40 0201	yards to the SE39 (PETERSEN, Jace).	
	4 plays, 2 yards, 2:26	
SOUTHEAST drive sta		
1-10 SE 39 2-8 SE 41	ZIMMERER, Zac pass complete to EASTON, Skyler for 2 yards to the SE41 (DAVIS, Dustin). ZIMMERER, Zac pass complete to PRESTON, Jacob for 9 yards to the 50 yardline, 1ST DOWN SE	P4
	(DAVIS, Dustin).	14
1-10 SE 50	PENALTY SE unsportsmanlike conduct 15 yards to the SE35.	
Pen for calling timeout v 1-25 SE 35	with none left. ZIMMERER, Zac pass incomplete to MILLER, Cody.	
2-25 SE 35	ZIMMERER, Zac pass incomplete to MILLER, Cody. ZIMMERER, Zac pass complete to SOMSEN, Wyatt for 4 yards to the SE39 (TEICHERT,	
	Brig.;JOHNSON, Jordan).	
	End of half, clock 00:00.	
	4 plays, 0 yards, 1:08 END OF 2nd QUARTER: Cokeville 14, Southeast 7	
	END OF ZHU QUARTER. COREVINE 14, JUUNIEASLI	
	Time 1st Downs Conversions	

		Time		1st D	owns		Conve	rsions			
Quarter Summary	Score	Poss	R	Р	Х	Т	3rd	4th	Rushing	Passing	Penalties
Southeast	0	05:43	0	1	0	1	0-3	0-0	6-(-6)	3-6-0-15	2-19
Cokeville	7	06:17	2	0	0	2	0-2	0-1	11-53	0-2-1-0	1-5

# Play-by-Play Summary (3rd quarter) Southeast vs Cokeville (Nov 12, 2011 at Laramie, Wyo.)

		Start of 3rd quarter, clock 12:00.						
3-21	SE 39	CO ball on CO40.						
0 21	02 00	JOHNSON, Jordan kickoff 60 yards to the SE0, touchback.						
SOUTH	EAST drive sta							
	SE 20	ZIMMERER, Zac rush for 18 yards to the SE38, 1ST DOWN SE (FISCUS, J.;DAVIS, Dustin).	R5					
1-10	1-10 SE 38 SOMSEN, Wyatt rush for 7 yards to the SE45 (TEICHERT, Tenor).							
2-3								
		illegal block 11 yards to the CO49.						
	CO 49	1st and 10.						
	CO 49	SOMSEN, Wyatt rush for loss of 1 yard to the 50 yardline (TEICHERT, Brig.).						
	SE 50	ZIMMERER, Zac rush for 4 yards to the CO46 (TEICHERT, Tenor).	_					
3-7	CO 46	ZIMMERER, Zac rush for 29 yards to the CO17, 1ST DOWN SE (TEICHERT, Tenor).	R7					
	CO 17	SOMSEN, Wyatt rush for 1 yard to the CO16 (TEICHERT, Brig.;COOK, Brendon).						
2-9	CO 16	EASTON, Skyler rush for 13 yards to the CO3, 1ST DOWN SE (FISCUS, J.;PETERSEN, Jace).	R8					
1-G	CO 03	Timeout Southeast, clock 08:44.						
1-G	CO 03	SOMSEN, Wyatt rush for 2 yards to the CO1 (COOK, Brendon).						
2-G	CO 01	PENALTY SE false start 5 yards to the CO6.						
2-G	CO 06	SOMSEN, Wyatt rush for 1 yard to the CO5 (NATE, Cody; JOHNSON, Jordan).						
3-G 4-G	CO 05 CO 05	EASTON, Skyler rush for no gain to the CO5 (TEICHERT, Brig.).						
4-G 4-G	CO 05 CO 05	Timeout Southeast, clock 07:08. ZIMMERER, Zac pass complete to EISENBARTH,Zach for 5 yards to the CO0, TOUCHDOWN, clock						
4-0	0005	07:03.						
1-G	CO 03	HUMPHREY, S kick attempt failed.						
	00.00	Cokeville 14, Southeast 13						
		12 plays, 80 yards, 4:57						
		HUMPHREY, S kickoff 36 yards to the CO24, TEICHERT, Brig. return 23 yards to the CO47						
		(KIRCHHEFER, Josh).						
COKEV	ILLE drive sta	rt at 07:03.						
	1-10 CO 47	PETERSEN, Jace rush for 6 yards to the SE47 (EASTON, Skyler).						
:	2-4 SE 47	TEICHERT, Brig. rush for 6 yards to the SE41, 1ST DOWN CO (EISENBARTH, Zach; SOMSEN, Wyatt).	R7					
	1-10 SE 41	TEICHERT, Bron. rush for no gain to the SE41 (STEES, Colton).						
:	2-10 SE 41	DAVIS, Dustin rush for 4 yards to the SE37 (RUTT, Austin;SOMSEN, Wyatt).						
:	3-6 SE 37	PETERSEN, Jace pass incomplete to FISCUS, J. (ZIMMERER, Zac).						
	4-6 SE 37	DAVIS, Dustin punt 37 yards to the SE0, touchback.						
		5 plays, 16 yards, 2:22						
	EAST drive sta							
	SE 20	EASTON, Skyler rush for loss of 1 yard to the SE19 (JOHNSON, Jordan;NATE, Cody).						
2-11	SE 19	EASTON, Skyler rush for 1 yard to the SE20, fumble forced by NATE, Cody, fumble by						
		EASTON, Skyler recovered by CO FISCUS, J. at SE34.						
		2 plays, 14 yards, 0:43						
	ILLE drive sta							
	1-10 SE 34	TEICHERT, Bron. rush for 2 yards to the SE32 (PRESTON, Jacob;STEES, Colton). PETERSEN, Jace rush for 3 yards to the SE29 (RUTT, Austin:HUMPHREY, S).						
	2-8 SE 32 3-5 SE 29	DAVIS, Dustin rush for 6 yards to the SE29 (RUTT, Austin; HUMPHREY, S).	R8					
	3-5 SE 29 1-10 SE 23	TEICHERT, Brig. rush for 6 yards to the SE17 (SOMSEN, Wyatt).	КŐ					
	2-4 SE 17	TEICHERT, Brig. rush for 3 yards to the SE17 (SOMSEN, Wyait).						
	3-1 SE 17	PETERSEN, Jace rush for 11 yards to the SE3, fumble forced by KIRCHHEFER, Josh, fumble by	R9					
		PETERSEN, Jace recovered by CO TEAM at SE2, 1ST DOWN CO.	113					
	1-G SE 02	TEICHERT, Bron. rush for 1 yard to the SE1 (PRESTON, Jacob).						
	2-G SE 01	PETERSEN, Jace rush for 1 yard to the SE0, TOUCHDOWN, clock 00:25.						
	1-G SE 03	JOHNSON, Jordan kick attempt good.						
		Cokeville 21, Southeast 13						
		8 plays, 34 yards, 3:33						
		JOHNSON, Jordan kickoff 60 yards to the SE0, touchback.						
SOUTH	EAST drive sta	art at 00:25.						
1 10	SE 20	ZIMMERER, Zac rush for loss of 1 yard to the SE19 (PETERSEN, Jace;TOOMER, Tyrel).						

1-10 SE 20	ZIMMERER, Zac rush for loss of 1 yard to the SE19 (PETERSEN, Jace; TOOMER, Tyrel).
	END OF 3rd QUARTER: Cokeville 21, Southeast 13

		Time		1st D	owns		Conve	rsions			
Quarter Summary	Score	Poss	R	Р	Х	Т	3rd	4th	Rushing	Passing	Penalties
Southeast	6	06:05	4	0	0	4	1-2	1-1	14-104	1-1-0-5	2-16
Cokeville	7	05:55	3	0	0	3	2-3	0-0	12-50	0-1-0-0	0-0

## Play-by-Play Summary (4th quarter) Southeast vs Cokeville (Nov 12, 2011 at Laramie, Wyo.)

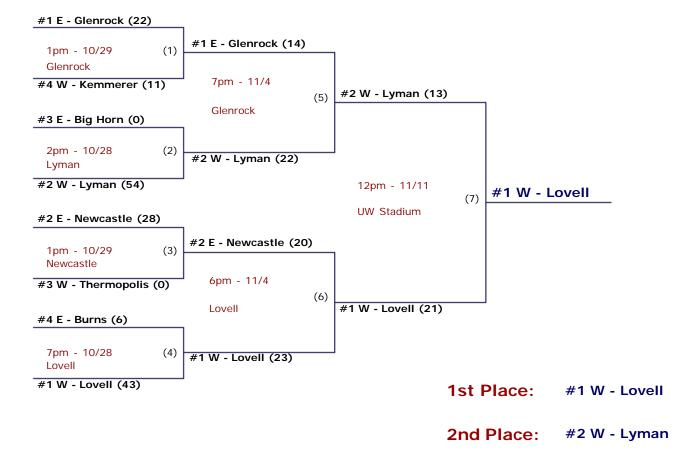
2-11 SE 19 2-11 SE 19 3-11 SE 19 4-11 SE 19	Start of 4th quarter, clock 12:00. SOMSEN, Wyatt rush for no gain to the SE19 (TEICHERT, Brig.;TEICHERT, Bron.). ZIMMERER, Zac rush for no gain to the SE19 (TEICHERT, Bron.;JOHNSON, Jordan). ZIMMERER, Zac punt 73 yards to the CO8, downed.	
	3 plays, minus 1 yard, 2:02	
COKEVILLE drive star		
1-10 CO 08 2-6 CO 12	PETERSEN, Jace rush for 4 yards to the CO12 (EASTON, Skyler;RUTT, Austin). TEICHERT, Bron. rush for 2 yards to the CO14 (STEES, Colton), PENALTY SE face mask 5 yards to the CO19, 1ST DOWN CO.	X10
1-10 CO 19 1-10 CO 19 1-10 CO 37	1st and 10. TEICHERT, Brig. rush for 18 yards to the CO37, 1ST DOWN CO (SOMSEN, Wyatt). PETERSEN, Jace rush for 7 yards to the CO44 (LESSARD, John).	R11
2-3 CO 44 3-2 CO 45 4-1 CO 46	PETERSEN, Jace rush for 1 yard to the CO45 (PRESTON, Jacob). TEICHERT, Bron. rush for 1 yard to the CO46 (STEES, Colton;EASTON, Skyler). PETERSEN, Jace rush for 2 yards to the CO48, 1ST DOWN CO (SOMSEN, Wyatt;WILLIAMS, Nick).	R12
1-10 CO 48 2-7 SE 49	TEICHERT, Brig. rush for 3 yards to the SE49 (HUMPHREY, S). PETERSEN, Jace rush for 8 yards to the SE41 (EASTON, Skyler;HUMPHREY, S), PENALTY CO holding 15 yards to the CO44.	
2-14 CO 44 2-14 CO 44 3-8 CO 50	2nd and 14. PETERSEN, Jace rush for 6 yards to the 50 yardline (EISENBARTH,Zach;STEES, Colton). PETERSEN, Jace pass incomplete to TEICHERT, Brig.	
4-8 CO 50	DAVIS, Dustin punt 38 yards to the SE12, out-of-bounds.	
SOUTHEAST drive sta	11 plays, 42 yards, 4:57	
1-10 SE 12	EASTON, Skyler rush for 9 yards to the SE21 (TEICHERT, Bron.).	
2-1 SE 21	SOMSEN, Wyatt rush for 3 yards to the SE24, 1ST DOWN SE (TEICHERT, Bron.).	R9
1-10 SE 24	ZIMMERER, Zac rush for 15 yards to the SE39 (TEICHERT, Brig.), PENALTY SE holding 3 yards	
	to the SE21, NO PLAY.	
1-13 SE 21	SOMSEN, Wyatt pass intercepted by LINFORD, Colter at the SE27, LINFORD, Colter return 2 yards to the SE25 (LESSARD, John).	
	3 plays, 9 yards, 1:06	
COKEVILLE drive star 1-10 SE 25		
	DAVIS, Dustin rush for loss of 3 yards to the SE28 (SOMSEN, Wyatt).	
2-13 SE 28	Timeout Cokeville, clock 04:12.	
2-13 SE 28	PETERSEN, Jace rush for 5 yards to the SE23 (EASTON, Skyler;HUMPHREY, S).	D10
3-8 SE 23	TEICHERT, Bron. rush for 17 yards to the SE6, 1ST DOWN CO (ZIMMERER, Zac).	R13
1-G SE 06	TEICHERT, Bron. rush for 1 yard to the SE5 (EASTON, Skyler;STEES, Colton).	
2-G SE 05	PETERSEN, Jace rush for 5 yards to the SE0, TOUCHDOWN, clock 01:57.	
1-G SE 03	JOHNSON, Jordan kick attempt good.	
	Cokeville 28, Southeast 13 5 plays, 25 yards, 2:30	
	JOHNSON, Jordan kickoff 26 yards to the SE34, KIRCHHEFER, Josh return 0 yards to the SE34 (TEICHERT, Bron.).	
SOUTHEAST drive sta		
1-10 SE 34 2-3 SE 41	ZIMMERER, Zac pass complete to PRESTON, Jacob for 7 yards to the SE41 (TOOMER, Tyrel).	
	ZIMMERER, Zac pass incomplete to MILLER, Cody. ZIMMERER, Zac pass incomplete to EISENBARTH,Zach.	
3-3 SE 41 4-3 SE 41	ZIMMERER, Zac pass incomplete to PRESTON, Jacob.	
4-5 SE 41	4 plays, 7 yards, 0:18	
COKEVILLE drive star		
1-10 SE 41	PETERSEN, Jace rush for 7 yards to the SE34 (EISENBARTH,Zach).	
2-3 SE 34	PETERSEN, Jace rush for 2 yards to the SE32 (EASTON, Skyler).	
3-1 SE 32	Timeout Southeast, clock 00:50.	
3-1 SE 32	PETERSEN, Jace rush for 13 yards to the SE19, 1ST DOWN CO (RUTT, Austin).	R14
1-10 SE 19	TEAM rush for loss of 2 yards to the SE21.	
	End of game, clock 00:00.	
	4 plays, 20 yards, 1:32	
	FINAL SCORE: Cokeville 28, Southeast 13	
Quarter Sumn	Time 1st Downs Conversions nary Score Poss R P X T 3rd 4th Rushing Passing Penalties	

		Time		1st D	owns		Conve	rsions			
Quarter Summary	Score	Poss	R	Р	Х	Т	3rd	4th	Rushing	Passing	Penalties
Southeast	0	03:01	1	0	0	1	0-2	0-1	4-12	1-5-1-7	2-8
Cokeville	7	08:59	4	0	1	5	2-4	1-1	19-97	0-1-0-0	1-15



# 2011 State 2A Football Championship Bracket





#### Box Score (Final) The Automated ScoreBook Lyman vs Lovell (Nov 11, 2011 at Laramie, Wyo.)

Score by Quarters	1	2	3	4	Total
Lyman	0	0	7	6	13
Lovell	6	15	0	0	21

#### Qtr Time Scoring play

1st	07:34	BD - COLLINS,Dino 12 yd run (SAVAGE,Cody kick failed), 10-86 7:26
2nd	03:40	BD - COLLINS,Dino 3 yd run (COLLINS,Dino rush), 17-92 6:13
	01:06	BD - GRANT, Nathan 17 yd run (SAVAGE, Cody kick), 3-47 1:01
3rd	08:23	EA - HOLMSTROM,G. 24 yd pass from EYRE,Wade (JAGGI,Nathan kick), 10-80 3:37
4th	02:40	EA - BRADSHAW,B. 1 yd run (EYRE,Wade pass failed), 8-52 1:10

	EA	BD
FIRST DOWNS	20	20
RUSHES-YARDS (NET)	32-85	49-191
PASSING YDS (NET)	301	170
Passes Att-Comp-Int	39-24-1	23-12-1
TOTAL OFFENSE PLAYS-YARDS	71-386	72-361
Fumble Returns-Yards	0-0	0-0
Punt Returns-Yards	2-16	0-0
Kickoff Returns-Yards	2-71	2-37
Interception Returns-Yards	1-4	1-7
Punts (Number-Avg)	0-0.0	3-35.3
Fumbles-Lost	3-3	1-1
Penalties-Yards	6-58	10-97
Possession Time	21:50	41:10
Third-Down Conversions	3 of 10	10 of 17
Fourth-Down Conversions	1 of 6	0 of 1
Red-Zone Scores-Chances	2-3	3-4
Sacks By: Number-Yards	1-9	2-14

RUSHING: Lyman-BRADSHAW, B. 14-59; STOKES, Kyle 6-16; MAGALOGO, Tui 6-12; TAYLOR, Cisco 1-5; EYRE, Wade 5-minus 7. Lovell-COLLINS, Dino 33-138; GRANT, Nathan 6-40; HULTGREN, Dylan 4-10; GRANT, Mark 4-7; TEAM 2-minus 4.

PASSING: Lyman-EYRE, Wade 24-38-0-301; MAGALOGO, Tui 0-1-1-0. Lovell-HULTGREN, Dylan 12-23-1-170.

RECEIVING: Lyman-TAYLOR,Cisco 8-112; HOLMSTROM,G. 5-69; STOKES,Kyle 4-57; WALKER,Skyler 4-28; BRADSHAW,B. 3-35. Lovell-MCARTHUR,Colin 4-87; HINCKLEY,Hunter 2-34; MAY,McKayan 2-24; COLLINS,Dino 2-17; SAVAGE,Cody 2-8.

INTERCEPTIONS: Lyman-WINGELETH, Bobby 1-4. Lovell-MCARTHUR, Colin 1-7.

FUMBLES: Lyman-EYRE, Wade 1-1; BRADSHAW, B. 1-1; MAGALOGO, Tui 1-1. Lovell-COLLINS, Dino 1-1.

Lyman (9-2) vs. Lovell (11-0) Date: Nov 11, 2011 • Site: Laramie, Wyo. • Stadium: War Memorial Attendance:

Kickoff time: Noon • End of Game: 2:22 • Total elapsed time: 2:22 Officials: Temperature: • Wind: • Weather: SACKS (UA-A): Lyman-ROLLINS, Dustin 1-0; HOLMSTROM, Grant 1-0. Lovell-GRANT, Mark 1-0; COLLINS, Dino 1-0.

TACKLES (UA-A): Lyman-STOKES,Kyle 8-9; JAGGI,Nathan 10-6; BLUEMEL,Bryce 1-8; WINGELETH,Bobby 4-1; SCHOFIELD,D. 3-2; CLARKE,Gus 2-2; NIEDERER,Ryan 0-4; ROLLINS,Dustin 3-0; BRADSHAW,Landen 2-1; WALK,Kaiden 1-2; BRADSHAW,B. 0-3; TAYLOR,Cisco 2-0; REIS,Nick 1-1; HOLMSTROM,Grant 1-0; BETTINSEN,Chase 0-1. Lovell-PICKETT,Dillon 3-9; HOPKIN,Brigham 6-4; MCARTHUR,Colin 4-4; MAY,McKayan 4-3; GRANT,Mark 4-2; COLLINS,Dino 4-1; MONTANEZ,AJ 1-4; HINCKLEY,Hunter 2-2; MOODY,Eli 2-2; SAVAGE,Cody 0-3; MCCOLLAM,Ritch 0-3; ANGELL,Garrett 1-1; ELLIS,Austin 0-2; GRANT,Nathan 1-0; BECK,Adam 0-1; CLARK,Ryan 0-1.

Lyman: 1-TAYLOR,Cisco, 2-STOKES,Kyle, 3-SCHOFIELD,D., 4-HOLMSTROM,Grant, 5-JAGGI,Nathan, 6-MAGALOGO,Tui, 7-HOLMSTROM,G., 11-BRADSHAW,Landen, 13-EYRE,Wade, 17-BETTINSEN,Chase, 31-BLUEMEL,Bryce, 33-WINGELETH,Bobby, 37-ROLLINS,Dustin, 44-BRADSHAW,B., 55-WALK,Kaiden, 56-REIS,Nick, 65-NIEDERER,Ryan, 67-CLARKE,Gus, 88-WALKER,Skyler.

Lovell: 3-GRANT,Nathan, 11-SAVAGE,Cody, 12-HULTGREN,Dylan, 23-BECK,Adam, 26-MAY,McKayan, 27-MCARTHUR,Colin, 32-PICKETT,Dillon, 33-CLARK,Ryan, 34-COLLINS,Dino, 41-HOPKIN,Brigham, 53-MOODY,Eli, 69-ANGELL,Garrett, 75-MONTANEZ,AJ, 80-GRANT,Mark, 81-ELLIS,Austin, 82-HINCKLEY,Hunter, 85-MCCOLLAM,Ritch.

#### Scoring Summary (Final) The Automated ScoreBook Lyman vs Lovell (Nov 11, 2011 at Laramie, Wyo.)

Lyman (9-2) vs. Lovell (11-0) Date: Nov 11, 2011 • Site: Laramie, Wyo. • Stadium: War Memorial Attendance:

Score by Quarters	1	2	3	4	Total
Lyman	0	0	7	6	13
Lovell	6	15	0	0	21

Qtr	Time	Scoring Play	V-H
1st	07:34	BD - COLLINS, Dino 12 yd run (SAVAGE, Cody kick failed), 10-86 7:26	0 - 6
2nd	03:40	BD - COLLINS, Dino 3 yd run (COLLINS, Dino rush), 17-92 6:13	0 - 14
	01:06	BD - GRANT,Nathan 17 yd run (SAVAGE,Cody kick), 3-47 1:01	0 - 21
3rd	08:23	EA - HOLMSTROM,G. 24 yd pass from EYRE,Wade (JAGGI,Nathan kick), 10-80 3:37	7 - 21
4th	02:40	EA - BRADSHAW,B. 1 yd run (EYRE,Wade pass failed), 8-52 1:10	13 - 21

Kickoff time: Noon • End of Game: 2:22 • Total elapsed time: 2:22 Officials:

Temperature: • Wind: • Weather:

## Team Statistics (Final) The Automated ScoreBook Lyman vs Lovell (Nov 11, 2011 at Laramie, Wyo.)

	EA	BD
FIRST DOWNS	20	20
Rushing	3	10
Passing	14	9
Penalty	3	1
NET YARDS RUSHING	85	191
Rushing Attempts	32	49
Average Per Rush	2.7	3.9
Rushing Touchdowns	1	3
Yards Gained Rushing	106	209
Yards Lost Rushing	21	18
NET YARDS PASSING	301	170
Completions-Attempts-Int	24-39-1	12-23-1
Average Per Attempt	7.7	7.4
Average Per Completion	12.5	14.2
Passing Touchdowns	12.5	0
TOTAL OFFENSE YARDS	386	361
Total offense plays	71	72
Average Gain Per Play	5.4	5.0
Fumbles: Number-Lost	3-3	5.0 1-1
Penalties: Number-Yards	6-58	10-97
PUNTS-YARDS	0-8	3-106
Average Yards Per Punt	0.0	35.3
Net Yards Per Punt	0.0	30.0
Inside 20		
50+ Yards	0	0
Touchbacks	0	0
	0	0
Fair catch KICKOFFS-YARDS	2-109	4-243
Average Yards Per Kickoff Net Yards Per Kickoff	54.5	60.8 33.0
Touchbacks	36.0	33.0
	0 2-16-0	_
Punt returns: Number-Yards-TD		0-0-0
Average Per Return Kickoff returns: Number-Yds-TD	8.0	0.0
	2-71-0	2-37-0
Average Per Return	35.5	18.5 1-7-0
Interceptions: Number-Yds-TD	1-4-0	
Fumble Returns: Number-Yds-TD	0-0-0	0-0-0
Miscellaneous Yards	0	0
Possession Time	21:50	41:10
1st Quarter	4:10	10:50
2nd Quarter	4:16	10:44
3rd Quarter	9:00	9:00
4th Quarter	4:24	10:36
Third-Down Conversions	3 of 10	10 of 17
Fourth-Down Conversions	1 of 6	0 of 1
Red-Zone Scores-Chances	2-3	3-4
Touchdowns	2-3	3-4
Field goals	0-3	0-4
Sacks By: Number-Yards	1-9	2-14
PAT Kicks	1-1	1-2
Field Goals	0-0	0-1

#### Individual Statistics (Final) The Automated ScoreBook Lyman vs Lovell (Nov 11, 2011 at Laramie, Wyo.)

#### Lyman

#### Lovell

Rushing	No.	Gain L			TD	Lg	Avg	Rushing		Gain L		Net			Avg
BRADSHAW,B.	14	62	3	59	1	13	4.2	COLLINS,Dino	33	143	5	138		15	4.2
STOKES,Kyle	6	16	0	16	0	5	2.7	GRANT,Nathan	6	40	0	40		17	6.7
MAGALOGO,Tui	6	13	1	12	0	7	2.0	HULTGREN, Dylan	4	19	9	10	0	9	2.5
TAYLOR,Cisco	1	5	0	5	0	5	5.0	GRANT,Mark	4	7	0	7	0	4	1.8
EYRE,Wade	5	10	17	-7	0	5	-1.4	TEAM	2	0	4	-4	0		-2.0
Totals	32	106	21	85	1	13	2.7	Totals	49	209	18	191	3	17	3.9
Passing		A-I	Yds	TD	Lor	ng	Sack	Passing	С	-A-I	Yds	s TD	Lon	g S	back
EYRE,Wade	24-3	38-0	301	1		30	2	HULTGREN, Dylan		-23-1	170			1	1
MAGALOGO,Tui		1-1	0	0		0	0	Totals	12	-23-1	170	0 C	3	1	1
Totals	24-3	39-1	301	1	(	30	2								
Receiving	No.	Yard	s TI	ΣL	Long			Receiving	No			DI	Long		
TAYLOR,Cisco	8	11	2 (	0	30			MCARTHUR,Colin	2	4 8	37	0	31		
HOLMSTROM,G.	5	6	9	1	24			HINCKLEY,Hunter	2	<u>2</u> 3	84	0	29		
STOKES,Kyle	4	5	7 (	0	28			MAY,McKayan	2		24	0	14		
WALKER,Skyler	4	2	8 (	0	11			COLLINS,Dino	2	<u>2</u> 1	7	0	19		
BRADSHAW,B.	3	3	5 (	0	27			SAVAGE,Cody	2	2	8	0	8		
Totals	24	30	1	1	30			Totals	12	2 17	0	0	31		
Punting	No.	Yds	Avg	Lor	ng	In20	тв	Punting	No.	Yds	Avo	g Lo	ng l	n20	ТВ
TEAM	0	8	0.0		8	0	0	SAVAGE,Cody	3	106	35.3	3	37	0	C
JAGGI,Nathan	0	0	0.0		0	0	0	Totals	3	106	35.3	3	37	0	C
Totals	0	8	0.0		8	0	0								
	Ρι	unt	Kic	koff	I	ntero	cept		P	unt	Ki	ckoff	Ir	nterco	ept
Returns	No Ye	ds Lg	No Yo	ds L	Lg No	) Yd	s Lg	Returns	No Y	′ds Lg	No Y		Lg No	Yds	Lg
WINGELETH, Bobby	2 ′	16 11	0	0	0 1	4	4 4	MONTANEZ,AJ	0	0 0	1	24 2	24 0	0	0
TAYLOR, Cisco	0	0 0			47 C	) (	0 0	MCARTHUR, Colin	0	0 0			13 1	7	7
Totals	2 ′	16 11	27	71 4	47 1	4	4 4	Totals	0	0 0	2	37 2	24 1	7	7
Field goals	Qtr	Time	Dist		Res	ult		Field goals	Qtr	Time	Dist		Resu	ılt	
								SAVAGE,Cody	4th	11:00	37 ya	ards	Miss	ed	
Kickoffs	No.	Yards		vg	тв	ов		Kickoffs	No.	Yards		Avg	тв	OB	
BETTINSEN,Chase	2	109	54	.5	0	0		SAVAGE,Cody	4	243	6	8.0	2	0	
All-purpose	Run		KR	PR			Total	All-purpose	Rur		KR	PR	IR	т	otal
TAYLOR,Cisco	5	112	71	0	(	)	188	COLLINS, Dino	138	3 17	0	0	-		155
BRADSHAW,B.	59	35	0	0	(	)	94	MCARTHUR,Colin	(	) 87	13	0	7		107
STOKES,Kyle	16	57	0	0	(	)	73	GRANT,Nathan	40	0 0	0	0	0		40
HOLMSTROM,G.	0	69	0	0	(	)	69	HINCKLEY, Hunter	(	) 34	0	0	0		34

FUMBLES: Lyman-EYRE, Wade 1-1; BRADSHAW, B. 1-1; MAGALOGO, Tui 1-1. Lovell-COLLINS, Dino 1-1.

#### Defensive Statistics (Final) The Automated ScoreBook Lyman vs Lovell (Nov 11, 2011 at Laramie, Wyo.)

##	Lyman	Solo	Ast	Total	Sacks-Yds	TFL-Yds	FF	FR-Yds	Int-Yds	BrUp	Blks	QBH
2	STOKES,Kyle	8	9	17	-	1.0-4	1	1-0	-	-	-	-
5	JAGGI,Nathan	10	6	16	-	1.0-2	-	-	-	-	-	-
31	BLUEMEL,Bryce	1	8	9	-	0.5-1	-	-	-	-	-	-
33	WINGELETH, Bobby	4	1	5	-	-	-	-	1-4	-	-	-
3	SCHOFIELD,D.	3	2	5	-	-	-	-	-	-	-	-
67	CLARKE,Gus	2	2	4	-	-	-	-	-	-	-	-
65	NIEDERER,Ryan	0	4	4	-	-	-	-	-	-	-	-
37	ROLLINS, Dustin	3	0	3	1.0-0	-	-	-	-	-	-	-
11	BRADSHAW,Landen	2	1	3	-	-	-	-	-	-	-	-
55	WALK,Kaiden	1	2	3	-	-	-	-	-	-	-	-
44	BRADSHAW,B.	0	3	3	-	0.5-0	-	-	-	-	-	-
1	TAYLOR,Cisco	2	0	2	-	-	-	-	-	-	-	-
56	REIS,Nick	1	1	2	-	-	-	-	-	-	-	-
4	HOLMSTROM, Grant	1	0	1	1.0-9	1.0-9	-	-	-	-	-	-
17	BETTINSEN,Chase	0	1	1	-	-	-	-	-	-	-	-
7	HOLMSTROM,G.	0	0	0	-	-	-	-	-	1	-	-
	Totals	38	40	78	2.0-9	4.0-16	1	1-0	1-4	1	0	0
##		Sala	Act	Total	Sacks-Vds		CC		Int-Vdc	Brlin	Blks	
	Lovell PICKETT Dillon	Solo	Ast		Sacks-Yds	TFL-Yds	FF	FR-Yds	Int-Yds	BrUp	Blks	QBH
32	PICKETT, Dillon	3	9	12	-	1.0-1		FR-Yds -	-	BrUp 1	-	QBH -
32 41	PICKETT,Dillon HOPKIN,Brigham	3	9 4	12 10	-		-	FR-Yds - -	-		-	<u>QBH</u> - -
32 41 27	PICKETT,Dillon HOPKIN,Brigham MCARTHUR,Colin	3 6 4	9 4 4	12 10 8	-	1.0-1 1.0-1 -	FF - - -	FR-Yds - - -	- - 1-7		- - 1	<u>QBH</u> - - -
32 41 27 26	PICKETT,Dillon HOPKIN,Brigham MCARTHUR,Colin MAY,McKayan	3 6 4 4	9 4 4 3	12 10 8 7	- - -	1.0-1 1.0-1 - -	-	- - -	-	1 - -	- - 1 -	<u>QBH</u> - - -
32 41 27 26 80	PICKETT,Dillon HOPKIN,Brigham MCARTHUR,Colin MAY,McKayan GRANT,Mark	3 6 4 4 4	9 4 4 3 2	12 10 8 7 6	- - - 1.0-13	1.0-1 1.0-1 - 1.0-13		-	- - 1-7 -	1 - - 1	- - 1 -	<u>QBH</u> - - - -
32 41 27 26 80 34	PICKETT,Dillon HOPKIN,Brigham MCARTHUR,Colin MAY,McKayan GRANT,Mark COLLINS,Dino	3 6 4 4 4 4	9 4 4 3 2 1	12 10 8 7 6 5	- - - 1.0-13 1.0-1	1.0-1 1.0-1 - 1.0-13 1.0-1	- - - - 1	- - - - -	- - 1-7	1 - -	- - 1 -	QBH - - - - - -
32 41 27 26 80 34 75	PICKETT,Dillon HOPKIN,Brigham MCARTHUR,Colin MAY,McKayan GRANT,Mark COLLINS,Dino MONTANEZ,AJ	3 6 4 4 4 4 4 1	9 4 3 2 1 4	12 10 8 7 6 5 5	- - - 1.0-13 1.0-1 -	1.0-1 1.0-1 - 1.0-13 1.0-1 -	- - - - 1	- - - - - - -	- - 1-7 -	1 - - 1	- - 1 - - -	QBH - - - - - - -
32 41 27 26 80 34 75 53	PICKETT,Dillon HOPKIN,Brigham MCARTHUR,Colin MAY,McKayan GRANT,Mark COLLINS,Dino MONTANEZ,AJ MOODY,Eli	3 6 4 4 4 4 4 1 2	9 4 3 2 1 4 2	12 10 8 7 6 5 5 5 4	- - - 1.0-13 1.0-1 - -	1.0-1 1.0-1 - 1.0-13 1.0-1	- - - - 1	- - - - -	- - 1-7 -	1 - - 1	- - 1 -	QBH - - - - - - - - - - - -
32 41 27 26 80 34 75 53 82	PICKETT,Dillon HOPKIN,Brigham MCARTHUR,Colin MAY,McKayan GRANT,Mark COLLINS,Dino MONTANEZ,AJ MOODY,Eli HINCKLEY,Hunter	3 6 4 4 4 4 1 2 2	9 4 3 2 1 4 2 2	12 10 8 7 6 5 5 5 4 4 4	- - - 1.0-13 1.0-1 - - -	1.0-1 1.0-1 - 1.0-13 1.0-1 - 1.0-2 -	- - - - 1	- - - - - - -	- - 1-7 -	1 - - 1 1 - -	- - 1 - - - -	QBH - - - - - - - - - - - - - - - - - - -
32 41 27 26 80 34 75 53 82 11	PICKETT,Dillon HOPKIN,Brigham MCARTHUR,Colin MAY,McKayan GRANT,Mark COLLINS,Dino MONTANEZ,AJ MOODY,Eli HINCKLEY,Hunter SAVAGE,Cody	3 6 4 4 4 4 1 2 2 0	9 4 3 2 1 4 2 2 3	12 10 8 7 6 5 5 5 4 4 4 3	- - - 1.0-13 1.0-1 - - - -	1.0-1 1.0-1 - 1.0-13 1.0-1 -	- - - - 1	- - - - - - -	- - 1-7 -	1 - - 1	- - 1 - - - -	QBH - - - - - - - - - - - - - - - - - - -
32 41 27 26 80 34 75 53 82 11 85	PICKETT,Dillon HOPKIN,Brigham MCARTHUR,Colin MAY,McKayan GRANT,Mark COLLINS,Dino MONTANEZ,AJ MOODY,Eli HINCKLEY,Hunter SAVAGE,Cody MCCOLLAM,Ritch	3 6 4 4 4 4 1 2 2 0 0	9 4 3 2 1 4 2 2 3 3 3	12 10 8 7 6 5 5 4 4 4 3 3	- - - 1.0-13 1.0-1 - - - - -	1.0-1 1.0-1 - 1.0-13 1.0-1 - 1.0-2 - -	- - - 1 - 1 - - - - - - - - - - - - - -	- - - - - 1-0 - -	- 1-7 - - - - - - - - - - - - -	1 - - 1 1 - -		QBH - - - - - - - - - - - - - - - - - - -
32 41 27 26 80 34 75 53 82 11 85 69	PICKETT,Dillon HOPKIN,Brigham MCARTHUR,Colin MAY,McKayan GRANT,Mark COLLINS,Dino MONTANEZ,AJ MOODY,Eli HINCKLEY,Hunter SAVAGE,Cody MCCOLLAM,Ritch ANGELL,Garrett	3 6 4 4 4 4 1 2 2 0 0 0 1	9 4 3 2 1 4 2 2 3 3 3 1	12 10 8 7 6 5 5 5 4 4 4 3 3 2	- - - 1.0-13 1.0-1 - - - - - - - -	1.0-1 1.0-1 - 1.0-13 1.0-1 - 1.0-2 -	- - - - 1	- - - - - - -	- - 1-7 -	1 - - 1 1 - -	- - - - - - - - - -	QBH - - - - - - - - - - - - - - - - - - -
32 41 27 26 80 34 75 53 82 11 85 69 81	PICKETT,Dillon HOPKIN,Brigham MCARTHUR,Colin MAY,McKayan GRANT,Mark COLLINS,Dino MONTANEZ,AJ MOODY,Eli HINCKLEY,Hunter SAVAGE,Cody MCCOLLAM,Ritch ANGELL,Garrett ELLIS,Austin	3 6 4 4 4 4 1 2 2 0 0 0 1 0	9 4 3 2 1 4 2 2 3 3 1 2	12 10 8 7 6 5 5 5 4 4 3 3 2 2	- - - 1.0-13 1.0-1 - - - - - - - - - -	1.0-1 1.0-1 - 1.0-13 1.0-1 - 1.0-2 - -	- - - 1 - 1 - - - - - - - - - - - - - -	- - - - - - 1-0 - - - - - -	- - - - - - - - - - - - - - - - - - -	1 - - 1 1 - -	- - - - - - - - - - - - -	QBH - - - - - - - - - - - - - - - - - - -
32 41 27 26 80 34 75 53 82 11 85 69 81 3	PICKETT,Dillon HOPKIN,Brigham MCARTHUR,Colin MAY,McKayan GRANT,Mark COLLINS,Dino MONTANEZ,AJ MOODY,Eli HINCKLEY,Hunter SAVAGE,Cody MCCOLLAM,Ritch ANGELL,Garrett ELLIS,Austin GRANT,Nathan	3 6 4 4 4 4 1 2 2 0 0 0 1 0 1	9 4 3 2 1 4 2 2 3 3 1 2 0	12 10 8 7 6 5 5 5 4 4 3 3 2 2 2 1	- - - 1.0-13 1.0-1 - - - - - - - -	1.0-1 1.0-1 - 1.0-13 1.0-1 - 1.0-2 - -	- - - 1 - 1 - - - - - - - - - - -	- - - - - 1-0 - -	- 1-7 - - - - - - - - - - - - -	1 - - 1 1 - -	- - - - - - - - - -	QBH - - - - - - - - - - - - - - - - - - -
32 41 27 26 80 34 75 53 82 11 85 69 81 3 33	PICKETT,Dillon HOPKIN,Brigham MCARTHUR,Colin MAY,McKayan GRANT,Mark COLLINS,Dino MONTANEZ,AJ MOODY,Eli HINCKLEY,Hunter SAVAGE,Cody MCCOLLAM,Ritch ANGELL,Garrett ELLIS,Austin GRANT,Nathan CLARK,Ryan	3 6 4 4 4 4 1 2 2 0 0 0 1 0 1 0	9 4 4 3 2 1 4 2 2 3 3 1 2 0 1	12 10 8 7 6 5 5 5 4 4 3 3 2 2 2 1 1	- - - 1.0-13 1.0-1 - - - - - - - - - - - - - -	1.0-1 1.0-1 - 1.0-13 1.0-1 - 1.0-2 - - 1.0-2 - - - 1.0-3 - - - - -	- - - 1 - - - - - - - -	- - - - - - - - - - - - - - -	- - - - - - - - - - - - - - - - - - -	1 - - 1 1 - -	- 1 	QBH - - - - - - - - - - - - - - - - - - -
32 41 27 26 80 34 75 53 82 11 85 69 81 3 33	PICKETT,Dillon HOPKIN,Brigham MCARTHUR,Colin MAY,McKayan GRANT,Mark COLLINS,Dino MONTANEZ,AJ MOODY,Eli HINCKLEY,Hunter SAVAGE,Cody MCCOLLAM,Ritch ANGELL,Garrett ELLIS,Austin GRANT,Nathan	3 6 4 4 4 4 1 2 2 0 0 0 1 0 1	9 4 3 2 1 4 2 2 3 3 1 2 0	12 10 8 7 6 5 5 5 4 4 3 3 2 2 2 1	- - - 1.0-13 1.0-1 - - - - - - - - - -	1.0-1 1.0-1 - 1.0-13 1.0-1 - 1.0-2 - -	- - - 1 - 1 - - - - - - - - - - -	- - - - - - 1-0 - - - - - -	- - - - - - - - - - - - - - - - - - -	1 - - 1 1 - -	- - - - - - - - - - - - -	QBH - - - - - - - - - - - - - - - - - - -

## Drive Chart (By Team) (Final) The Automated ScoreBook Lyman vs Lovell (Nov 11, 2011 at Laramie, Wyo.)

			Drive	Started		Dri	ve Ended	Consum	Consumed		
Team	Qtr	Spot	Time	Obtained	Spot	Time	How lost	PI - Yds	TOP		
EA	1st	B38	07:34	Kickoff	B40	07:21	Fumble	1 - (2)	0:13		
EA		E26	06:16	Punt	E35	05:18	Fumble	3 - 9	0:58		
EA		E01	03:19	Fumble	B45	00:20	Downs	11 - 54	2:59		
EA	2nd	B45	11:42	Interception	B08	09:53	Downs	6 - 37	1:49.		
EA		E31	03:40	Kickoff	E39	02:07	Punt	3 - 8	1:33		
EA		E20	01:06	Kickoff	B45	00:12	Downs	8 - 35	0:54		
EA	3rd	E20	12:00	Kickoff	B00	08:23	<b>*TOUCHDOWN</b>	10 - 80	3:37 .		
EA		E31	06:05	Downs	B30	03:42	Fumble	8 - 39	2:23		
EA	4th	E07	11:00	Missed FG	B21	07:56	Downs	12 - 72	3:04		
EA		B34	06:04	Punt	B34	05:54	Interception	1 - 0	0:10		
EA		E48	03:50	Punt	B00	02:40	<b>*TOUCHDOWN</b>	8 - 52	1:10.		

	1st	2nd	3rd	4th	1st	2nd	
Lyman	Qtr	Qtr	Qtr	Qtr	Half	Half	Total
Time of possession	04:10	04:16	09:00	04:24	08:26	13:24	21:50
3rd down conversions	1-3	0-3	0-1	2-3	1-6	2-4	3-10
Average field position	E29	E35	E25	E40	E32	E34	E33
4th down conversions	0-1	0-2	1-2	0-1	0-3	1-3	1-6

			Drive \$	Started		Dri	ve Ended	Consumed		
Team	Qtr	Spot	Time	Obtained	Spot	Time	How lost	PI - Yds	TOP	
BD	1st	B14	15:00	Kickoff	E00	07:34	*TOUCHDOWN	10 - 86	7:26 .	
BD		B40	07:21	Fumble	B37	06:16	Punt	3 - (3)	1:05	
BD		E35	05:18	Fumble	E01	03:19	Fumble	5 - 34	1:59.	
BD		B45	00:20	Downs	B36	11:42	Interception	3 - (9)	3:38	
BD	2nd	B08	09:53	Downs	E00	03:40	<b>*TOUCHDOWN</b>	17 - 92	6:13 .	
BD		E47	02:07	Punt	E00	01:06	<b>*TOUCHDOWN</b>	3 - 47	1:01.	
BD		B45	00:12	Downs	B45	12:00	End of half	1 - 0	3:12	
BD	3rd	B44	08:23	Kickoff	E31	06:05	Downs	6 - 25	2:18	
BD		B30	03:42	Fumble	E21	11:00	Missed FG	11 - 49	7:42	
BD	4th	B21	07:56	Downs	B12	06:04	Punt	2 - (9)	1:52	
BD		B18	05:54	Interception	B21	03:50	Punt	6 - 3	2:04	
BD		B44	02:44	Kickoff	E37	00:00	End of half	6 - 19	2:44	

	1st	2nd	3rd	4th	1st	2nd	
Lovell	Qtr	Qtr	Qtr	Qtr	Half	Half	Total
Time of possession	10:50	10:44	09:00	10:36	21:34	19:36	41:10
3rd down conversions	2-3	5-6	1-2	2-6	7-9	3-8	10-17
Average field position	B41	B35	B37	B27	B38	B31	B35
4th down conversions	0-0	0-0	0-1	0-0	0-0	0-1	0-1

## Drive Chart (By Quarter) (Final) The Automated ScoreBook Lyman vs Lovell (Nov 11, 2011 at Laramie, Wyo.)

		Drive Started				Dri	ve Ended	Consum	Consumed			
Team	Qtr	Spot	Time	Obtained	Spot	Time	How lost	PI - Yds	TOP			
BD	1st	B14	15:00	Kickoff	E00	07:34	*TOUCHDOWN	10 - 86	7:26 .			
EA		B38	07:34	Kickoff	B40	07:21	Fumble	1 - (2)	0:13			
BD		B40	07:21	Fumble	B37	06:16	Punt	3 - (3)	1:05			
EA		E26	06:16	Punt	E35	05:18	Fumble	3 - 9	0:58			
BD		E35	05:18	Fumble	E01	03:19	Fumble	5 - 34	1:59.			
EA		E01	03:19	Fumble	B45	00:20	Downs	11 - 54	2:59			
BD		B45	00:20	Downs	B36	11:42	Interception	3 - (9)	3:38			
EA	2nd	B45	11:42	Interception	B08	09:53	Downs	6 - 37	1:49.			
BD		B08	09:53	Downs	E00	03:40	<b>*TOUCHDOWN</b>	17 - 92	6:13 .			
EA		E31	03:40	Kickoff	E39	02:07	Punt	3 - 8	1:33			
BD		E47	02:07	Punt	E00	01:06	<b>*TOUCHDOWN</b>	3 - 47	1:01 .			
EA		E20	01:06	Kickoff	B45	00:12	Downs	8 - 35	0:54			
BD		B45	00:12	Downs	B45	12:00	End of half	1 - 0	3:12			
EA	3rd	E20	12:00	Kickoff	B00	08:23	<b>*TOUCHDOWN</b>	10 - 80	3:37 .			
BD		B44	08:23	Kickoff	E31	06:05	Downs	6 - 25	2:18			
EA		E31	06:05	Downs	B30	03:42	Fumble	8 - 39	2:23			
BD		B30	03:42	Fumble	E21	11:00	Missed FG	11 - 49	7:42			
EA	4th	E07	11:00	Missed FG	B21	07:56	Downs	12 - 72	3:04			
BD		B21	07:56	Downs	B12	06:04	Punt	2 - (9)	1:52			
EA		B34	06:04	Punt	B34	05:54	Interception	1 - 0	0:10			
BD		B18	05:54	Interception	B21	03:50	Punt	6 - 3	2:04			
EA		E48	03:50	Punt	B00	02:40	<b>*TOUCHDOWN</b>	8 - 52	1:10.			
BD		B44	02:44	Kickoff	E37	00:00	End of half	6 - 19	2:44			

## Quickie Statistics (Final) Lyman vs Lovell (Nov 11, 2011 at Laramie, Wyo.)

	EA	BD
Score	13	21
FIRST DOWNS	20	20
RUSHES-YARDS (NET)	32-85	49-191
PASSING YDS (NET)	301	170
Passes Att-Comp-Int	39-24-1	23-12-1
TOTAL OFFENSE PLAYS-YARDS	71-386	72-361
Fumble Returns-Yards	0-0	0-0
Punt Returns-Yards	2-16	0-0
Kickoff Returns-Yards	2-71	2-37
Interception Returns-Yards	1-4	1-7
Punts (Number-Avg)	0-0.0	3-35.3
Fumbles-Lost	3-3	1-1
Penalties-Yards	6-58	10-97
Possession Time	21:50	41:10
Third-Down Conversions	3 of 10	10 of 17
Fourth-Down Conversions	1 of 6	0 of 1
Red-Zone Scores-Chances	2-3	3-4

#### Lvman

Lyman							Lovell					
Rushina	No. G	ain Los	ss N	et TD	Lg A	٨vg	Rushina	No. C	Gain Los	s Ne	t TD	Lg Avg
BRADSHAW,B.	14	62		59 1		4.2	COLLINS, Dino	33	143	5 138		15 4.2
STOKES,Kyle	6	16		16 0		2.7	GRANT,Nathan	6	40	0 40		17 6.7
MAGALOGO, Tui	6	13		12 0		2.0	HULTGREN, Dylan	4	19	9 10		9 2.5
TAYLOR, Cisco	1	5	0	5 0		5.0	GRANT,Mark	4	7	0 7		4 1.8
Passing	C-A		Yds	TD Lo	na 6/	ack	Passing	C-/	<b>^</b> 1	Yds T	D Lor	ng Sack
EYRE,Wade	24-3		301		<u>119 36</u> 30	2	HULTGREN, Dylan	12-2		170		<u>19 Sack</u> 31 1
MAGALOGO,Tui	24-3		0	0	0	2	HULI GREN, Dylan	12-2	5-1	170	0 .	51 1
MAGALOGO, TUI	0-1	-1	0	0	0	0						
Receiving	No.	Yards	TD	Long			Receiving	No.	Yards	TD	Long	
TAYLOR, Cisco	8	112	0	30			MCARTHUR,Colin	4	87	0	31	
HOLMSTROM,G.	5	69	1	24			HINCKLEY, Hunter	2	34	0	29	
STOKES,Kyle	4	57	0	28			MAY,McKayan	2	24	0	14	
WALKER, Skyler	4	28	0	11			COLLINS, Dino	2	17	0	19	
		X I				TD			N/L			
Punting	No.			Long	In20	TB	Punting	No.				In20 TB
TEAM	0	8	0.0	8	0	0	SAVAGE,Cody	3	106	35.3	37	0 0
JAGGI,Nathan	0	0	0.0	0	0	0						
Punt Returns	Na	Vanda	TD	Long			Punt Returns	No.	Yards	TD	Long	
i anti itotainio	No.	Yards	10	LONG			i unit ittoturino		Turus		Long	
WINGELETH,Bobby	2	16	0	11					10103		Long	
WINGELETH,Bobby	2	16	0	11								
WINGELETH,Bobby	2 <b>No.</b>	16 <b>Yards</b>	0 <b>TD</b>	11 Long			Kick Returns	No.	Yards	TD	Long	
WINGELETH,Bobby	2	16	0	11			Kick Returns MCARTHUR,Colin	<b>No.</b> 1	Yards 13	<b>TD</b> 0	<b>Long</b> 13	
WINGELETH,Bobby	2 <b>No.</b>	16 <b>Yards</b>	0 <b>TD</b>	11 Long			Kick Returns	No.	Yards	TD	Long	
WINGELETH,Bobby Kick Returns TAYLOR,Cisco Tackles	2 <b>No.</b>	16 <b>Yards</b>	0 <b>TD</b> 0	11 Long			Kick Returns MCARTHUR,Colin	<b>No.</b> 1	<b>Yards</b> 13 24	<b>TD</b> 0 0	Long 13 24	TFL
WINGELETH,Bobby Kick Returns TAYLOR,Cisco	2 <b>No.</b> 2	16 <b>Yards</b> 71	0 TD 0	11 <b>Long</b> 47			Kick Returns MCARTHUR,Colin MONTANEZ,AJ	<b>No.</b> 1 1	<b>Yards</b> 13 24	<b>TD</b> 0 0 <b>Sac</b>	Long 13 24	<b>TFL</b> 1.0
WINGELETH,Bobby Kick Returns TAYLOR,Cisco Tackles	2 No. 2 UA-A	16 Yards 71 Total	0 TD 0	11 Long 47 acks	TFL		Kick Returns MCARTHUR,Colin MONTANEZ,AJ Tackles	No. 1 1 UA-A	Yards 13 24 Total	<b>TD</b> 0 0 <b>Sac</b>	Long 13 24	
WINGELETH,Bobby <u>Kick Returns</u> TAYLOR,Cisco <u>Tackles</u> STOKES,Kyle	2 No. 2 UA-A 8-9	16 Yards 71 Total 17	0 TD 0	11 <u>Long</u> 47 acks 0.0	<b>TFL</b> 1.0		Kick Returns MCARTHUR,Colin MONTANEZ,AJ Tackles PICKETT,Dillon	<b>No.</b> 1 1 <b>UA-A</b> 3-9	Yards 13 24 Total 12	<b>TD</b> 0 0 <b>Sac</b>	Long 13 24 ks 0.0	1.0
WINGELETH,Bobby Kick Returns TAYLOR,Cisco Tackles STOKES,Kyle JAGGI,Nathan	2 No. 2 UA-A 8-9 10-6	16 Yards 71 Total 17 16	0 TD 0	11 Long 47 acks 0.0 0.0	<b>TFL</b> 1.0 1.0		Kick Returns MCARTHUR,Colin MONTANEZ,AJ Tackles PICKETT,Dillon HOPKIN,Brigham	No. 1 1 UA-A 3-9 6-4	Yards 13 24 Total 12 10	<b>TD</b> 0 0 <b>Sac</b>	Long 13 24 ks 0.0 0.0	1.0 1.0
WINGELETH,Bobby Kick Returns TAYLOR,Cisco Tackles STOKES,Kyle JAGGI,Nathan BLUEMEL,Bryce WINGELETH,Bobby	2 No. 2 UA-A 8-9 10-6 1-8 4-1	16 Yards 71 Total 17 16 9 5	0 TD 0	11 Long 47 acks 0.0 0.0 0.0 0.0	<b>TFL</b> 1.0 1.0 0.5		Kick Returns MCARTHUR,Colin MONTANEZ,AJ Tackles PICKETT,Dillon HOPKIN,Brigham MCARTHUR,Colin	No. 1 1 UA-A 3-9 6-4 4-4	Yards 13 24 Total 12 10 8	<b>TD</b> 0 0 <b>Sac</b>	Long 13 24 <b>:ks</b> 0.0 0.0 0.0 0.0	1.0 1.0 0.0 0.0
WINGELETH,Bobby Kick Returns TAYLOR,Cisco Tackles STOKES,Kyle JAGGI,Nathan BLUEMEL,Bryce WINGELETH,Bobby Qtr Time	2 No. 2 UA-A 8-9 10-6 1-8 4-1 Scoring	16 Yards 71 Total 17 16 9 5 Play	0 TD 0	11 Long 47 acks 0.0 0.0 0.0 0.0 0.0	<b>TFL</b> 1.0 1.0 0.5 0.0		Kick Returns MCARTHUR,Colin MONTANEZ,AJ Tackles PICKETT,Dillon HOPKIN,Brigham MCARTHUR,Colin MAY,McKayan	No. 1 1 UA-A 3-9 6-4 4-4 4-3	Yards 13 24 Total 12 10 8	<b>TD</b> 0 0 <b>Sac</b>	Long 13 24 <b>:ks</b> 0.0 0.0 0.0 0.0	1.0 1.0 0.0 0.0 <b>V-H</b>
WINGELETH,Bobby Kick Returns TAYLOR,Cisco Tackles STOKES,Kyle JAGGI,Nathan BLUEMEL,Bryce WINGELETH,Bobby Qtr Time 1st 07:34	2 No. 2 UA-A 8-9 10-6 1-8 4-1 Scoring BD - CC	16 Yards 71 Total 17 16 9 5 Play DLLINS,D	0 TD 0 1 Sa	11 Long 47 acks 0.0 0.0 0.0 0.0 0.0 2 yd run (	TFL 1.0 1.0 0.5 0.0 SAVAC		Kick Returns MCARTHUR,Colin MONTANEZ,AJ Tackles PICKETT,Dillon HOPKIN,Brigham MCARTHUR,Colin MAY,McKayan	No. 1 1 UA-A 3-9 6-4 4-4 4-3	Yards 13 24 Total 12 10 8	<b>TD</b> 0 0 <b>Sac</b>	Long 13 24 <b>:ks</b> 0.0 0.0 0.0 0.0	1.0 1.0 0.0 0.0 <b>V-H</b> 0 - 6
WINGELETH,Bobby Kick Returns TAYLOR,Cisco Tackles STOKES,Kyle JAGGI,Nathan BLUEMEL,Bryce WINGELETH,Bobby Qtr Time 1st 07:34 2nd 03:40	2 No. 2 UA-A 8-9 10-6 1-8 4-1 Scoring BD - CC BD - CC	16 Yards 71 Total 17 16 9 5 Play DLLINS,D DLLINS,D	0 TD 0 1 Sa 0 0 1 2 0 10 12 0 10 3	11 Long 47 acks 0.0 0.0 0.0 0.0 0.0 2 yd run ( yd run (C	TFL 1.0 1.0 0.5 0.0 SAVAC	S,Dino	Kick Returns MCARTHUR,Colin MONTANEZ,AJ Tackles PICKETT,Dillon HOPKIN,Brigham MCARTHUR,Colin MAY,McKayan V kick failed), 10-86 7:2 rush), 17-92 6:13	No. 1 1 UA-A 3-9 6-4 4-4 4-3	Yards 13 24 Total 12 10 8	<b>TD</b> 0 0 <b>Sac</b>	Long 13 24 <b>:ks</b> 0.0 0.0 0.0 0.0	1.0 1.0 0.0 0.0 <b>V-H</b> 0 - 6 0 - 14
WINGELETH,Bobby Kick Returns TAYLOR,Cisco Tackles STOKES,Kyle JAGGI,Nathan BLUEMEL,Bryce WINGELETH,Bobby Qtr Time 1st 07:34 2nd 03:40 01:06	2 No. 2 UA-A 8-9 10-6 1-8 4-1 Scoring BD - CC BD - CC BD - CC BD - CC	16 Yards 71 <b>Total</b> 17 16 9 5 <b>Play</b> DLLINS,C ANT,Na	0 TD 0 1 Sa 20ino 12 20ino 3 than 1	11 Long 47 acks 0.0 0.0 0.0 0.0 0.0 2 yd run (0 7 yd run (0	TFL 1.0 1.0 0.5 0.0 SAVAC COLLIN (SAVA	S,Dino GE,Co	Kick Returns MCARTHUR,Colin MONTANEZ,AJ Tackles PICKETT,Dillon HOPKIN,Brigham MCARTHUR,Colin MAY,McKayan ly kick failed), 10-86 7:2 rush), 17-92 6:13 dy kick), 3-47 1:01	No. 1 1 3-9 6-4 4-4 4-3 6	Yards 13 24 Total 12 10 8 7	<b>TD</b> 0 <b>Sac</b>	Long 13 24 <b>:ks</b> 0.0 0.0 0.0 0.0	1.0 1.0 0.0 0.0 <b>V-H</b> 0 - 6 0 - 14 0 - 21
WINGELETH,Bobby Kick Returns TAYLOR,Cisco Tackles STOKES,Kyle JAGGI,Nathan BLUEMEL,Bryce WINGELETH,Bobby Qtr Time 1st 07:34 2nd 03:40 01:06 3rd 08:23	2 No. 2 UA-A 8-9 10-6 1-8 4-1 BD - CC BD - CC BD - CC BD - CC BD - CC BD - CC BD - CC	16 Yards 71 Total 17 16 9 5 Play 0LLINS,C 0LLINS,C 0LLINS,C 0LLINS,C 0LLINS,C	0 TD 0 1 Sa 2 20ino 12 20ino 3 than 1 0M,G.	11 Long 47 acks 0.0 0.0 0.0 0.0 0.0 2 yd run (0 7 yd run (0 7 yd run (2 7 yd r	TFL 1.0 1.0 0.5 0.0 SAVAC COLLIN (SAVA	S,Dino GE,Co n EYRI	Kick Returns MCARTHUR,Colin MONTANEZ,AJ Tackles PICKETT,Dillon HOPKIN,Brigham MCARTHUR,Colin MAY,McKayan V kick failed), 10-86 7:2 rush), 17-92 6:13	No. 1 1 3-9 6-4 4-4 4-3 6	Yards 13 24 Total 12 10 8 7	<b>TD</b> 0 <b>Sac</b>	Long 13 24 <b>:ks</b> 0.0 0.0 0.0 0.0	1.0 1.0 0.0 0.0 <b>V-H</b> 0 - 6 0 - 14

## Play-by-Play Summary (1st quarter) Lyman vs Lovell (Nov 11, 2011 at Laramie, Wyo.)

	ects to receive. Lyman will defend south.	
1-10 EA 30 1-10 EA 30	Start of 1st quarter, clock 12:00. EA ball on EA40.	
	BETTINSEN, Chase kickoff 59 yards to the BD1, MCARTHUR, Colin return 13 yards to the BD14 (ROLLINS, Dustin).	
1-10 BD 14	BD ball on BD14, clock 12:00.	
1-10 BD 14	COLLINS, Dino rush for 1 yard to the BD15 (JAGGI, Nathan).	
2-9 BD 15	HULTGREN, Dylan pass complete to HINCKLEY, Hunter for 29 yards to the BD44, 1ST DOWN BD.	P1
1-10 BD 44	COLLINS, Dino rush for 7 yards to the EA49 (STOKES, Kyle).	
2-3 EA 49 3-1 EA 47	GRANT,Nathan rush for 2 yards to the EA47 (STOKES,Kyle;BLUEMEL,Bryce). HULTGREN,Dylan pass complete to MCARTHUR,Colin for 13 yards to the EA34, 1ST DOWN BD	P2
5-1 LA 47	(STOKES,Kyle;WINGELETH,Bobby).	ΓZ
1-10 EA 34	PENALTY EA offside defense 5 yards to the EA29.	
1-5 EA 29	COLLINS, Dino rush for 3 yards to the EA26 (JAGGI, Nathan).	
2-2 EA 26	PENALTY BD illegal motion 5 yards to the EA31.	
2-7 EA 31 3-1 EA 25	COLLINS, Dino rush for 6 yards to the EA25 (CLARKE, Gus).	DO
1-10 EA 17	COLLINS, Dino rush for 8 yards to the EA17, 1ST DOWN BD (JAGGI, Nathan; NIEDERER, Ryan). HULTGREN, Dylan pass complete to HINCKLEY, Hunter for 5 yards to the EA12 (WINGELETH, Bobby).	R3
2-5 EA 12	COLLINS, Dino rush for 12 yards to the EA0, 1ST DOWN BD, TOUCHDOWN, clock 07:34.	R4
1-G EA 03	SAVAGE,Cody kick attempt failed.	
	Lovell 6, Lyman 0	
	10 plays, 86 yards, 7:26	
	SAVAGE,Cody kickoff 55 yards to the EA15, TAYLOR,Cisco return 47 yards to the BD38 (ELLIS,Austin;BECK,Adam).	
LYMAN drive start at		
1-10 BD 38	BRADSHAW, B. rush for loss of 2 yards to the BD40, fumble forced by MOODY, Eli, fumble by	
	BRADSHAW,B. recovered by BD TEAM at BD40.	
4.40 DD 40	1 play, minus 2 yards, 0:13	
1-10 BD 40 LOVELL drive start at	HULTGREN, Dylan pass incomplete to HINCKLEY, Hunter.	
2-10 BD 40	PENALTY BD holding 6 yards to the BD46.	
2-16 BD 46	HULTGREN, Dylan pass incomplete to MAY, McKayan (HOLMSTROM, G.).	
3-16 BD 46	HULTGREN, Dylan sacked for loss of 9 yards to the BD37 (HOLMSTROM, Grant).	
4-25 BD 37	SAVAGE,Cody punt 37 yards to the EA26, downed.	
LYMAN drive start at	3 plays, minus 15 yards, 1:05	
1-10 EA 26	EYRE,Wade rush for loss of 3 yards to the EA23 (ANGELL,Garrett).	
2-13 EA 23	BRADSHAW, B. rush for 11 yards to the EA34 (SAVAGE, Cody; MCARTHUR, Colin).	
3-2 EA 34	MAGALOGO, Tui rush for no gain to the EA34, fumble forced by COLLINS, Dino, fumble by	
	MAGALOGO, Tui recovered by BD MOODY, Eli at EA35.	
LOVELL drive start at	3 plays, 9 yards, 0:58 05:18	
1-10 EA 35	COLLINS, Dino rush for 2 yards to the EA33 (JAGGI, Nathan).	
2-8 EA 33	HULTGREN, Dylan pass complete to COLLINS, Dino for 19 yards to the EA14, 1ST DOWN BD (WINGELETH, Bobby).	P5
1-10 EA 14	GRANT, Nathan rush for 7 yards to the EA7 (JAGGI, Nathan).	
2-3 EA 07	COLLINS, Dino rush for 4 yards to the EA3, 1ST DOWN BD (STOKES, Kyle; BLUEMEL, Bryce).	R6
1-G EA 03	COLLINS, Dino rush for 2 yards to the EA1, fumble forced by STOKES, Kyle, fumble by	
	COLLINS,Dino recovered by EA STOKES,Kyle at EA1. 5 plays, 34 yards, 1:59	
LYMAN drive start at		
1-10 EA 01	BRADSHAW, B. rush for 1 yard to the EA2 (HOPKIN, Brigham; PICKETT, Dillon).	
2-9 EA 02	EYRE, Wade pass incomplete to HOLMSTROM, G	
3-9 EA 02	EYRE, Wade pass complete to TAYLOR, Cisco for 10 yards to the EA12, 1ST DOWN EA	P1
1-10 EA 12	(HINCKLEY,Hunter). BRADSHAW,B. rush for 2 yards to the EA14 (MOODY,Eli;MONTANEZ,AJ).	
2-8 EA 14	MAGALOGO, Tui rush for 1 yard to the EA15 (GRANT, Mark; HOPKIN, Brigham).	
3-7 EA 15	PENALTY BD pass interference 16 yards to the EA31, 1ST DOWN EA.	X2
1-10 EA 31	EYRE, Wade pass complete to STOKES, Kyle for 8 yards to the EA39.	
2-2 EA 39	BRADSHAW,B. rush for 12 yards to the BD49, 1ST DOWN EA (MCARTHUR,Colin).	R3
1-10 BD 49 2-8 BD 47	STOKES,Kyle rush for 2 yards to the BD47 (SAVAGE,Cody;MONTANEZ,AJ). STOKES,Kyle rush for 1 yard to the BD46 (MOODY,Eli;MONTANEZ,AJ).	
3-7 BD 46	EYRE, Wade pass complete to WALKER, Skyler for 6 yards to the BD40 (GRANT, Mark).	
4-1 BD 40	PENALTY EA false start 5 yards to the BD45.	
4-6 BD 45	EYRE, Wade pass incomplete to TAYLOR, Cisco.	
	11 plays, 54 yards, 2:59	
LOVELL drive start at		
1-10 BD 45	COLLINS,Dino rush for 6 yards to the EA49 (STOKES,Kyle).	

2-4	EA 49	HULTGREN, Dylan pass incomplete to SAVAGE, Cody.

## Play-by-Play Summary (1st quarter) Lyman vs Lovell (Nov 11, 2011 at Laramie, Wyo.)

		l	END (	OF 1s	t QUA	RTE	R: Love	ll 6, Lym	an 0		
		Time		1st D	owns		Conve	rsions			
Quarter Summary	Score	Poss	R	Р	Х	Т	3rd	4th	Rushing	Passing	Penalties
Lyman	0	04:10	1	1	1	3	1-3	0-1	10-26	3-5-0-24	2-10
Lovell	6	10:50	3	3	0	6	2-3	0-0	13-51	4-7-0-66	3-27

# Play-by-Play Summary (2nd quarter) Lyman vs Lovell (Nov 11, 2011 at Laramie, Wyo.)

3-4 EA 49	Start of 2nd quarter, clock 12:00.	
3-4 EA 49	PENALTY BD holding 15 yards to the BD36.	
3-19 BD 36	HULTGREN,Dylan pass intercepted by WINGELETH,Bobby at the BD49, WINGELETH,Bobby return 4	
	yards to the BD45.	
	3 plays, minus 9 yards, 3:38	
LYMAN drive start at 1		
1-10 BD 45 2-7 BD 42	BRADSHAW,B. rush for 3 yards to the BD42 (MOODY,Eli). EYRE,Wade pass complete to TAYLOR,Cisco for 25 yards to the BD17, 1ST DOWN EA	P4
2-7 DD 42	(COLLINS, Dino).	F4
1-10 BD 17	MAGALOGO, Tui rush for 3 yards to the BD14 (HOPKIN, Brigham; PICKETT, Dillon).	
2-7 BD 14	EYRE, Wade pass incomplete to WALKER, Skyler.	
3-7 BD 14	BRADSHAW, B. rush for 6 yards to the BD8 (HOPKIN, Brigham).	
4-1 BD 08	EYRE, Wade pass incomplete to STOKES, Kyle.	
	6 plays, 37 yards, 1:49	
LOVELL drive start at		
1-10 BD 08	COLLINS, Dino rush for 15 yards to the BD23, 1ST DOWN BD (JAGGI, Nathan).	R7
1-10 BD 23	COLLINS, Dino rush for 1 yard to the BD24 (BLUEMEL, Bryce).	
2-9 BD 24	HULTGREN, Dylan pass incomplete to MAY, McKayan.	50
3-9 BD 24	COLLINS, Dino rush for 13 yards to the BD37, 1ST DOWN BD (BLUEMEL, Bryce; SCHOFIELD, D.).	R8
1-10 BD 37	HULTGREN, Dylan pass incomplete to SAVAGE, Cody. PENALTY EA offside defense 5 yards to the BD42.	
2-10 BD 37 2-5 BD 42	COLLINS, Dino rush for 2 yards to the BD44 (WALK, Kaiden).	
3-3 BD 42	COLLINS, Dino rush for 9 yards to the EA47, 1ST DOWN BD (BLUEMEL, Bryce; JAGGI, Nathan).	R9
1-10 EA 47	HULTGREN, Dylan rush for 7 yards to the EA40, PENALTY EA personal foul 15 yards to the	X10
	EA25, 1ST DOWN BD.	7110
1-10 EA 25	1st and 10.	
1-10 EA 25	GRANT, Nathan rush for 9 yards to the EA16 (WINGELETH, Bobby).	
2-1 EA 16	HULTGREN, Dylan pass complete to SAVAGE, Cody for no gain to the EA16 (BRADSHAW, Landen).	
3-1 EA 16	COLLINS,Dino rush for 2 yards to the EA14, 1ST DOWN BD (STOKES,Kyle).	R11
1-10 EA 14	COLLINS,Dino rush for 6 yards to the EA8 (BRADSHAW,B.;JAGGI,Nathan).	
2-4 EA 08	COLLINS, Dino rush for 2 yards to the EA6 (CLARKE, Gus; STOKES, Kyle).	
3-2 EA 06	GRANT, Mark rush for 4 yards to the EA2, 1ST DOWN BD (STOKES, Kyle; NIEDERER, Ryan).	R12
1-G EA 02	GRANT, Mark rush for no gain to the EA2 (ROLLINS, Dustin).	
2-G EA 02 3-G EA 03	COLLINS, Dino rush for loss of 1 yard to the EA3 (BLUEMEL, Bryce; BRADSHAW, B.). COLLINS, Dino rush for 3 yards to the EA0, TOUCHDOWN, clock 03:40.	
1-G EA 03	COLLINS, Dino rush attempt good.	
	Lovell 14, Lyman 0	
	17 plays, 92 yards, 6:13	
	SAVAGE,Cody kickoff 63 yards to the EA7, TAYLOR,Cisco return 24 yards to the EA31	
	(ELLIS,Austin;HINCKLEY,Hunter).	
LYMAN drive start at (		
1-10 EA 31	BRADSHAW,B. rush for 1 yard to the EA32 (PICKETT,Dillon).	
2-9 EA 32	EYRE, Wade pass complete to HOLMSTROM, G. for 6 yards to the EA38 (MAY, McKayan).	
3-3 EA 38 4-2 EA 39	MAGALOGO,Tui rush for 1 yard to the EA39 (COLLINS,Dino). JAGGI,Nathan punt 8 yards to the EA47, downed (blocked by MCARTHUR,Colin).	
4-2 EA 39	3 plays, 8 yards, 1:33	
LOVELL drive start at		
1-10 EA 47	HULTGREN.Dylan pass complete to MCARTHUR.Colin for 26 yards to the EA21, 1ST DOWN BD	P13
	(SCHOFIELD,D.).	-
1-10 EA 21	COLLINS, Dino rush for 4 yards to the EA17 (JAGGI, Nathan).	
2-6 EA 17	GRANT, Nathan rush for 17 yards to the EA0, 1ST DOWN BD, TOUCHDOWN, clock 01:06.	R14
1-G EA 03	SAVAGE,Cody kick attempt good.	
	Lovell 21, Lyman 0	
	3 plays, 47 yards, 1:01	
LYMAN drive start at (	SAVAGE,Cody kickoff 70 yards to the EA0, touchback.	
1-10 EA 20	EYRE, Wade pass complete to TAYLOR, Cisco for 7 yards to the EA27.	
2-3 EA 27	EYRE, Wade pass complete to HOLMSTROM, G. for 14 yards to the EA41, 1ST DOWN EA.	P5
1-10 EA 41	MAGALOGO, Tui rush for loss of 1 yard to the EA40 (PICKETT, Dillon).	
2-11 EA 40	EYRE,Wade pass complete to STOKES,Kyle for 12 yards to the BD48, 1ST DOWN EA.	P6
1-10 BD 48	Timeout Lyman, clock 00:46.	
1-10 BD 48	STOKES, Kyle rush for no gain to the BD48 (CLARK, Ryan; PICKETT, Dillon).	
2-10 BD 48	EYRE,Wade pass incomplete to TAYLOR,Cisco.	
3-10 BD 48	EYRE, Wade pass incomplete to BRADSHAW, B	
4-10 BD 48	EYRE, Wade pass complete to BRADSHAW, B. for 3 yards to the BD45 (HOPKIN, Brigham).	
1-10 BD 45	<i>8 plays, 35 yards, 0:54</i> TEAM rush for loss of 2 yards to the BD43.	
	00:12. BD ball on BD45.	

LOVELL drive start at 00:12, BD ball on BD45. End of half, clock 00:00.

## Play-by-Play Summary (2nd quarter) Lyman vs Lovell (Nov 11, 2011 at Laramie, Wyo.)

1 play, 0 yards, 3:12 END OF 2nd QUARTER: Lovell 21, Lyman 0											
Time 1st Downs Conversions Quarter Summary Score Poss R P X T 3rd 4th Rushing Passing									Penalties		
Lyman	0	04:16	0	3	0	3	0-3	0-2	7-13	6-10-0-67	2-20
Lovell	15	10:44	6	1	1	8	5-6	0-0	17-91	2-5-1-26	1-15

## Play-by-Play Summary (3rd quarter) Lyman vs Lovell (Nov 11, 2011 at Laramie, Wyo.)

Start of 3rd quarter, clock 12:00. SAVAGE,Cody kickoff 55 yards to the EA0, touchback.

	start at 1		
EA 2	0	EYRE,Wade pass complete to HOLMSTROM,G. for 8 yards to the EA28 (MAY,McKayan;PICKETT,Dillon).	
EA 2	8	EYRE,Wade pass complete to WALKER,Skyler for 4 yards to the EA32, 1ST DOWN EA (MAY,McKayan;SAVAGE,Cody).	P7
EA 3	2	EYRE,Wade pass complete to TAYLOR,Cisco for 30 yards to the BD38, 1ST DOWN EA (MCARTHUR,Colin;GRANT,Mark).	P8
		STOKES,Kyle rush for 4 yards to the BD34 (HOPKIN,Brigham;COLLINS,Dino).	
		(MCARTHUR,Colin;PICKETT,Dillon).	P9
		(HINCKLEY, Hunter).	P10
		EYRE, Wade pass complete to HOLMSTROM, G. for 24 yards to the BD0, 1ST DOWN EA, TOUCHDOWN,	P11
BD 0	3		
	•	Lovell 21, Lyman 7	
		10 plays, 80 yards, 3:37	
		BETTINSEN, Chase kickoff 50 yards to the BD20, MONTANEZ, AJ return 24 yards to the BD44 (BRADSHAW, B.; BETTINSEN, Chase).	
		HULTGREN, Dylan pass complete to MAY, McKayan for 14 yards to the EA40, 1ST DOWN BD	P15
40			
-			
2			
drive s	start at 0		
		EYRE,Wade pass complete to TAYLOR,Cisco for 7 yards to the EA38 (MAY,McKayan).	
EA 3	8	BRADSHAW, B. rush for 5 yards to the EA43, 1ST DOWN EA (MONTANEZ, AJ).	R12
EA 4	3	BRADSHAW,B. rush for loss of 1 yard to the EA42 (HOPKIN,Brigham).	
		EYRE,Wade pass complete to TAYLOR,Cisco for 14 yards to the BD44, 1ST DOWN EA (MAY,McKayan).	P13
		EA holding 23 yards to the BD35.	
		8 plays, 39 yards, 2:23	
		HULTGREN, Dylan pass complete to COLLINS, Dino for loss of 2 yards to the BD13 (JAGGI, Nathan).	
-27	BD 13	HULTGREN,Dylan pass complete to MCARTHUR,Colin for 31 yards to the BD44, 1ST DOWN BD (TAYLOR,Cisco).	P16
		COLLINS, Dino rush for 2 yards to the BD46 (NIEDERER, Ryan; STOKES, Kyle).	
		HULTGREN, Dylan pass complete to MCARTHUR, Colin for 17 yards to the EA37, 1ST DOWN BD (WINGELETH, Bobby).	P17
		(SCHOFIELD,D.).	P18
		COLLINS, Dino rush for loss of 4 yards to the EA30 (STOKES, Kyle).	
	EA 26 EA 30	HULTGREN, Dylan pass incomplete to MCARTHUR, Colin.	
	EA 2 EA 3 BD 3 BD 3 BD 2 BD 1 BD 1 BD 1 BD 2 BD 0 F BD 1 BD 1 BD 2 BD 0 F BD 1 BD 1 BD 2 BD 0 F BD 1 BD 1 BD 1 BD 2 F BD 1 BD 1 BD 1 BD 1 BD 1 BD 1 BD 1 BD 1	-10 BD 44 -8 BD 46 -10 EA 40 -6 EA 36 -2 EA 32 drive start at 0 EA 31 EA 33 EA 43 EA 42 BD 44 BD 44 BD 39 BD 35 BD 35 BD 35 drive start at -10 BD 30 -15 BD 25 -25 BD 15 -25 BD 15 -27 BD 13 -10 BD 44 -8 BD 46 -10 EA 37	<ul> <li>(MAY, McKayan, PICKETT, Dillon).</li> <li>(MAY, McKayan, SAVAGE, Cody).</li> <li>(MAY, McKayan, SAVAGE, Cody).</li> <li>(MAY, McKayan, SAVAGE, Cody).</li> <li>(MAY, McKayan, SAVAGE, Cody).</li> <li>(MCARTHUR, Colim, SRANT, Mark).</li> <li>(B) 38</li> <li>(STOKES, Kyle nush for 4 yards to the BD34 (HOPKIN, Brigham, COLLINS, Dino).</li> <li>(B) 34</li> <li>(MCARTHUR, Colim, PICKETT, Dillon).</li> <li>(B) 34</li> <li>(EYRE, Wade pass complete to TAYLOR, Cisco for 12 yards to the BD11, 1ST DOWN EA (MCARTHUR, Colim, PICKETT, Dillon).</li> <li>(B) 24</li> <li>(EYRE, Wade pass complete to WALKER, Skyler for 11 yards to the BD11, 1ST DOWN EA (HINCKLEY, Hunteh).</li> <li>(B) 10</li> <li>(EYRE, Wade pass complete to WALKER, Skyler for 11 yards to the BD11, 1ST DOWN EA (HINCKLEY, Hunteh).</li> <li>(B) 11</li> <li>(B) 12</li> <li>(EYRE, Wade pass complete to WALKER, Skyler for 11 yards to the BD2, (GRANT, Mark).</li> <li>(B) 14</li> <li>(B) 15</li> <li>(B) 15</li> <li>(C) 24</li> <li>(C) 24</li></ul>

		Time		1st D	owns		Conve	ersions			
Quarter Summary	Score	Poss	R	Р	Х	Т	3rd	4th	Rushing	Passing	Penalties
Lyman	7	06:00	1	6	0	7	0-1	1-2	8-5	9-10-0-137	1-23
Lovell	0	09:00	0	4	0	4	0-1	0-1	7-10	5-8-0-70	2-15

### Play-by-Play Summary (4th quarter) Lyman vs Lovell (Nov 11, 2011 at Laramie, Wyo.)

3-14 EA 30 3-14 EA 30	Start of 4th quarter, clock 12:00. HULTGREN,Dylan rush for 9 yards to the EA21 (REIS,Nick;STOKES,Kyle).	
4-5 EA 21	SAVAGE,Cody field goal attempt from 37 MISSED - wide left, spot at EA7, clock 11:00.	
40 LAZI	11 plays, 49 yards, 7:42	
LYMAN drive start at		
1-10 EA 07	EYRE,Wade pass incomplete to TAYLOR,Cisco.	
2-10 EA 07	BRADSHAW, B. rush for 13 yards to the EA20, 1ST DOWN EA (MCARTHUR, Colin).	R14
1-10 EA 20	EYRE,Wade rush for 5 yards to the EA25 (PICKETT,Dillon;MCCOLLAM,Ritch).	
2-5 EA 25	Timeout Lyman, clock 09:55.	D/5
2-5 EA 25	EYRE, Wade pass complete to WALKER, Skyler for 7 yards to the EA32, 1ST DOWN EA	P15
1-10 EA 32	(HOPKIN,Brigham). TAYLOR,Cisco rush for 5 yards to the EA37 (GRANT,Mark).	
2-5 EA 37	STOKES, Kyle rush for 4 yards to the EA41 (MCCOLLAM, Ritch; PICKETT, Dillon), PENALTY BD face	X16
20 LAU	mask 5 yards to the EA46, 1ST DOWN EA.	XIU
1-10 EA 46	1st and 10.	
1-10 EA 46	EYRE,Wade pass complete to BRADSHAW,B. for 5 yards to the BD49 (PICKETT,Dillon).	
2-5 BD 49	EYRE,Wade pass complete to STOKES,Kyle for 28 yards to the BD21, 1ST DOWN EA	P17
	(MCARTHUR,Colin).	
1-10 BD 21	EYRE, Wade pass incomplete to WALKER, Skyler.	
2-10 BD 21	EYRE, Wade pass incomplete to BRADSHAW, B. (PICKETT, Dillon).	
3-10 BD 21 4-10 BD 21	EYRE,Wade pass incomplete to HOLMSTROM,G EYRE,Wade pass incomplete to HOLMSTROM,G. (SAVAGE,Cody).	
4-10 DD 21	12 plays, 72 yards, 3:04	
LOVELL drive start at		
1-10 BD 21	COLLINS, Dino rush for no gain to the BD21 (JAGGI, Nathan; WALK, Kaiden).	
2-10 BD 21	PENALTY BD intentional grounding 18 yards to the BD3.	
3-28 BD 03	(ROLLINS,Dustin).	
3-28 BD 03	COLLINS, Dino rush for 9 yards to the BD12 (SCHOFIELD, D.; STOKES, Kyle).	
4-19 BD 12	SAVAGE,Cody punt 33 yards to the BD45, WINGELETH,Bobby return 11 yards to the BD34	
	(MCCOLLAM,Ritch;MCARTHUR,Colin).	
	2 plays, minus 9 yards, 1:52	
LYMAN drive start at 1-10 BD 34	MAGALOGO, Tui pass intercepted by MCARTHUR, Colin at the BD11, MCARTHUR, Colin return 7	
1-10 DD 34	yards to the BD18 (TAYLOR, Cisco).	
	1 play, 0 yards, 0:10	
LOVELL drive start at		
1-10 BD 18	GRANT,Mark rush for 1 yard to the BD19 (NIEDERER,Ryan;CLARKE,Gus).	
2-9 BD 19	COLLINS, Dino rush for 3 yards to the BD22 (JAGGI, Nathan).	
3-6 BD 22	HULTGREN, Dylan pass complete to SAVAGE, Cody for 8 yards to the BD30, 1ST DOWN BD	P19
	(BRADSHAW,Landen).	
1-10 BD 30	COLLINS, Dino rush for 3 yards to the BD33 (JAGGI, Nathan).	
2-7 BD 33	Timeout Lyman, clock 04:15. PENALTY BD holding 12 yards to the BD21.	
2-7 BD 33 2-19 BD 21	HULTGREN, Dylan pass incomplete to HINCKLEY, Hunter.	
3-19 BD 21	HULTGREN, Dylan pass incomplete to MAY, McKayan.	
4-19 BD 21	SAVAGE, Cody punt 36 yards to the EA43, WINGELETH, Bobby return 5 yards to the EA48	
-	(GRANT,Nathan).	
	6 plays, 3 yards, 2:04	
LYMAN drive start at		
1-10 EA 48	MAGALOGO, Tui rush for 7 yards to the BD45 (HOPKIN, Brigham).	
2-3 BD 45	EYRE, Wade pass incomplete to BRADSHAW, B. (GRANT, Mark).	DAG
3-3 BD 45	EYRE,Wade pass complete to STOKES,Kyle for 9 yards to the BD36, 1ST DOWN EA (MAY,McKayan;PICKETT,Dillon).	P18
1-10 BD 36	EYRE, Wade pass complete to HOLMSTROM, G. for 17 yards to the BD19, 1ST DOWN EA	P19
1-10 00 30	(MAY,McKayan).	115
1-10 BD 19	EYRE, Wade pass complete to TAYLOR, Cisco for 7 yards to the BD12	X20
~	(HINCKLEY, Hunter; PICKETT, Dillon), PENALTY BD face mask 5 yards to the BD7, 1ST DOWN EA.	
1-G BD 07	1st and 7.	
1-G BD 07	EYRE, Wade pass incomplete to TAYLOR, Cisco.	
2-G BD 07	BRADSHAW, B. rush for 6 yards to the BD1 (HOPKIN, Brigham).	
3-G BD 01	BRADSHAW, B. rush for 1 yard to the BD0, TOUCHDOWN, clock 02:40.	
1-G BD 03	EYRE, Wade pass attempt failed.	
1-G EA 30	Lovell 21, Lyman 13 EA ball on EA40.	
1-0 EA 30	EA ball on EA40. 8 plays, 52 yards, 1:06	
	BETTINSEN, Chase kickoff 16 yards to the BD44, on-side kick, recovered by BD on BD44.	
LOVELL drive start at		
1-10 BD 44	COLLINS, Dino rush for 4 yards to the BD48 (STOKES, Kyle).	
26 BD 49	COLLINS Dipo ruch for 5 yords to the EA47 (SCHOEIELDD)	

2-6 BD 48 COLLINS,Dino rush for 5 yards to the EA47 (SCHOFIELD,D.).

### Play-by-Play Summary (4th quarter) Lyman vs Lovell (Nov 11, 2011 at Laramie, Wyo.)

R20

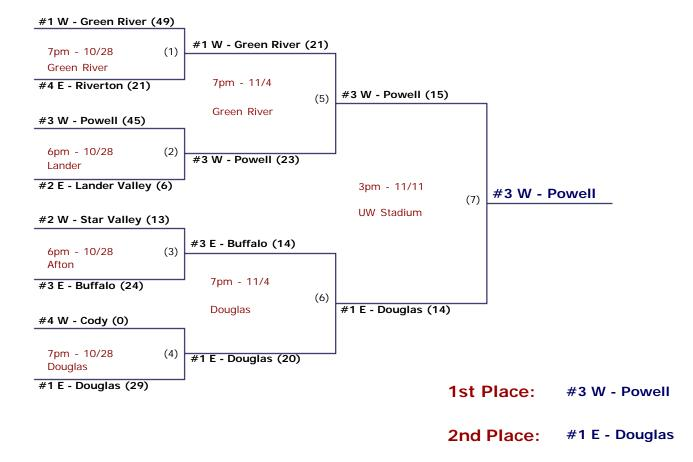
3-1	EA 47	HULTGREN,Dylan rush for 3 yards to the EA44, 1ST DOWN BD (REIS,Nick), PENALTY EA face mask 5 yards to the EA39.
1-5	EA 39	1st and 10.
1-10	EA 39	Timeout Lyman, clock 01:27.
1-10	EA 39	COLLINS, Dino rush for 2 yards to the EA37 (JAGGI, Nathan; BLUEMEL, Bryce).
2-8	EA 37	GRANT,Mark rush for 2 yards to the EA35 (BLUEMEL,Bryce;BRADSHAW,Landen).
3-6	EA 35	TEAM rush for loss of 2 yards to the EA37.
		End of game, clock 00:00.
		6 plays, 19 yards, 2:44

FINAL SCORE: Lovell 21, Lyman 13											
Time 1st Downs Conversions											
Quarter Summary	Score	Poss	R	Р	Х	Т	3rd	4th	Rushing	Passing	Penalties
Lyman	6	04:20	1	4	2	7	2-3	0-1	7-41	6-14-1-73	1-5
Lovell	0	10:40	1	1	0	2	2-6	0-0	12-39	1-3-0-8	4-40



## 2011 State 3A Football Championship Bracket





#### Scoring Summary (Final) The Automated ScoreBook Powell vs Douglas (Nov 11, 2011 at Laramie, Wyo.)

Powell (9-2) vs. Douglas (9-2) Date: Nov 11, 2011 • Site: Laramie, Wyo. • Stadium: War Memorial Attendance:

Score by Quarters	1	2	3	4	Total
Powell	7	0	0	8	15
Douglas	0	8	0	6	14

Qtr	Time	Scoring Play	V-H
1st	01:14	PO - SCHWAHN,Keithen 8 yd run (WICHMAN,Cody kick), 12-96 5:19	7 - 0
2nd	01:34	DO - ETCHEMENDY, Ty 20 yd pass from ANDREWS, Luke (MILLER, Tanner rush), 7-60 3:23	7 - 8
4th	06:32	PO - SCHWAHN, Duane 50 yd pass from CRAGOE, Josh (OLSON, Olie rush), 11-98 4:43	15 - 8
	00:15	DO - PARKS, Braidy 3 yd pass from ANDREWS, Luke (ANDREWS, Luke pass failed), 13-73 6:17	15 - 14

Kickoff time: 3 p.m. • End of Game: 5:07 pm • Total elapsed time: 2:07 Officials:

Temperature: • Wind: • Weather:

### Team Statistics (Final) The Automated ScoreBook Powell vs Douglas (Nov 11, 2011 at Laramie, Wyo.)

	PO	DO
FIRST DOWNS	15	21
Rushing	6	17
Passing	9	3
Penalty	0	1
NET YARDS RUSHING	164	352
Rushing Attempts	33	50
Average Per Rush	5.0	7.0
Rushing Touchdowns	1	0
Yards Gained Rushing	174	357
Yards Lost Rushing	10	5
NET YARDS PASSING	168	68
Completions-Attempts-Int	10-16-0	6-11-2
Average Per Attempt	10.5	6.2
Average Per Completion	16.8	11.3
Passing Touchdowns	1	2
TOTAL OFFENSE YARDS	332	420
Total offense plays	49	61
Average Gain Per Play	6.8	6.9
Fumbles: Number-Lost	1-0	0-0
Penalties: Number-Yards	6-83	4-18
PUNTS-YARDS	4-175	1-37
Average Yards Per Punt	43.8	37.0
Net Yards Per Punt	42.5	17.0
Inside 20	2	0
50+ Yards	0	0
Touchbacks	0	1
Fair catch	1	0
KICKOFFS-YARDS	3-147	3-140
Average Yards Per Kickoff	49.0	46.7
Net Yards Per Kickoff	30.7	32.3
Touchbacks	0	0
Punt returns: Number-Yards-TD	0-0-0	2-5-0
Average Per Return	0.0	2.5
Kickoff returns: Number-Yds-TD	2-43-0	3-55-0
Average Per Return	21.5	18.3
Interceptions: Number-Yds-TD	2-9-0	0-0-0
Fumble Returns: Number-Yds-TD	0-0-0	0-0-0
Miscellaneous Yards	0	0
Possession Time	21:11	26:49
1st Quarter	5:19	6:41
2nd Quarter	6:40	5:20
3rd Quarter	4:14	7:46
4th Quarter	4:58	7:02
Third-Down Conversions	7 of 11	6 of 12
Fourth-Down Conversions	0 of 0	2 of 5
Red-Zone Scores-Chances	1-1	2-4
Touchdowns	1-1	2-4
Field goals	0-1	0-4
Sacks By: Number-Yards	0-0	0-0
PAT Kicks	1-1	0-0
Field Goals	0-0	0-0

### Individual Statistics (Final) The Automated ScoreBook Powell vs Douglas (Nov 11, 2011 at Laramie, Wyo.)

#### Powell

#### Douglas

Rushing	No.	Gain	Loss	Net	TD	Lg	Avg	Rushing	No.	Gain	Loss	Net	TD	Lg	Avg
CRAGOE, Josh	18	87	5	82	0	19	4.6	MILLER, Tanner	34	284	4	280	0	42	8.2
SCHWAHN,Keithen	4	36	0	36	1	16	9.0	ANDREWS,Luke	8	46	1	45	0	22	5.6
OLSON,Olie	5	34	3	31	0	19	6.2	PARKS, Braidy	6	24	0	24	0	7	4.0
LYNCH,Garrett	2	8	0	8	0	7	4.0	LAKE,Jake	2	3	0	3	0	3	1.5
SLEEP, Vince	2	6	0	6	0	4	3.0	Totals	50	357	5	352	0	42	7.0
HENY,Cory	1	3	0	3	0	3	3.0								
TEAM	1	0	2	-2	0	0	-2.0								
Totals	33	174	10	164	1	19	5.0								
Passing	C	-A-I	Yd	s TD	Lor	na	Sack	Passing	C	-A-I	Yc	le TD	Lo	na	Sack
CRAGOE, Josh		<u> </u>	15			50	0	ANDREWS,Luke		11-2		68 2		20	0
SCHWAHN,Keithen	-	-1-0	1	-		12	0	Totals		11-2		<u>8</u> 2		20	0
Totals		-16-0	16			50	0	10(013	0-	11-2	Ľ	<i>i</i> 0 2		20	0
							-								
Receiving	No	. Yar	ds '	ΓD	Long			Receiving	No	. Ya	rds	TD	Long		
HENY,Cory	3	3	55	0	28			ETCHEMENDY, Ty	3	3	46	1	20		
OLSON,Olie	2	2	23	0	13			PARKS,Braidy	2	2	15	1	12		
SCHWAHN,Keithen	2	2	17	0	11			WHITE,Nick	1	l	7	0	7		
SCHWAHN,Duane	1		50	1	50			Totals	6	3	68	2	20		
WISE,Cooper	1		15	0	15										
LYNCH,Garrett	1		8	0	8										
Totals	10	) 1	68	1	50										
Punting	No.	Yds		g Lo		In20		Punting	No.	Yds		g Lo		In20	
SCHWAHN, Duane	4	175	43.		47		<u>2 0</u>	READ,Lane	1	37			37	C	
Totals	4	175	43.	8	47	2	2 0	Totals	1	37	7 37	.0	37	C	) 1
	Б	unt	K	ickoff		ntor	cept		Б	unt	ĸ	ickoff		Intor	cept
Returns	No Y					y Yo		Returns	No Y		.g No		Lg N		
OLSON,Olie	0			0	0 1		99	CORBETT,Grady	2	5	5 2				<u>s Lg</u>
WISE,Cooper	0			0	0 1	-	0 0	ETCHEMENDY, Ty	0	0	0 1			-	0 0
CRAGOE,Josh	0		2		23 0	-	0 0	Totals	2	5	5 3				$\frac{0}{0}$ 0
Totals	0		$\frac{2}{2}$		23 2		99	10(013	2	5	5 5	55	~ '	5	0 0
	Ū	0	/I <del>-</del>	10	-	_	0 0								
Field goals	Qtr	Time	Dist		Res			Field goals	Qtr	Time	Dis	t	Res	ult	
	Qtr	Time	Dist	<u>t</u>	Res	ult									
Kickoffs	Qtr No.	Time Yard	Dist	t Avg	Res TB	ult OE	<u> </u>	Kickoffs	No.	Yard	ds	Avg	тв	OB	
	Qtr	Time	Dist	<u>t</u>	Res	ult	<u> </u>			Yard	ds				
Kickoffs SCHWAHN,Duane All-purpose	Qtr No. 3 Rur	Time Yard 14	Dist	t Avg 19.0 PR	<b>Res</b> <b>TB</b> 0	ult OE	<u>B</u> ) Total	Kickoffs READ,Lane All-purpose	No. 3 Rur	Yaro 14	ds 40 v KR	<b>Avg</b> 46.7	<b>TB</b> 0	OB C R	<u>.</u> Total
Kickoffs SCHWAHN,Duane	Qtr No. 3 Rur 82	<u>Time</u> Yard 14 <u>Rcv</u> 2 0	Dist	t Avg 19.0 PR	<b>Res</b> <b>TB</b> 0	ult OE	<u>3</u> )	Kickoffs READ,Lane	<b>No.</b> 3	Yaro 14	<b>ds</b> 40	<b>Avg</b> 46.7	<b>TB</b> 0	OB	)
Kickoffs SCHWAHN,Duane All-purpose	Qtr No. 3 Rur	<u>Time</u> Yard 14 <u>Rcv</u> 2 0	Dist	t Avg 19.0 PR 0	<b>Res</b> <b>TB</b> 0	ult OE	<u>B</u> ) Total	Kickoffs READ,Lane All-purpose	No. 3 Rur	Yaro 14 n Rcv	ds 40 v KR	<b>Avg</b> 46.7 2 <b>PR</b>	<b>TB</b> 0	OB C R	<u>.</u> Total
Kickoffs SCHWAHN,Duane All-purpose CRAGOE,Josh	Qtr No. 3 Rur 82	Time           Yard           14           Rcv           2         0           23	Dist s / 7 / KR 43	t 19.0 PR 0 0	Res           TB           0           IF           0	ult OE ( R	<u>3</u> ) Total 125	Kickoffs READ,Lane <u>All-purpose</u> MILLER,Tanner	<b>No.</b> 3 <b>Rur</b> 280	Yaro 14 <u>14</u> 14 14 14 14	ds 40 v KR	Avg 46.7 PR 0 0	<b>TB</b> 0	<b>OB</b> C <b>R</b> 0	<u>.</u> <b>Total</b> 280

FUMBLES: Powell-CRAGOE, Josh 1-0. Douglas-None.

#### Defensive Statistics (Final) The Automated ScoreBook Powell vs Douglas (Nov 11, 2011 at Laramie, Wyo.)

##	Powell	Solo	Ast	Total	Sacks-Yds	TFL-Yds	FF	FR-Yds	Int-Yds	BrUp	Blks	QBH
30	PHISTER,Brendon	2	15	17	-	1.0-2	-	-	-	-	-	-
46	SLEEP,Vince	5	11	16	-	0.5-1	-	-	-	-	-	-
53	LUJAN, Anthony	3	5	8	-	-	-	-	-	-	-	-
54	OHMAN,Dillon	3	5	8	-	-	-	-	-	-	-	-
10	CRAGOE, Josh	2	5	7	-	0.5-1	-	-	-	-	-	-
84	PATTERSON, Tyler	0	7	7	-	-	-	-	-	-	-	-
21	THIEL,Zach	2	4	6	-	-	-	-	-	-	-	-
39	LYNCH,Garrett	1	5	6	-	1.0-1	-	-	-	-	-	-
65	MUNDY,Mike	1	2	3	-	-	-	-	-	-	-	-
7	OLSON,Olie	1	2	3	-	-	-	-	1-9	-	-	-
3	WISE,Cooper	0	3	3	-	-	-	-	1-0	-	-	-
20	HENY,Cory	0	3	3	-	-	-	-	-	-	-	-
17	CRAGOE,Hayden	1	1	2	-	-	-	-	-	-	-	-
33	BOWERS, Jakob	1	0	1	-	-	-	-	-	-	-	-
40	BENNETT,Cameron	1	0	1	-	-	-	-	-	-	-	-
	Totals	23	68	91	0.0-0	3.0-5	0	0-0	2-9	0	0	0
##	Douglas	Solo	Ast	Total	Sacks-Yds	TFL-Yds	FF	FR-Yds	Int-Yds	BrUp	Blks	QBH
34		5	4	9	-	0.5-1	-	-	-	-	-	-
9	PARKS,Braidy	6	2	8	-	0.5-1	-	-	-	-	-	-
27	READ,Lane	3	3	6	-	-	-	-	-	-	-	-
8	BURGENER,Reed	2	4	6	-	-	-	-	-	-	-	-
2	ETCHEMENDY,Ty	3	2	5	-	-	-	-	-	-	-	-
40	LAKE,Jake	1	4	5	-	-	-	-	-	-	-	-
24	CORBETT, Grady	2	2	4	-	-	-	-	-	-	-	-
7	MILLER,Tanner	2	2	4	-	1.0-1	-	-	-	-	-	-
66	POPE,Tyler	1	2	3	-	-	-	-	-	-	-	-
82	WHITE,Nick	0	3	3	-	-	-	-	-	-	-	-
11	ANDREWS,Luke	2	0	2	-	-	-	-	-	1	-	-
	Totals	27	28	55	0.0-0	2.0-3	0	0-0	0-0	1	0	0
	10(0)5	21	20	00	0.0 0	2.0 0	0	00	0-0		0	0

### Drive Chart (By Team) (Final) The Automated ScoreBook Powell vs Douglas (Nov 11, 2011 at Laramie, Wyo.)

			Drive	Started		Dri	ve Ended	Consum	ed
Team	Qtr	Spot	Time	Obtained	Spot	Time	How lost	PI - Yds	TOP
PO	1st	P04	06:33	Downs	D00	01:14	*TOUCHDOWN	12 - 96	5:19.
PO	2nd	P18	11:41	Interception	P30	09:17	Punt	6 - 12	2:24
PO		P20	07:39	Interception	P23	04:57	Punt	4 - 3	2:42
PO		P27	01:34	Kickoff	P47	00:00	End of half	5 - 20	1:34
PO	3rd	P22	12:00	Kickoff	P45	10:13	Punt	4 - 23	1:47
PO		P20	05:50	Punt	P39	03:23	Punt	6 - 19	2:27
PO	4th	P02	11:15	Downs	D00	06:32	*TOUCHDOWN	11 - 98	4:43
PO		P34	00:15	Kickoff	P32	00:00	End of half	1 - (2)	0:15

	1st	2nd	3rd	4th	1st	2nd	
Powell	Qtr	Qtr	Qtr	Qtr	Half	Half	Total
Time of possession	05:19	06:40	04:14	04:58	11:59	09:12	21:11
3rd down conversions	2-2	1-3	1-3	3-3	3-5	4-6	7-11
Average field position	P04	P21	P21	P18	P17	P19	P18
4th down conversions	0-0	0-0	0-0	0-0	0-0	0-0	0-0

			Drive	Started		Dri	ve Ended	Consum	ed
Team	Qtr	Spot	Time	Obtained	Spot	Time	How lost	PI - Yds	TOP
DO	1st	D27	12:00	Kickoff	P04	06:33	Downs	14 - 69	5:27 .
DO		D34	01:14	Kickoff	P22	11:41	Interception	5 - 44	1:33
DO	2nd	D24	09:17	Punt	P31	07:39	Interception	4 - 45	1:38
DO		D40	04:57	Punt	P00	01:34	<b>*TOUCHDOWN</b>	7 - 60	3:23 .
DO	3rd	D15	10:13	Punt	P37	05:50	Punt	8 - 48	4:23
DO		D07	03:23	Punt	P02	11:15	Downs	10 - 91	4:08.
DO	4th	D27	06:32	Kickoff	P00	00:15	*TOUCHDOWN	13 - 73	6:17 .

	1st	2nd	3rd	4th	1st	2nd	
Douglas	Qtr	Qtr	Qtr	Qtr	Half	Half	Total
Time of possession	06:41	05:20	07:46	07:02	12:01	14:48	26:49
3rd down conversions	1-3	3-4	0-1	2-4	4-7	2-5	6-12
Average field position	D30	D32	D11	D27	D31	D16	D24
4th down conversions	1-2	0-1	0-0	1-2	1-3	1-2	2-5

### Drive Chart (By Quarter) (Final) The Automated ScoreBook Powell vs Douglas (Nov 11, 2011 at Laramie, Wyo.)

			Drive	Started		Dri	ve Ended	Consum	ed
Team	Qtr	Spot	Time	Obtained	Spot	Time	How lost	PI - Yds	TOP
DO	1st	D27	12:00	Kickoff	P04	06:33	Downs	14 - 69	5:27 .
PO		P04	06:33	Downs	D00	01:14	<b>*TOUCHDOWN</b>	12 - 96	5:19.
DO		D34	01:14	Kickoff	P22	11:41	Interception	5 - 44	1:33
PO	2nd	P18	11:41	Interception	P30	09:17	Punt	6 - 12	2:24
DO		D24	09:17	Punt	P31	07:39	Interception	4 - 45	1:38
PO		P20	07:39	Interception	P23	04:57	Punt	4 - 3	2:42
DO		D40	04:57	Punt	P00	01:34	<b>*TOUCHDOWN</b>	7 - 60	3:23 .
PO		P27	01:34	Kickoff	P47	00:00	End of half	5 - 20	1:34
PO	3rd	P22	12:00	Kickoff	P45	10:13	Punt	4 - 23	1:47
DO		D15	10:13	Punt	P37	05:50	Punt	8 - 48	4:23
PO		P20	05:50	Punt	P39	03:23	Punt	6 - 19	2:27
DO		D07	03:23	Punt	P02	11:15	Downs	10 - 91	4:08.
PO	4th	P02	11:15	Downs	D00	06:32	<b>*TOUCHDOWN</b>	11 - 98	4:43
DO		D27	06:32	Kickoff	P00	00:15	<b>*TOUCHDOWN</b>	13 - 73	6:17.
PO		P34	00:15	Kickoff	P32	00:00	End of half	1 - (2)	0:15

#### Quickie Statistics (Final) Powell vs Douglas (Nov 11, 2011 at Laramie, Wyo.)

	PO	DO
Score	15	14
FIRST DOWNS	15	21
RUSHES-YARDS (NET)	33-164	50-352
PASSING YDS (NET)	168	68
Passes Att-Comp-Int	16-10-0	11-6-2
TOTAL OFFENSE PLAYS-YARDS	49-332	61-420
Fumble Returns-Yards	0-0	0-0
Punt Returns-Yards	0-0	2-5
Kickoff Returns-Yards	2-43	3-55
Interception Returns-Yards	2-9	0-0
Punts (Number-Avg)	4-43.8	1-37.0
Fumbles-Lost	1-0	0-0
Penalties-Yards	6-83	4-18
Possession Time	21:11	26:49
Third-Down Conversions	7 of 11	6 of 12
Fourth-Down Conversions	0 of 0	2 of 5
Red-Zone Scores-Chances	1-1	2-4

#### Powell Douglas Rushing No. Gain Loss TD Avg Rushing No. Gain Loss Net TD Net Lg Lg Avg MILLER, Tanner CRAGOE, Josh 18 87 82 0 19 4.6 34 284 280 0 42 8.2 5 4 8 SCHWAHN,Keithen 4 36 0 36 1 16 9.0 ANDREWS,Luke 46 1 45 0 22 5.6 5 OLSON,Olie 34 3 31 0 19 6.2 PARKS, Braidy 6 24 0 24 0 7 4.0 LYNCH,Garrett 2 8 0 8 0 7 4.0 LAKE, Jake 2 3 0 3 0 3 1.5 Passing C-A-I Yds TD Long Sack Passing C-A-I Yds TD Long Sack CRAGOE, Josh ANDREWS,Luke 9-15-0 156 50 0 6-11-2 68 2 20 1 0 SCHWAHN,Keithen 1-1-0 12 0 12 0 Long Receiving No. Yards TD Long Receiving No. Yards TD HENY,Cory ETCHEMENDY, Ty 3 3 55 0 28 46 1 20 **OLSON.Olie** 2 23 13 PARKS, Braidy 2 15 12 0 1 SCHWAHN,Keithen 2 17 0 11 WHITE,Nick 1 7 0 7 SCHWAHN, Duane 50 1 50 1 Long Punting No. Yds Avg In20 ΤВ Punting No. Yds Avg Long In20 ΤВ SCHWAHN, Duane 4 175 43.8 47 0 READ,Lane 37 37.0 37 1 2 1 0 Punt Returns No. Yards TD Long Punt Returns No. Yards TD Long CORBETT, Grady 2 0 5 5 Long Long **Kick Returns** Yards TD **Kick Returns** Yards TD No. No. CRAGOE, Josh 43 CORBETT, Grady 2 0 23 2 40 0 21 ETCHEMENDY, Ty 1 15 0 15 Tackles UA-A Total Sacks TFL Tackles UA-A Total Sacks TFL PHISTER, Brendon BARKER,Logan 2-15 17 0.0 1.0 5-4 9 0.0 0.5 SLEEP,Vince 5-11 0.5 PARKS, Braidy 6-2 0.5 16 0.0 8 0.0 3-5 0.0 LUJAN, Anthony 8 0.0 READ,Lane 3-3 0.0 0.0 6 OHMAN, Dillon 3-5 8 0.0 0.0 BURGENER,Reed 2-4 0.0 6 0.0 Time Scoring Play V-H Qtr 1st 01:14 PO - SCHWAHN, Keithen 8 yd run (WICHMAN, Cody kick), 12-96 5:19 7 - 0 01:34 DO - ETCHEMENDY, Ty 20 yd pass from ANDREWS, Luke (MILLER, Tanner rush), 7-60 3:23 7 - 8 2nd 06:32 PO - SCHWAHN, Duane 50 vd pass from CRAGOE, Josh (OLSON, Olie rush), 11-98 4:43 15 - 8 4th

00:15 DO - PARKS, Braidy 3 yd pass from ANDREWS, Luke (ANDREWS, Luke pass failed), 13-73 6:17 15 - 14

## Play-by-Play Summary (1st quarter) Powell vs Douglas (Nov 11, 2011 at Laramie, Wyo.)

Powell wins the toss, d	efers. Powell to defend north goal.	
, -	SCHWAHN, Duane kickoff 52 yards to the DO8, CORBETT, Grady return 19 yards to the DO27	
	(HENY,Cory:PHISTER,Brendon).	
1-10 DO 27	ANDREWS, Luke pass complete to PARKS, Braidy for 12 yards to the DO39, 1ST DOWN DO	P1
	(LUJAN, Anthony).	
1-10 DO 39	MILLER, Tanner rush for 6 yards to the DO45 (MUNDY, Mike).	
2-4 DO 45	MILLER, Tanner rush for 14 yards to the PO41, 1ST DOWN DO (SLEEP, Vince).	R2
1-10 PO 41	PARKS, Braidy rush for 7 yards to the PO34 (PHISTER, Brendon; PATTERSON, Tyler).	
2-3 PO 34	MILLER, Tanner rush for 2 yards to the PO32 (OHMAN, Dillon; SLEEP, Vince).	
3-1 PO 32	ANDREWS, Luke rush for 5 yards to the PO27, 1ST DOWN DO (PHISTER, Brendon).	R3
1-10 PO 27	MILLER, Tanner rush for 4 yards to the PO23 (SLEEP, Vince; PATTERSON, Tyler).	
2-6 PO 23	MILLER, Tanner rush for loss of 2 yards to the PO25 (SLEEP, Vince: PHISTER, Brendon).	
3-8 PO 25	ANDREWS,Luke rush for 7 yards to the PO18 (CRAGOE,Josh).	
4-1 PO 18	MILLER, Tanner rush for 6 yards to the PO12, 1ST DOWN DO (THIEL, Zach; WISE, Cooper).	R4
1-10 PO 12	ANDREWS, Luke pass incomplete to ETCHEMENDY, Ty.	
2-10 PO 12	PENALTY DO false start 5 yards to the PO17.	
2-15 PO 17	ANDREWS,Luke pass incomplete to MILLER,Tanner.	
3-15 PO 17	PENALTY PO Encroachment 5 yards to the PO12.	
3-10 PO 12	ANDREWS,Luke pass complete to WHITE,Nick for 7 yards to the PO5 (THIEL,Zach;OLSON,Olie).	
4-3 PO 05	ANDREWS,Luke rush for 1 yard to the PO4 (LYNCH,Garrett;WISE,Cooper).	
	14 plays, 69 yards, 5:27	
OWELL drive start a		
1-10 PO 04	CRAGOE, Josh rush for 3 yards to the PO7 (POPE, Tyler; MILLER, Tanner).	
2-7 PO 07	SCHWAHN,Keithen rush for 16 yards to the PO23, 1ST DOWN PO (PARKS,Braidy).	R1
1-10 PO 23	CRAGOE, Josh rush for 19 yards to the PO42, 1ST DOWN PO (POPE, Tyler).	R2
1-10 PO 42	SLEEP, Vince rush for 4 yards to the PO46 (READ, Lane; LAKE, Jake).	112
2-6 PO 46	OLSON,Olie rush for 15 yards to the DO39, 1ST DOWN PO (ETCHEMENDY,Ty).	R3
1-10 DO 39	CRAGOE, Josh rush for 4 yards to the DO35 (LAKE, Jake; BURGENER, Reed).	
2-6 DO 35	OLSON,Olie rush for loss of 1 yard to the DO36 (MILLER,Tanner).	
3-7 DO 36	CRAGOE, Josh pass complete to SCHWAHN, Keithen for 11 yards to the DO25, 1ST DOWN PO	P4
01 2000	(CORBETT, Grady; BARKER, Logan).	
1-10 DO 25	CRAGOE, Josh rush for 5 yards to the DO20 (READ, Lane).	
2-5 DO 20	SLEEP, Vince rush for 2 yards to the DO18 (LAKE, Jake).	
3-3 DO 18	Timeout Douglas, clock 01:43.	
3-3 DO 18	CRAGOE, Josh pass complete to OLSON, Olie for 10 yards to the DO8, 1ST DOWN PO	P5
	(MILLER, Tanner: WHITE, Nick).	15
1-G DO 08	SCHWAHN, Keithen rush for 8 yards to the DO0, TOUCHDOWN, clock 01:14.	
1-G DO 03	WICHMAN,Cody kick attempt good.	
10 00 00	Powell 7, Douglas 0	
	12 plays, 96 yards, 5:19	
	SCHWAHN, Duane kickoff 41 yards to the DO19, ETCHEMENDY, Ty return 15 yards to the DO34	
	(CRAGOE,Hayden;HENY,Cory).	
OUGLAS drive start		
1-10 DO 34	MILLER, Tanner rush for 42 yards to the PO24, 1ST DOWN DO (THIEL, Zach; OLSON, Olie).	R5
1-10 PO 24	MILLER, Tanner rush for 2 yards to the PO22 (LUJAN, Anthony; PATTERSON, Tyler).	113
2-8 PO 22	PENALTY DO illegal motion 5 yards to the PO27.	
2-13 PO 27	MILLER, Tanner rush for 5 yards to the PO22 (MUNDY, Mike; PATTERSON, Tyler).	
2-13 1021	END OF 1st QUARTER: Powell 7, Douglas 0	

		Time		1st D	owns		Conve	rsions			
Quarter Summary	Score	Poss	R	Р	Х	Т	3rd	4th	Rushing	Passing	Penalties
Powell	7	05:19	3	2	0	5	2-2	0-0	10-75	2-2-0-21	1-5
Douglas	0	06:41	4	1	0	5	1-3	1-2	13-99	2-4-0-19	2-10

## Quickie Statistics (1st quarter only) Powell vs Douglas (Nov 11, 2011 at Laramie, Wyo.)

	PO	DO
Score	7	0
FIRST DOWNS	5	5
RUSHES-YARDS (NET)	10-75	13-99
PASSING YDS (NET)	21	19
Passes Att-Comp-Int	2-2-0	4-2-0
TOTAL OFFENSE PLAYS-YARDS	12-96	17-118
Fumble Returns-Yards	0-0	0-0
Punt Returns-Yards	0-0	0-0
Kickoff Returns-Yards	0-0	2-34
Interception Returns-Yards	0-0	0-0
Punts (Number-Avg)	0-0.0	0-0.0
Fumbles-Lost	0-0	0-0
Penalties-Yards	1-5	2-10
Possession Time	05:19	06:41
Third-Down Conversions	2 of 2	1 of 3
Fourth-Down Conversions	0 of 0	1 of 2

#### Powell

Powell		Douglas				
Rushing	No. Gain Loss Net TD Lg Avg	Rushing	No. Gair	n Loss	Net TD	Lg Avg
CRAGOE, Josh	4 31 0 31 0 19 7.8	MILLER, Tanner	9 8'	1 2	79 0	42 8.8
SCHWAHN,Keithen	2 24 0 24 1 16 12.0	ANDREWS,Luke	3 13	30	13 0	7 4.3
OLSON,Olie	2 15 1 14 0 15 7.0	PARKS,Braidy	1 7	70	70	7 7.0
SLEEP,Vince	2 6 0 6 0 4 3.0					
Passing	C-A-I Yds TD Long Sack	Passing	C-A-I	Yd	s TD Lo	ng Sack
CRAGOE, Josh	2-2-0 21 0 11 0	ANDREWS,Luke	2-4-0	19	90	12 0
Receiving	No. Yards TD Long	Receiving	No. Y	ards 1	۲D Long	
SCHWAHN,Keithen	1 11 0 11	PARKS,Braidy	1	12	0 12	
OLSON,Olie	1 10 0 10	WHITE,Nick	1	7	0 7	
Punting	No. Yds Avg Long In20 TB	Punting	No. Yo	ds Avg	g Long	In20 TB
Punt Returns	No. Yards TD Long	Punt Returns	No. Ya	ards T	D Long	
Kick Returns	No. Yards TD Long	Kick Returns	No. Ya	ards T	D Long	
		CORBETT, Grady	1	19	0 19	
		ETCHEMENDY, Ty	1	15	0 15	
Tackles	UA-A Total Sacks TFL	Tackles	UA-A	Total	Sacks	TFL
SLEEP,Vince	1-3 4 0.0 0.5	MILLER,Tanner	1-2	3	0.0	1.0
PHISTER, Brendon	1-3 4 0.0 0.5	LAKE,Jake	1-2	3	0.0	0.0
PATTERSON, Tyler	0-4 4 0.0 0.0	POPE,Tyler	1-1	2	0.0	0.0
THIEL,Zach	0-3 3 0.0 0.0	READ,Lane	1-1	2	0.0	0.0
Qtr Time	Scoring Play					V-H
	PO - SCHWAHN, Keithen 8 yd run (WICHM/	N,Cody kick), 12-96 5:19				7 - 0

## Play-by-Play Summary (2nd quarter) Powell vs Douglas (Nov 11, 2011 at Laramie, Wyo.)

3-8 PO 22 3-8 PO 22	Start of 2nd quarter, clock 12:00. ANDREWS,Luke pass incomplete to CORBETT,Grady.	
4-8 PO 22	ANDREWS,Luke pass intercepted by OLSON,Olie at the PO9, OLSON,Olie return 9 yards to the PO18 (CORBETT,Grady).	
	5 plays, 44 yards, 1:33	
POWELL drive start a	: 11:41.	
1-10 PO 18	HENY, Cory rush for 3 yards to the PO21 (BURGENER, Reed; CORBETT, Grady).	
2-7 PO 21	CRAGOE, Josh rush for 3 yards to the PO24 (PARKS, Braidy).	
3-4 PO 24	CRAGOE, Josh pass complete to OLSON, Olie for 13 yards to the PO37, 1ST DOWN PO (ANDREWS, Luke).	P6
1-10 PO 37	CRAGOE, Josh pass incomplete to SCHWAHN, Duane.	
2-10 PO 37	OLSON,Olie rush for loss of 2 yards to the PO35 (PARKS,Braidy;BARKER,Logan).	
3-12 PO 35 3-17 PO 30	PENALTY PO false start 5 yards to the PO30. CRAGOE, Josh pass incomplete to WISE, Cooper.	
4-17 PO 30	SCHWAHN, Duane punt 46 yards to the DO24, fair catch by CORBETT, Grady.	
4-17 10.50	6 plays, 12 yards, 2:24	
DOUGLAS drive start		
1-10 DO 24	LAKE, Jake rush for 3 yards to the DO27 (OHMAN, Dillon).	
2-7 DO 27	MILLER, Tanner rush for 1 yard to the DO28 (SLEEP, Vince; PHISTER, Brendon).	
3-6 DO 28	MILLER, Tanner rush for 41 yards to the PO31, 1ST DOWN DO (THIEL, Zach).	R6
1-10 PO 31	ANDREWS,Luke pass intercepted by WISE,Cooper at the PO0, WISE,Cooper return 0 yards to	
	the PO0, touchback.	
	4 plays, 45 yards, 1:38	
POWELL drive start a		_
1-10 PO 20	CRAGOE, Josh rush for 11 yards to the PO31, 1ST DOWN PO (BARKER, Logan).	R7
1-10 PO 31	PENALTY PO holding 17 yards to the PO14.	
1-27 PO 14	CRAGOE, Josh rush for no gain to the PO14 (READ, Lane; PARKS, Braidy).	
2-27 PO 14 3-24 PO 17	CRAGOE, Josh rush for 3 yards to the PO17 (BARKER, Logan). SCHWAHN, Keithen rush for 6 yards to the PO23 (ETCHEMENDY, Ty).	
4-18 PO 23	SCHWARN, Reither rush for 6 yards to the PO25 (ETCHEMEND 1, ry). SCHWARN, Duane punt 42 yards to the DO35, CORBETT, Grady return 5 yards to the DO40	
410 1020	(CRAGOE, Josh; HENY, Cory).	
	4 plays, 3 yards, 2:42	
DOUGLAS drive start		
1-10 DO 40	MILLER, Tanner rush for 22 yards to the PO38, 1ST DOWN DO (THIEL, Zach).	R7
1-10 PO 38	MILLER, Tanner rush for 4 yards to the PO34 (PHISTER, Brendon; SLEEP, Vince).	
2-6 PO 34 3-1 PO 29	MILLER,Tanner rush for 5 yards to the PO29 (PHISTER,Brendon). Timeout Powell, clock 03:16.	
3-1 PO 29 3-1 PO 29	ANDREWS, Luke rush for 5 yards to the PO24, 1ST DOWN DO (PHISTER, Brendon; LUJAN, Anthony).	R8
1-10 PO 24	PARKS, Braidy rush for 3 yards to the PO21 (PHISTER, Brendon; MUNDY, Mike).	i to
2-7 PO 21	MILLER, Tanner rush for 1 yard to the PO20 (SLEEP, Vince).	
3-6 PO 20	ANDREWS, Luke pass complete to ETCHEMENDY, Ty for 20 yards to the PO0, 1ST DOWN DO,	P9
	TOUCHDOWN, clock 01:34.	
1-G PO 03	MILLER, Tanner rush attempt good.	
	Douglas 8, Powell 7	
	7 plays, 60 yards, 3:23	
	READ, Lane kickoff 56 yards to the PO4, CRAGOE, Josh return 23 yards to the PO27	
	(BURGENER,Reed;WHITE,Nick).	
POWELL drive start a		Do
1-10 PO 27 1-10 PO 38	CRAGOE, Josh rush for 11 yards to the PO38, 1ST DOWN PO (BURGENER, Reed). OLSON, Olie rush for no gain to the PO38 (PARKS, Braidy).	R8
2-10 PO 38	CRAGOE, Josh pass complete to WISE, Cooper for 15 yards to the DO47, 1ST DOWN PO	P9
210 1030	(BURGENER,Reed).	15
1-10 DO 47	Timeout Powell, clock 00:36.	
1-10 DO 47	CRAGOE, Josh pass complete to LYNCH, Garrett for 8 yards to the DO39 (BARKER, Logan),	
	PENALTY PO holding 14 yards to the PO47.	
1-16 PO 47	1st and 16.	
1-16 PO 47	CRAGOE, Josh pass incomplete to WISE, Cooper.	
	End of half, clock 00:00.	
	5 plays, 20 yards, 1:34	
	END OF 2nd QUARTER: Douglas 8, Powell 7	
	Time 1st Downs Conversions	
Quarter Sum		

		Time		1st D	owns		Conve	rsions			
Quarter Summary	Score	Poss	R	Р	Х	Т	3rd	4th	Rushing	Passing	Penalties
Powell	0	06:40	2	2	0	4	1-3	0-0	9-35	3-6-0-36	3-36
Douglas	8	05:20	3	1	0	4	3-4	0-1	9-85	1-4-2-20	0-0

## Quickie Statistics (2nd quarter only) Powell vs Douglas (Nov 11, 2011 at Laramie, Wyo.)

	PO	DO
Score	0	8
FIRST DOWNS	4	4
RUSHES-YARDS (NET)	9-35	9-85
PASSING YDS (NET)	36	20
Passes Att-Comp-Int	6-3-0	4-1-2
TOTAL OFFENSE PLAYS-YARDS	15-71	13-105
Fumble Returns-Yards	0-0	0-0
Punt Returns-Yards	0-0	1-5
Kickoff Returns-Yards	1-23	0-0
Interception Returns-Yards	2-9	0-0
Punts (Number-Avg)	2-44.0	0-0.0
Fumbles-Lost	0-0	0-0
Penalties-Yards	3-36	0-0
Possession Time	06:40	05:20
Third-Down Conversions	1 of 3	3 of 4
Fourth-Down Conversions	0 of 0	0 of 1

#### Powell

Powell			Douglas				
Rushing	No. Gain Loss Net	TD Lg Avg	Rushing	No. C	Gain Loss	s Net TD	Lg Avg
CRAGOE, Josh	5 28 0 28	0 11 5.6	MILLER, Tanner	6	74 (	) 74 0	
SCHWAHN,Keithen	1 6 0 6	0 6 6.0	ANDREWS,Luke	1	5 (	) 5 0	5 5.0
HENY,Cory	1 3 0 3	0 3 3.0	PARKS,Braidy	1	3 (	) 3 0	
OLSON,Olie	2 0 2 -2	0 0 -1.0	LAKE,Jake	1	3 (	0 3 0	3 3.0
Passing	C-A-I Yds TD	Long Sack	Passing	C-A	Α-I )	ds TD Lo	ong Sack
CRAGOE, Josh	3-6-0 36 0	15 0	ANDREWS,Luke	1-4	-2	20 1	20 0
Receiving	No. Yards TD I	ong	Receiving	No.	Yards	TD Long	g
WISE,Cooper	1 15 0	15	ETCHEMENDY, Ty	1	20	1 2	0
OLSON,Olie	1 13 0	13					
LYNCH,Garrett	1 8 0	8					
Punting	No. Yds Avg Lo	ng In20 TB	Punting	No.	Yds A	vg Long	In20 TB
SCHWAHN, Duane	2 88 44.0	46 0 0					
Punt Returns	No. Yards TD L	.ong	Punt Returns	No.	Yards	TD Long	9
			CORBETT,Grady	1	5		5
Kick Returns		.ong	Kick Returns	No.	Yards	TD Long	3
CRAGOE, Josh	1 23 0	23					
Tackles	UA-A Total Sacks	s TFL	Tackles	UA-A	Total	Sacks	TFL
PHISTER,Brendon	1-4 5 0.0	0.0	BARKER,Logan	3-1	4	0.0	0.5
SLEEP,Vince	1-2 3 0.0	0.0	BURGENER, Reed	2-2	4	0.0	0.0
THIEL,Zach	2-0 2 0.0	0.0	PARKS,Braidy	2-2	4	0.0	0.5
OHMAN, Dillon	1-0 1 0.0	0.0	CORBETT, Grady	1-1	2	0.0	0.0
Qtr Time S	coring Play						V-H
	PO - SCHWAHN, Keithen 8	3 vd run (WICHMAN	Cody kick) 12-96 5-19				7-0
	O - ETCHEMENDY, Ty 20 yd p						0 - 8

## Play-by-Play Summary (3rd quarter) Powell vs Douglas (Nov 11, 2011 at Laramie, Wyo.)

	Start of 3rd quarter, clock 12:00, DO ball on DO40.	
	READ, Lane kickoff 58 yards to the PO2, CRAGOE, Josh return 20 yards to the PO22	
	(LAKE,Jake;ETCHEMENDY,Ty).	
POWELL drive start at		
1-10 PO 22	OLSON,Olie rush for 19 yards to the PO41, 1ST DOWN PO (ANDREWS,Luke).	R10
1-10 PO 41	CRAGOE, Josh rush for 2 yards to the PO43 (PARKS, Braidy).	
2-8 PO 43	CRAGOE, Josh pass incomplete to HENY, Cory.	
3-8 PO 43	CRAGOE, Josh rush for 2 yards to the PO45 (BARKER, Logan).	
4-6 PO 45	SCHWAHN, Duane punt 40 yards to the DO15, downed.	
	4 plays, 23 yards, 1:47	
DOUGLAS drive start a		
1-10 DO 15	MILLER, Tanner rush for 8 yards to the DO23 (CRAGOE, Josh; PATTERSON, Tyler).	<b>D</b> 40
2-2 DO 23 1-10 DO 26	MILLER, Tanner rush for 3 yards to the DO26, 1ST DOWN DO (PATTERSON, Tyler; PHISTER, Brendon).	R10
2-8 DO 28	MILLER,Tanner rush for 2 yards to the DO28 (LYNCH,Garrett;SLEEP,Vince). MILLER,Tanner rush for 11 yards to the DO39, 1ST DOWN DO (SLEEP,Vince;PHISTER,Brendon).	R11
1-10 DO 39	MILLER, Tanner rush for 17 yards to the PO44, 1ST DOWN DO (SLEEP, MICe, PRISTER, Blendon). MILLER, Tanner rush for 17 yards to the PO44, 1ST DOWN DO (LUJAN, Anthony).	R12
1-10 DO 39 1-10 PO 44	LAKE, Jake rush for no gain to the PO44 (PHISTER, Brendon; CRAGOE, Josh).	112
2-10 PO 44	PARKS, Braidy rush for no gain to the PO44 (SLEEP, Vince).	
3-10 PO 44	ANDREWS, Luke pass complete to ETCHEMENDY, Ty for 7 yards to the PO37 (SLEEP, Vince).	
4-3 PO 37	READ,Lane punt 37 yards to the PO0, touchback.	
	8 plays, 48 yards, 4:23	
POWELL drive start at		
1-10 PO 20	CRAGOE, Josh rush for 6 yards to the PO26 (READ, Lane).	
2-4 PO 26	CRAGOE, Josh rush for loss of 5 yards to the PO21, fumble by CRAGOE, Josh recovered by PO	
	TEAM at PO21.	
3-9 PO 21	SCHWAHN,Keithen pass complete to HENY,Cory for 12 yards to the PO33, 1ST DOWN PO.	P11
1-10 PO 33	CRAGOE, Josh rush for 5 yards to the PO38 (MILLER, Tanner).	
2-5 PO 38	LYNCH,Garrett rush for 1 yard to the PO39 (LAKE,Jake;POPE,Tyler).	
3-4 PO 39	CRAGOE, Josh pass incomplete to OLSON, Olie (ANDREWS, Luke).	
4-4 PO 39	SCHWAHN, Duane punt 47 yards to the DO14, CORBETT, Grady return 0 yards to the DO14	
	(CRAGOE, Hayden), PENALTY DO illegal block 7 yards to the DO7, 1st and 10, DO ball on DO7.	
DOUGLAC drive starts	6 plays, 19 yards, 2:27	
DOUGLAS drive start a		
1-10 DO 07 2-8 DO 09	MILLER, Tanner rush for 2 yards to the DO9 (OHMAN, Dillon). ANDREWS, Luke pass complete to ETCHEMENDY, Ty for 19 yards to the DO28, 1ST DOWN DO.	P13
1-10 DO 28	ANDREWS, Luke rush for 22 yards to the 50 yardline, 1ST DOWN DO (BENNETT, Cameron).	R14
1-10 DO 28 1-10 DO 50	MILLER, Tanner rush for 26 yards to the PO24, 1ST DOWN DO (DENNET), Cameron).	R14
1-10 DO 30 1-10 PO 24	MILLER, Tanner rush for 6 yards to the PO18 (CRAGOE, Josh; WISE, Cooper).	1115
2-4 PO 18	MILLER, Tanner rush for 13 yards to the PO5, 1ST DOWN DO (CRAGOE, Josh).	R16
1-G PO 05	MILLER, Tanner rush for 1 yard to the PO4 (PHISTER, Brendon; SLEEP, Vince).	
2-G PO 04	MILLER, Tanner rush for 3 yards to the PO1 (SLEEP, Vince).	
	END OF 3rd QUARTER: Douglas 8, Powell 7	

		Time		1st D	owns		Conve	rsions			
Quarter Summary	Score	Poss	R	Р	Х	Т	3rd	4th	Rushing	Passing	Penalties
Powell	0	04:14	1	1	0	2	1-3	0-0	7-30	1-3-0-12	0-0
Douglas	0	07:46	6	1	0	7	0-1	0-0	14-114	2-2-0-26	1-7

## Quickie Statistics (3rd quarter only) Powell vs Douglas (Nov 11, 2011 at Laramie, Wyo.)

	РО	DO
Score	0	0
FIRST DOWNS	2	7
RUSHES-YARDS (NET)	7-30	14-114
PASSING YDS (NET)	12	26
Passes Att-Comp-Int	3-1-0	2-2-0
TOTAL OFFENSE PLAYS-YARDS	10-42	16-140
Fumble Returns-Yards	0-0	0-0
Punt Returns-Yards	0-0	1-0
Kickoff Returns-Yards	1-20	0-0
Interception Returns-Yards	0-0	0-0
Punts (Number-Avg)	2-43.5	1-37.0
Fumbles-Lost	1-0	0-0
Penalties-Yards	0-0	1-7
Possession Time	04:14	07:46
Third-Down Conversions	1 of 3	0 of 1
Fourth-Down Conversions	0 of 0	0 of 0

#### Powell

Powell		Douglas	
Rushing	No. Gain Loss Net TD Lg Avg	Rushing No. Gain Loss Net TD Lg	Avg
OLSON,Olie	1 19 0 19 0 19 19.0	MILLER, Tanner 11 92 0 92 0 26	8.4
CRAGOE, Josh	5 15 5 10 0 6 2.0	ANDREWS,Luke 1 22 0 22 0 22	22.0
LYNCH,Garrett	1 1 0 1 0 1 1.0	PARKS,Braidy 1 0 0 0 0	0.0
		LAKE,Jake 1 0 0 0 0	0.0
Passing	C-A-I Yds TD Long Sack	Passing C-A-I Yds TD Long	Sack
CRAGOE, Josh	0-2-0 0 0 0 0	ANDREWS,Luke 2-2-0 26 0 19	0
SCHWAHN,Keithen	1-1-0 12 0 12 0		0
Receiving	No. Yards TD Long	Receiving No. Yards TD Long	
HENY,Cory	<u>1 12 0 12</u>	ETCHEMENDY,Ty 2 26 0 19	
	1 12 0 12	ETGHEMENDI, Ty 2 20 0 19	
Punting	No. Yds Avg Long In20 TB	Punting No. Yds Avg Long In20	тв
SCHWAHN, Duane	2 87 43.5 47 2 0	READ,Lane 1 37 37.0 37 0	1
Punt Returns	No. Yards TD Long	Punt Returns No. Yards TD Long	
		CORBETT,Grady 1 0 0 0	
Kick Returns	No. Yards TD Long	Kick Returns No. Yards TD Long	
CRAGOE, Josh	1 20 0 20		
Tackles	UA-A Total Sacks TFL	Tackles UA-A Total Sacks TFI	_
SLEEP,Vince	3-3 6 0.0 0.0	LAKE,Jake 0-2 2 0.0 0.0	5
CRAGOE, Josh	1-3 4 0.0 0.0	PARKS,Braidy 1-0 1 0.0 0.0	)
PHISTER, Brendon	0-4 4 0.0 0.0	ANDREWS,Luke 1-0 1 0.0 0.0	)
PATTERSON, Tyler	0-2 2 0.0 0.0	MILLER, Tanner 1-0 1 0.0 0.0	)
Qtr Time	Scoring Play	V-H	
1st 01:14	PO - SCHWAHN, Keithen 8 yd run (WICHMA		
2nd 01:34	DO - ETCHEMENDY, Ty 20 yd pass from ANDREWS,		
			-

## Play-by-Play Summary (4th quarter) Powell vs Douglas (Nov 11, 2011 at Laramie, Wyo.)

3-G PO 01	Start of 4th quarter, clock 12:00.	
3-G PO 01	MILLER, Tanner rush for no gain to the PO1 (LUJAN, Anthony; SLEEP, Vince).	
4-G PO 01 4-G PO 01	Timeout Douglas, clock 11:20. ANDREWS,Luke rush for loss of 1 yard to the PO2 (CRAGOE,Josh;LYNCH,Garrett).	
4-G FOUT	10 plays, 91 yards, 4:08	
POWELL drive start a		
1-10 PO 02	CRAGOE, Josh rush for 2 yards to the PO4 (PARKS, Braidy).	
2-8 PO 04	CRAGOE, Josh pass incomplete to WISE, Cooper.	
3-8 PO 04	CRAGOE, Josh pass complete to HENY, Cory for 15 yards to the PO19, 1ST DOWN PO	P12
	(CORBETT.Grady).	
1-10 PO 19	LYNCH, Garrett rush for 7 yards to the PO26 (PARKS, Braidy).	
2-3 PO 26	CRAGOE, Josh pass complete to SCHWAHN, Keithen for 6 yards to the PO32, 1ST DOWN PO	P13
	(ETCHEMENDY,Ty).	
1-10 PO 32	CRAGOE, Josh rush for 3 yards to the PO35 (READ, Lane).	
2-7 PO 35	SCHWAHN,Keithen rush for 6 yards to the PO41 (READ,Lane;BARKER,Logan).	
3-1 PO 41	CRAGOE, Josh pass complete to HENY, Cory for 28 yards to the DO31, 1ST DOWN PO	P14
	(WHITE,Nick;ETCHEMENDY,Ty), PENALTY PO illegal block 27 yards to the PO42.	
1-37 PO 42	1st and 10.	
1-10 PO 42	CRAGOE, Josh rush for no gain to the PO42 (BARKER, Logan; BURGENER, Reed).	
2-10 PO 42	CRAGOE, Josh rush for 8 yards to the 50 yardline (BARKER, Logan).	<b>D</b> /-
3-2 PO 50	CRAGOE, Josh pass complete to SCHWAHN, Duane for 50 yards to the DO0, 1ST DOWN PO,	P15
	TOUCHDOWN, clock 06:32.	
1-G DO 03 1-G DO 02	PENALTY DO Encroachment 1 yards to the DO2. OLSON,Olie rush attempt good.	
1-0 00 02	Powell 15, Douglas 8	
	11 plays, 98 yards, 4:43	
	SCHWAHN, Duane kickoff 54 yards to the DO6, CORBETT, Grady return 21 yards to the DO27	
	(LYNCH,Garrett).	
DOUGLAS drive start	at 06:32.	
1-10 DO 27	MILLER, Tanner rush for 22 yards to the DO49, 1ST DOWN DO, PENALTY PO personal foul 15	X18
	yards to the PO36, 1ST DOWN DO.	
1-10 PO 36	1st and 10.	
1-10 PO 36	MILLER, Tanner rush for 5 yards to the PO31 (THIEL, Zach; OHMAN, Dillon).	
2-5 PO 31	MILLER, Tanner rush for 5 yards to the PO26, 1ST DOWN DO (SLEEP, Vince; PHISTER, Brendon).	R19
1-10 PO 26	PARKS, Braidy rush for 6 yards to the PO20 (PHISTER, Brendon; PATTERSON, Tyler).	
2-4 PO 20	ANDREWS, Luke rush for 3 yards to the PO17 (OHMAN, Dillon).	5.00
3-1 PO 17	ANDREWS,Luke rush for 3 yards to the PO14, 1ST DOWN DO (OHMAN,Dillon;LUJAN,Anthony).	R20
1-10 PO 14	MILLER, Tanner rush for 2 yards to the PO12 (OHMAN, Dillon; LUJAN, Anthony).	
2-8 PO 12	PARKS, Braidy rush for 5 yards to the PO7 (LUJAN, Anthony).	DOA
3-3 PO 07 1-G PO 04	PARKS,Braidy rush for 3 yards to the PO4, 1ST DOWN DO (PHISTER,Brendon;OHMAN,Dillon).	R21
1-G PO 04 2-G PO 06	MILLER,Tanner rush for loss of 2 yards to the PO6 (LYNCH,Garrett;PHISTER,Brendon). MILLER,Tanner rush for 3 yards to the PO3 (BOWERS,Jakob).	
3-G PO 03	Timeout Powell, clock 01:03.	
3-G PO 03	MILLER, Tanner rush for no gain to the PO3 (LYNCH, Garrett; SLEEP, Vince).	
4-G PO 03	ANDREWS, Luke pass complete to PARKS, Braidy for 3 yards to the PO0, TOUCHDOWN, clock 00:15.	
1-G PO 03	Timeout Douglas, clock 00:15.	
1-G PO 03	ANDREWS,Luke pass attempt failed.	
	Powell 15, Douglas 14	
1-G DO 40	Timeout Powell, clock 00:15.	
	13 plays, 73 yards, 6:17	
	READ Lane kickoff 26 yards to the PO34, downed.	
POWELL drive start a		

1-10 PO 34

TEAM rush for loss of 2 yards to the PO32. End of game, clock 00:00.

	-		FIN/	AL SO		<i></i>		ds, 0:15 Douglas	14		
		Time		1st D	owns		Conve	ersions			
Quarter Summary	Score	Poss	R	Р	Х	Т	3rd	4th	Rushing	Passing	Penalties
Powell	8	04:58	0	4	0	4	3-3	0-0	7-24	4-5-0-99	2-42
Douglas	6	07:02	4	0	1	5	2-4	1-2	14-54	1-1-0-3	1-1

## Quickie Statistics (4th quarter only) Powell vs Douglas (Nov 11, 2011 at Laramie, Wyo.)

	PO	DO
Score	8	6
FIRST DOWNS	4	5
RUSHES-YARDS (NET)	7-24	14-54
PASSING YDS (NET)	99	3
Passes Att-Comp-Int	5-4-0	1-1-0
TOTAL OFFENSE PLAYS-YARDS	12-123	15-57
Fumble Returns-Yards	0-0	0-0
Punt Returns-Yards	0-0	0-0
Kickoff Returns-Yards	0-0	1-21
Interception Returns-Yards	0-0	0-0
Punts (Number-Avg)	0-0.0	0-0.0
Fumbles-Lost	0-0	0-0
Penalties-Yards	2-42	1-1
Possession Time	04:58	07:02
Third-Down Conversions	3 of 3	2 of 4
Fourth-Down Conversions	0 of 0	1 of 2

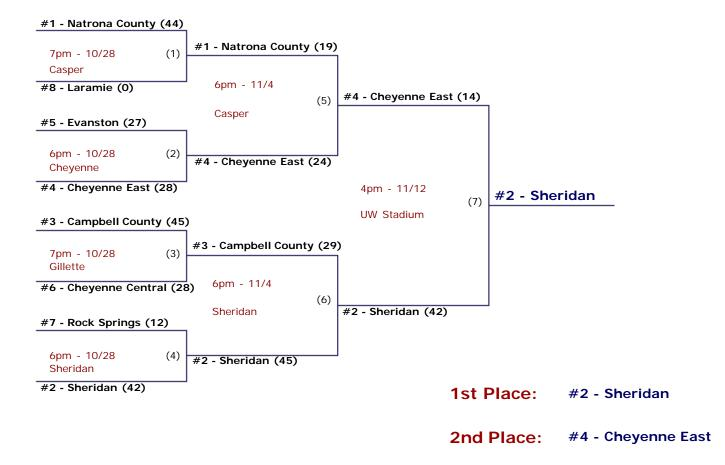
#### Powell

Powell		Douglas
Rushing	No. Gain Loss Net TD Lg Avg	Rushing No. Gain Loss Net TD Lg Avg
CRAGOE, Josh	4 13 0 13 0 8 3.2	MILLER, Tanner 8 37 2 35 0 22 4.4
LYNCH,Garrett	1 7 0 7 0 7 7.0	PARKS,Braidy 3 14 0 14 0 6 4.7
SCHWAHN,Keithen	1 6 0 6 0 6 6.0	ANDREWS,Luke 3 6 1 5 0 3 1.7
TEAM	1 0 2 -2 0 0 -2.0	
Passing	C-A-I Yds TD Long Sacl	
CRAGOE, Josh	4-5-0 99 1 50 (	ANDREWS,Luke 1-1-0 3 1 3 0
Receiving	No. Yards TD Long	Receiving No. Yards TD Long
HENY,Cory	2 43 0 28	PARKS,Braidy 1 3 1 3
SCHWAHN,Duane	1 50 1 50	
SCHWAHN,Keithen	1 6 0 6	
Punting	No. Yds Avg Long In20 1	<u> Punting No. Yds Avg Long In20 Tl</u>
Punt Returns	No. Yards TD Long	Punt Returns No. Yards TD Long
Punt Returns Kick Returns	No. Yards TD Long No. Yards TD Long	Kick Returns No. Yards TD Long
		<b>*</b>
		Kick Returns No. Yards TD Long
Kick Returns	No. Yards TD Long	Kick ReturnsNo.YardsTDLongCORBETT,Grady121021
Kick Returns Tackles	No. Yards TD Long UA-A Total Sacks TFL	Kick ReturnsNo.YardsTDLongCORBETT,Grady121021TacklesUA-ATotalSacksTFLBARKER,Logan1-230.00.0PARKS,Braidy2-020.00.0
Kick Returns Tackles OHMAN,Dillon	No.         Yards         TD         Long           UA-A         Total         Sacks         TFL           1-4         5         0.0         0.0	Kick ReturnsNo.YardsTDLongCORBETT,Grady121021TacklesUA-ATotalSacksTFLBARKER,Logan1-230.00.0PARKS,Braidy2-020.00.0ETCHEMENDY,Ty1-120.00.0
Kick Returns Tackles OHMAN,Dillon LUJAN,Anthony	No.         Yards         TD         Long           UA-A         Total         Sacks         TFL           1-4         5         0.0         0.0           1-3         4         0.0         0.0	Kick ReturnsNo.YardsTDLongCORBETT,Grady121021TacklesUA-ATotalSacksTFLBARKER,Logan1-230.00.0PARKS,Braidy2-020.00.0
Kick Returns Tackles OHMAN,Dillon LUJAN,Anthony LYNCH,Garrett	No.         Yards         TD         Long           UA-A         Total         Sacks         TFL           1-4         5         0.0         0.0           1-3         4         0.0         0.0           1-3         4         0.0         0.0           0-4         4         0.0         0.5	Kick Returns         No.         Yards         TD         Long           CORBETT,Grady         1         21         0         21           Tackles         UA-A         Total         Sacks         TFL           BARKER,Logan         1-2         3         0.0         0.0           PARKS,Braidy         2-0         2         0.0         0.0           ETCHEMENDY,Ty         1-1         2         0.0         0.0           READ,Lane         1-1         2         0.0         0.0
Kick Returns Tackles OHMAN,Dillon LUJAN,Anthony LYNCH,Garrett PHISTER,Brendon	No.         Yards         TD         Long           UA-A         Total         Sacks         TFL           1-4         5         0.0         0.0           1-3         4         0.0         0.0           1-3         4         0.0         1.0           0-4         4         0.0         0.5           Scoring Play         PO - SCHWAHN,Keithen 8 yd run (WICH         PO - SCHWAHN,Keithen 8 yd run (WICH	Kick Returns         No.         Yards         TD         Long           CORBETT,Grady         1         21         0         21           Tackles         UA-A         Total         Sacks         TFL           BARKER,Logan         1-2         3         0.0         0.0           PARKS,Braidy         2-0         2         0.0         0.0           ETCHEMENDY,Ty         1-1         2         0.0         0.0           READ,Lane         1-1         2         0.0         0.0           WAN,Cody kick), 12-96 5:19         7 - 0         7 - 0
Kick Returns Tackles OHMAN,Dillon LUJAN,Anthony LYNCH,Garrett PHISTER,Brendon Qtr Time	No.         Yards         TD         Long           UA-A         Total         Sacks         TFL           1-4         5         0.0         0.0           1-3         4         0.0         0.0           1-3         4         0.0         1.0           0-4         4         0.0         0.5           Scoring Play         PO - SCHWAHN,Keithen 8 yd run (WICHDO - ETCHEMENDY,Ty 20 yd pass from ANDRET	Kick Returns         No.         Yards         TD         Long           CORBETT,Grady         1         21         0         21           Tackles         UA-A         Total         Sacks         TFL           BARKER,Logan         1-2         3         0.0         0.0           PARKS,Braidy         2-0         2         0.0         0.0           ETCHEMENDY,Ty         1-1         2         0.0         0.0           READ,Lane         1-1         2         0.0         0.0           V-H         MAN,Cody kick), 12-96 5:19         7 - 0         7 - 0
Kick Returns         Tackles         OHMAN,Dillon         LUJAN,Anthony         LYNCH,Garrett         PHISTER,Brendon         Qtr       Time         1st       01:14	No.         Yards         TD         Long           UA-A         Total         Sacks         TFL           1-4         5         0.0         0.0           1-3         4         0.0         0.0           1-3         4         0.0         1.0           0-4         4         0.0         0.5           Scoring Play         PO - SCHWAHN,Keithen 8 yd run (WICHDO - ETCHEMENDY,Ty 20 yd pass from ANDRET	Kick Returns         No.         Yards         TD         Long           CORBETT,Grady         1         21         0         21           Tackles         UA-A         Total         Sacks         TFL           BARKER,Logan         1-2         3         0.0         0.0           PARKS,Braidy         2-0         2         0.0         0.0           ETCHEMENDY,Ty         1-1         2         0.0         0.0           READ,Lane         1-1         2         0.0         0.0           WAN,Cody kick), 12-96 5:19         7 - 0         7 - 0



## 2011 State 4A Football Championship Bracket





#### Box Score (Final) The Automated ScoreBook Cheyenne East vs Sheridan (Nov 12, 2011 at Laramie, Wyo.)

Score by Quarters	1	2	3	4	Total
Cheyenne East	7	0	0	7	14
Sheridan	14	14	14	0	42

#### Qtr Time Scoring play

1st 11:29 SH - RYAN, Riley 44 yd pass from BAKKEHAUG, Kevin (RYAN, Riley kick), 2-73 0:31

09:52 CE - WOODS, Jeremy 47 yd run (HERRERA, Trey kick), 3-61 1:37

04:24 SH - ROBERTS, Jordan 2 yd run (RYAN, Riley kick), 2-6 0:35

2nd 07:49 SH - ROBERTS, Jordan 1 yd run (RYAN, Riley kick), 7-71 2:24

01:16 SH - ROBERTS, Jordan 54 yd run (RYAN, Riley kick), 8-80 2:57

3rd 10:58 SH - CARLTON, Casey 37 yd interception return (RYAN, Riley kick)

00:01 SH - ROBERTS, Jordan 1 yd run (RYAN, Riley kick), 17-97 6:39

4th 08:47 CE - WOODS, Jeremy 7 yd run (HERRERA, Trey kick), 13-75 3:14

	CE	SH
FIRST DOWNS	19	21
RUSHES-YARDS (NET)	30-161	51-324
PASSING YDS (NET)	111	103
Passes Att-Comp-Int	31-11-3	12-4-0
TOTAL OFFENSE PLAYS-YARDS	61-272	63-427
Fumble Returns-Yards	0-0	0-0
Punt Returns-Yards	0-0	0-0
Kickoff Returns-Yards	4-37	2-29
Interception Returns-Yards	0-0	3-37
Punts (Number-Avg)	3-29.0	2-30.5
Fumbles-Lost	2-1	1-1
Penalties-Yards	8-98	10-104
Possession Time	22:23	25:37
Third-Down Conversions	7 of 14	6 of 10
Fourth-Down Conversions	1 of 2	2 of 2
Red-Zone Scores-Chances	1-2	3-5
Sacks By: Number-Yards	0-0	1-14

RUSHING: Cheyenne East-WOODS, Jeremy 23-142; STONE, Hayes 2-10; HINKER, Trevon 4-7; WISDORF, Taylor 1-2. Sheridan-ROBERTS, Jordan 39-287; DAHMKE, Gabe 2-16; RYAN, Riley 1-9; KANE, Nate 3-8; SESSIONS, Daniel 2-5; BAKKEHAUG, Kevin 2-2; TEAM 2-minus 3.

PASSING: Cheyenne East-HINKER, Trevon 11-31-3-111. Sheridan-BAKKEHAUG, Kevin 4-12-0-103.

RECEIVING: Cheyenne East-BARTLETT, Tevis 3-48; JAURE, Cameron 3-25; WOODS, Jeremy 2-23; WOLFE, Brandon 2-13; JOHNSON, Cameron 1-2. Sheridan-RYAN, Riley 3-96; SESSIONS, Daniel 1-7.

INTERCEPTIONS: Cheyenne East-None. Sheridan-CARLTON, Casey 1-37; SHIFRAR, Michael 1-0; KANE, Nate 1-0.

FUMBLES: Cheyenne East-WOODS, Jeremy 2-1. Sheridan-ROBERTS, Jordan 1-1.

Cheyenne East (7-5) vs. Sheridan (11-1) Date: Nov 12, 2011 • Site: Laramie, Wyo. • Stadium: War Memorial Attendance:

Kickoff time: 4 p.m. • End of Game: 6:21 p.m • Total elapsed time: 2:21 Officials: Temperature: • Wind: • Weather:

#### SACKS (UA-A): Cheyenne East-None. Sheridan-RYAN, Riley 1-0.

TACKLES (UA-A): Cheyenne East-REYES,Luis 4-8; ASH,Joe 6-4; STONE,Hayes 5-4; WISDORF,Taylor 4-5; CURTIS,Trenton 3-3; JAURE, Cameron 4-1; VALDEZ,Anthony 1-3; MOTILY,Austen 0-3; ROBINSON,C. 0-3; CARLSON,Colton 0-3; HERRERA,Trey 2-0; TUCKER,Lee 1-0; KRAKOW,Gared 0-1. Sheridan-EISENMAN,Collin 5-3; RYAN,Riley 4-2; CARLTON,Casey 3-3; GRAY,Aaron 3-2; SHIFRAR,Michael 2-2; SAWYER,Caleb 2-2; LEGERSKI,Hayden 1-2; ROBERTS,Jordan 1-2; KANE,Nate 2-0; SILCOX,Mark 2-0; SESSIONS,Daniel 1-1; BRAYTON,Birney 1-1; KRAFT,Taylor 1-1; ROSALEZ,Braxton 0-2; WOLLEN,Scotty 1-0; HALL,Ethan 1-0; BOTTEN,Cal 0-1.

Cheyenne East: 3-JAURE, Cameron, 5-JOHNSON, Cameron, 6-CARLSON, Colton, 7-WOLFE, Brandon, 9-RUSKANEN, Sean, 11-HERRERA, Trey, 12-HINKER, Trevon, 13-MOTILY, Austen, 17-BARTLETT, Tevis, 20-ROMERO, Izzy, 21-WOODS, Jeremy, 22-TUCKER, Lee, 24-REYES, Luis, 31-ASH, Joe, 32-BUNTING, Treall, 35-STONE, Hayes, 38-WISDORF, Taylor, 42-BOYKIN, Eli, 54-VALDEZ, Anthony, 56-ROBINSON, C., 61-CURTIS, Trenton, 62-MCINTOSH, Scott, 68-KRAKOW, Gared, 80-ABBOTT, Tyler.

Sheridan: 10-BAKKEHAUG,Kevin, 12-BRAYTON,Birney, 14-SESSIONS,Daniel, 15-LEGERSKI,Hayden, 21-KANE,Nate, 22-DAHMKE,Gabe, 23-ROBERTS,Jordan, 24-SHIFRAR,Michael, 25-KRAFT,Taylor, 27-BOWEN,Isaac, 32-RYAN,Riley, 33-EDEEN,Gunner, 35-SILCOX,Mark, 40-HALL,Ethan, 51-WOLLEN,Scotty, 55-GRAY,Aaron, 56-EISENMAN,Collin, 65-ROSALEZ,Braxton, 77-BOTTEN,Cal, 78-SAWYER,Caleb, 80-CARLTON,Casey.

#### Scoring Summary (Final) The Automated ScoreBook Cheyenne East vs Sheridan (Nov 12, 2011 at Laramie, Wyo.)

Cheyenne East (7-5) vs. Sheridan (11-1) Date: Nov 12, 2011 • Site: Laramie, Wyo. • Stadium: War Memorial Attendance:

Score by Quarters	1	2	3	4	Total
Cheyenne East	7	0	0	7	14
Sheridan	14	14	14	0	42

Qtr	Time	Scoring Play	V-H
1st	11:29	SH - RYAN, Riley 44 yd pass from BAKKEHAUG, Kevin (RYAN, Riley kick), 2-73 0:31	0 - 7
	09:52	CE - WOODS, Jeremy 47 yd run (HERRERA, Trey kick), 3-61 1:37	7 - 7
	04:24	SH - ROBERTS, Jordan 2 yd run (RYAN, Riley kick), 2-6 0:35	7 - 14
2nd	07:49	SH - ROBERTS, Jordan 1 yd run (RYAN, Riley kick), 7-71 2:24	7 - 21
	01:16	SH - ROBERTS, Jordan 54 yd run (RYAN, Riley kick), 8-80 2:57	7 - 28
3rd	10:58	SH - CARLTON, Casey 37 yd interception return (RYAN, Riley kick)	7 - 35
	00:01	SH - ROBERTS, Jordan 1 yd run (RYAN, Riley kick), 17-97 6:39	7 - 42
4th	08:47	CE - WOODS, Jeremy 7 yd run (HERRERA, Trey kick), 13-75 3:14	14 - 42

Kickoff time: 4 p.m. • End of Game: 6:21 p.m • Total elapsed time: 2:21 Officials:

Temperature: • Wind: • Weather:

### Team Statistics (Final) The Automated ScoreBook Cheyenne East vs Sheridan (Nov 12, 2011 at Laramie, Wyo.)

	CE	SH
FIRST DOWNS	19	21
Rushing	7	15
Passing	8	4
Penalty	4	2
NET YARDS RUSHING	161	324
Rushing Attempts	30	51
Average Per Rush	5.4	6.4
Rushing Touchdowns	2	4
Yards Gained Rushing	179	333
Yards Lost Rushing	18	9
NET YARDS PASSING	111	103
Completions-Attempts-Int	11-31-3	4-12-0
Average Per Attempt	3.6	8.6
Average Per Completion	10.1	25.8
Passing Touchdowns	0	1
TOTAL OFFENSE YARDS	272	427
Total offense plays	61	63
Average Gain Per Play	4.5	6.8
Fumbles: Number-Lost	2-1	1-1
Penalties: Number-Yards	8-98	10-104
PUNTS-YARDS	3-87	2-61
Average Yards Per Punt	29.0	30.5
Net Yards Per Punt	29.0	30.5
Inside 20	0	1
50+ Yards	0	0
Touchbacks	0	0
Fair catch	1	0
KICKOFFS-YARDS	3-121	7-339
Average Yards Per Kickoff	40.3	48.4
Net Yards Per Kickoff	30.7	37.4
Touchbacks	0	2
Punt returns: Number-Yards-TD	0-0-0	0-0-0
Average Per Return	0.0	0.0
Kickoff returns: Number-Yds-TD	4-37-0	2-29-0
Average Per Return	9.2	14.5
Interceptions: Number-Yds-TD	0-0-0	3-37-1
Fumble Returns: Number-Yds-TD	0-0-0	0-0-0
Miscellaneous Yards	0	0
Possession Time	22:23	25:37
1st Quarter	5:50	6:10
2nd Quarter	6:14	5:46
3rd Quarter	5:21	6:39
4th Quarter	4:58	7:02
Third-Down Conversions	7 of 14	6 of 10
Fourth-Down Conversions	1 of 2	2 of 2
Red-Zone Scores-Chances	1-2	3-5
Touchdowns	1-2	3-5
Field goals	0-2	0-5
Sacks By: Number-Yards	0-0	1-14
PAT Kicks	2-2	6-6
Field Goals	0-0	0-0

#### **Individual Statistics (Final)** The Automated ScoreBook Cheyenne East vs Sheridan (Nov 12, 2011 at Laramie, Wyo.)

#### **Cheyenne East**

Passing HINKER, Trevon

Receiving

**BARTLETT**, Tevis

JAURE, Cameron

WOODS, Jeremy

WOLFE,Brandon

BUNTING, Treall

RUSKANEN,Sean

MCINTOSH,Scott

ROMERO, Izzy

BOYKIN,Eli

JOHNSON, Cameron

Totals

Totals

Punting

Totals

Returns

Totals

Field goals

HERRERA, Trey

WOODS, Jeremy

BARTLETT, Tevis

JAURE, Cameron

RUSKANEN,Sean

All-purpose

**Kickoffs** 

Rushing	No.	Gain	Loss	Net	TD	Lg	Avg
WOODS, Jeremy	23	146	4	142	2	47	6.2
STONE, Hayes	2	10	0	10	0	7	5.0
HINKER, Trevon	4	21	14	7	0	11	1.8
WISDORF, Taylor	1	2	0	2	0	2	2.0
Totals	30	179	18	161	2	47	5.4

C-A-I

11-31-3

11-31-3

No.

3

3

2

2

1

11

No.

2

1

3

No Yds

0

0

0 0

0 0

Qtr

No.

3

Run

142

0

0

0

Punt

0

0

Time

Yards

Rcv

23

48

25

0

121

Yards

48

25

23

13

111

Yds

60

27

87

0 2 22

0

0 1

0 4 37

2

Lg No Yds

ss Net 1	D Lo	g Avg	Rushing	No.	Gain L	oss	Net	TD	Lg	Avg
4 142	2 4		ROBERTS, Jordan	39	291	4	287	4	54	7.4
0 10	0	7 5.0	DAHMKE,Gabe	2	16	0	16	0	10	8.0
14 7	0 1	1 1.8	RYAN, Riley	1	9	0	9	0	9	9.0
0 2	0 2	2 2.0	KANE,Nate	3	8	0	8	0	6	2.7
18 161	2 4		SESSIONS, Daniel	2	5	0	5	0	4	2.5
			BAKKEHAUG,Kevin	2	4	2	2	Ō	4	1.0
			TEAM	2	0	3	-3	0	0	-1.5
			Totals	51	333	9	324	4	54	6.4
Yds TD	Long	Sack	Passing	C	-A-I	Yds	5 TD	Lo	ng	Sack
111 0	18	1	BAKKEHAUG,Kevin		12-0	103			44	0
111 0	18	1	Totals	4-'	12-0	103			44	0
TD Lo	ong		Receiving	No.	Yard	s T	DI	Long		
6 0	18		RYAN, Riley	3	9	6	1	44		
6 0	11		SESSIONS, Daniel	1		7	0	7	-	
6 0	12		Totals	4	10	3	1	44		
6 0	8									
2 0	2									
0	18									
Avg Long			Punting	No.	Yds	Avg			In20	
30.0 34	4	0 0	BOWEN, Isaac	1	37	37.0	)	37	(	0 (
27.0 2		0 0	BAKKEHAUG,Kevin	1	24	24.0		24	1	
<u>27.0 2</u> 29.0 34		0 0 0 0	BAKKEHAUG,Kevin Totals	1 2	<u>24</u> 61	24.0 30.5		24 37	1 1	
29.0 34	4	0 0		2	61	30.5	5	37	1	0
29.0 34 Kickoff	4 Inte	0 0 ercept	Totals	2 P	61 unt	30.5 <b>Kic</b>	; ckoff	37	Ínter	l 0 cept
29.0 34 Kickoff No Yds Lg	4 Inte J No	00 ercept /ds_Lg	Totals Returns	2 P No Y	61 unt ds Lg	30.5 Kia No Y	ckoff ′ds l	37 Lg N	1 Inter o Yc	l 0 cept Is Lg
29.0 34 Kickoff <u>No Yds Lg</u> 2 22 15	4 Inte <u>1 No 1</u> 5 0	0 0 ercept /ds Lg 0 0	Totals Returns KANE,Nate	2 P No Y 0	61 unt ds Lg 0 0	30.5 <b>Kic</b> No Y 0	5 C <b>koff</b> /ds 0	37 Lg N	1 Inter o Yc 1	l 0 <b>cept</b> I <u>s Lg</u> 0 0
29.0 34 <b>Kickoff</b> <u>No Yds Lg</u> 2 22 15 1 15 15	4 Inte J No 5 0 5 0	0 0 ercept / <u>ds Lg</u> 0 0 0 0	Totals Returns KANE,Nate SHIFRAR,Michael	2 No Y 0 0	61 unt ds Lg 0 0 0 0	30.5 Kia No Y 0 0	5 <b>ckoff</b> <u>′ds  </u> 0 0	37 Lg N 0 0	1 Inter o Yc 1 1	l 0 <b>cept</b> Is Lg 0 0 0 0
29.0 34 <b>Kickoff</b> <u>No Yds Lg</u> 2 22 15 1 15 15 1 0 0	4 <b>Inte</b> <b>No</b> 5 0 5 0 0 0	0 0 ercept /ds Lg 0 0	Totals <u>Returns</u> KANE,Nate SHIFRAR,Michael CARLTON,Casey	2 No Y 0 0 0	61 unt ds Lg 0 0 0 0 0 0	30.5 <b>Kic</b> <b>No Y</b> 0 0 0	5 <b>ckoff</b> <u>′ds  </u> 0 0 0	37 Lg N 0 0 0	1 o Yo 1 1 1 3	<b>cept</b> <b>Is Lg</b> 0 0 0 0 57 37
29.0 34 <b>Kickoff</b> <u>No Yds Lg</u> 2 22 15 1 15 15 1 0 0	4 <b>Inte</b> <b>No</b> 5 0 5 0 0 0	0 0 ercept ( <u>/ds Lg</u> 0 0 0 0 0 0	Totals Returns KANE,Nate SHIFRAR,Michael CARLTON,Casey ROBERTS,Jordan	2 No Y 0 0 0 0	61 unt ds Lg 0 0 0 0 0 0 0 0	30.5 <b>Kid</b> <b>No Y</b> 0 0 0 1	5 C <b>koff</b> 0 0 0 24	37 Lg N 0 0 24	1 o Yo 1 1 1 3 0	l 0 cept ls Lg 0 0 0 0 0 0 0 0 0 7 37 0 0
29.0 34 <b>Kickoff</b> <u>No Yds Lg</u> 2 22 15 1 15 15 1 0 0	4 <b>Inte</b> <b>No</b> 5 0 5 0 0 0	0 0 ercept ( <u>/ds Lg</u> 0 0 0 0 0 0	Totals <u>Returns</u> KANE,Nate SHIFRAR,Michael CARLTON,Casey	2 No Y 0 0 0	61 unt ds Lg 0 0 0 0 0 0	30.5 <b>Kid</b> <b>No Y</b> 0 0 0 1 1	<b>ckoff</b> (ds   0 0 24 5	37 Lg N 0 0 24 5	1 <b>Inter</b> <b>o</b> Yo 1 1 1 3 0 0	<b>cept</b> <b>Is Lg</b> 0 0 0 0 57 37
29.0         3.           Kickoff         2         2         15         15         15         15         1         0	4 <b>Inte</b> <b>No</b> 5 0 5 0 0 0	0 0 ercept /ds Lg 0 0 0 0 0 0 0 0 0 0	Totals Returns KANE,Nate SHIFRAR,Michael CARLTON,Casey ROBERTS,Jordan SESSIONS,Daniel	2 No Y 0 0 0 0 0 0	61 unt <u>ds Lg</u> 0 0 0 0 0 0 0 0 0 0	30.5 <b>Kid</b> <b>No Y</b> 0 0 0 1 1	<b>ckoff</b> (ds   0 0 24 5	37 Lg N 0 0 24 5	1 <b>Inter</b> <b>o</b> Yo 1 1 3 3 3	O           cept           Is         Lg           0         0           0         0           07         37           0         0           0         0           0         0
29.0 3 Kickoff No Yds Lg 2 22 15 1 15 15 1 0 0 4 37 15 Dist 1	4 <b>I No</b> 5 0 5 0 6 0 5 0 6 0 7 0 7 0 7 0 7 0 7 0 7 0 7 0 7	0 0 ercept /ds Lg 0 0 0 0 0 0 0 0 0 0	Totals Returns KANE,Nate SHIFRAR,Michael CARLTON,Casey ROBERTS,Jordan SESSIONS,Daniel Totals Field goals Kickoffs	2 No Y 0 0 0 0 0 0	61 unt ds Lg 0 0 0 0 0 0 0 0 0 0 0 0 0 0 0	30.5 <b>Kid</b> <b>No Y</b> 0 0 0 1 1 2 <b>Dist</b>	<b>ckoff</b> (ds   0 0 24 5	37 0 0 24 5 24	1 <b>Inter</b> <b>o</b> Yo 1 1 3 3 3	O           cept           Is         Lg           0         0           7         37           0         0           0         0           0         0           0         0           0         0           0         0           0         0           0         0           0         0           0         0           0         0           0         0
29.0 3 Kickoff No Yds Lg 2 22 15 1 15 15 1 0 0 4 37 15 Dist 1	4 <b>I No</b> 5 0 5 0 6 0 5 0 6 0 7 0 7 0 7 0 7 0 7 0 7 0 7 0 7	0 0 ercept <u>fds Lg</u> 0 0 0 0 0 0 0 0	Totals Returns KANE,Nate SHIFRAR,Michael CARLTON,Casey ROBERTS,Jordan SESSIONS,Daniel Totals Field goals	2 No Y 0 0 0 0 0 0 0 Qtr No. 2	61 unt ds Lg 0 0 0 0 0 0 0 0 0 0 0 0 0 0 0	30.5 Kia No Y 0 0 1 1 2 Dist	<b>ckoff</b> (ds   0 0 24 5 29 2	37 0 0 24 5 24 24 8 Res	1 o Yo 1 1 1 3 3 3 5 5 0 5 0 5 0 5 0 1 3 3 5 0 1 0 0 5 0 1 1 1 3 3 5 0 0 0 0 0 0 0 0 0 0 0 0 0	I     0       cept     Is       Is     Lg       0     0       0     0       0     0       0     0       0     0       0     0       0     0       0     0       0     0       0     0       0     0       0     0       0     0       0     0       0     0       0     0       0     0       0     0
29.0 3 Kickoff No Yds Lg 2 22 15 1 15 15 1 0 0 4 37 15 Dist 1 Avg 1	4 <b>I No</b> 0 0 0 0 0 0 0 0 0 0 0 0 0	0 0 ercept (ds Lg 0 0 0 0 0 0 0 0	Totals Returns KANE,Nate SHIFRAR,Michael CARLTON,Casey ROBERTS,Jordan SESSIONS,Daniel Totals Field goals Kickoffs	2 No Y 0 0 0 0 0 Qtr No.	61 unt ds Lg 0 0 0 0 0 0 0 0 0 0 0 0 0 0 Time Yards	30.5 Kia No Y 0 0 1 1 2 Dist A	<b>ckoff</b> <b>ds</b> 0 0 24 29 29 29 29 29 29 20 29 20 20 20 20 20 20 20 20 20 20	37 0 0 24 5 24 Res TB	1 <b>inter</b> <b>o</b> Ye 1 1 1 3 3 3 3 <b>sult</b> <b>OE</b>	I     0       cept     Is       Is     Lg       0     0       0     0       0     0       0     0       0     0       0     0       0     0       0     0       0     0       0     0       0     0       0     0       0     0       0     0       0     0       0     0       0     0       0     0
29.0 3 Kickoff No Yds Lg 2 22 15 1 15 15 1 0 0 4 37 15 Dist 1 Avg 1	4 <b>I No</b> 0 0 0 0 0 0 0 0 0 0 0 0 0	0 0 ercept (ds Lg 0 0 0 0 0 0 0 0	Totals          Returns         KANE,Nate         SHIFRAR,Michael         CARLTON,Casey         ROBERTS,Jordan         SESSIONS,Daniel         Totals         Field goals         Kickoffs         EDEEN,Gunner         RYAN,Riley         All-purpose	2 No Y 0 0 0 0 0 0 0 Qtr No. 2	61 unt ds Lg 0 0 0 0 0 0 0 0 0 0 0 0 Time Yards 47 292	30.5 Kia No Y 0 0 1 1 2 Dist A	<b>ckoff</b> <b>ds</b> 0 0 24 5 29 29 3.5	37 0 0 24 24 24 24 <b>Res</b> 7 <b>B</b> 0 2	1 o Yo 1 1 1 3 3 3 5 5 0 5 0 5 0 5 0 1 3 3 5 0 1 0 0 5 0 1 1 1 3 3 5 0 0 0 0 0 0 0 0 0 0 0 0 0	I     0       cept     Is       Is     Lg       0     0       0     0       0     0       0     0       0     0       0     0       0     0       0     0       0     0       0     0       0     0       0     0       0     0       0     0       0     0       0     0       0     0       0     0
29.0         3.           Kickoff         Lg           2         22         15           1         15         15           1         0         0           4         37         15           Dist         I           40.3         1	4 Inte No 1 0 0 0 0 0 0 Result 0 0	0 0 ercept <u>fds Lg</u> 0 0 0 0 0 0 0 0 0 0 0 0 0 0 0	Totals          Returns         KANE,Nate         SHIFRAR,Michael         CARLTON,Casey         ROBERTS,Jordan         SESSIONS,Daniel         Totals         Field goals         Kickoffs         EDEEN,Gunner         RYAN,Riley	2 No Y 0 0 0 0 0 0 0 0 0 0 0 0 0	61 unt ds Lg 0 0 0 0 0 0 0 0 0 0 Time Yards 47 292 Rcv	30.5 Kic No Y 0 0 1 1 2 Dist A 25	<b>ckoff</b> <b>ds</b> 0 0 24 29 29 <b>xyg</b> 3.5 8.4	37 Lg N. 0 0 24 1 Res TB 0 2 I	1 Inter 0 Yc 1 1 1 3 3 3 3 5 0 5 0 5 0 6 0 6 0 0 0 0 0 0 0 0 0 0 0	I     0       cept     Is       Is     Lg       0     0       7     37       0     0       0     0       0     0       0     0       0     0       0     0       0     0       0     0       0     0       0     0       0     0       0     0       0     0       0     0       0     0       0     0
29.0 3 Kickoff No Yds Lg 2 22 15 1 15 15 1 0 0 4 37 15 Dist 1 Avg 1 40.3 KR PR	4 Inte No 1 0 0 0 0 0 Result 0 IR	0 0 ercept <u>(ds Lg</u> 0 0 0 0 0 0 0 0 0 0 0 0 0 0 0	Totals          Returns         KANE,Nate         SHIFRAR,Michael         CARLTON,Casey         ROBERTS,Jordan         SESSIONS,Daniel         Totals         Field goals         Kickoffs         EDEEN,Gunner         RYAN,Riley         All-purpose	2 No Y 0 0 0 0 0 0 0 0 0 0 0 0 0	61 unt ds Lg 0 0 0 0 0 0 0 0 0 0 0 0 Time Yards 47 292 Rcv 0	30.5 Kic No Y 0 0 1 1 2 Dist A 22 55 KR	<b>ckoff</b> (ds   0 0 24 2 29 29 29 3.5 8.4 <b>PR</b>	37 Lg N. 0 0 24 5 24 24 5 7 Res 7 8 1 0 2 1 1 1 1 1 1 1 1 1 1 1 1 1	1 Inter 0 Yc 1 1 1 3 3 3 3 5 0 0 5 0 1 0 0 0 0 0 0 0 0 0 0 0 0 0 0	I     0       cept     Is       Is     Lg       0     0       7     37       0     0
29.0       3         Kickoff         No       Yds       Lg         2       22       15         1       15       15         1       0       0         4       37       15         Dist       1       40.3         KR       PR       0       0         0       0       0       0	4 Inte No 1 0 0 0 0 0 Result 0 IR 0	0 0 ercept <u>(ds Lg</u> 0 0 0 0 0 0 0 0 0 0 0 0 0 0 0	Totals          Returns         KANE,Nate         SHIFRAR,Michael         CARLTON,Casey         ROBERTS,Jordan         SESSIONS,Daniel         Totals         Field goals         Kickoffs         EDEEN,Gunner         RYAN,Riley         All-purpose         ROBERTS,Jordan	2 No Y 0 0 0 0 0 0 0 0 0 0 0 0 0	61 unt ds Lg 0 0 0 0 0 0 0 0 0 0 0 0 Time Yards 47 292 Rcv 0 96	30.5 <b>Kid</b> <b>No Y</b> 0 0 1 1 2 <b>Dist</b> <b>KR</b> 24	<b>ckoff</b> <u>(ds  </u> 0 0 24 <u>5</u> 29 <u>29</u> <u>3.5</u> 8.4 <b>PR</b> 0	37 Lg N. 0 0 24 5 24 24 24 <b>Ress</b> 7 8 0 2 1 1	1 Inter o Yc 1 1 1 3 3 3 3 3 5 5 1 1 3 5 5 5 6 6 7 7 7 7 7 7 7 7 7 7 7 7 7	I     0       cept     Is     Lg       0     0     0       7     37     0       0     0     0       67     37       7     37
29.0         3.           Kickoff         No         Yds         Lg           2         22         15         15           1         0         0         0           4         37         15           Dist         1         1           40.3         40.3         1           KR         PR         0         0           0         0         0         0	4 Inte No 1 0 0 0 0 0 0 0 1R 0 0	0 0 ercept <u>(ds Lg</u> 0 0 0 0 0 0 0 0 0 0 0 0 0 0 0	Totals          Returns         KANE,Nate         SHIFRAR,Michael         CARLTON,Casey         ROBERTS,Jordan         SESSIONS,Daniel         Totals         Field goals         Kickoffs         EDEEN,Gunner         RYAN,Riley         All-purpose         ROBERTS,Jordan         RYAN,Riley	2 No Y 0 0 0 0 0 0 0 0 0 0 0 0 0	61 unt ds Lg 0 0 0 0 0 0 0 0 0 0 0 0 0 0 0	30.5 <b>Kid</b> <b>No Y</b> 0 0 1 1 2 <b>Dist</b> <b>KR</b> 24 0	<b>ckoff</b> <u>(ds  </u> 0 0 24 <u>5</u> 29 <u>29</u> <u>3.5</u> 8.4 <b>PR</b> 0 0 0	37 Lg N. 0 0 24 5 24 24 5 7 Res 7 8 1 3	Inter <u>o</u> Yc 1 1 3 3 3 3 3 3 3 3 3 3 3 3 3	I         0           cept         Is         Lg           0         0         0           7         37         0           0         0         0           67         37         37           0         0         0           67         37         37           36         311         105

FUMBLES: Cheyenne East-WOODS, Jeremy 2-1. Sheridan-ROBERTS, Jordan 1-1.

#### Defensive Statistics (Final) The Automated ScoreBook Cheyenne East vs Sheridan (Nov 12, 2011 at Laramie, Wyo.)

##	Cheyenne East	Solo	Ast	Total	Sacks-Yds	TFL-Yds	FF	FR-Yds	Int-Yds	BrUp	Blks	QBH
24	REYES,Luis	4	8	12	-	-	-	-	-	1	-	-
31	ASH,Joe	6	4	10	-	1.0-3	-	-	-	-	-	-
35	STONE,Hayes	5	4	9	-	-	-	-	-	2	-	-
38	WISDORF, Taylor	4	5	9	-	-	-	1-0	-	-	-	-
61	CURTIS, Trenton	3	3	6	-	1.0-1	-	-	-	-	-	-
3	JAURE, Cameron	4	1	5	-	-	-	-	-	-	-	-
54	VALDEZ, Anthony	1	3	4	-	0.5-1	-	-	-	-	-	-
13	MOTILY,Austen	0	3	3	-	-	-	-	-	-	-	-
6	CARLSON,Colton	0	3	3	-	0.5-1	-	-	-	-	-	-
56	ROBINSON,C.	0	3	3	-	-	-	-	-	-	-	-
11		2	0	2	-	-	-	-	-	-	-	-
22	TUCKER,Lee	1	0	1	-	-	-	-	-	-	-	-
68	KRAKOW,Gared	0	1	1	-	-	-	-	-	-	-	-
	Totals	30	38	68	0.0-0	3.0-6	0	1-0	0-0	3	0	0
	0	0.1		<b>T</b>	0							0.011
	Sheridan	Solo	Ast	Total	Sacks-Yds	TFL-Yds	FF	FR-Yds	Int-Yds	BrUp	Blks	QBH
	EISENMAN,Collin	5	3	8	-	-	-	-	-	1	-	-
	RYAN, Riley	4	2	6	1.0-14	1.0-14	-	-	-	-	-	-
	CARLTON,Casey	3	3	6	-	-	-	-	1-37	-	-	-
	GRAY, Aaron	3	2	5	-	-	-	-	-	-	-	-
	SHIFRAR, Michael	2	2	4	-	-	-	-	1-0	3	-	-
	SAWYER,Caleb	2	2	4	-	0.5-1	-	-	-	-	-	-
	ROBERTS, Jordan	1	2	3	-	0.5-1	1	1-0	-	-	-	-
	LEGERSKI,Hayden	1	2	3	-	-	-	-	-	-	-	-
	SILCOX,Mark	2	0	2	-	-	-	-	-	-	-	-
21	,	2	0	2	-	-	-	-	1-0	2	-	-
	SESSIONS,Daniel	1	1	2	-	-	-	-	-	-	-	-
12	,,	1	1	2	-	-	-	-	-	1	-	-
	KRAFT,Taylor	1	1	2	-	-	-	-	-	-	-	-
65	ROSALEZ, Braxton	0	2	2	-	-	-	-	-	-	-	-
51	- ,,	1	0	1	-	-	-	-	-	-	-	-
40	HALL,Ethan	1	0	1	-	-	-	-	-	-	-	-
77	BOTTEN,Cal	0	1	1	-	-	-	-	-	-	-	-
	Totals	30	24	54	1.0-14	2.0-16	1	1-0	3-37	7	0	0

### Drive Chart (By Team) (Final) The Automated ScoreBook Cheyenne East vs Sheridan (Nov 12, 2011 at Laramie, Wyo.)

			Drive	Started		Dri	ve Ended	Consum	Consumed		
Team	Qtr	Spot	Time	Obtained	Spot	Time	How lost	PI - Yds	TOP		
CE	1st	C39	11:29	Kickoff	S00	09:52	*TOUCHDOWN	3 - 61	1:37		
CE		C05	05:06	Punt	C06	04:59	Fumble	1 - 1	0:07		
CE		C34	04:24	Kickoff	S26	00:18	Downs	9 - 40	4:06		
CE	2nd	C37	11:40	Punt	C44	10:13	Punt	3 - 7	1:27		
CE		C20	07:49	Kickoff	S46	04:13	Punt	8 - 34	3:36		
CE		C20	01:16	Kickoff	C46	00:05	Punt	7 - 26	1:11		
CE	3rd	C25	12:00	Kickoff	C29	10:58	Interception	3 - 4	1:02		
CE		C17	10:58	Kickoff	S41	06:40	Interception	8 - 42	4:18		
CE		C25	00:01	Kickoff	S00	08:47	*TOUCHDOWN	13 - 75	3:14 .		
CE	4th	C49	08:38	Fumble	S20	06:53	Interception	6 - 31	1:45.		

	1st	2nd	3rd	4th	1st	2nd	
Cheyenne East	Qtr	Qtr	Qtr	Qtr	Half	Half	Total
Time of possession	05:50	06:14	05:21	04:58	12:04	10:19	22:23
3rd down conversions	1-2	2-5	1-2	3-5	3-7	4-7	7-14
Average field position	C26	C25	C22	C49	C25	C29	C27
4th down conversions	0-1	0-0	0-0	1-1	0-1	1-1	1-2

			Drive	Started		Dri	ve Ended	Consum	ed
Team	Qtr	Spot	Time	Obtained	Spot	Time	How lost	PI - Yds	TOP
SH	1st	S27	12:00	Kickoff	C00	11:29	<b>*TOUCHDOWN</b>	2 - 73	0:31
SH		S35	09:52	Kickoff	C29	05:06	Punt	12 - 36	4:46.
SH		C06	04:59	Fumble	C00	04:24	<b>*TOUCHDOWN</b>	2 - 6	0:35.
SH		S26	00:18	Downs	S26	11:40	Punt	3 - 0	0:38
SH	2nd	S29	10:13	Punt	C00	07:49	<b>*TOUCHDOWN</b>	7 - 71	2:24 .
SH		S20	04:13	Punt	C00	01:16	*TOUCHDOWN	8 - 80	2:57
SH		S20	00:05	Punt	S18	00:00	End of half	1 - (2)	0:05
SH	3rd	C00	10:58	Interception	C00	10:58	<b>*TOUCHDOWN</b>	0 - 0	0:00
SH		S03	06:40	Interception	C00	00:01	<b>*TOUCHDOWN</b>	17 - 97	6:39.
SH	4th	C44	08:47	Kickoff	C49	08:38	Fumble	1 - (5)	0:09
SH		S05	06:53	Interception	C12	00:00	End of half	10 - 83	6:53 .

	1st	2nd	3rd	4th	1st	2nd	
Sheridan	Qtr	Qtr	Qtr	Qtr	Half	Half	Total
Time of possession	06:10	05:46	06:39	07:02	11:56	13:41	25:37
3rd down conversions	0-2	3-4	2-3	1-1	3-6	3-4	6-10
Average field position	S45	S23	S03	S30	S35	S21	S31
4th down conversions	1-1	0-0	1-1	0-0	1-1	1-1	2-2

### Drive Chart (By Quarter) (Final) The Automated ScoreBook Cheyenne East vs Sheridan (Nov 12, 2011 at Laramie, Wyo.)

			Drive	Started		Dri	ve Ended	Consumed		
Team	Qtr	Spot	Time	Obtained	Spot	Time	How lost	PI - Yds	TOP	
SH	1st	S27	12:00	Kickoff	C00	11:29	*TOUCHDOWN	2 - 73	0:31	
CE		C39	11:29	Kickoff	S00	09:52	<b>*TOUCHDOWN</b>	3 - 61	1:37	
SH		S35	09:52	Kickoff	C29	05:06	Punt	12 - 36	4:46.	
CE		C05	05:06	Punt	C06	04:59	Fumble	1 - 1	0:07	
SH		C06	04:59	Fumble	C00	04:24	<b>*TOUCHDOWN</b>	2 - 6	0:35.	
CE		C34	04:24	Kickoff	S26	00:18	Downs	9 - 40	4:06	
SH		S26	00:18	Downs	S26	11:40	Punt	3 - 0	0:38	
CE	2nd	C37	11:40	Punt	C44	10:13	Punt	3 - 7	1:27	
SH		S29	10:13	Punt	C00	07:49	<b>*TOUCHDOWN</b>	7 - 71	2:24 .	
CE		C20	07:49	Kickoff	S46	04:13	Punt	8 - 34	3:36	
SH		S20	04:13	Punt	C00	01:16	<b>*TOUCHDOWN</b>	8 - 80	2:57	
CE		C20	01:16	Kickoff	C46	00:05	Punt	7 - 26	1:11	
SH		S20	00:05	Punt	S18	00:00	End of half	1 - (2)	0:05	
CE	3rd	C25	12:00	Kickoff	C29	10:58	Interception	3 - 4	1:02	
SH		C00	10:58	Interception	C00	10:58	<b>*TOUCHDOWN</b>	0 - 0	0:00	
CE		C17	10:58	Kickoff	S41	06:40	Interception	8 - 42	4:18	
SH		S03	06:40	Interception	C00	00:01	<b>*TOUCHDOWN</b>	17 - 97	6:39.	
CE		C25	00:01	Kickoff	S00	08:47	<b>*TOUCHDOWN</b>	13 - 75	3:14 .	
SH	4th	C44	08:47	Kickoff	C49	08:38	Fumble	1 - (5)	0:09	
CE		C49	08:38	Fumble	S20	06:53	Interception	6 - 31	1:45 .	
SH		S05	06:53	Interception	C12	00:00	End of half	10 - 83	6:53 .	

## Quickie Statistics (Final) Cheyenne East vs Sheridan (Nov 12, 2011 at Laramie, Wyo.)

	CE	SH
Score	14	42
FIRST DOWNS	19	21
RUSHES-YARDS (NET)	30-161	51-324
PASSING YDS (NET)	111	103
Passes Att-Comp-Int	31-11-3	12-4-0
TOTAL OFFENSE PLAYS-YARDS	61-272	63-427
Fumble Returns-Yards	0-0	0-0
Punt Returns-Yards	0-0	0-0
Kickoff Returns-Yards	4-37	2-29
Interception Returns-Yards	0-0	3-37
Punts (Number-Avg)	3-29.0	2-30.5
Fumbles-Lost	2-1	1-1
Penalties-Yards	8-98	10-104
Possession Time	22:23	25:37
Third-Down Conversions	7 of 14	6 of 10
Fourth-Down Conversions	1 of 2	2 of 2
Red-Zone Scores-Chances	1-2	3-5

#### **Chevenne East**

Cheyenne East		Sheridan
Rushing	No. Gain Loss Net TD Lg Avg	Rushing No. Gain Loss Net TD Lg Avg
WOODS, Jeremy	23 146 4 142 2 47 6.2	ROBERTS, Jordan 39 291 4 287 4 54 7.4
STONE, Hayes	2 10 0 10 0 7 5.0	DAHMKE,Gabe 2 16 0 16 0 10 8.0
HINKER, Trevon	4 21 14 7 0 11 1.8	RYAN, Riley 1 9 0 9 0 9 9.0
WISDORF, Taylor	1 2 0 2 0 2 2.0	KANE,Nate 3 8 0 8 0 6 2.7
Passing	C-A-I Yds TD Long Sack	Passing C-A-I Yds TD Long Sack
HINKER, Trevon	11-31-3 111 0 18 1	BAKKEHAUG,Kevin 4-12-0 103 1 44 0
Receiving	No. Yards TD Long	Receiving No. Yards TD Long
BARTLETT, Tevis	3 48 0 18	RYAN,Riley 3 96 1 44
JAURE, Cameron	3 25 0 11	SESSIONS,Daniel 1 7 0 7
WOODS, Jeremy	2 23 0 12	
WOLFE,Brandon	2 13 0 8	
Punting	No. Yds Avg Long In20 TB	Punting No. Yds Avg Long In20 TE
BUNTING, Treall	2 60 30.0 34 0 0	BAKKEHAUG,Kevin 1 24 24.0 24 1 (
BOYKIN,Eli	1 27 27.0 27 0 0	BOWEN,Isaac 1 37 37.0 37 0 0
Punt Returns	No. Yards TD Long	Punt Returns No. Yards TD Long
Kick Returns	No. Yards TD Long	Kick Returns No. Yards TD Long
RUSKANEN,Sean	2 22 0 15	ROBERTS, Jordan 1 24 0 24
ROMERO,Izzy	1 15 0 15	SESSIONS, Daniel 1 5 0 5
Tackles	UA-A Total Sacks TFL	Tackles UA-A Total Sacks TFL
REYES,Luis	4-8 12 0.0 0.0	EISENMAN,Collin 5-3 8 0.0 0.0
ASH,Joe	6-4 10 0.0 1.0	RYAN,Riley 4-2 6 1.0 1.0
STONE,Hayes	5-4 9 0.0 0.0	CARLTON,Casey 3-3 6 0.0 0.0
WISDORF, Taylor	4-5 9 0.0 0.0	GRAY,Aaron 3-2 5 0.0 0.0
Qtr Time	Scoring Play	V-H
1st 11:29	SH - RYAN, Riley 44 yd pass from BAKKEH	AUG,Kevin (RYAN,Riley kick), 2-73 0:31 0 - 7
09:52	CE - WOODS, Jeremy 47 yd run (HERRER	A, Trey kick), 3-61 1:37 7 - 7
04:24	SH - ROBERTS, Jordan 2 yd run (RYAN, Rile	
2nd 07:49	SH - ROBERTS, Jordan 1 yd run (RYAN, Rile	ey kick), 7-71 2:24 7 - 21
01:16	SH - ROBERTS, Jordan 54 yd run (RYAN, R	
3rd 10:58	SH - CARLTON, Casey 37 yd interception re	
00:01	SH - ROBERTS, Jordan 1 yd run (RYAN, Ril	
4th 08:47	CE - WOODS, Jeremy 7 yd run (HERRERA,	Trey kick), 13-75 3:14 14 - 42

## Play-by-Play Summary (1st quarter) Cheyenne East vs Sheridan (Nov 12, 2011 at Laramie, Wyo.)

Sheridan won toss, will	recieve.	
1-10 CE 40	CE ball on CE40.	
	HERRERA, Trey kickoff 57 yards to the SH3, ROBERTS, Jordan return 24 yards to the SH27	
1-10 SH 27	(WISDORF,Taylor). ROBERTS,Jordan rush for 29 yards to the CE44, 1ST DOWN SH (JAURE, Cameron).	R <sup>2</sup>
1-10 SH 27 1-10 CE 44	BAKKEHAUG, Kevin pass complete to RYAN, Riley for 44 yards to the CE0, 1ST DOWN SH,	P2
	TOUCHDOWN, clock 11:29.	1 2
1-G CE 03	RYAN, Riley kick attempt good.	
	Sheridan 7, Cheyenne East 0	
	2 plays, 73 yards, 0:31	
	EDEEN, Gunner kickoff 21 yards to the CE39, MCINTOSH, Scott return 0 yards to the CE39	
CHEYENNE EAST driv	(EISENMAN,Collin).	
1-10 CE 39	PENALTY CE illegal motion 5 yards to the CE34.	
1-15 CE 34	HINKER, Trevon pass complete to BARTLETT, Tevis for 18 yards to the SH48, 1ST DOWN CE	P
	(KANE,Nate).	
1-10 SH 48	WOODS, Jeremy rush for 1 yard to the SH47 (EISENMAN, Collin).	
2-9 SH 47	WOODS, Jeremy rush for 47 yards to the SH0, 1ST DOWN CE, TOUCHDOWN, clock 09:52.	R
1-G SH 03	HERRERA, Trey kick attempt good.	
	Sheridan 7, Cheyenne East 7	
	3 plays, 61 yards, 1:37	
	HERRERA, Trey kickoff 55 yards to the SH5, out-of-bounds, PENALTY CE illegal procedure 30	
SHERIDAN drive start	yards to the SH35, 1st and 10, SH ball on SH35. at 09:52	
1-10 SH 35	ROBERTS, Jordan rush for 8 yards to the SH43 (CARLSON, Colton; REYES, Luis).	
2-2 SH 43	KANE, Nate rush for 6 yards to the SH49, 1ST DOWN SH (REYES, Luis; STONE, Hayes).	R
1-10 SH 49	PENALTY CE offside defense 5 yards to the CE46.	
1-5 CE 46	ROBERTS, Jordan rush for 13 yards to the CE33, 1ST DOWN SH (ASH, Joe).	R
1-10 CE 33	ROBERTS, Jordan rush for 6 yards to the CE27 (STONE, Hayes).	
2-4 CE 27	ROBERTS, Jordan rush for loss of 1 yard to the CE28 (CURTIS, Trenton).	
3-5 CE 28	ROBERTS, Jordan rush for 6 yards to the CE22 (REYES, Luis), PENALTY SH holding 10 yards to	
3-9 CE 32	the CE32.	
3-9 CE 32 3-9 CE 32	3rd and 9. ROBERTS,Jordan rush for 3 yards to the CE29 (MOTILY,Austen;WISDORF,Taylor).	
4-6 CE 29	RYAN, Riley rush for 9 yards to the CE20, 1ST DOWN SH (HERRERA, Trey).	R
1-10 CE 20	ROBERTS, Jordan rush for 3 yards to the CE17 (WISDORF, Taylor; CURTIS, Trenton).	
2-7 CE 17	BAKKEHAUG, Kevin pass incomplete to RYAN, Riley (STONE, Hayes).	
3-7 CE 17	DAHMKE,Gabe rush for 6 yards to the CE11 (STONE,Hayes), PENALTY SH illegal block 18 yards	
	to the CE29.	
3-19 CE 29	3rd and 19, BAKKEHAUG,Kevin pass incomplete to RYAN,Riley.	
4-19 CE 29	BAKKEHAUG, Kevin punt 24 yards to the CE5, downed.	
	12 plays, 36 yards, 4:46	
CHEYENNE EAST driv 1-10 CE 05	WOODS, Jeremy rush for no gain to the CE5, fumble forced by ROBERTS, Jordan, fumble by	
1-10 CE 05	WOODS, Jeremy recovered by SH ROBERTS, Jordan at CE6.	
	1 play, 1 yard, 0:07	
SHERIDAN drive start		
1-G CE 06	ROBERTS, Jordan rush for 4 yards to the CE2 (REYES, Luis; STONE, Hayes).	
2-G CE 02	ROBERTS, Jordan rush for 2 yards to the CE0, TOUCHDOWN, clock 04:24.	
1-G CE 03	RYAN, Riley kick attempt good.	
	Sheridan 14, Cheyenne East 7	
	2 plays, 6 yards, 0:35	
CHEYENNE EAST driv	EDEEN,Gunner kickoff 26 yards to the CE34, downed.	
1-10 CE 34	STONE, Hayes rush for 7 yards to the CE41 (EISENMAN, Collin).	
2-3 CE 41	WOODS, Jeremy rush for 12 yards to the SH47, 1ST DOWN CE (BRAYTON, Birney).	R
1-10 SH 47	WOODS, Jeremy rush for 4 yards to the SH43 (BRAYTON, Birney; ROSALEZ, Braxton).	
2-6 SH 43	HINKER, Trevon pass incomplete to JAURE, Cameron (SHIFRAR, Michael).	
	WOODS, Jeremy rush for 9 yards to the SH34, 1ST DOWN CE (CARLTON, Casey; EISENMAN, Collin).	R
3-6 SH 43	WOODS, Jeremy rush for 5 yards to the SH29 (GRAY, Aaron; LEGERSKI, Hayden).	
1-10 SH 34		
1-10 SH 34 2-5 SH 29	WOODS, Jeremy rush for 2 yards to the SH27 (ROSALEZ, Braxton; ROBERTS, Jordan).	
1-10 SH 34	WOODS, Jeremy rush for loss of 2 yards to the SH29, fumble by WOODS, Jeremy recovered by CE	
1-10 SH 34 2-5 SH 29 3-3 SH 27	WOODS, Jeremy rush for loss of 2 yards to the SH29, fumble by WOODS, Jeremy recovered by CE WOODS, Jeremy at SH29.	
1-10 SH 34 2-5 SH 29	WOODS, Jeremy rush for loss of 2 yards to the SH29, fumble by WOODS, Jeremy recovered by CE WOODS, Jeremy at SH29. WOODS, Jeremy rush for 3 yards to the SH26 (LEGERSKI, Hayden; EISENMAN, Collin).	
1-10 SH 34 2-5 SH 29 3-3 SH 27 4-5 SH 29	WOODS,Jeremy rush for loss of 2 yards to the SH29, fumble by WOODS,Jeremy recovered by CE WOODS,Jeremy at SH29. WOODS,Jeremy rush for 3 yards to the SH26 (LEGERSKI,Hayden;EISENMAN,Collin). 9 plays, 40 yards, 4:06	
1-10 SH 34 2-5 SH 29 3-3 SH 27	WOODS,Jeremy rush for loss of 2 yards to the SH29, fumble by WOODS,Jeremy recovered by CE WOODS,Jeremy at SH29. WOODS,Jeremy rush for 3 yards to the SH26 (LEGERSKI,Hayden;EISENMAN,Collin). 9 plays, 40 yards, 4:06	

## Play-by-Play Summary (1st quarter) Cheyenne East vs Sheridan (Nov 12, 2011 at Laramie, Wyo.)

		Time		1st D	owns		Convers	sions			
Quarter Summary	Score	Poss	R	Р	Х	Т	3rd	4th	Rushing	Passing	Penalties
Cheyenne East	7	05:50	3	1	0	4	1-2	0-1	11-89	1-2-0-18	3-40
Sheridan	14	06:10	4	1	0	5	0-2	1-1	14-99	1-3-0-44	2-28

## Play-by-Play Summary (2nd quarter) Cheyenne East vs Sheridan (Nov 12, 2011 at Laramie, Wyo.)

2-5 SH 31	Start of 2nd quarter, clock 12:00.	
2-5 SH 31	BAKKEHAUG,Kevin pass incomplete to RYAN,Riley.	
3-5 SH 31	PENALTY SH false start 5 yards to the SH26.	
3-10 SH 26	BAKKEHAUG, Kevin pass incomplete to ROBERTS, Jordan.	
4-10 SH 26	BOWEN, Isaac punt 37 yards to the CE37, downed.	
	3 plays, 0 yards, 0:38	
CHEYENNE EAST driv		
1-10 CE 37	HINKER, Trevon pass incomplete to WOODS, Jeremy.	
2-10 CE 37	WOODS, Jeremy rush for 5 yards to the CE42 (RYAN, Riley; BOTTEN, Cal).	
3-5 CE 42	WISDORF, Taylor rush for 2 yards to the CE44 (GRAY, Aaron).	
4-3 CE 44	BOYKIN,Eli punt 27 yards to the SH29, fair catch by DAHMKE,Gabe.	
SHERIDAN drive start	3 plays, 7 yards, 1:27	
1-10 SH 29	ROBERTS, Jordan rush for 8 yards to the SH37 (REYES, Luis; CURTIS, Trenton).	
2-2 SH 37	ROBERTS, Jordan rush for 3 yards to the SH40, 1ST DOWN SH (STONE, Hayes; ROBINSON, C.).	R6
1-10 SH 40	ROBERTS, Jordan rush for 28 yards to the CE32, 1ST DOWN SH (HERRERA, Trey).	R7
1-10 CE 32	KANE, Nate rush for 2 yards to the CE30 (ASH, Joe).	
2-8 CE 30	BAKKEHAUG, Kevin pass incomplete to DAHMKE, Gabe (STONE, Hayes).	
3-8 CE 30	BAKKEHAUG, Kevin pass complete to RYAN, Riley for 29 yards to the CE1, 1ST DOWN SH (JAURE,	P8
5 0 OE 50	Cameron).	10
1-G CE 01	ROBERTS, Jordan rush for 1 yard to the CE0, TOUCHDOWN, clock 07:49.	
1-G CE 03	PENALTY CE offside defense 1 yards to the CE2.	
1-G CE 02	RYAN, Riley kick attempt good.	
	Sheridan 21, Cheyenne East 7	
	7 plays, 71 yards, 2:24	
	RYAN, Riley kickoff 60 yards to the CE0, touchback.	
CHEYENNE EAST driv	re start at 07:49.	
1-10 CE 20	HINKER,Trevon pass incomplete to BARTLETT,Tevis (KANE,Nate).	
2-10 CE 20	WOODS, Jeremy rush for 2 yards to the CE22 (SAWYER, Caleb), PENALTY SH face mask 16 yards	X5
	to the CE38, 1ST DOWN CE.	
1-10 CE 38	1st and 10.	
1-10 CE 38	WOODS, Jeremy rush for 3 yards to the CE41 (SESSIONS, Daniel).	
2-7 CE 41	HINKER, Trevon pass incomplete to ASH, Joe.	
3-7 CE 41	Timeout Cheyenne East, clock 06:20.	
3-7 CE 41	HINKER, Trevon rush for 9 yards to the 50 yardline, 1ST DOWN CE (RYAN, Riley).	R6
1-10 CE 50	STONE, Hayes rush for 3 yards to the SH47 (SESSIONS, Daniel; GRAY, Aaron).	
2-7 SH 47	WOODS, Jeremy rush for 1 yard to the SH46 (GRAY, Aaron).	
3-6 SH 46	HINKER, Trevon pass incomplete to WOODS, Jeremy.	
4-6 SH 46	BUNTING, Treall punt 26 yards to the SH20, downed.	
	8 plays, 34 yards, 3:36	
SHERIDAN drive start 1-10 SH 20	ROBERTS, Jordan rush for 5 yards to the SH25 (VALDEZ, Anthony; ROBINSON, C.).	
2-5 SH 25	ROBERTS, Jordan rush for 1 yard to the SH26 (VALDEZ, Anthony; WISDORF, Taylor).	
3-4 SH 26	BAKKEHAUG, Kevin pass complete to SESSIONS, Daniel for 7 yards to the SH33, 1ST DOWN SH	P9
5-4 51120	(REYES,Luis).	13
1-10 SH 33	ROBERTS, Jordan rush for 5 yards to the SH38 (REYES, Luis).	
2-5 SH 38	SESSIONS, Daniel rush for 1 yard to the SH39 (ASH, Joe).	
3-4 SH 39	ROBERTS, Jordan rush for 7 yards to the SH46, 1ST DOWN SH (WISDORF, Taylor).	R10
1-10 SH 46	BAKKEHAUG, Kevin pass incomplete to RYAN, Riley (REYES, Luis).	iti o
2-10 SH 46	ROBERTS, Jordan rush for 54 yards to the CE0, 1ST DOWN SH, TOUCHDOWN, clock 01:16.	R11
1-G CE 03	RYAN, Riley kick attempt good.	
	Sheridan 28, Cheyenne East 7	
	8 plays, 80 yards, 2:57	
	RYAN, Riley kickoff 60 yards to the CE0, touchback.	
CHEYENNE EAST driv		
1-10 CE 20	HINKER, Trevon pass incomplete to BARTLETT, Tevis.	
2-10 CE 20	HINKER, Trevon pass incomplete to ASH, Joe.	
3-10 CE 20	HINKER, Trevon pass complete to BARTLETT, Tevis for 16 yards to the CE36, 1ST DOWN CE	P7
	(RYAN, Riley; SHIFRAR, Michael).	Do
1-10 CE 36	HINKER, Trevon pass complete to JAURE, Cameron for 10 yards to the CE46, 1ST DOWN CE	P8
1-10 CE 46	(RYAN,Riley). HINKER,Trevon pass incomplete to JAURE, Cameron.	
2-10 CE 46	HINKER, Trevon pass incomplete to JAURE, Cameron.	
3-10 CE 46	Timeout Cheyenne East, clock 00:24.	
3-10 CE 40	HINKER, Trevon pass incomplete to BARTLETT, Tevis (BRAYTON, Birney).	
4-10 CE 46	BUNTING, Treall punt 34 yards to the SH20, downed.	
	7 plays, 26 yards, 1:11	
SHERIDAN drive start		
1-10 SH 20	TEAM rush for loss of 2 yards to the SH18.	

## Play-by-Play Summary (2nd quarter) Cheyenne East vs Sheridan (Nov 12, 2011 at Laramie, Wyo.)

E	End of half, c	lock 00:00	).								
					1 play	, mini	us 2 yard	ds, 0:05			
		END OF	= 2nd	QUA	RTER	t: She	eridan 2	8, Cheye	nne East 7		
		Time		1st D	owns		Conve	rsions			
Quarter Summary	Score	Time Poss	R	1st D P	owns X	т	Conve 3rd	rsions 4th	Rushing	Passing	Penalties
Quarter Summary	Score 0		<b>R</b> 1		owns X 1	<u>т</u> 4			Rushing 7-25	Passing 2-11-0-26	Penalties 1-1

### Play-by-Play Summary (3rd quarter) Cheyenne East vs Sheridan (Nov 12, 2011 at Laramie, Wyo.)

	Start of 3rd quarter, clock 12:00. RYAN,Riley kickoff 72 yards to the CE10, ROMERO,Izzy return 15 yards to the CE25	
	(SILCOX,Mark).	
CHEYENNE EAST driv		
1-10 CE 25	HINKER, Trevon pass incomplete to JAURE, Cameron (SHIFRAR, Michael).	
2-10 CE 25	WOODS, Jeremy rush for 4 yards to the CE29 (LEGERSKI, Hayden).	
3-6 CE 29	HINKER,Trevon pass intercepted by CARLTON,Casey at the CE37, CARLTON,Casey return 37	
	yards to the CE0, TOUCHDOWN.	
4 0 05 00	3 plays, 4 yards, 1:02	
1-G CE 03	RYAN, Riley kick attempt good.	
SHEDIDAN drive start	Sheridan 35, Cheyenne East 7	
SHERIDAN UNVE Stan	RYAN, Riley kickoff 50 yards to the CE10, RUSKANEN, Sean return 7 yards to the CE17	
	(SILCOX,Mark).	
CHEYENNE EAST driv		
1-10 CE 17	WOODS, Jeremy rush for loss of 2 yards to the CE15 (SAWYER, Caleb; ROBERTS, Jordan).	
2-12 CE 15	HINKER, Trevon pass complete to WOLFE, Brandon for 5 yards to the CE20 (CARLTON, Casey).	
3-7 CE 20	HINKER, Trevon pass complete to JAURE, Cameron for 11 yards to the CE31, 1ST DOWN CE	P9
	(SHIFRAR,Michael;CARLTON,Casey).	
1-10 CE 31	WOODS, Jeremy rush for 4 yards to the CE35 (KANE, Nate).	
2-6 CE 35	HINKER, Trevon pass complete to JAURE, Cameron for 12 yards to the CE47 (BRAYTON, Birney),	
	PENALTY CE holding 12 yards to the CE23, NO PLAY.	
2-18 CE 23	PENALTY SH pass interference 15 yards to the CE38, 1ST DOWN CE.	X10
1-10 CE 38	WOODS, Jeremy rush for 6 yards to the CE44 (GRAY, Aaron).	
2-4 CE 44	HINKER, Trevon pass complete to WOLFE, Brandon for 8 yards to the SH48, 1ST DOWN CE	P11
	(SHIFRAR, Michael).	
1-10 SH 48	WOODS, Jeremy rush for 7 yards to the SH41 (EISENMAN, Collin).	
2-3 SH 41	HINKER, Trevon pass intercepted by KANE, Nate at the SH3, KANE, Nate return 0 yards to the	
	SH3.	
SHERIDAN drive start	8 plays, 42 yards, 4:18	
1-10 SH 03	ROBERTS, Jordan rush for 6 yards to the SH9 (CARLSON, Colton; REYES, Luis).	
2-4 SH 09	ROBERTS, Jordan rush for 1 yard to the SH10 (ASH, Joe; WISDORF, Taylor).	
3-3 SH 10	ROBERTS, Jordan rush for 6 yards to the SH16, 1ST DOWN SH (REYES, Luis; JAURE, Cameron).	R12
1-10 SH 16	BAKKEHAUG, Kevin rush for 4 yards to the SH20 (WISDORF, Taylor).	1112
2-6 SH 20	BAKKEHAUG, Kevin rush for loss of 2 yards to the SH18 (VALDEZ, Anthony; CARLSON, Colton).	
3-8 SH 18	BAKKEHAUG, Kevin pass complete to RYAN, Riley for 23 yards to the SH41, 1ST DOWN SH	P13
	(STONE,Hayes).	
1-10 SH 41	ROBERTS, Jordan rush for 4 yards to the SH45 (VALDEZ, Anthony).	
2-6 SH 45	ROBERTS, Jordan rush for 5 yards to the 50 yardline (REYES, Luis).	
3-1 SH 50	KANE, Nate rush for no gain to the 50 yardline (STONE, Hayes).	
4-1 SH 50	Timeout Sheridan, clock 01:56.	
4-1 SH 50	ROBERTS,Jordan rush for 7 yards to the CE43, 1ST DOWN SH (ASH,Joe;REYES,Luis).	R14
1-10 CE 43	BAKKEHAUG, Kevin pass incomplete to LEGERSKI, Hayden.	
2-10 CE 43	ROBERTS, Jordan rush for 23 yards to the CE20, 1ST DOWN SH (JAURE, Cameron).	R15
1-10 CE 20	BAKKEHAUG,Kevin pass incomplete to DAHMKE,Gabe.	
2-10 CE 20	ROBERTS, Jordan rush for loss of 3 yards to the CE23 (ASH, Joe), PENALTY CE face mask 10	
	yards to the CE13.	
2-3 CE 13	2nd and 3.	_
2-3 CE 13	ROBERTS, Jordan rush for 8 yards to the CE5, 1ST DOWN SH (CURTIS, Trenton).	R16
1-G CE 05	ROBERTS, Jordan rush for 4 yards to the CE1 (ASH, Joe; KRAKOW, Gared).	
2-G CE 01	ROBERTS, Jordan rush for 1 yard to the CE0, TOUCHDOWN, clock 00:01.	
1-G CE 03	RYAN, Riley kick attempt good.	
	Sheridan 42, Cheyenne East 7 17 plays, 97 yards, 6:39	
	RYAN, Riley kickoff 50 yards to the CE10, RUSKANEN, Sean return 15 yards to the CE25	
	(WOLLEN, Scotty).	
CHEYENNE EAST driv		
	END OF 3rd QUARTER: Sheridan 42, Cheyenne East 7	
	· · · · · · · · · · · · · · · · · · ·	

END OF 3rd QUARTER: Sheridan 42, Cheyenne East 7												
		Time		1st D	owns		Conve	ersions				
Quarter Summary	Score	Poss	R	Р	Х	Т	3rd	4th	Rushing	Passing	Penalties	-
Cheyenne East Sheridan	0 14	05:21 06:39	0 4	2 1	1 0	3 5	1-2 2-3	0-0 1-1	5-19 14-64	3-6-2-24 1-3-0-23	2-22 1-15	

## Play-by-Play Summary (4th quarter) Cheyenne East vs Sheridan (Nov 12, 2011 at Laramie, Wyo.)

4 40		Obset of 4th superlay, shade 40,00	
-	CE 25	Start of 4th quarter, clock 12:00.	<b>D</b> 40
1-10	CE 25	HINKER, Trevon pass complete to WOODS, Jeremy for 11 yards to the CE36, 1ST DOWN CE	P12
1 10	CE 36	(KRAFT, Taylor).	R13
-	CE 36 CE 47	HINKER, Trevon rush for 11 yards to the CE47, 1ST DOWN CE (EISENMAN, Collin).	P14
1-10	GE 47	HINKER, Trevon pass complete to BARTLETT, Tevis for 14 yards to the SH39, 1ST DOWN CE (CARLTON, Casey: EISENMAN, Collin).	P14
1-10	SH 39	HINKER, Trevon pass complete to JAURE, Cameron for 4 yards to the SH35 (CARLTON, Casey).	
2-6	SH 35	HINKER, Trevon pass incomplete to ASH, Joe.	
2-0 3-6	SH 35	HINKER, Trevon pass incomplete to BARTLETT, Tevis (SHIFRAR, Michael).	
4-6	SH 35	HINKER, Trevon pass complete to WOODS, Jeremy for 12 yards to the SH23, 1ST DOWN CE	P15
4-0	51155	(HALL,Ethan).	115
1-10	SH 23	HINKER, Trevon pass complete to JOHNSON, Cameron for 2 yards to the SH21 (CARLTON, Casey).	
2-8	SH 21	HINKER, Trevon pass incomplete to NELSON, Dalton (KANE, Nate).	
3-8	SH 21	WOODS, Jeremy rush for 8 yards to the SH13, 1ST DOWN CE (RYAN, Riley), PENALTY SH face mask	R16
		5 yards to the SH8.	
1-5	SH 08	WOODS, Jeremy rush for loss of 5 yards to the SH13 (SILCOX, Mark), PENALTY SH face mask 0	X17
		yards to the SH8, 1ST DOWN CE, NO PLAY.	
1-G	SH 08	HINKER, Trevon rush for 1 yard to the SH7 (KRAFT, Taylor; SAWYER, Caleb).	
2-G	SH 07	HINKER, Trevon pass incomplete to JOHNSON, Cameron.	
3-G	SH 07	WOODS, Jeremy rush for 7 yards to the SH0, TOUCHDOWN, clock 08:47.	
<u>1-G</u>	SH 03	HERRERA,Trey kick attempt good.	
1-G	SH 03	Sheridan 42, Cheyenne East 14	
1-G	SH 03	Sheridan 42, Cheyenne East 14           13 plays, 75 yards, 3:14	
1-G	SH 03	Sheridan 42, Cheyenne East 14 13 plays, 75 yards, 3:14 HERRERA,Trey kickoff 9 yards to the CE49, SESSIONS,Daniel return 5 yards to the CE44	
		Sheridan 42, Cheyenne East 14 13 plays, 75 yards, 3:14 HERRERA,Trey kickoff 9 yards to the CE49, SESSIONS,Daniel return 5 yards to the CE44 (TUCKER,Lee).	
SHERID	AN drive start	Sheridan 42, Cheyenne East 14 13 plays, 75 yards, 3:14 HERRERA,Trey kickoff 9 yards to the CE49, SESSIONS,Daniel return 5 yards to the CE44 (TUCKER,Lee). at 08:47.	
SHERID	AN drive start 1-10 CE 44	Sheridan 42, Cheyenne East 14         13 plays, 75 yards, 3:14         HERRERA,Trey kickoff 9 yards to the CE49, SESSIONS,Daniel return 5 yards to the CE44         (TUCKER,Lee).         at 08:47.         PENALTY SH false start 5 yards to the CE49.	
SHERID	AN drive start	Sheridan 42, Cheyenne East 14         13 plays, 75 yards, 3:14         HERRERA,Trey kickoff 9 yards to the CE49, SESSIONS,Daniel return 5 yards to the CE44         (TUCKER,Lee).         at 08:47.         PENALTY SH false start 5 yards to the CE49.         ROBERTS,Jordan rush for no gain to the CE49, fumble by ROBERTS,Jordan recovered by CE	
SHERID	AN drive start 1-10 CE 44	Sheridan 42, Cheyenne East 14         13 plays, 75 yards, 3:14         HERRERA,Trey kickoff 9 yards to the CE49, SESSIONS,Daniel return 5 yards to the CE44         (TUCKER,Lee).         at 08:47.         PENALTY SH false start 5 yards to the CE49.         ROBERTS,Jordan rush for no gain to the CE49, fumble by ROBERTS,Jordan recovered by CE         WISDORF,Taylor at CE49.	
SHERID	AN drive start 1-10 CE 44 1-15 CE 49	Sheridan 42, Cheyenne East 14         13 plays, 75 yards, 3:14         HERRERA,Trey kickoff 9 yards to the CE49, SESSIONS,Daniel return 5 yards to the CE44         (TUCKER,Lee).         at 08:47.         PENALTY SH false start 5 yards to the CE49.         ROBERTS,Jordan rush for no gain to the CE49, fumble by ROBERTS,Jordan recovered by CE         WISDORF,Taylor at CE49.         1 play, minus 5 yards, 0:09	
SHERID	AN drive start 1-10 CE 44 1-15 CE 49 INE EAST driv	Sheridan 42, Cheyenne East 14         13 plays, 75 yards, 3:14         HERRERA,Trey kickoff 9 yards to the CE49, SESSIONS,Daniel return 5 yards to the CE44         (TUCKER,Lee).         at 08:47.         PENALTY SH false start 5 yards to the CE49.         ROBERTS,Jordan rush for no gain to the CE49, fumble by ROBERTS,Jordan recovered by CE         WISDORF,Taylor at CE49.         1 play, minus 5 yards, 0:09         e start at 08:38.	
SHERID CHEYEN 1-10	AN drive start 1-10 CE 44 1-15 CE 49 INE EAST driv CE 49	Sheridan 42, Cheyenne East 14         13 plays, 75 yards, 3:14         HERRERA,Trey kickoff 9 yards to the CE49, SESSIONS,Daniel return 5 yards to the CE44         (TUCKER,Lee).         at 08:47.         PENALTY SH false start 5 yards to the CE49.         ROBERTS,Jordan rush for no gain to the CE49, fumble by ROBERTS,Jordan recovered by CE         WISDORF,Taylor at CE49.         1 play, minus 5 yards, 0:09         e start at 08:38.         PENALTY SH pass interference 15 yards to the SH36, 1ST DOWN CE.	X18
SHERID CHEYEN 1-10 1-10	AN drive start 1-10 CE 44 1-15 CE 49 INE EAST driv CE 49 SH 36	Sheridan 42, Cheyenne East 14         13 plays, 75 yards, 3:14         HERRERA,Trey kickoff 9 yards to the CE49, SESSIONS,Daniel return 5 yards to the CE44         (TUCKER,Lee).         at 08:47.         PENALTY SH false start 5 yards to the CE49.         ROBERTS,Jordan rush for no gain to the CE49, fumble by ROBERTS,Jordan recovered by CE         WISDORF,Taylor at CE49.         1 play, minus 5 yards, 0:09         e start at 08:38.         PENALTY SH pass interference 15 yards to the SH36, 1ST DOWN CE.         HINKER,Trevon pass incomplete to WOODS,Jeremy (EISENMAN,Collin).	X18
SHERID CHEYEN 1-10 1-10 2-10	AN drive start 1-10 CE 44 1-15 CE 49 INE EAST driv CE 49 SH 36 SH 36	Sheridan 42, Cheyenne East 14         13 plays, 75 yards, 3:14         HERRERA,Trey kickoff 9 yards to the CE49, SESSIONS,Daniel return 5 yards to the CE44         (TUCKER,Lee).         at 08:47.         PENALTY SH false start 5 yards to the CE49.         ROBERTS,Jordan rush for no gain to the CE49, fumble by ROBERTS,Jordan recovered by CE         WISDORF,Taylor at CE49.         1 play, minus 5 yards, 0:09         e start at 08:38.         PENALTY SH pass interference 15 yards to the SH36, 1ST DOWN CE.         HINKER,Trevon pass incomplete to WOODS,Jeremy (EISENMAN,Collin).         HINKER,Trevon sacked for loss of 14 yards to the 50 yardline (RYAN,Riley).	X18
SHERID CHEYEN 1-10 1-10 2-10 3-24	AN drive start 1-10 CE 44 1-15 CE 49 INE EAST driv CE 49 SH 36 SH 36 CE 50	Sheridan 42, Cheyenne East 14         13 plays, 75 yards, 3:14         HERRERA,Trey kickoff 9 yards to the CE49, SESSIONS,Daniel return 5 yards to the CE44         (TUCKER,Lee).         at 08:47.         PENALTY SH false start 5 yards to the CE49.         ROBERTS,Jordan rush for no gain to the CE49, fumble by ROBERTS,Jordan recovered by CE         WISDORF,Taylor at CE49. <i>1 play, minus 5 yards, 0:09</i> e start at 08:38.         PENALTY SH pass interference 15 yards to the SH36, 1ST DOWN CE.         HINKER,Trevon pass incomplete to WOODS,Jeremy (EISENMAN,Collin).         HINKER,Trevon sacked for loss of 14 yards to the 50 yardline (RYAN,Riley).         PENALTY SH illegal participation 15 yards to the SH35.	-
SHERID CHEYEN 1-10 1-10 2-10 3-24 3-9	AN drive start 1-10 CE 44 1-15 CE 49 INE EAST driv CE 49 SH 36 SH 36 SH 36 CE 50 SH 35	Sheridan 42, Cheyenne East 14         13 plays, 75 yards, 3:14         HERRERA, Trey kickoff 9 yards to the CE49, SESSIONS, Daniel return 5 yards to the CE44         (TUCKER, Lee).         at 08:47.         PENALTY SH false start 5 yards to the CE49.         ROBERTS, Jordan rush for no gain to the CE49, fumble by ROBERTS, Jordan recovered by CE         WISDORF, Taylor at CE49. <i>1 play, minus 5 yards, 0:09</i> e start at 08:38.         PENALTY SH pass interference 15 yards to the SH36, 1ST DOWN CE.         HINKER, Trevon pass incomplete to WOODS, Jeremy (EISENMAN, Collin).         HINKER, Trevon sacked for loss of 14 yards to the 50 yardline (RYAN, Riley).         PENALTY SH illegal participation 15 yards to the SH35.         WOODS, Jeremy rush for 12 yards to the SH23, 1ST DOWN CE (SHIFRAR, Michael).	X18 R19
<b>CHEYEN</b> 1-10 1-10 2-10 3-24 3-9 1-10	AN drive start 1-10 CE 44 1-15 CE 49 INE EAST driv CE 49 SH 36 SH 36 CE 50 SH 35 SH 23	Sheridan 42, Cheyenne East 14         13 plays, 75 yards, 3:14         HERRERA, Trey kickoff 9 yards to the CE49, SESSIONS, Daniel return 5 yards to the CE44         (TUCKER, Lee).         at 08:47.         PENALTY SH false start 5 yards to the CE49.         ROBERTS, Jordan rush for no gain to the CE49, fumble by ROBERTS, Jordan recovered by CE         WISDORF, Taylor at CE49. <i>1 play, minus 5 yards, 0:09</i> e start at 08:38.         PENALTY SH pass interference 15 yards to the SH36, 1ST DOWN CE.         HINKER, Trevon pass incomplete to WOODS, Jeremy (EISENMAN, Collin).         HINKER, Trevon sacked for loss of 14 yards to the 50 yardline (RYAN, Riley).         PENALTY SH illegal participation 15 yards to the SH35.         WOODS, Jeremy rush for 12 yards to the SH23, 1ST DOWN CE (SHIFRAR, Michael).         WOODS, Jeremy rush for 3 yards to the SH20 (SAWYER, Caleb).	-
SHERID CHEYEN 1-10 1-10 2-10 3-24 3-9	AN drive start 1-10 CE 44 1-15 CE 49 INE EAST driv CE 49 SH 36 SH 36 SH 36 CE 50 SH 35	Sheridan 42, Cheyenne East 14         13 plays, 75 yards, 3:14         HERRERA, Trey kickoff 9 yards to the CE49, SESSIONS, Daniel return 5 yards to the CE44         (TUCKER, Lee).         at 08:47.         PENALTY SH false start 5 yards to the CE49.         ROBERTS, Jordan rush for no gain to the CE49, fumble by ROBERTS, Jordan recovered by CE         WISDORF, Taylor at CE49. <i>1 play, minus 5 yards, 0:09</i> e start at 08:38.         PENALTY SH pass interference 15 yards to the SH36, 1ST DOWN CE.         HINKER, Trevon pass incomplete to WOODS, Jeremy (EISENMAN, Collin).         HINKER, Trevon sacked for loss of 14 yards to the 50 yardline (RYAN, Riley).         PENALTY SH illegal participation 15 yards to the SH35.         WOODS, Jeremy rush for 12 yards to the SH23, 1ST DOWN CE (SHIFRAR, Michael).	-

yards to the SH5.	,, -	,
·	6 plays, 31 yards, 1:45	
SHERIDAN drive start at 06:53.		

1-10	SH 05	ROBERTS, Jordan rush for 1 yard to the SH6 (ASH, Joe; WISDORF, Taylor).	
2-9	SH 06	ROBERTS, Jordan rush for 8 yards to the SH14 (STONE, Hayes).	
3-1	SH 14	ROBERTS, Jordan rush for 9 yards to the SH23 (ASH, Joe), PENALTY CE face mask 24 yards to the SH38, 1ST DOWN SH, NO PLAY.	X17
1-10	SH 38	DAHMKE,Gabe rush for 10 yards to the SH48, 1ST DOWN SH (ASH,Joe).	R18
1-10	SH 48	ROBERTS, Jordan rush for 2 yards to the 50 yardline (CURTIS, Trenton; ROBINSON, C.).	
2-8	SH 50	ROBERTS, Jordan rush for 9 yards to the CE41, 1ST DOWN SH (WISDORF, Taylor).	R19
1-10	CE 41	ROBERTS, Jordan rush for 2 yards to the CE39 (CURTIS, Trenton).	
2-8	CE 39	ROBERTS, Jordan rush for 7 yards to the CE32 (JAURE, Cameron).	
3-1	CE 32	ROBERTS, Jordan rush for 6 yards to the CE26, 1ST DOWN SH (ASH, Joe).	R20
1-10	CE 26	SESSIONS, Daniel rush for 4 yards to the CE22 (REYES, Luis; MOTILY, Austen).	
2-6	CE 22	SESSIONS, Daniel rush for no gain to the CE22 (NELSON, Corey), PENALTY CE face mask 11	X21
		yards to the CE11, 1ST DOWN SH, NO PLAY.	
1-10	CE 11	TEAM rush for loss of 1 yard to the CE12.	
		End of game, clock 00:00.	
2-6	CE 22	SESSIONS, Daniel rush for no gain to the CE22 (NELSON, Corey), PENALTY CE face mask 11 yards to the CE11, 1ST DOWN SH, NO PLAY. TEAM rush for loss of 1 yard to the CE12.	X2

#### 10 plays, 83 yards, 6:53 FINAL SCORE: Sheridan 42, Cheyenne East 14

		Time 1st Downs					Conve	ersions			
Quarter Summary	Score	Poss	R	Р	Х	Т	3rd	4th	Rushing	Passing	Penalties
Cheyenne East	7	04:58	3	3	2	8	3-5	1-1	7-28	5-12-1-43	2-35
Sheridan	0	07:02	3	0	2	5	1-1	0-0	11-48	0-0-0-0	5-40