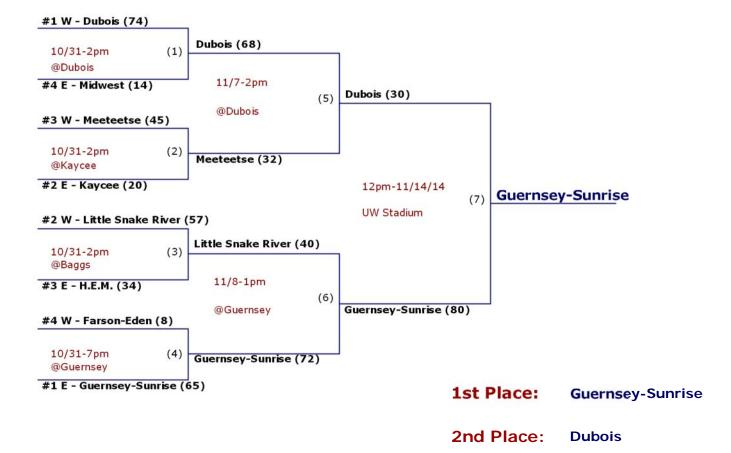


# 2014 State 1A - 6 Man Football Championship Bracket





N.	IC/	۹A <sub>®</sub>	OFFICIAL SCORIN	NG SUMN	ИARY				
GUE	ern	sey	-SUNTISE vs. Du	bois					
Overall Record Now 11-0 Stadium War Memorial Overall Record Now 8-3									
			Site <u>Laramie</u> , WY (City, State)	Attendance					
Score I	by Qu	arters	1 2 3 4	от от от	OT Final				
(V) GL	lerr	ISCY-	Sunrise 20 28 26 6		80 9				
71.15		bois	82200		30				
Sample: FSU	1	7:43	John Smith 36 Pass from Bill Jones	Tim Brown Kick	7-64 7-0				
(Team) GS	(Qtr.)	(Time Left) 7:41	(Scoring Play) Esquibel 3 Run	(Conversion) Pass Good	(Drive (Score) Plays-Yds.) 4 - 11 0 - 7				
GS		5:47	Esquibel 61 Run	Pass Good	2-610-14:				
GS	1	3:23	Esquibel 22 Run	Pass Good	3-310-20				
D		2:43	Leseberg 59 to Kurtheseba	KICK Kolter g Lesebe	2-658-20 · rg (				
45	2	9:45	Esquibel 9 Pass Hollist	, Pass Good	·				
65	2	7:52	Estuibel 29 Run	Kick No Good	1-29 8-33				
D	2	5:04	Hawk 4 Run	Kolton Lesebu Kick					
<i>65</i>	2	3:33	Esquibel 4 Run	Hollister Kick	6-4516-41				
D	2	3:14	Kolton 55 Pass to Leseberg Kurt Lesebe	g Pass Good	1-55 24-41				
D	2	1:51	Hawk 5 Run	Kick Fails	4-15 30-41				
66	2	:57	A QUYNN 30 RUN	Pass Good	2-44 30.48				
G5	3	7:06	A. Quynn 32 Run	Pass Fails	5-54 30-540				
GS	3	5:55	A QUYNN 24 RUN	Kick Good	2-45 30-62				
65	3	3:10	Hollister to Girard	Pass Fails	3-18 30-68				
65	64	9:45	Esquibel 19 Run	Kick Fails	5-39 30-74				
65	4	8:34	Frederick 54 REFURN	KICK Fails	30-81				
Time of G Officials Grea	B. g. R	J. K ael,	12:00 End of Game Idgell, Kevin Jones, Bruce Morrison.	Total Elapsed Time (includes overtime) Chris Edu	Narde,				
Temperati	ure <u>D</u>	6 Win	datMPH Weather	Clear an	a cora				

NCAA 12776-5/98

Copyright 1998 National Collegiate Athletic Association

#### NCAA<sub>®</sub> FINAL TEAM STATISTICS

	G-S
	Visitor
First Downs	15
Rushing	12
Passing	3
Penalty	0
Rushing Attempts	36
Yards Gained Rushing	434
Yards Lost Rushing	6
Net Yards Rushing	428
Net Yards Passing.	35
Passes Attempted	10
Passes Completed	3
Had Intercepted	0
Total Offensive Plays	46
Total Net Yards	463
Average Gain Per Play	10.1
Fumbles: Number—Lost	2-1
Penalties: Number—Yards	9-90
Number of Punts—Yards	/ - /.
Average Per Punt	15
Punt Returns: Number—Yards	0-0
Kickoff Returns: Number—Yards	4 - 9
Interception Returns: Number—Yards	3-10
*Fumble Returns: Number-Yards	1-6
**Time of Possession	
Third-Down Conversions (Include overtimes)	of
Fourth-Down Conversions (Include overtimes)	of
Sacks By: Number—Yards	

946-	
	Dubois
	Home
	8
	3
	if
	1
	75
	131
	37
]	92
	220
	12
	8
	3
	87
]	312
	3.6
_	2-1
	3-25
	2-6
	3
_	0-0
_	3-96
4	0-0
	1 - 0
-	
_	of
	of

IE

 $\bigcirc$ 96

104

NCAA 12276-5/98

Copyright 1998 National Collegiate Athletic Association

#### NCAA<sub>®</sub> FINAL INDIVIDUAL STATISTICS

Totals

• ----

3-104

4.94

	G-3	5			
Looperate 2 const	and the second	sitor			
Rushing	Att.		Lost N	et TD	Long
Esquibel Quynn Gizard Dne year	160	242 140 48 4	0 24 4 13 0 4 2 2	63	61 32 12 4
personante for Mathematica Researce en el transmissione en el transmissione en el transmissione en estado en es persona estado en el transmissione el Mathematica Persona en el transmissione en el transmissione en el transmis					
Totals	36	434	6 42	89	
Passing A	AttCompI	nt. Yar	rds TD	Long	Sacks
Esquibel " Holliser.	7 - 2 - 6	D 20 D 19		9 15	
Totals /	0-3-0	5 3	52	1	
Pass Receiving	ana yana na kana da sana kata kana kata kana kata kana kata kat	No.	Yards	TD	Long
Hollister Girard		2	78		15
			· · · · · · · · · · · · · · · · · · ·		
Totals		3	35	2	
Punting Hollistee		No.	Yards	Avg.	Long
Totals		1	15	16	15
Field Goals					
(After player's name Made, e.g., 46- (23)	list distance -35)	s of eac	h attempt	and cir	cle FGs
All Returns* No.	Punts Yds. LP	No. Y	ckoffs (ds. LP		ds. LP
Hollistera Freederick	• Apple and the ansatz of the	4.	94 33	2.5	02

keening and a second of the second	erender of the registration	化气动动机 计十分时间的 四		Transferred at fair	100 Mar 100 Mar 20	1
	ube	Dis				
		ome		d		
Rushing	Att.	Gain	Lost	Net	TD	Long
Hawk	13	71	0	71	2	11
Leseberg Ku	5	-	+	and had	10	10
Leseberg, ku	10	36	25	9	0	17
· · · · · · · · · · · · · · · · · · ·						1
		101	(27)	00	0	
Totals	15	131 M		<u>72</u>		Caska
Passing Att.	-CompI	nt. ra	rds 7	D L	ong Cal	Sacks
eseberra, Ko. 2	-2-0	3 6	24	1 4	55	
Hawk 5	-0-0	2	0	0	$\underline{\circ}$	
Totals 12	- 8-	522	01	21		1
Pass Receiving		No.	Yar	as n		Long
Leseberg, 1	KO.	3	8	6	Ĩ	59
Leseberg,	KU,	2	6	1	21	berren, bleve 
Autority					hand	
	900-900-999-90-900-900-90-90-90-90-90-90					
Net contraction attraction for the contract market of the contract of the cont	NU. 37591 2349142345145464470814			eserence sores		
Totals	]	8	22	0	1	
Punting		No.	Yar	ds	Avg.	Long
Leseberg, K	10.	2	6	2	3	19
Totals	)					
Field Goals		1	1			
	u da a cidad da congrand a da ara antesana					
(After player's name list Made, e.g., 46- (23) -3		s of eac	ch atter	npt ar	id circ	le FGs
A 14 mm	unts ds. LP		ckoffs Yds. L		nt. Pas	sses s. LP
Haute .	us. LP	140.		19	, iù	J. LF
		••• • • • • • • • • • • • • • • • • •				
·						

بن مربعه م \*Fumble Returns listed on Defensive Statistics Chart NCAA: 12776-5/98

-

Frederick .\_\_

Totals

Copyright 1997 National Collegiate Athletic Association

3-96

# NCAA® DEFENSIVE STATISTICS

Team Dubois

Tackles

San 55	iple: Jones, R.	LB	Solo 4	AT 3	Tot. 7	TFL Yds 1-6	*FR s. Yds 5 1-15	. Yds.	t Pass Def. 1	Pass Sack Yds. 1-5	ks t h e r
(No.	) (Player)	(Pos.)									
10	Walker	DB		IHT			1-0				
11	Leseben Finley 5 Claar Eulberg Baker	g CB	111	[]]]			1-0				
12	Finley	с <sub>В</sub> 4-В									
25	5 Claar	<sup>L</sup> B		1							
35	Eulberg	DB									
40	Baker	LB			Þ	1-2					FF
44	Hawk	LR	$\parallel \parallel$	U111					1.		
55	mounta	: DC									
72	Poppe	PE									
75	Jungck	PE									
80	Rose, Z	. <sup>L</sup> B	ИШ	ЦЛ							
81	Rose, K	· <sup>D</sup> B	8 1								
82	Poppe Jungck Rose, Z Rose, K Hagert Neal Carrice	- DB/DE	=								
83	Neal	PE									
87	Carrice	DE									
										-	
						-					
									-		
and and the film of the film of the state of											
-	Golo-Unassisted AT-A Tackles Ta	ackies	Tackles		Tackles For Loss-Yards	FR-Yds.— Fumble Recoveries— Yds. Ret.	Pass Int.— Pass - Interceptions Yds. Ret.	Pass Def.— Passes — Defensed	Pass Sacks— Pass Sacks—Yards	FF = Forced fur	unt eld goal

\*Record only fumbles (includes backward passes) returned for yardage.

Copyright 2001 National Collegiate Athletic Association

# NCAA® DEFENSIVE STATISTICS

Team\_\_\_\_G-S

Tackles

Samp 55	ble: Jones, R.	LB	Solo 4	AT 3	Tot. 7	TFL Yds 1-6	*FR- S. Yds. 1-15	Yds.	Pass Def. 1	Pass Sacks Yds. 1-5	O t h e r
(No.)		(Pos.)									
2	Quynn, Prewitt	C. PB									
7	Prewitt	. <sub>D</sub> B							~		
10	Holliste Frederic	r s		1				1-38/1-2	3	ų	
13	Frederic	KS	[]	1			1-0	1-54			TU
15	Quynn,	A. <sup>L</sup> B	<u>uriuriil</u>	111			1-0				FTF/P
17	Quynn, Malcolm Esquibe Foos, D mote	· LB									
21	Esquibe	el 4B	LH11	1		1-9	5		1		FF
24	FOOS, D	. DL								-	
26	mote	DL									
32	Deuel	5									
33	FOOS F.	DE	1	111	~	/-	1-0	-			
35	Oneyear	PLI		/							
45	Girard	LB		1			1-0		4		
18	Webb	DB									
53	Orr.	PE									
13	Deuel Foos, F. Oneyear Girard Webb Orr Sturdivo Cunningh Tidwell Osmera	int?									
15	Cunningh	am		1							
34	Tidwell	K		-							
79	Osmera	DL									
d: Sol	io—Unassisted AT—As Tackles Tai		-Total T Tackles	FL-Yds	-Tackles For Loss-Yards	Fumble	Pass Int.— Pass Interceptions—	Pass Def Passes 	Pass Sacks— Pass Sacks—Yards	Other FF = Forced fumbl BP = Blocked punt	

Copyright 2001 National Collegiate Athletic Association

Weather at game time is cloudy, temp in the 30s, wind is moderate GS won the toss; they have deferred to the second half; dubois will receive GS = Guernsey Sunrise D= Dubois and defend the north goal 1000 - GS kicking off; No. 23 kicking; back is No. 44; touchback 1-15 on D15 - pass by IC to 25 pass by No. 11 2-15 on D15 - handoff to 80 run 3-11 on D19 - time out for injury to 87 3-11 on D19 - handoff to 44 for a run 4-6 on D24 - punting is 11; kick is blocked by GS No. 33 0850 - GS ball 1-G -n D11 - pass IC by 23 2-G on D11 - 23 back to pass and then runs 3-G on D2 - pass by 23 is IC 4-G on D2 - time out 4-G on D2 - handoff to 23 for a TD at 0741; extra point pass good for on e pont 7-0 GS over D 0741 - GS kicking off to Dubois; kicking is23; deep is 44; touchback 1-15 on D15 - handoff to 1 and passes C to 40 1-15 on GS22 - handoff to 11 2-13 on GS20 - hand off to 11 who passes IC 3-13 on GS20 - handoff to 11 who runs 4-11 on GS18 - pass by 11 IC in the EZ - ball goes over 0606 - GS has the ball 1-15 on GS19 - high snap pass by 23 IC 2-15 on GS19 - time out 2-15 on GS19 - hand off to 23 for a long TD at 0547; extra pointpass C to 23 - 10 14-0 GS passed it 0547 - GS kicking off to Dubois; kicking is 23; back is 44; out of bounds kick 1-15 for Duboison D25 - handoff to 80 for no gian 2-15 on D25 - pitch to 44 3-8 on D32 - pass by 11 intercepted by 10 at the GS18 0444 - GS has the ball 1-15 on D31 - handoff to 23 2-9 on D25 - handoff to 15 3-6 on D22 - handoff to esquibel for a TD at 0323; extra point - pass by 10 is C penalty on GS holding; retry from the D22; again pas by 23 is no good 20-0 GS

0323 - GS kicking off; kicking is 23; back is 44; touchback 1-15 on D15 - handoff to 44 2-9 on D21 - hanoff to 44 and toss to 25 for a pass is C to 11 who runs for a long 20-8 GS TD at 0236; ex4ra point kick is good by 25 0236 - D kicking; kicking is 25; back is 10; return at the 2 and runs out of bounds 1-15 on GS - 26 - handoff to 15 for a long run 1-15 on D32 - handoff to 15 2-2 on D19 - handoff to 15 for a loss 3-4 on D21 - pitch to 23 who runs for a first down 1-G on D11 - pass by 10 is IC 2-G on D11 - pitch to 23 who runs 3-G on D9 -GS 20 Dubois 8 END OF THE FIRST QUARTER

1000- GS has the ball, still 3-G on D9 - pitch to 23 who passes IC 4-G on D9 - pitch to 23 passes to 10 for a TD at 0945; extra point tryl0 passes to 23 for one point 27-8 favor of GS 0945 - GS kicking off to Dubois; kicking is 84; back is 44; kick out of bounds 1-15 for D on D31 - handoff to 80 2-5 on GS 37 - 11 is sacked 3-7 on GS39 - pass by 11 to 80 is C 4-3 on GS35 - false start penalty on Dub ois 4-8 on D38 - 11 is sacked and the ball goes over to GS 0801 - GS has the ball 1-15 on D29 - pitch to 23 for a long TD at 0752; extra point try is drop kick is no good 33-8 GS ahead 0752 - GS kicking off to Dubois; kicking is 23; back is 44; at the D3 is hawk 1-15 on D33 - handoff to 44 2-10 on D38 - pass by 11 to 44 C 3-7 on D36 - 11 runs and is sacked; penalty on the play; 1-15 on GS21 - hanodoff to 44; penalty on the play; on Dubois holding 1-25 on GS31 - handoff to 11 who passes C to 40  $\,$ 2-1 on GS 7 - hanoff to 44 1-G on GS4 - pitch to 44 for a TD at 0504; extra point try isa kick for two points by 25 33-16 GS ahead 0504 - D kicking off to GS -; 25 kicking; 10 is back; taken at the 11 for a long return 1-15 on GS35 - pitch to 23 for a long run 2-1 on D31 - handoff to 15 1-15 on D23 - handoff to 23 2-13 on D21 - 10 passes IC to 15 3-13 on D21 - pitch to 23 who runs for a long run out of bounds 1-G on D4 - pitch to 23 for a TD at 0333; extra point try dr op kick is good by 10

41-16 GS ahead

0333 - 84 kicking for GS and 44 is back kick goes out of bounds 1-15 on D25 - pitch to back to 25/to 11 who fumbles in the EZ but recovers his own fuumble; extra point try is a place kick by 25 is good 41-24 GS

0314 - kicking is out of bounds by Dubois 1-15 on GS 15 for GS - pitch to 15 who fumbles; recoverd by Dubois recoverd by 10

0308 - D has the ball 1-15 on GS15 - handoff to 11 2-15 on GS15 - timeout for injury 2-15 on G\$15 - handoff to 44 3-12 on GS12 - handoff to 44 toss to 44 for a TD run at 0157; extra point try is a kick by 25 4-5 on GS5 -41-30 - GS still ahead is no good 0157 - Dubois kicking to GS; 25 kicking; back is 10 - 10 at the 3 yd. line 1-15 on GS36 - pitch to 23 2-1 on D30 - handoff to 15 wo runs for a TD at 0057; extra point try is a pass by10 48-30 GS leads C to 35 0057 - GS kicking to Dubois; kicking 1s23; back is 44 - 44 at the D3 runs way back 1-15 on G\$38 - run by 11 2-16 on GS39 - pitch to 44 who passes it's IC 3-16 on GS39 - handoff to 11 who passes IC 4-16 on GS39 - timeout 4-16 on GS39 - 11 pass C and laterals back for no gain END OF THE SECOND QUARTER GS 48 Dubois 30

	N	CA	$A_{\mathbb{R}}$ (	QUIC	CKIE	STATIS	STIC	CS		
Firs	t Quarter			Half		Third Q	uarter			Final
				(0	Sircle Oņe)					
						G-	-5		DUL	bois
						Visit	or			lome
	ore					48			3	0
	st Downs					9			E	5
	shes—Yarda					19-	265		20	_ 30
	sing Yardag					4	~		18	56
	ses—AttC					1-1			$\frac{2}{2}$	b - 1
	al Offensive I able Returns					20-	214		32 -	- 216
	t Returns—`						0			- 0
	off Returns-					2 -	0		2	
	ception Ret						27		2 -	- 69
	s (Number					D -	0		1 -	72
	bles-Lost					0-	0	1	1	- 0
	lties—Yards					5 -	60	e	2 -	- 15
Time	of Possess	ion .								
*Record	only fumbles (incl	udes back	ward pas	sses) returned	l for yardage.					
			INE	DIVIDU	AL LEAD	ERS				
	G-5					DUE	pois			
	Visite	or				Automatica e electrica e que para e constante para antica e estatemente en alterna e electrica e en alterna e e	Home		1	
Rushing	Att.	Net Yards	TD	Long	Rushing	a	Att.	Net Yards	TD	Long
Esquibe	L 13	194	5	61	Hau		9	45	2	
Quynn	6	72		30	Ros	e	3	10	0	10
-					Lege	beeg, ku	at 7	-14	0	2
					Lesek	erzg		-11	0	0
E E	CompInt.	Yards	TD	Long	Passing	AttCo	mpInt.	Yards	TD	Long
	.1.0	9_		9	Lesek	J.	5.1	131		59
to ILISTER 2	. 0. 0	0		$\bigcirc$	Leseber	many designed and and and and and and and and and an	.0	55	1	55
ass Receiving			TD		Pass Re	97C 1 1	70	0	100	

Punting

9

Long

Baker Leseberg, Ko Leseberg, Kurr Hawk

Punting

-00-

653

No,

0

Ó

Avg. -13

43 50

3

Long

0

No.

Avg.

#### THIRD QUARTER

4-11 on D20 - kick by 25 rolls dead

1000 - Dubois kicking off to GS; kicking is No. 25; back is 10; taken at the 13 1-15 on GS26 - handoff to 23 2-11 on GS30 - handoff to 15 3-1 on the 40 - pitch to 15; penalty is false start on GS 3-6 on GS35 - pitch to 15 for a loss 4-8 on GS33 - 23 kickinghe passes C to 10, instread 1-15 on D32 - pitch to 15 who runs for a TD at 0706; extra point try 1s10 pass is 54-30 - GS ahead IC 0706 - GS kicking is 84; back is 44; kick out of bounds 1-15 for Dubois on D25 - handoff to 80 2-12 on D28 - 11 keeps it and runs loose; he fumbles; recoverd by GS 0625 - FS has the ball 1-15 on GS35 - pitch back to 23 1-15 on D25 - hanndoff to 15 for a TD run at 0555; extra point try isdrop kick is 61-30 GS ahead good by 10 0555 - GS kicking off to Dubois; kicking is 75; back is 44; touchback 1-15 on D15 - handoff to 11 and he's sacked fora loss 2-22 on D8 - pitch to 44 3-19 on D10 - 11 pass IC 4-19 on D10 - timeout for injury 4-19 on D10 - 25 carries but the ball goes over 7 yds. gained 0440 - GS has the ball 1-15 on D18 - pitch to 45 2-7 on D10 - handoff to 45 3-2 on D5 - run by 45 for a TD run; flag on the play; holding on GS; play goes over 3-12 on D15 - 10 pass C to 45 for a TD at 0310; extra point try is 10 passes IC to 68-30 GS 75; penalty on the play; 0310 - GS kicking off to Dubois; kicking is75; back is 44; touchback 1-15 on D15 for Dubois - 11 runnning aroundpasss IC 2-15 on D15 - handoff to 44 who's upended 2-9 on D21 - penalty on Dubois 80 carries on third down 3-21 on D10 run by 44

0128 - GS has the ball 1-15 on D39 - handoff to 45 2-11 on D35 - handoffto 45 1-15 on D23 - pitch to 45 2-11 on D19 -

END OF THE THIRD QUARATER

68-30 GS leading

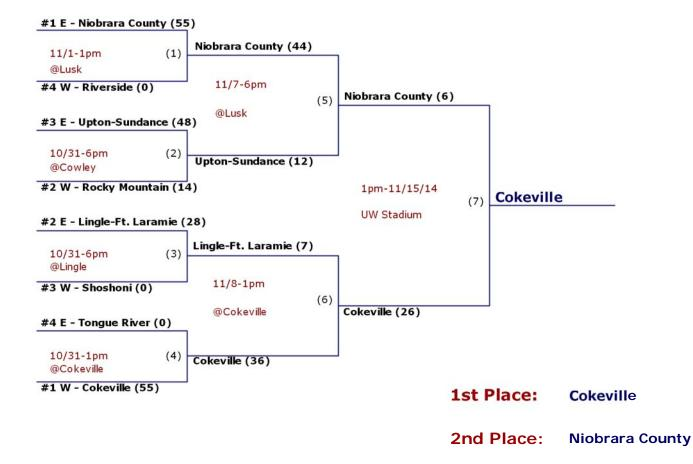
FOURTH QUARER

2-11 on D19 for GS - pitch to 23 pass is a lollypop IC 3-11 on D19 - pitch to 23 for a tD at 0945; extra point try is drop kick by 10 is 74-30 GS no9 good 0945 - GS kicking off to Dubois75 kicking 44 at the 3 1-15 on D30 - handoff to 11 pass IC 2-15 on D30 - pitch back to 44 he passes IC 3-15 on D30 - pitch back to 44 25 passes to 11 after receiving a lateral from 44 4-6 on D39 - pitch to 44 for a first down 1-15 on GS34 - 11 pass IC 2-15 on GS34 - pass by 11 intercepted by 13 for a return TD at 0834; dropo kick no good 80-30 GS running clock now 0834 - GS kicking off to Dubois; kicking is 75; back is 44; out of bounds 1-15 on D25 - pass from 11 to 25 is C 1-15 on GS30 - 11 pass IC 2-15 on GS30 - 11 pass IC 3-15 on G830 - pitch to 11; he fumbles and FS recovers; 15 yd. gain; recovred by 13 running click at 0615 - GS ball run by 45 2-8 on GS22 - handoff to 45 3-6 on GS24 - timeout 3-6 on GS24 - run by 15 4-7 on GS23 - kick by 10 out of bounds runnng clock t 0340 1-15 on GS39 for D - 11 runs around and passes inercepted at the GS5 by 10 1-15 for GS at the GS28 - handoff and a fumble recoved by GS; 45 runs 2-9 on GS34 - run by 35 3-5 on GS38 - handoff to 35 for a small loss 4-6 on GS 37 -Dubiois 30 FINAL SCORE Guernseyl-Sunrise 80



2014 State 1A - 11 Man Football Championship Bracket





## Scoring Summary (Final) The Automated ScoreBook Cokeville vs Niobrara County (Nov 15, 2014 at Laramie, Wyo.)

Cokeville (11-0) vs. Niobrara County (9-1) Date: Nov 15, 2014 • Site: Laramie, Wyo. • Stadium: War Memorial Stadium Attendance:

Score by Quarters	1	2	3	4	Total
Cokeville	6	0	13	7	26
Niobrara County	0	0	6	0	6

Qtr Time	Scoring Play	V-H
1st 03:28	CK - PETERSEN, Jace 15 yd run (PETERSEN, Jace rush failed), 16-77 8:32	6 - 0
3rd 09:59	NI - VANDEBOSSCHE, D. 7 yd run (HLADKY, Zane rush failed), 4-25 2:01	6 - 6
07:10	CK - TEICHERT, James 38 yd run (TEICHERT, James kick), 6-62 2:49	13 - 6
03:27	CK - TEICHERT, James 85 yd run (TOOMER, Ellis rush failed), 1-85 0:12	19 - 6
4th 09:58	CK - PETERSEN, Jace 1 yd run (TEICHERT, James kick), 7-25 3:47	26 - 6

Kickoff time: 1 p.m. • End of Game: 3:05 pm • Total elapsed time: 2:05 Officials: Referee: LeRoy Haskins; Umpire: Mike Shafer; Linesman: Jim Hounshell; Line judge: Bill McInerney; Back judge: Dennis Fanning; Temperature: 3F • Wind: N 12mph • Weather: Feels like -13F

## Participation Report (Final) The Automated ScoreBook Cokeville vs Niobrara County (Nov 15, 2014 at Laramie, Wyo.)

#### Cokeville

### Niobrara County

OG	##	OFFENSE	Pos	##	OFFENSE
00	68	LARSON, Sean	С	66	STEPHENS, Tucker
OG	60	DAYTON, Alex	RG	76	THOMPSON, Shawn
С	70	COOK, Nathan	RT	75	GRAHAM, Tristan
OT	65	TEICHERT, L.	LG	55	HLADKY, Zane
OT	67	KING, Trenton	LT	50	WADE, Monte
Е	80	LINFORD, Jackson	ΤE	12	VENABLE, Zach
Е	82	THOMPSON, K.	SE	20	KRAFT, Adam
В	22	TOOMER, Ellis	SLOT	21	THURSTON, Brady
В	20	PETERSEN, Macen	QB	14	LAMAR, Logan
В	24	TOOMER, Seth	FB	33	FITZWATEŘ, M.
QB	12	PETERSEN, Jace	ΤВ	43	VANDEBOSSCHE, D.
Pos	##	DEFENSE	Pos	##	DEFENSE
DL	68	LARSON, Sean	DE	12	VENABLE, Zach
DL	60	DAYTON, Alex	DE	42	MOLZHAN, Taylor
DE	80	LINFORD, Jackson	Т	55	HLADKY, Zane
	67	KING, Trenton	Т	76	THOMPSON, Shawn
DE	07			10	
DE OLB	22	TOOMER, Ellis	LB	66	STEPHENS, Tucker
		•			
OLB	22	TOOMER, Ellis	LB	66	STEPHENS, Tucker
OLB OLB	22 24	TOOMER, Ellis TOOMER, Seth	LB LB	66 21	STEPHENS,Tucker THURSTON, Brady
olb olb Mlb	22 24 20	TOOMER, Ellis TOOMER, Seth PETERSEN, Macen	LB LB LB	66 21 33	STEPHENS,Tucker THURSTON, Brady FITZWATER, M.
olb olb Mlb Mlb	22 24 20 12	TOOMER, Ellis TOOMER, Seth PETERSEN, Macen PETERSEN, Jace	LB LB LB LB	66 21 33 43	STEPHENS,Tucker THURSTON, Brady FITZWATER, M. VANDEBOSSCHE,D.
Pos DL DL	## 68 60 80	DEFENSE LARSON, Sean DAYTON, Alex LINFORD,Jackson	<b>Pos</b> DE DE T	## 12 42 55	DEFENSE VENABLE, Zach MOLZHAN, Taylor HLADKY, Zane

Cokeville: 25-TEICHERT, James.

Niobrara County: 40-COLE, Brawk.

# Team Statistics (Final) The Automated ScoreBook Cokeville vs Niobrara County (Nov 15, 2014 at Laramie, Wyo.)

	СК	NI
FIRST DOWNS	14	5
Rushing	12	4
Passing	1	1
Penalty	1	0
NET YARDS RUSHING	302	97
Rushing Attempts	56	22
Average Per Rush	5.4	4.4
Rushing Touchdowns	4	1
Yards Gained Rushing	326	100
Yards Lost Rushing	24	3
NET YARDS PASSING	15	20
Completions-Attempts-Int	1-3-1	3-12-3
Average Per Attempt	5.0	1.7
Average Per Completion	15.0	6.7
Passing Touchdowns	0	0
TOTAL OFFENSE YARDS	317	117
Total offense plays	59	34
Average Gain Per Play	5.4	3.4
Fumbles: Number-Lost	1-0	2-1
Penalties: Number-Yards	5-111	7-47
PUNTS-YARDS	3-79	3-122
Average Yards Per Punt	26.3	40.7
Net Yards Per Punt	25.7	34.0
Inside 20	23.7	1
50+ Yards	0	1
Touchbacks	0	1
Fair catch	0	0
KICKOFFS-YARDS	5-221	2-80
Average Yards Per Kickoff	44.2	40.0
Net Yards Per Kickoff	11.8	29.5
Touchbacks	0	29.3
Punt returns: Number-Yards-TD	0-0-0	1-2-0
Average Per Return	0.0	2.0
Kickoff returns: Number-Yds-TD	2-21-0	5-162-0
	10.5	32.4
Average Per Return Interceptions: Number-Yds-TD	3-30-0	1-0-0
	4 9 9 9	0-0-0
Fumble Returns: Number-Yds-TD Miscellaneous Yards	1-23-0 0	0-0-0
Possession Time	31:59	16:01
1st Quarter	9:28	2:32
2nd Quarter	7:46	4:14
3rd Quarter	4:46	7:14
4th Quarter	4.40 9:59	2:01
Third-Down Conversions	9.39 5 of 14	2.01 1 of 7
Fourth-Down Conversions	4 of 5	0 of 1
Red-Zone Scores-Chances		1-2
Touchdowns	2-3	
	2-3	1-2
Field goals	0-3	0-2
Sacks By: Number-Yards	0-0	1-1
PAT Kicks	2-2	0-0
Field Goals	0-0	0-0
Points off turnovers	13	0

## Individual Statistics (Final) The Automated ScoreBook Cokeville vs Niobrara County (Nov 15, 2014 at Laramie, Wyo.)

### Cokeville

## Niobrara County

Rushing TEICHERT, James PETERSEN, Jace PETERSEN, Macen TOOMER, Ellis TEAM Totals	No. Gain LossNetTDLgAvg15178017828511.92911221912153.1721219072.7415015073.8101-100-1.056326243024855.4	RushingNo. Gain LossNetTDLgAvgVANDEBOSSCHE,D.14810811225.8FITZWATER, M.512012042.4LAMAR, Logan3734071.3Totals221003971224.4
Passing	C-A-I Yds TD Long Sack	Passing C-A-I Yds TD Long Sack
PETERSEN, Jace	1-3-1 15 0 15 1	VENABLE, Zach 1-7-2 19 0 19 0
Totals	1-3-1 15 0 15 1	VANDEBOSSCHE,D. 2-4-1 1 0 2 0
		LAMAR, Logan 0-1-0 0 0 0 0
		Totals 3-12-3 20 0 19 0
Receiving TOOMER, Ellis Totals	No. Yards         TD         Long           1         15         0         15           1         15         0         15	ReceivingNo.YardsTDLongFITZWATER, M.2102THURSTON, Brady119019
		Totals 3 20 0 19
<b>Punting</b> TOOMER, Ellis Totals	No.         Yds         Avg         Long         In20         TB           3         79         26.3         28         0         0           3         79         26.3         28         0         0	PuntingNo.YdsAvgLongIn20TBKRAFT, Adam312240.75611Totals312240.75611
	Punt Kickoff Intercept	Punt Kickoff Intercept
Returns	Punt Kickoff Intercept No Yds Lg No Yds Lg No Yds Lg	Punt Kickoff Intercept Returns No Yds Lg No Yds Lg No Yds Lg
PETERSEN, Macen	No Yds         Lg         No Yds         Lg         No Yds         Lg           0         0         0         1         3         3         0         0         0	Returns         No Yds         Lg No Yds         Lg No Yds         Lg No Yds         Lg           VANDEBOSSCHE,D.         1         2         2         1         60         60         1         0
PETERSEN, Macen THOMPSON, K.	No         Yds         Lg         No         Yds         Lg         No         Yds         Lg           0         0         0         1         3         3         0         0         0           0         0         0         0         0         1         0         0         0	Returns         No Yds         Lg No Yds         Lg No Yds         Lg No Yds         Lg           VANDEBOSSCHE,D.         1         2         2         1         60         60         1         0         0           THURSTON, Brady         0         0         0         3         84         49         0         0
PETERSEN, Macen THOMPSON, K. JACKMAN, Jake	No         Yds         Lg         No         Yds         Lg         No         Yds         Lg           0         0         0         1         3         3         0         0         0           0         0         0         0         0         0         1         0         0           0         0         0         0         0         1         0         0           0         0         0         0         0         1         8         8	Returns         No Yds         Lg No Yds         Lg No Yds         Lg No Yds         Lg           VANDEBOSSCHE,D.         1         2         2         1         60         60         1         0         0           THURSTON, Brady         0         0         0         3         84         49         0         0         0           LAMAR, Logan         0         0         0         1         18         18         0         0
PETERSEN, Macen THOMPSON, K. JACKMAN, Jake TEICHERT, James	No         Yds         Lg         No         Yds         Lg         No         Yds         Lg           0         0         0         1         3         3         0         0         0           0         0         0         0         0         0         1         0         0           0         0         0         0         0         1         0         0           0         0         0         0         0         1         8         8           0         0         0         1         18         18         1         22         22	Returns         No Yds         Lg No Yds         Lg No Yds         Lg No Yds         Lg           VANDEBOSSCHE,D.         1         2         2         1         60         60         1         0         0           THURSTON, Brady         0         0         0         3         84         49         0         0
PETERSEN, Macen THOMPSON, K. JACKMAN, Jake	No         Yds         Lg         No         Yds         Lg         No         Yds         Lg           0         0         0         1         3         3         0         0         0           0         0         0         0         0         0         1         0         0           0         0         0         0         0         1         0         0           0         0         0         0         0         1         8         8	Returns         No         Yds         Lg         No         Yds         Lg         No         Yds         Lg           VANDEBOSSCHE,D.         1         2         2         1         60         60         1         0         0           THURSTON, Brady         0         0         0         3         84         49         0         0         0           LAMAR, Logan         0         0         0         1         18         18         0         0
PETERSEN, Macen THOMPSON, K. JACKMAN, Jake TEICHERT, James	No         Yds         Lg         No         Yds         Lg         No         Yds         Lg           0         0         0         1         3         3         0         0         0           0         0         0         0         0         0         1         0         0           0         0         0         0         0         1         0         0           0         0         0         0         0         1         8         8           0         0         0         1         18         18         1         22         22	Returns         No Yds         Lg No Yds         Lg No Yds         Lg No Yds         Lg           VANDEBOSSCHE,D.         1         2         2         1         60         60         1         0         0           THURSTON, Brady         0         0         0         3         84         49         0         0         0           LAMAR, Logan         0         0         0         1         18         18         0         0
PETERSEN, Macen THOMPSON, K. JACKMAN, Jake <u>TEICHERT, James</u> Totals <b>Field goals</b>	No         Yds         Lg         No         Yds         Lg           0         0         0         1         3         3         0         0         0           0         0         0         0         0         0         1         3         3         0         0         0           0         0         0         0         0         0         1         0         0           0         0         0         0         0         1         8         8           0         0         0         1         18         18         1         22         22           0         0         0         2         21         18         3         30         22           Qtr         Time         Dist         Result	Returns         No Yds         Lg No Yds         Lg No Yds         Lg No Yds         Lg           VANDEBOSSCHE,D.         1         2         2         1         60         60         1         0         0           THURSTON, Brady         0         0         0         3         84         49         0         0         0           LAMAR, Logan         0         0         1         18         18         0         0         0           Totals         1         2         2         5         162         60         1         0         0
PETERSEN, Macen THOMPSON, K. JACKMAN, Jake <u>TEICHERT, James</u> Totals	No         Yds         Lg         No         Yds         Lg           0         0         0         1         3         3         0         0         0           0         0         0         0         0         0         1         0         0           0         0         0         0         0         0         1         0         0           0         0         0         0         0         1         8         8           0         0         0         1         18         18         1         22         22           0         0         0         2         21         18         3         30         22           Qtr         Time         Dist         Result	Returns         No Yds         Lg No Yds         Lg No Yds         Lg No Yds         Lg           VANDEBOSSCHE,D.         1         2         2         1         60         60         1         0         0           THURSTON, Brady         0         0         0         3         84         49         0         0         0           LAMAR, Logan         0         0         1         18         18         0         0         0           Totals         1         2         2         5         162         60         1         0         0
PETERSEN, Macen THOMPSON, K. JACKMAN, Jake <u>TEICHERT, James</u> Totals <u>Field goals</u> <u>Kickoffs</u> TEICHERT, James All-purpose	No         Yds         Lg         No         Yds         Lg           0         0         0         1         3         3         0         0         0           0         0         0         0         0         0         1         0         0           0         0         0         0         0         0         1         0         0           0         0         0         0         0         0         1         8         8           0         0         0         1         18         18         1         22         22           0         0         0         2         21         18         3         30         22           Ot         0         2         21         18         3         30         22           Ot         0         2         21         18         8         0         0           Qtr         Time         Dist         Result         Result         0         0           Mo.         Yards         Avg         TB         OB         0         0         0           S         221	Returns         No Yds         Lg Nd Yds         Lg
PETERSEN, Macen THOMPSON, K. JACKMAN, Jake <u>TEICHERT, James</u> Totals Field goals <u>Kickoffs</u> TEICHERT, James <u>All-purpose</u> TEICHERT, James	No         Yds         Lg         No         Yds         Lg           0         0         0         1         3         3         0         0         0           0         0         0         0         0         0         1         3         3         0         0         0           0         0         0         0         0         0         1         0         0           0         0         0         0         0         0         1         8         8           0         0         0         1         18         18         1         22         22           0         0         0         2         21         18         3         30         22           Ot         0         2         21         18         3         30         22           Ot         0         2         21         18         8         0         22         21           Ot         0         0         2         21         18         0         0         0           Mo.         Yards         Avg         TB         OB         O	Returns         No Yds         Lg
PETERSEN, Macen THOMPSON, K. JACKMAN, Jake <u>TEICHERT, James</u> Totals Field goals <u>Kickoffs</u> TEICHERT, James <u>All-purpose</u> TEICHERT, James PETERSEN, Jace	No         Yds         Lg         No         Yds         Lg           0         0         0         1         3         3         0         0         0           0         0         0         0         0         0         1         3         3         0         0         0         0           0         0         0         0         0         0         1         8         8           0         0         0         1         18         18         1         22         22           0         0         0         2         21         18         3         30         22           Otr         Time         Dist         Result         Result         1	Returns         No Yds         Lg No Yds         No Yds         Lg No Yds
PETERSEN, Macen THOMPSON, K. JACKMAN, Jake <u>TEICHERT, James</u> Totals Field goals <u>Kickoffs</u> TEICHERT, James <u>All-purpose</u> TEICHERT, James	No         Yds         Lg         No         Yds         Lg           0         0         0         1         3         3         0         0         0           0         0         0         0         0         0         1         3         3         0         0         0           0         0         0         0         0         0         1         0         0           0         0         0         0         0         0         1         8         8           0         0         0         1         18         18         1         22         22           0         0         0         2         21         18         3         30         22           Ot         0         2         21         18         3         30         22           Ot         0         2         21         18         8         0         22         21           Ot         0         0         2         21         18         0         0         0           Mo.         Yards         Avg         TB         OB         O	Returns         No Yds         Lg

FUMBLES: Cokeville-PETERSEN, Jace 1-0. Niobrara County-LAMAR, Logan 1-0; VANDEBOSSCHE, D. 1-1.

### Defensive Statistics (Final) The Automated ScoreBook Cokeville vs Niobrara County (Nov 15, 2014 at Laramie, Wyo.)

# Cokeville	Solo	Ast	Total	Sacks-Yds	TFL-Yds	FF	FR-Yds	Int-Yds	BrUp	Blks	QBH
20 PETERSEN, Macen	5	3	8	-	-	-	-	-	-	-	-
12 PETERSEN, Jace	3	2	5	-	-	-	1-23	-	-	-	-
22 TOOMER, Ellis	1	4	5	-	1.0-1	-	-	-	-	-	-
67 KING, Trenton	2	1	3	-	-	-	-	-	-	-	-
82 THOMPSON, K.	2	1	3	-	-	-	-	1-0	-	-	-
5 JACKMAN, Cole	1	2	3	-	-	-	-	-	1	-	-
65 TEICHERT, L.	1	1	2	-	-	-	-	-	-	-	-
60 DAYTON, Alex	1	1	2	-	1.0-1	-	-	-	-	-	-
80 LINFORD, Jackson	1	1	2	-	-	-	-	-	-	-	-
25 TEICHERT, James	0	2	2	-	-	-	-	1-22	-	-	-
Τ ΤΕΑΜ	1	0	1	-	-	1	-	-	-	-	-
68 LARSON, Sean	0	1	1	-	-	-	-	-	-	-	-
84 JACKMAN, Jake	0	1	1	-	-	-	-	1-8	-	-	-
Totals	18	20	38	0.0-0	2.0-2	1	1-23	3-30	1	0	0
TOTAIS	10	20	30	0.0-0	2.0-2	1	1-23	3-30	1	0	0
Totals	10	20	30	0.0-0	2.0-2	I	1-23	3-30	I	0	0
# Niobrara County	Solo			Sacks-Yds	TFL-Yds		FR-Yds	Int-Yds	•	Blks	Ũ
# Niobrara County 33 FITZWATER, M.		<b>Ast</b> 9	Total 20		TFL-Yds				•	Ū	Ũ
# Niobrara County	Solo	<b>Ast</b> 9 7	<b>Total</b> 20 12		<b>TFL-Yds</b> - 2.0-2				•	Ū	Ũ
<ul> <li># Niobrara County</li> <li>33 FITZWATER, M.</li> <li>55 HLADKY, Zane</li> <li>43 VANDEBOSSCHE,D.</li> </ul>	<b>Solo</b> 11	<b>Ast</b> 9	Total 20		TFL-Yds				•	Ū	Ũ
<ul> <li># Niobrara County</li> <li>33 FITZWATER, M.</li> <li>55 HLADKY, Zane</li> <li>43 VANDEBOSSCHE, D.</li> <li>76 THOMPSON, Shawn</li> </ul>	<b>Solo</b> 11 5	<b>Ast</b> 9 7	<b>Total</b> 20 12		<b>TFL-Yds</b> - 2.0-2			Int-Yds - -	•	Ū	Ũ
<ul> <li># Niobrara County</li> <li>33 FITZWATER, M.</li> <li>55 HLADKY, Zane</li> <li>43 VANDEBOSSCHE,D.</li> <li>76 THOMPSON, Shawn</li> <li>66 STEPHENS,Tucker</li> </ul>	<b>Solo</b> 11 5 2	<b>Ast</b> 9 7 10 8 5	<b>Total</b> 20 12 12	Sacks-Yds - - -	<b>TFL-Yds</b> - 2.0-2 1.0-4			Int-Yds - -	•	Ū	Ũ
<ul> <li># Niobrara County</li> <li>33 FITZWATER, M.</li> <li>55 HLADKY, Zane</li> <li>43 VANDEBOSSCHE,D.</li> <li>76 THOMPSON, Shawn</li> <li>66 STEPHENS,Tucker</li> <li>21 THURSTON, Brady</li> </ul>	<b>Solo</b> 11 5 2 2	<b>Ast</b> 9 7 10 8	<b>Total</b> 20 12 12 10	Sacks-Yds - - -	<b>TFL-Yds</b> 2.0-2 1.0-4 1.5-2			Int-Yds - -	•	Ū	Ũ
<ul> <li># Niobrara County</li> <li>33 FITZWATER, M.</li> <li>55 HLADKY, Zane</li> <li>43 VANDEBOSSCHE,D.</li> <li>76 THOMPSON, Shawn</li> <li>66 STEPHENS,Tucker</li> </ul>	<b>Solo</b> 11 5 2 2 2 2	<b>Ast</b> 9 7 10 8 5	Total 20 12 12 10 7	Sacks-Yds - - 0.5-1 -	<b>TFL-Yds</b> 2.0-2 1.0-4 1.5-2 2.0-11			Int-Yds - -	•	Ū	Ũ
<ul> <li># Niobrara County</li> <li>33 FITZWATER, M.</li> <li>55 HLADKY, Zane</li> <li>43 VANDEBOSSCHE,D.</li> <li>76 THOMPSON, Shawn</li> <li>66 STEPHENS,Tucker</li> <li>21 THURSTON, Brady</li> </ul>	<b>Solo</b> 11 5 2 2 2 2 2 1	<b>Ast</b> 9 7 10 8 5 5	Total 20 12 12 10 7 6	Sacks-Yds - - 0.5-1 -	<b>TFL-Yds</b> 2.0-2 1.0-4 1.5-2 2.0-11			Int-Yds - -	•	Ū	Ũ
<ul> <li><i>#</i> Niobrara County</li> <li>33 FITZWATER, M.</li> <li>55 HLADKY, Zane</li> <li>43 VANDEBOSSCHE,D.</li> <li>76 THOMPSON, Shawn</li> <li>66 STEPHENS,Tucker</li> <li>21 THURSTON, Brady</li> <li>40 COLE, Brawk</li> </ul>	<b>Solo</b> 11 5 2 2 2 2 1 1 4	<b>Ast</b> 9 7 10 8 5 5 5 0	Total 20 12 12 10 7 6 4	Sacks-Yds - - 0.5-1 -	<b>TFL-Yds</b> 2.0-2 1.0-4 1.5-2 2.0-11			Int-Yds - -	•	Ū	Ũ
<ul> <li># Niobrara County</li> <li>33 FITZWATER, M.</li> <li>55 HLADKY, Zane</li> <li>43 VANDEBOSSCHE,D.</li> <li>76 THOMPSON, Shawn</li> <li>66 STEPHENS,Tucker</li> <li>21 THURSTON, Brady</li> <li>40 COLE, Brawk</li> <li>12 VENABLE, Zach</li> <li>11 ROBINSON, Jacob</li> <li>42 MOLZHAN, Taylor</li> </ul>	<b>Solo</b> 11 5 2 2 2 2 1 1 4 1	Ast 9 77 10 8 5 5 0 0 2	Total 20 12 12 10 7 6 4 3	Sacks-Yds - - 0.5-1 -	<b>TFL-Yds</b> 2.0-2 1.0-4 1.5-2 2.0-11			Int-Yds - -	•	Ū	Ũ
<ul> <li><i>#</i> Niobrara County</li> <li>33 FITZWATER, M.</li> <li>55 HLADKY, Zane</li> <li>43 VANDEBOSSCHE,D.</li> <li>76 THOMPSON, Shawn</li> <li>66 STEPHENS,Tucker</li> <li>21 THURSTON, Brady</li> <li>40 COLE, Brawk</li> <li>12 VENABLE, Zach</li> <li>11 ROBINSON, Jacob</li> <li>42 MOLZHAN, Taylor</li> <li>14 LAMAR, Logan</li> </ul>	<b>Solo</b> 11 5 2 2 2 1 4 4 1 1	Ast 9 7 10 8 5 5 0 2 1 1 1 2	Total 20 12 12 10 7 6 4 3 2	Sacks-Yds - - 0.5-1 -	TFL-Yds - 2.0-2 1.0-4 1.5-2 2.0-11 0.5-0 - - -			Int-Yds - -	•	Ū	Ũ
<ul> <li># Niobrara County</li> <li>33 FITZWATER, M.</li> <li>55 HLADKY, Zane</li> <li>43 VANDEBOSSCHE,D.</li> <li>76 THOMPSON, Shawn</li> <li>66 STEPHENS,Tucker</li> <li>21 THURSTON, Brady</li> <li>40 COLE, Brawk</li> <li>12 VENABLE, Zach</li> <li>11 ROBINSON, Jacob</li> <li>42 MOLZHAN, Taylor</li> </ul>	<b>Solo</b> 11 5 2 2 2 1 4 1 1 1 1	Ast 9 7 10 8 5 5 0 2 1 1 1	Total 20 12 10 70 6 4 3 2 2 2	Sacks-Yds - - 0.5-1 -	TFL-Yds - 2.0-2 1.0-4 1.5-2 2.0-11 0.5-0 - - -			Int-Yds - -	•	Ū	Ũ

50 WADE, Monte 0 1 1 -1-0 0 Totals 32 50 82 1.0-1 8.0-23 0 0-0 0

# Drive Chart (By Team) (Final) The Automated ScoreBook Cokeville vs Niobrara County (Nov 15, 2014 at Laramie, Wyo.)

			Drive S	tarted		Driv	e Ended	Consumed		
Team	Qtr	Spot	Time	Obtained	Spot	Time	How lost	PI - Yds	TOP	
СК	1st	C23	12:00	Kickoff	N00	03:28	*TOUCHDOWN	16 - 77	8:32.	
СК		C37	00:56	Punt	N33	07:47	Downs	10 - 30	5:09	
СК	2nd	C04	06:01	Punt	C07	04:03	Punt	3 - 3	1:58	
СК		C20	01:35	Punt	C24	00:00	Punt	3 - 4	1:35	
СК	3rd	C38	09:59	Kickoff	NOO	07:10	*TOUCHDOWN	6 - 62	2:49	
СК		C15	03:39	Interception	NOO	03:27	*TOUCHDOWN	1 - 85	0:12	
СК		N25	01:45	Interception	NOO	09:58	*TOUCHDOWN	7 - 25	3:47.	
СК	4th	C32	08:44	Fumble	N45	08:37	Interception	1 - 23	0:07	
СК		C38	08:14	Interception	C39	04:37	Punt	5 - 1	3:37	
СК		N33	04:13	Downs	N06	00:00	End of half	7 - 27	4:13.	

	1st	2nd	3rd	4th	1st	2nd	
Cokeville	Qtr	Qtr	Qtr	Qtr	Half	Half	Total
Time of possession	09:28	07:46	04:46	09:59	17:14	14:45	31:59
3rd down conversions	2-4	2-5	1-1	0-4	4-9	1-5	5-14
Average field position	C30	C12	C42	C45	C21	C44	C34
4th down conversions	2-2	0-1	0-0	2-2	2-3	2-2	4-5

	Drive Started						e Ended	Consumed		
Team	Qtr	Spot	Time	Obtained	Spot	Time	How lost	PI - Yds	TOP	
NI	1st	N25	03:28	Kickoff	N35	00:56	Punt	5 - 10	2:32	
NI	2nd	N33	07:47	Downs	N40	06:01	Punt	3 - 7	1:46	
NI		C35	04:03	Punt	C38	01:35	Punt	3 - (3)	2:28	
NI		C45	00:00	Punt	C45	00:00	End of half	0 - 0	0:00	
NI	3rd	C25	12:00	Kickoff	C00	09:59	*TOUCHDOWN	4 - 25	2:01 .	
NI		N30	07:10	Kickoff	C17	03:39	Interception	7 - 53	3:31.	
NI		N35	03:27	Kickoff	N37	01:45	Interception	3 - 2	1:42	
NI	4th	C39	09:58	Kickoff	C32	08:44	Fumble	3 - 7	1:14	
NI		N30	08:37	Interception	N31	08:14	Interception	2 - 1	0:23	
NI		N33	04:37	Punt	N33	04:13	Downs	4 - 0	0:24	

	1st	2nd	3rd	4th	1st	2nd	
Niobrara County	Qtr	Qtr	Qtr	Qtr	Half	Half	Total
Time of possession	02:32	04:14	07:14	02:01	06:46	09:15	16:01
3rd down conversions	0-1	0-2	1-2	0-2	0-3	1-4	1-7
Average field position	N25	N49	N46	N41	N41	N44	N43
4th down conversions	0-0	0-0	0-0	0-1	0-0	0-1	0-1

# Drive Chart (By Quarter) (Final) The Automated ScoreBook Cokeville vs Niobrara County (Nov 15, 2014 at Laramie, Wyo.)

			Drive S	tarted		Driv	e Ended	Consum	ned
Team	Qtr	Spot	Time	Obtained	Spot	Time	How lost	PI - Yds	TOP
СК	1st	C23	12:00	Kickoff	N00	03:28	*TOUCHDOWN	16 - 77	8:32.
NI		N25	03:28	Kickoff	N35	00:56	Punt	5 - 10	2:32
СК		C37	00:56	Punt	N33	07:47	Downs	10 - 30	5:09
NI	2nd	N33	07:47	Downs	N40	06:01	Punt	3 - 7	1:46
СК		C04	06:01	Punt	C07	04:03	Punt	3 - 3	1:58
NI		C35	04:03	Punt	C38	01:35	Punt	3 - (3)	2:28
СК		C20	01:35	Punt	C24	00:00	Punt	3 - 4	1:35
NI		C45	00:00	Punt	C45	00:00	End of half	0 - 0	0:00
NI	3rd	C25	12:00	Kickoff	C00	09:59	*TOUCHDOWN	4 - 25	2:01 .
СК		C38	09:59	Kickoff	NOO	07:10	*TOUCHDOWN	6 - 62	2:49
NI		N30	07:10	Kickoff	C17	03:39	Interception	7 - 53	3:31.
СК		C15	03:39	Interception	NOO	03:27	*TOUCHDOWN	1 - 85	0:12
NI		N35	03:27	Kickoff	N37	01:45	Interception	3 - 2	1:42
СК		N25	01:45	Interception	NOO	09:58	*TOUCHDOWN	7 - 25	3:47.
NI	4th	C39	09:58	Kickoff	C32	08:44	Fumble	3 - 7	1:14
СК		C32	08:44	Fumble	N45	08:37	Interception	1 - 23	0:07
NI		N30	08:37	Interception	N31	08:14	Interception	2 - 1	0:23
СК		C38	08:14	Interception	C39	04:37	Punt	5 - 1	3:37
NI		N33	04:37	Punt	N33	04:13	Downs	4 - 0	0:24
СК		N33	04:13	Downs	N06	00:00	End of half	7 - 27	4:13.

## Play-by-Play Summary (1st quarter) Cokeville vs Niobrara County (Nov 15, 2014 at Laramie, Wyo.)

1-10	CK 40	NI ball on NI40.	
		VANDEBOSSCHE, D. kickoff 40 yards to the CK20, PETERSEN, Macen return 3 yards to the CK23.	
1-10	CK 23	PETERSEN, Jace rush for 2 yards to the CK25 (FITZWATER, M.).	
2-8	CK 25	PETERSEN, Jace rush for 7 yards to the CK32 (KRAFT, Adam).	
3-1	CK 32	PETERSEN, Jace rush for 3 yards to the CK35, 1ST DOWN CK (VANDEBOSSCHE,D.; HLADKY, Zane).	R1
1-10	CK 35	TEICHERT, James rush for 3 yards to the CK38 (FITZWATER, M.).	
2-7	CK 38	PETERSEN, Jace rush for loss of 1 yard to the CK37 (HLADKY, Zane).	
3-8	CK 37	PETERSEN, Jace rush for 12 yards to the CK49, 1ST DOWN CK (VANDEBOSSCHE, D.).	R2
1-10	CK 49	PENALTY CK false start 5 yards to the CK44.	
1-15 (	CK 44	PETERSEN, Jace rush for no gain to the CK44 (FITZWATER, M.).	
2-15	CK 44	PETERSEN, Macen rush for 7 yards to the NI49 (ROBINSON, Jacob).	
3-8	NI 49	PETERSEN, Jace rush for 7 yards to the NI42 (THURSTON, Brady; VANDEBOSSCHE,D.).	
4-1	NI 42	PETERSEN, Jace rush for 5 yards to the NI37, 1ST DOWN CK (VANDEBOSSCHE,D.; HLADKY, Zane).	R3
1-10	NI 37	TOOMER, Ellis rush for 7 yards to the NI30 (VANDEBOSSCHE,D.;LAMAR, Logan).	
2-3	NI 30	TEICHERT, James rush for 7 yards to the NI23, 1ST DOWN CK (VENABLE, Zach; FITZWATER, M.).	R4
1-10	NI 23	PETERSEN, Jace rush for 4 yards to the NI19 (HLADKY, Zane; STEPHENS, Tucker), PENALTY CK	
		holding 8 yards to the NI31, NO PLAY.	
1-18	NI 31	PETERSEN, Jace pass incomplete to TEICHERT, James.	
2-18	NI 31	PETERSEN, Jace rush for 13 yards to the NI18 (VENABLE, Zach).	
3-5	NI 18	PETERSEN, Jace rush for 3 yards to the NI15 (FITZWATER, M.).	
4-2	NI 15	PETERSEN, Jace rush for 15 yards to the NIO, 1ST DOWN CK, TOUCHDOWN, clock 03:28.	R5
1-G	NI 02	PENALTY NI encroachment 1 yards to the NI1.	
1-G	NI 01	PETERSEN, Jace rush attempt failed.	
		Cokeville 6, Niobrara County 0	

#### 16 plays, 77 vards, 8:32

	10 plays, 77 yalus, 0.32
Т	EICHERT, James kickoff 53 yards to the NI7, LAMAR, Logan return 18 yards to the NI25
(	PETERSEN, Macen).
NIOBRARA COUNTY (	drive start at 03:28.
1-10 NI 25	FITZWATER, M. rush for 2 yards to the NI27 (TOOMER, Ellis; PETERSEN, Macen).
2-8 NI 27	VANDEBOSSCHE, D. rush for 15 yards to the NI42, 1ST DOWN NI (THOMPSON, K.).
1-10 NI 42	PENALTY NI false start 5 yards to the NI37.
1-15 NI 37	VANDEBOSSCHE, D. rush for 5 yards to the NI42 (PETERSEN, Jace).
0 10 NU 40	LAMAD Logon page incomplete to THUDSTON, Brody

R1

2-10 NI 42 LAMAR, Logan pass incomplete to THURSTON, Brady.

LAMAR, Logan rush for loss of 2 yards to the NI40, fumble by LAMAR, Logan recovered by NI 3-10 NI 42 LAMAR, Logan at NI40.

- 4-12 NI 40 PENALTY NI illegal participation 5 yards to the NI35.
- 4-17 NI 35 KRAFT, Adam punt 28 yards to the CK37, downed.

5 plays, 10 yards, 2:32

#### COKEVILLE drive start at 00:56.

1-10 CK 37	PETERSEN, Macen rush for 5 yards to the CK42 (THURSTON, Brady; VANDEBOSSCHE, D.).
2-5 CK 42	TEICHERT, James rush for 3 yards to the CK45 (FITZWATER, M.; VANDEBOSSCHE, D.).

5	CK 42	TEICHERT,	James rush for 3	ards to the CK45 (	FITZWATER,	M.; VANDEBOSSCHE, D.).
---	-------	-----------	------------------	--------------------	------------	------------------------

END OF 1st QUARTER: Cokeville 6, Niobrara County 0

Time					1st Downs Cor			rsions			
Quarter Summary	Score	Poss	R	Р	Х	Т	3rd	4th	Rushing	Passing	Penalties
Cokeville	6	09:28	5	0	0	5	2-4	2-2	17-98	0-1-0-0	2-13
Niobrara County	0	02:32	1	0	0	1	0-1	0-0	4-20	0-1-0-0	3-11

# Quickie Statistics (1st quarter) Cokeville vs Niobrara County (Nov 15, 2014 at Laramie, Wyo.)

	СК	NI
Score	6	0
FIRST DOWNS	5	1
RUSHES-YARDS (NET)	17-98	4-20
PASSING YDS (NET)	0	0
Passes Att-Comp-Int	1-0-0	1-0-0
TOTAL OFFENSE PLAYS-YARDS	18-98	5-20
Fumble Returns-Yards	0-0	0-0
Punt Returns-Yards	0-0	0-0
Kickoff Returns-Yards	1-3	1-18
Interception Returns-Yards	0-0	0-0
Punts (Number-Avg)	0-0.0	1-28.0
Fumbles-Lost	0-0	1-0
Penalties-Yards	2-13	3-11
Possession Time	09:28	02:32
Third-Down Conversions	2 of 4	0 of 1
Fourth-Down Conversions	2 of 2	0 of 0

**Niobrara County** 

#### Cokeville

Rushing	No. Gain				Rushing		ain Los			_g A∖	
PETERSEN, Jace	11 67		6 1	15 6.0	VANDEBOSSCHE,D.	2		0 20		15 10	
TEICHERT, James	3 13		3 0	7 4.3	FITZWATER, M.	1		0 2	0	2 2	
PETERSEN, Macen	2 12		2 0	7 6.0	LAMAR, Logan	1	0 2	2 -2	0	0 -2	.0
TOOMER, Ellis	1 7	0	7 0	7 7.0							
Passing	C-A-I	Yds	TD Lo	ng Sack	Passing	C-A		/ds TD	) Long	g Sad	<u>ck</u>
PETERSEN, Jace	0-1-0	0	0	0 0	LAMAR, Logan	0-1-	-0	0 0	) (	0	0
Receiving	No. Yar	ds TD	Long	l	Receiving	No.	Yards	TD	Long		
Punting	No. Yds	s Avg	Long	In20 TB	Punting	No.		lvg Lo		120	ТB
					KRAFT, Adam	1	28 2	8.0	28	0	0
Punt Returns	No. Yar	ds TD	Long	L	Punt Returns	No.	Yards	TD L	ong		
Kick Returns	No. Yar	ds TD	Long Long	-	Kick Returns		Yards		<u>_ong</u>		
	No. Yar			_							
Kick Returns	No. Yar	<b>ds TD</b> 3 0	Long	_	Kick Returns	<b>No</b> . ` 1	Yards	<b>TD L</b> 0	<u>_ong</u> 18	<u>TFL</u>	
Kick Returns PETERSEN, Macen	No. Yar 1 UA-A To	<b>ds TD</b> 3 0	Long 3	- _	Kick Returns LAMAR, Logan	<b>No</b> . ` 1	<b>Yards</b> 18	<b>TD L</b> 0	<u>-ong</u> 18	<u>TFL</u> 0.0	
Kick Returns PETERSEN, Macen Tackles	No. Yar 1 UA-A To	ds TD 3 0 otal Sa	Long 3 cks	- 	<u>Kick Returns</u> LAMAR, Logan Tackles	<u>No.</u> 1 UA-A	Yards 18 Total	TD L 0 Sack	<u>-ong</u> 18 3		
Kick Returns PETERSEN, Macen Tackles PETERSEN, Macen	No. Yar 1 UA-A To 1-1	ds TD 3 0 otal Sa	<b>Long</b> 3 <b>cks</b> 0.0	- 	Kick Returns LAMAR, Logan Tackles VANDEBOSSCHE,	<b>No.</b> 1 1 <b>UA-A</b> 1-6	Yards 18 Total 7	<b>TD L</b> 0 <b>Sack</b> 0.	<u>-ong</u> 18 3 0 0	0.0	
Kick Returns PETERSEN, Macen Tackles PETERSEN, Macen THOMPSON, K.	<b>No. Yar</b> 1 <b>UA-A To</b> 1-1 1-0	ds TD 3 0 otal Sa	Long 3 cks 0.0 0.0	- 	Kick Returns LAMAR, Logan Tackles VANDEBOSSCHE, FITZWATER, M.	No. 1 UA-A 1-6 4-2	Yards 18 Total 7 6	<b>TD L</b> 0 <b>Sack</b> 0. 0.	<u>_ong</u> 18 3 <u>s</u> 0 0 0	0.0 0.0	
Kick Returns PETERSEN, Macen Tackles PETERSEN, Macen THOMPSON, K. PETERSEN, Jace TOOMER, Ellis	<b>No. Yar</b> 1 <b>UA-A To</b> 1-1 1-0 1-0	ds TD 3 0 2 1 1 1 1	Long 3 cks 0.0 0.0 0.0 0.0	<b>TFL</b> 0.0 0.0 0.0 0.0	Kick Returns LAMAR, Logan Tackles VANDEBOSSCHE, FITZWATER, M. HLADKY, Zane	No. 1 1 UA-A 1-6 4-2 1-2	<u>Yards</u> 18 <b>Total</b> 7 6 3	TD         L           0         0           Sack         0.           0.         0.           0.         0.	<u>_ong</u> 18 3 <u>s</u> 0 0 0	0.0 0.0 1.0	

# Play-by-Play Summary (2nd quarter) Cokeville vs Niobrara County (Nov 15, 2014 at Laramie, Wyo.)

3-2 CK 45	Start of 2nd quarter, clock 12:00.	
3-2 CK 45	PETERSEN, Jace rush for 5 yards to the 50 yardline, 1ST DOWN CK (VANDEBOSSCHE,D.).	R6
1-10 CK 50	PETERSEN, Macen rush for loss of 1 yard to the CK49 (STEPHENS, Tucker; VANDEBOSSCHE, D.).	
2-11 CK 49	PETERSEN, Jace rush for 8 yards to the NI43 (HLADKY, Zane; FITZWATER, M.).	
3-3 NI 43	Timeout Cokeville, clock 10:26.	
3-3 NI 43	PETERSEN, Jace rush for 4 yards to the NI39, 1ST DOWN CK (VENABLE, Zach; LAMAR, Logan).	R7
1-10 NI 39	PETERSEN, Macen rush for 3 yards to the NI36 (FITZWATER, M.).	
2-7 NI 36	PETERSEN, Jace rush for 2 yards to the NI34 (HLADKY, Zane; STEPHENS, Tucker).	
3-5 NI 34	PETERSEN, Jace rush for 2 yards to the NI32 (THOMPSON, Shawn; THURSTON, Brady).	
4-3 NI 32	PETERSEN, Jace rush for loss of 1 yard to the NI33 (THOMPSON, Shawn).	
	10 plays, 30 yards, 5:09	
NIOBRARA COUNT	Y drive start at 07:47.	
1-10 NI 33	LAMAR, Logan rush for 7 yards to the NI40 (PETERSEN, Jace).	
2-3 NI 40	VANDEBOSSCHE, D. rush for 1 yard to the NI41 (PETERSEN, Macen).	
3-2 NI 41	LAMAR, Logan rush for loss of 1 yard to the NI40 (DAYTON, Alex).	
4-3 NI 40	KRAFT, Adam punt 56 yards to the CK4, downed.	
	3 plays, 7 yards, 1:46	
COKEVILLE drive s	start at 06:01.	
1-10 CK 04	PETERSEN, Jace rush for 2 yards to the CK6 (FITZWATER, M.).	
2-8 CK 06	TEICHERT, James rush for 5 yards to the CK11 (MOLZHAN, Taylor; ROBINSON, Jacob).	
3-3 CK 11	Timeout Cokeville, clock 04:48.	
3-3 CK 11	PETERSEN, Jace rush for loss of 1 yard to the CK10, fumble by PETERSEN, Jace recovered by	
	CK PETERSEN, Jace at CK7 (MOLZHAN, Taylor).	
4-7 CK 07	TOOMER, Ellis punt 28 yards to the CK35, downed.	
	3 plays, 3 yards, 1:58	
NIOBRARA COUNT	Y drive start at 04:03.	
1-10 CK 35	PENALTY NI false start 5 yards to the CK40.	
1-15 CK 40	VANDEBOSSCHE, D. pass complete to FITZWATER, M. for 2 yards to the CK38 (TOOMER,	
	Ellis; PETERSEN, Jace).	
2-13 CK 38	VANDEBOSSCHE, D. rush for 1 yard to the CK37 (JACKMAN, Cole).	
3-12 CK 37	VANDEBOSSCHE, D. pass complete to FITZWATER, M. for loss of 1 yard to the CK38 (TOOMER,	
	Ellis).	
4-13 CK 38	KRAFT, Adam punt 38 yards to the CKO, touchback.	
	3 plays, minus 3 yards, 2:28	
COKEVILLE drive s	start at 01:35.	
1-10 CK 20	TEICHERT, James rush for 2 yards to the CK22 (STEPHENS,Tucker;THOMPSON, Shawn).	
2-8 CK 22	PETERSEN, Macen rush for 3 yards to the CK25 (VANDEBOSSCHE,D.; HLADKY, Zane).	
3-5 CK 25	TEAM rush for loss of 1 yard to the CK24.	
4-6 CK 24	Timeout Niobrara County, clock 00:07.	

- TOOMER, Ellis punt 23 yards to the CK47, VANDEBOSSCHE,D. return 2 yards to the CK45. *3 plays, 4 yards, 1:35* 4-6 CK 24

#### NIOBRARA COUNTY drive start at 00:00.

End of half, clock 00:00.

END OF 2nd QUARTER: Cokeville 6, Niobrara County 0											
		Time		1st D	owns	5	Conve	rsions			
Quarter Summary	Score	Poss	R	Р	Х	Т	3rd	4th	Rushing	Passing	Penalties
Cokeville	0	07:46	2	0	0	2	2-5	0-1	14-29	0-0-0-0	0-0
Niobrara County	0	04:14	0	0	0	0	0-2	0-0	4-8	2-2-0-1	1-5

# Quickie Statistics (Halftime) Cokeville vs Niobrara County (Nov 15, 2014 at Laramie, Wyo.)

	СК	NI
Score	6	0
FIRST DOWNS	7	1
RUSHES-YARDS (NET)	31-127	8-28
PASSING YDS (NET)	0	1
Passes Att-Comp-Int	1-0-0	3-2-0
TOTAL OFFENSE PLAYS-YARDS	32-127	11-29
Fumble Returns-Yards	0-0	0-0
Punt Returns-Yards	0-0	1-2
Kickoff Returns-Yards	1-3	1-18
Interception Returns-Yards	0-0	0-0
Punts (Number-Avg)	2-25.5	3-40.7
Fumbles-Lost	1-0	1-0
Penalties-Yards	2-13	4-16
Possession Time	17:14	06:46
Third-Down Conversions	4 of 9	0 of 3
Fourth-Down Conversions	2 of 3	0 of 0

Niobrara County

#### Cokeville

		······································
Rushing	No. Gain Loss Net TD Lg Avg	Rushing No. Gain Loss Net TD Lg Avg
PETERSEN, Jace	19 90 6 84 1 15 4.4	VANDEBOSSCHE,D. 4 22 0 22 0 15 5.5
TEICHERT, James	5 20 0 20 0 7 4.0	LAMAR, Logan 3 7 3 4 0 7 1.3
PETERSEN, Macen		FITZWATER, M. 1 2 0 2 0 2 2.0
TOOMER, Ellis	1 7 0 7 0 7 7.0	
Passing	C-A-I Yds TD Long Sack	Passing C-A-I Yds TD Long Sack
PETERSEN, Jace	0-1-0 0 0 0 0	VANDEBOSSCHE,D. 2-2-0 1 0 2 0
		LAMAR, Logan 0-1-0 0 0 0 0
Receiving	No. Yards TD Long	Receiving No. Yards TD Long
Receiving	No. Tarus TD Long	FITZWATER, M. 2 1 0 2
Punting	No. Yds Avg Long In20 TB	Punting No. Yds Avg Long In20 Tl
TOOMER, Ellis	2 51 25.5 28 0 0	
Punt Returns	No. Yards TD Long	Punt Returns No. Yards TD Long
		VANDEBOSSCHE, 1 2 0 2
Kick Returns	No Varda TD Lang	Kick Returns No. Yards TD Long
PETERSEN, Macen	No. Yards TD Long	
PETERSEN, Macen	1 3 0 3	LAMAR, Logan 1 18 0 18
Tackles	UA-A Total Sacks TFL	Tackles UA-A Total Sacks TFL
PETERSEN, Macen		VANDEBOSSCHE, 2-8 10 0.0 0.5
PETERSEN, Jace	2-1 3 0.0 0.0	FITZWATER, M. 6-3 9 0.0 0.0
TOOMER, Ellis	1-2 3 0.0 1.0	HLADKY, Zane 1-5 6 0.0 1.0
DAYTON, Alex	1-0 1 0.0 1.0	VENABLE, Zach 1-2 3 0.0 0.0
	Scoring Play	V-H
1st 03:28	CK - PETERSEN, Jace 15 yd run (PETE	RSEN, Jace rush failed), 16-77 8:32 6 - 0

# Play-by-Play Summary (3rd quarter) Cokeville vs Niobrara County (Nov 15, 2014 at Laramie, Wyo.)

Start of 3rd quarter, clock 12:00, CK ball on CK40. TEICHERT, James kickoff 45 yards to the NI15, VANDEBOSSCHE,D. return 60 yards to the CK25

	TEICHERT, Jar		45	yards	to th	ne NI	15, VA	NDEBOS	SCHE,D. retu	urn 60 yards to	o the CK25	
	(PETERSEN, Ja											
NIOBRARA COUNT												
1-10 CK 25									RT, L.; PETERS			
2-10 CK 25										TOOMER, Ellis	JACKMAN, Jake).	R2
1-10 CK 11		VANDEBOSSCHE, D. rush for 4 yards to the CK7 (KING, Trenton).									D.	
2-6 CK 07		VANDEBOSSCHE, D. rush for 7 yards to the CK0, 1ST DOWN NI, TOUCHDOWN, clock 09:59. HLADKY, Zane rush attempt failed.									ock 09:59.	R3
1-G CK 02	HLADKY, A	Zane rush a						•••	ē.			
			NI					<u>keville</u>	6			
			kick				5 yards		CHEDT Jamo	c roturn 10 vo	ds to the CK38	
	(WADE, M		KICK	011 40	yarc	15 10	the CK	20, TER	JERT, James	s return to yai	us to the CK36	
COKEVILLE drive st		onte).										
1-10 CK 38	TOOMER, Ellis	rush for 1	var	d to th	he CK	30 (	THURS	TON Br	adv: FIT7WAT	FR M)		
2-9 CK 39	PETERSEN, Jac											R8
1-10 CK 50	TEICHERT, Jar											no
2-8 NI 48	PETERSEN, Jac											
3-8 NI 48	PETERSEN, Jac			0			•		,	erference 15 v	vards to	X9
	the NI33, 1ST					0			· · · · · pubb · · ·			
1-10 NI 33	PETERSEN, Jac					s to t	he NI3	8 (STEP	HENS, Tucker	).		
2-15 NI 38	TEICHERT, Jar										7:10.	R10
1-G NI 02	TEICHERT, Jar						-, -		-,			
	,					Nio	brara	County	6			
				6	6 play	/s, 62	2 yards	, 2:49				
	TEICHERT, Jar		47	yards	to th	ne NI	13, TH	URSTON	I, Brady retur	n 17 yards to	the NI30	
	(PETERSEN, M											
NIOBRARA COUNT			_									
1-10 NI 30									D,Jackson).			_
2-7 NI 33											JACKMAN, Cole).	R4
1-10 CK 45									I, Alex; PETER		``	
2-6 CK 41										s;LARSON, Se		DE
3-4 CK 39			cor	mplete	e to I	HUR	STON,	Brady fo	or 19 yards to	the CK20, 1S	I DOWN NI	P5
1-10 CK 20			ruck	for a	Varo	le to	the CK	17 (DET	ERSEN, Mace	n)		
2-7 CK 17										CKMAN, Jake r	aturn 8 vards	
2-7 CK 17		15 (FITZWA				y JAC		Jake at	the CK7, JAC	SKIVIAN, JAKE I	eturn o yarus	
	to the CK	13 (1112.007				/s 5	3 yards	3.31				
COKEVILLE drive st	tart at 03:39.				piag	0, 00	<i>y</i> arao	,				
1-10 CK 15	TEICHERT, Jar	nes rush fo	or 8!	5 varc	ls to t	the N	10, 1S		СК, ТООСНЕ	DOWN, clock 0	3:27.	R11
1-G NI 02	PENALTY NI of						·					
1-G NI 01	TOOMER, Ellis					<b>ALTY</b>	CK hol	ding 88	yards to the	CK11, NO PLA	ί.	
1-G CK 11	Timeout Cokev	/ille, clock	03:2	27.				0				
1-G CK 11	TOOMER, Ellis	rush attem	npt f	failed.								
			Coł					County	6			
					1 pla	y, 85	yards,	0:12				
	TEICHERT, Jar		43	yards	to th	ne NI	17, TH	URSTON	I, Brady retur	n 18 yards to	the NI35	
	(PETERSEN, M											
				6			41 N11-					
1-10 NI 35									HERT, L.).		1	
2-10 NI 35					5			•		s; LINFORD, Jac	,	
3-8 NI 37							CHERI	, James	at the NI47,	TEICHERT, Jar	nes return 22	
	yarus to ti	he NI25 (F	IIZ				yards,	1.17				
COKEVILLE drive st	tart at 01·45				5 pla	ys, 2	yarus,	1.42				
1-10 NI 25	PETERSEN, Jac	re rush for	6 v	ards t	o the	NI1	9 (FIT7	WATER	M)			
2-4 NI 19	PETERSEN, Ma		,				•		,	BOSSCHE.D.).		
3-1 NI 16	TEICHERT, Jar											R12
									ara County			Ī
	_	Time	-	1st D			Conve					
Quarter Sum			R	Р	Х	Т	3rd	4th	Rushing	Passing	Penalties	
Cokeville		3 04:46	4	0	1	5	0-0	0-0	10-149	0-0-0-0	1-88	
Niobrara Co	unty 6	07:14	3	1	0	4	1-2	0-0	11-61	1-3-2-19	2-16	

# Quickie Statistics (3rd quarter) Cokeville vs Niobrara County (Nov 15, 2014 at Laramie, Wyo.)

	СК	NI
Score	19	6
FIRST DOWNS	12	5
RUSHES-YARDS (NET)	41-276	19-89
PASSING YDS (NET)	0	20
Passes Att-Comp-Int	1-0-0	6-3-2
TOTAL OFFENSE PLAYS-YARDS	42-276	25-109
Fumble Returns-Yards	0-0	0-0
Punt Returns-Yards	0-0	1-2
Kickoff Returns-Yards	2-21	4-113
Interception Returns-Yards	2-30	0-0
Punts (Number-Avg)	2-25.5	3-40.7
Fumbles-Lost	1-0	1-0
Penalties-Yards	3-101	6-32
Possession Time	22:00	14:00
Third-Down Conversions	5 of 10	1 of 5
Fourth-Down Conversions	2 of 3	0 of 0

**Niobrara County** 

#### Cokeville

e en le rine			
Rushing	No. Gain Loss Net TD Lg Avg	Rushing No. Gain Loss Net TE	) Lg Avg
TEICHERT, James	9 153 0 153 2 85 17.0	VANDEBOSSCHE,D. 12 76 0 76 7	1 22 6.3
PETERSEN, Jace	23 107 11 96 1 15 4.2		0 4 2.2
PETERSEN, Macen		LAMAR, Logan 3 7 3 4 (	071.3
TOOMER, Ellis	2 8 0 8 0 7 4.0		
Passing	C-A-I Yds TD Long Sack	Passing C-A-I Yds TD L	ong Sack
PETERSEN, Jace	0-1-0 0 0 0 0	VENABLE, Zach 1-3-2 19 0	19 0
		VANDEBOSSCHE,D. 2-2-0 1 0	2 0
Receiving	No. Yards TD Long	Receiving No. Yards TD Lor	a
<u></u>	100 14.40 12 10.1g	FITZWATER, M. 2 1 0	2
			19
Punting	No. Yds Avg Long In20 TB	Punting No. Yds Avg Long	In20 TB
TOOMER, Ellis	2 51 25.5 28 0 0	KRAFT, Adam 3 122 40.7 56	<u>1 1</u>
TOOMER, EIIIS	2 51 25.5 28 0 0	KRAFT, Auditi 5 122 40.7 50	1 1
Punt Returns	No. Yards TD Long	Punt Returns No. Yards TD Lon	g
		VANDEBOSSCHE, 1 2 0	2
Kick Returns	No. Yards TD Long	Kick Returns No. Yards TD Lon	q
PETERSEN, Macen			8
TEICHERT, James	1 18 0 18	VANDEBOSSCHE, 1 60 0 6	0
Tackles	UA-A Total Sacks TFL	Tackles UA-A Total Sacks	TFL
PETERSEN, Macen		FITZWATER, M. 10-6 16 0.0	0.0
PETERSEN, Jace	3-2 5 0.0 0.0	VANDEBOSSCHE, 2-9 11 0.0	0.5
TOOMER, Ellis	1-4 5 0.0 1.0	HLADKY, Zane 1-5 6 0.0	1.0
THOMPSON, K.	2-0 2 0.0 0.0	STEPHENS, Tucker 1-3 4 0.0	1.5
Qtr Time	Scoring Play		V-H
1st 03:28	CK - PETERSEN, Jace 15 yd run (PETER	RSEN, Jace rush failed), 16-77 8:32	6 - 0
	NI - VANDEBOSSCHE, D. 7 yd run (HLA		6 - 6
			13 - 6
07:10	CK - TEICHERT, James 38 yd run (TEIC	$J \Pi E K I, J A I H E S K I C K J, U = U Z Z . 49$	13 - 0

# Play-by-Play Summary (4th quarter) Cokeville vs Niobrara County (Nov 15, 2014 at Laramie, Wyo.)

1-G NI 08	Start of 4th guarter, clock 12:00.	
1-G NI 08	TEICHERT, James rush for 5 yards to the NI3 (HLADKY, Zane).	
2-G NI 03	PETERSEN, Jace rush for 2 yards to the NI1 (HLADKY, Zane; THOMPSON, Shawn).	
3-G NI 01	PETERSEN, Jace rush for no gain to the NI1 (THOMPSON, Shawn; HLADKY, Zane).	
4-G NI 01	Timeout Cokeville, clock 10:01.	
4-G NI 01	PETERSEN, Jace rush for 1 yard to the NIO, TOUCHDOWN, clock 09:58.	
1-G NI 02	PENALTY CK false start 5 yards to the NI7.	
1-G NI 07	TEICHERT, James kick attempt good.	
	Cokeville 26, Niobrara County 6	
1-G CK 40	PENALTY NI personal foul 15 yards to the NI45.	
	7 plays, 25 yards, 3:47	
	TEICHERT, James kickoff 33 yards to the NI12, THURSTON, Brady return 49 yards to the CK39	
	(KING, Trenton;THOMPSON, K.). Y drive start at 09:58.	
1-10 CK 39	FITZWATER, M. rush for 3 yards to the CK36 (JACKMAN, Cole; PETERSEN, Macen).	
2-7 CK 36	VANDEBOSSCHE, D. pass incomplete to THURSTON, Brady.	
3-7 CK 36	VANDEBOSSCHE, D. rush for 4 yards to the CK32, fumble forced by TEAM, fumble by	
	VANDEBOSSCHE, D. recovered by CK PETERSEN, Jace at CK32, PETERSEN, Jace for 23 yards to	
	the NI45 (HLADKY, Zane).	
	3 plays, 7 yards, 1:14	
COKEVILLE drive s		
1-10 NI 45	PETERSEN, Jace pass intercepted by VANDEBOSSCHE, D. at the NI30, VANDEBOSSCHE, D. return 0 yards to the NI30.	
	1 play, 0 yards, 0:07	
NIOBRARA COUNT	Y drive start at 08:37.	
1-10 NI 30	VANDEBOSSCHE, D. rush for 1 yard to the NI31 (KING, Trenton).	
2-9 NI 31	Timeout Niobrara County, clock 08:20.	
2-9 NI 31	VANDEBOSSCHE, D. pass intercepted by THOMPSON, K. at the CK38, THOMPSON, K. return 0 ya	rds
	to the CK38 (THURSTON, Brady).	
	2 plays, 1 yard, 0:23	
COKEVILLE drive s		
1-10 CK 38	TEICHERT, James rush for 8 yards to the CK46 (FITZWATER, M.; THOMPSON, Shawn).	540
2-2 CK 46	TOOMER, Ellis rush for 5 yards to the NI49, 1ST DOWN CK (STEPHENS, Tucker; FITZWATER, M.).	R13
1-10 NI 49	PENALTY CK delay of game 5 yards to the CK46.	
1-15 CK 46	TEICHERT, James rush for 3 yards to the CK49 (STEPHENS, Tucker).	
2-12 CK 49 3-13 CK 48	PETERSEN, Jace sacked for loss of 1 yard to the CK48 (THOMPSON, Shawn; THURSTON, Brady). PETERSEN, Jace rush for loss of 9 yards to the CK39 (STEPHENS, Tucker; VANDEBOSSCHE, D.).	
4-22 CK 39	TOOMER, Ellis punt 28 yards to the NI33, out-of-bounds.	
4-22 CK 39	5 plays, 1 yard, 3:37	
	Y drive start at 04:37.	
1-10 NI 33	VENABLE, Zach pass incomplete to THURSTON, Brady.	
2-10 NI 33	VENABLE, Zach pass incomplete to KRAFT, Adam (JACKMAN, Cole).	
3-10 NI 33	Timeout Niobrara County, clock 04:24.	
3-10 NI 33	VENABLE, Zach pass incomplete to VANDEBOSSCHE,D	
4-10 NI 33	Timeout Niobrara County, clock 04:21.	
4-10 NI 33	VENABLE, Zach pass incomplete to VANDEBOSSCHE,D	
	4 plays, 0 yards, 0:24	
COKEVILLE drive s		
1-10 NI 33	TOOMER, Ellis rush for 2 yards to the NI31 (FITZWATER, M.; THOMPSON, Shawn).	
2-8 NI 31	PETERSEN, Jace rush for 2 yards to the NI29 (COLE, Brawk).	
3-6 NI 29	PETERSEN, Macen rush for loss of 1 yard to the NI30 (HLADKY, Zane).	
4-7 NI 30	Timeout Cokeville, clock 02:00.	
4-7 NI 30	PETERSEN, Jace pass complete to TOOMER, Ellis for 15 yards to the NI15, 1ST DOWN CK	P14
	(COLE, Brawk).	
1-10 NI 15	TEICHERT, James rush for 1 yard to the NI14 (HLADKY, Zane).	
2-9 NI 14	TEICHERT, James rush for 6 yards to the NI8 (FITZWATER, M.).	
3-3 NI 08	TEICHERT, James rush for 2 yards to the NI6 (THOMPSON, Shawn).	
	End of game, clock 00:00.	
	7 plays, 27 yards, 4:13	
	FINAL SCORE: Cokeville 26, Niobrara County 6	
	Time 1st Downs Conversions	

		Time		1st D	owns	5	Conver	sions			
Quarter Summary	Score	Poss	R	Р	Х	Т	3rd	4th	Rushing	Passing	Penalties
Cokeville	7	09:59	1	1	0	2	0-4	2-2	15-26	1-2-1-15	2-10
Niobrara County	0	02:01	0	0	0	0	0-2	0-1	3-8	0-6-1-0	1-15

# Quickie Statistics (4th quarter) Cokeville vs Niobrara County (Nov 15, 2014 at Laramie, Wyo.)

	СК	NI
Score	26	6
FIRST DOWNS	14	5
RUSHES-YARDS (NET)	56-302	22-97
PASSING YDS (NET)	15	20
Passes Att-Comp-Int	3-1-1	12-3-3
TOTAL OFFENSE PLAYS-YARDS	59-317	34-117
Fumble Returns-Yards	1-23	0-0
Punt Returns-Yards	0-0	1-2
Kickoff Returns-Yards	2-21	5-162
Interception Returns-Yards	3-30	1-0
Punts (Number-Avg)	3-26.3	3-40.7
Fumbles-Lost	1-0	2-1
Penalties-Yards	5-111	7-47
Possession Time	31:59	16:01
Third-Down Conversions	5 of 14	1 of 7
Fourth-Down Conversions	4 of 5	0 of 1

**Niobrara County** 

#### Cokeville

Rushing	No. Gain Los	s Net TD Lg Av	g Rushing	No. C	Gain Loss	Net TD	Lg Avg
TEICHERT, James	15 178	0 178 2 85 11	.9 VANDEBOS	SCHE,D. 14	81 0	81 1	22 5.8
PETERSEN, Jace	29 112 2	1 91 2 15 3	.1 FITZWAT		12 0		4 2.4
PETERSEN, Macen	7 21	2 19 0 7 2	.7 LAMAR, L	ogan 3	7 3	4 0	7 1.3
TOOMER, Ellis	4 15	0 15 0 7 3	.8				
Passing	C-A-I	ds TD Long Sa	ck Passing	C-	A-I Y	ds TD Lo	ng Sack
PETERSEN, Jace	1-3-1	15 0 15	1 VENABLE	, Zach 1-	7-2	19 0	19 0
			VANDEBOS	SCHE,D. 2-4	4-1	1 0	2 0
Receiving	No. Yards	TD Long	Receivin	g No.	Yards	TD Long	1
TOOMER, Ellis	1 15	0 15	FITZWAT		1	0 2	
			THURSTO	N, Brady 1	19	0 19	)
Punting	No. Yds	Avg Long In20	TB Punting	No.	Yds Av	vg Long	ln20 TB
TOOMER, Ellis		6.3 28 0	0 KRAFT, A			0.7 56	1 1
						<b>TD</b> 1	
Punt Returns	No. Yards	TD Long	Punt Re			TD Long	-
			VANDEB	DSSCHE, 1	2	0 2	
Kick Returns	No. Yards	TD Long	Kick Ret			TD Long	
TEICHERT, James	1 18	0 18		ON, Brady 3	84	0 49	
PETERSEN, Macen	1 3	0 3	VANDEBO	DSSCHE, 1	60	0 60	
Tackles	UA-A Total	Sacks TFL	Tackles	UA-A	A Total	Sacks	TFL
PETERSEN, Macen	5-3 8	0.0 0.0	FITZWAT	ER, M. 11-9	20	0.0	0.0
PETERSEN, Jace	3-2 5	0.0 0.0	HLADKY,	Zane 5-7	12	0.0	2.0
TOOMER, Ellis	1-4 5	0.0 1.0	VANDEB	DSSCHE, 2-10	12	0.0	1.0
THOMPSON, K.	2-1 3	0.0 0.0	THOMPS	ON, Shaw 2-8	10	0.5	1.5
Qtr Time	Scoring Play						V-H
1st 03:28	CK - PETERSEN	I, Jace 15 yd run (P	ETERSEN, Jace r	ush failed), 16-7	77 8:32		6 - 0
3rd 09:59		SSCHE, D. 7 yd run					6 - 6
07:10		, James 38 yd run (					13 - 6
03:27		, James 85 yd run (					19 - 6
4th 09:58		I, Jace 1 yd run (TE					26 - 6
		5	•	• •			



# 2014 State 2A Football Championship Bracket





### Scoring Summary (Final) The Automated ScoreBook Big Horn vs Mountain View (Nov 15, 2014 at Laramie, Wyo.)

Big Horn (10-1) vs. Mountain View (10-1) Date: Nov 15, 2014 • Site: Laramie, Wyo. • Stadium: War Memorial Stadium Attendance:

Score by Quarters	1	2	3	4	Total
Big Horn	12	7	0	0	19
Mountain View	0	14	6	8	28

Qtr Time	Scoring Play	V-H
1st 08:47	BH - POWERS, Kerry 11 yd run (BEISHER, Brice kick failed), 8-79 3:13	6 - 0
00:50	BH - LUBE, Mason 50 yd interception return (BEISHER, Brice kick failed)	12 - 0
2nd 04:40	MV - HOUSKEEPER, Aus. 8 yd run (THORNTON, Ryan kick), 11-53 5:41	12 - 7
01:57	MV - COVINGTON, Cade 12 yd run (THORNTON, Ryan kick), 4-22 1:49	12 - 14
00:39	BH - MAYER, Christian 22 yd pass from POWERS, Collin (BEISHER, Brice kick), 4-38 1:18	19 - 14
3rd 04:37	MV - HOUSKEEPER, Aus. 27 yd run (COVINGTON, Cade rush failed), 6-77 2:23	19 - 20
4th 07:17	MV - COVINGTON, Cade 11 yd run (HOUSKEEPER, Aus. rush), 12-80 5:08	19 - 28

Kickoff time: 10 a.m. • End of Game: 12:21 • Total elapsed time: 2:21 Officials: Referee: John Rabun; Umpire: Sean Geer; Linesman: Ron Erickson; Line judge: Dan Edwards; Back judge: Monty Gilbreath; Temperature: 6 F • Wind: 11 W • Weather: Snowy, cold

### Participation Report (Final) The Automated ScoreBook Big Horn vs Mountain View (Nov 15, 2014 at Laramie, Wyo.)

### **Big Horn**

#### **Mountain View**

Pos	##	OFFENSE	Pos	##	OFFENSE
	42	MCCAFFERTY, N.		3	FLAKE, Caleb
	52	ROSSELOTT, Kaleb		5	HOUSKEEPER, Aus.
	75	ALLEN, Garrett		12	COVINGTON, Cade
	5	POWERS, Collin		30	AIMONE, Colton
	25	KOBIELUSZ, Ryan		44	IORG, Dusty
	24	POWERS, Kerry		53	HEREFORD, Dalton
	79	RATTY, Andrew		58	HEREFORD,Kayman
	58	LUBE, Mason		68	MURRAY, Blake
	78	BLANEY, Zach		74	KAMPMAN, Isaac
	21	MAYER, Christian		76	LUPHER, Logan
	18	KITE, Seth		82	SNOW, Jake
Pos	##	DEFENSE	Pos	##	DEFENSE
Pos	## 24	DEFENSE POWERS, Kerry	Pos	<b>##</b> 3	<b>DEFENSE</b> FLAKE, Caleb
Pos			Pos		
Pos	24	POWERS, Kerry	Pos	3	FLAKE, Caleb
<u>Pos</u>	24 78	POWERS, Kerry BLANEY, Zach	Pos	3 4	FLAKE, Caleb HOUSKEEPER,Alex
<u>Pos</u>	24 78 79	POWERS, Kerry BLANEY, Zach RATTY, Andrew	<u>Pos</u>	3 4 5	FLAKE, Caleb HOUSKEEPER,Alex HOUSKEEPER,Aus.
Pos	24 78 79 58	POWERS, Kerry BLANEY, Zach RATTY, Andrew LUBE, Mason	Pos	3 4 5 12	FLAKE, Caleb HOUSKEEPER,Alex HOUSKEEPER,Aus. COVINGTON, Cade
Pos	24 78 79 58 25	POWERS, Kerry BLANEY, Zach RATTY, Andrew LUBE, Mason KOBIELUSZ, Ryan	Pos	3 4 5 12 37	FLAKE, Caleb HOUSKEEPER,Alex HOUSKEEPER,Aus. COVINGTON, Cade MADSEN, Spencer
Pos	24 78 79 58 25 42	POWERS, Kerry BLANEY, Zach RATTY, Andrew LUBE, Mason KOBIELUSZ, Ryan MCCAFFERTY, N.	Pos	3 4 5 12 37 44	FLAKE, Caleb HOUSKEEPER,Alex HOUSKEEPER,Aus. COVINGTON, Cade MADSEN, Spencer IORG, Dusty HEREFORD,Dalton
Pos	24 78 79 58 25 42 22	POWERS, Kerry BLANEY, Zach RATTY, Andrew LUBE, Mason KOBIELUSZ, Ryan MCCAFFERTY, N. BEISHER, Brice	Pos	3 4 5 12 37 44 53	FLAKE, Caleb HOUSKEEPER,Alex HOUSKEEPER,Aus. COVINGTON, Cade MADSEN, Spencer IORG, Dusty
Pos	24 78 79 58 25 42 22 21	POWERS, Kerry BLANEY, Zach RATTY, Andrew LUBE, Mason KOBIELUSZ, Ryan MCCAFFERTY, N. BEISHER, Brice MAYER,Christian	Pos	3 4 5 12 37 44 53 58	FLAKE, Caleb HOUSKEEPER,Alex HOUSKEEPER,Aus. COVINGTON, Cade MADSEN, Spencer IORG, Dusty HEREFORD,Dalton HEREFORD,Kayman

Big Horn: 12-LUBE, Max, 19-WILLIAMS, Colton, 37-WALKER, Travis, 57-BRADSHAW, Dalton.

Mountain View: 38-MORETTI, Nate, 47-THORNTON, Ryan.

# Team Statistics (Final) The Automated ScoreBook Big Horn vs Mountain View (Nov 15, 2014 at Laramie, Wyo.)

	BH	MV
FIRST DOWNS	7	23
Rushing	4	17
Passing	3	5
Penalty	0	1
NET YARDS RUSHING	82	303
Rushing Attempts	23	65
Average Per Rush	3.6	4.7
Rushing Touchdowns	1	4
Yards Gained Rushing	98	314
Yards Lost Rushing	16	11
NET YARDS PASSING	78	70
Completions-Attempts-Int	5-17-1	6-10-1
Average Per Attempt	4.6	7.0
Average Per Completion	15.6	11.7
Passing Touchdowns	1	0
TOTAL OFFENSE YARDS	160	373
Total offense plays	40	75
Average Gain Per Play	4.0	5.0
Fumbles: Number-Lost	3-1	2-1
Penalties: Number-Yards	4-36	5-30
PUNTS-YARDS	5-193	4-127
Average Yards Per Punt	38.6	31.8
Net Yards Per Punt	33.2	29.5
Inside 20	0	27.3
50+ Yards	0	1
Touchbacks	1	0
Fair catch	0	0
KICKOFFS-YARDS	4-200	5-218
Average Yards Per Kickoff	50.0	43.6
Net Yards Per Kickoff	33.2	29.2
Touchbacks	0	27.2
Punt returns: Number-Yards-TD	2-9-0	1-7-0
Average Per Return	4.5	7.0
Kickoff returns: Number-Yds-TD	3-72-0	4-67-0
Average Per Return	24.0	16.8
Interceptions: Number-Yds-TD	1-50-1	1-4-0
Fumble Returns: Number-Yds-TD	0-0-0	0-0-0
Miscellaneous Yards	0-0-0	0-0-0
Possession Time	12:57	35:03
1st Quarter	4:25	7:35
2nd Quarter	3:11	8:49
3rd Quarter	3:49	8:11
4th Quarter	1:32	10:28
Third-Down Conversions	2 of 9	8 of 16
Fourth-Down Conversions	0 of 2	1 of 1
	1-1	3-4
Red-Zone Scores-Chances		
Touchdowns	1-1	3-4
Field goals	0-1	0-4
Sacks By: Number-Yards	1-6	1-8
PAT Kicks	1-3	2-2
Field Goals	0-0	0-0
Points off turnovers	6	7

# Individual Statistics (Final) The Automated ScoreBook Big Horn vs Mountain View (Nov 15, 2014 at Laramie, Wyo.)

### **Big Horn**

## **Mountain View**

<b>Rushing</b> POWERS, Kerry	No. Gain Loss         Net         TD         Lg         Avg           15         65         2         63         1         11         4.2	RushingNo. Gain LossNetTDLgAvgHOUSKEEPER,Aus.3818471772274.7
MAYER, Christian	4 32 0 32 0 21 8.0	COVINGTON, Cade 26 130 0 130 2 15 5.0
WILLIAMS, Colton	1 1 0 1 0 1 1.0	TEAM 1 0 4 -4 0 0 -4.0
MCCAFFERTY, N.	1 0 3 -3 0 0 -3.0	Totals 65 314 11 303 4 27 4.7
POWERS, Collin	1 0 3 -3 0 0 -3.0	
KITE, Seth	1 0 8 -8 0 0 -8.0	
Totals	23 98 16 82 1 21 3.6	
Passing	C-A-I Yds TD Long Sack	Passing C-A-I Yds TD Long Sack
POWERS, Collin	5-17-1 78 1 22 0	HOUSKEEPER, Aus. 6-9-1 70 0 26 1
KITE, Seth	0-0-0 0 0 1	<u>TEAM 0-1-0 0 0 0 0</u>
Totals	5-17-1 78 1 22 1	Totals         6-10-1         70         0         26         1
Receiving	No. Yards TD Long	Receiving No. Yards TD Long
MAYER, Christian	3 60 1 22	FLAKE, Caleb 4 46 0 26
KOBIELUSZ, Ryan	1 9 0 9	IORG, Dusty 1 17 0 17
KITE, Seth	<u>1 9 0 9</u>	COVINGTON, Cade 1 7 0 0
Totals	5 78 1 22	Totals 6 70 0 26
Punting	No. Yds Avg Long In20 TB	Punting No. Yds Avg Long In20 TB
POWERS, Collin	5 193 38.6 42 0 1	COVINGTON, Cade 4 127 31.8 52 1 0
Totals	5 193 38.6 42 0 1	Totals 4 127 31.8 52 1 0
	Punt Kickoff Intercept	Punt Kickoff Intercept
Returns		Punt Kickoff Intercept Returns No Yds Lg No Yds Lg No Yds Lg
WILLIAMS,Colton	No Yds         Lg         No Yds         Lg         No Yds         Lg           1         6         0         0         0         0         0         0	FLAKE, Caleb 1 7 7 4 67 20 0 0 0
MAYER, Christian	1 3 3 3 72 50 0 0 0	IORG, Dusty 0 0 0 0 0 1 4 4
LUBE, Mason		Totals         1         7         7         4         67         20         1         4         4
Totals	2 9 3 3 72 50 1 50 50	
Field goals	Otr Time Dist Result	Field goals Qtr Time Dist Result
Kickoffs	No. Yards Avg TB OB	Kickoffs No. Yards Avg TB OB
BEISHER, Brice	4 200 50.0 0 0	THORNTON, Ryan 5 218 43.6 0 2
All-purpose	Run Rcv KR PR IR Total	All-purpose Run Rcv KR PR IR Total
MAYER, Christian	32 60 72 3 0 167	HOUSKEEPER, Aus. 177 0 0 0 0 177
POWERS, Kerry	63 0 0 0 0 63	COVINGTON, Cade 130 7 0 0 0 137
LUBE, Mason	0 0 0 0 50 50	FLAKE, Caleb 0 46 67 7 0 120
KOBIELUSZ, Ryan	0 9 0 0 0 9	IORG, Dusty 0 17 0 0 4 21

FUMBLES: Big Horn-WILLIAMS,Colton 2-1; KOBIELUSZ, Ryan 1-0. Mountain View-HOUSKEEPER,Aus. 2-1.

### Defensive Statistics (Final) The Automated ScoreBook Big Horn vs Mountain View (Nov 15, 2014 at Laramie, Wyo.)

# Big Horn	Solo	Ast	Total	Sacks-Yds	TFL-Yds	FF	FR-Yds	Int-Yds	BrUp	Blks	QBH
24 POWERS, Kerry	11	7	18	-	-	-	-	-	-	-	-
58 LUBE, Mason	6	8	14	-	-	-	-	1-50	-	-	-
42 MCCAFFERTY, N.	8	5	13	1.0-6	1.0-6	1	-	-	-	-	-
52 ROSSELOTT, Kaleb	6	5	11	-	-	-	-	-	-	-	-
75 ALLEN, Garrett	4	4	8	-	1.0-1	-	1-0	-	-	-	-
12 LUBE, Max	3	4	7	-	-	-	-	-	-	-	-
79 RATTY, Andrew	2	4	6	-	-	-	-	-	-	-	-
19 WILLIAMS, Colton	3	1	4	-	-	-	-	-	-	-	-
22 BEISHER, Brice	2	1	3	-	-	-	-	-	-	-	-
21 MAYER, Christian	1	1	2	-	-	-	-	-	-	-	-
37 WALKER, Travis	1	0	1	-	-	-	-	-	-	-	-
78 BLANEY, Zach	1	0	1	-	1.0-1	-	-	-	-	-	-
25 KOBIELUSZ, Ryan	1	0	1	-	-	-	-	-	-	-	-
57 BRADSHAW, Dalton	0	1	1	-	-	-	-	-	-	-	-
72 ALZHEIMER, Chris	0	1	1	-	-	-	-	-	-	-	-
Totals	49	42	91	1.0-6	3.0-8	1	1-0	1-50	0	0	0
						•			Ū.	-	Ũ
# Mountain View	Solo	Ast	Total	1.0-6 <b>Sacks-Yds</b>	TFL-Yds	FF	1-0 <b>FR-Yds</b>	1-50 Int-Yds	Ū.	0 Blks	0 <b>QBH</b>
<ul> <li># Mountain View</li> <li>12 COVINGTON, Cade</li> </ul>	Solo 5	Ast 4	Total 9	Sacks-Yds	<b>TFL-Yds</b> 1.0-2	•			BrUp -	-	Ũ
<ul> <li># Mountain View</li> <li>12 COVINGTON, Cade</li> <li>5 HOUSKEEPER, Aus.</li> </ul>	<b>Solo</b> 5 5	<b>Ast</b> 4 3	Total 9 8		TFL-Yds	FF 1 -			Ū.	-	Ũ
<ul> <li># Mountain View</li> <li>12 COVINGTON, Cade</li> <li>5 HOUSKEEPER, Aus.</li> <li>4 HOUSKEEPER, Alex</li> </ul>	<b>Solo</b> 5 5 3	<b>Ast</b> 4 3 1	<b>Total</b> 9 8 4	<b>Sacks-Yds</b> - 1.0-8 -	<b>TFL-Yds</b> 1.0-2 1.5-8 -	FF	<u>FR-Yds</u> - - -	Int-Yds - - -	BrUp -	-	Ũ
<ul> <li># Mountain View</li> <li>12 COVINGTON, Cade</li> <li>5 HOUSKEEPER,Aus.</li> <li>4 HOUSKEEPER,Alex</li> <li>44 IORG, Dusty</li> </ul>	<b>Solo</b> 5 5 3 2	<b>Ast</b> 4 3 1 2	<b>Total</b> 9 8 4 4	Sacks-Yds	<b>TFL-Yds</b> 1.0-2 1.5-8 -	FF 1 -			BrUp -	-	Ũ
<ul> <li># Mountain View</li> <li>12 COVINGTON, Cade</li> <li>5 HOUSKEEPER,Aus.</li> <li>4 HOUSKEEPER,Alex</li> <li>44 IORG, Dusty</li> <li>74 KAMPMAN, Isaac</li> </ul>	<b>Solo</b> 5 3 2 0	<b>Ast</b> 4 3 1 2 4	<b>Total</b> 9 8 4 4 4 4	<b>Sacks-Yds</b> - 1.0-8 -	<b>TFL-Yds</b> 1.0-2 1.5-8 -	FF 1 -	<u>FR-Yds</u> - - -	Int-Yds - - -	BrUp -	-	Ũ
<ul> <li># Mountain View</li> <li>12 COVINGTON, Cade</li> <li>5 HOUSKEEPER,Aus.</li> <li>4 HOUSKEEPER,Alex</li> <li>44 IORG, Dusty</li> <li>74 KAMPMAN, Isaac</li> <li>82 SNOW, Jake</li> </ul>	<b>Solo</b> 5 3 2 0 2 2	Ast 4 3 1 2 4 1	Total 2 9 8 4 4 4 4 3	<b>Sacks-Yds</b> - 1.0-8 -	<b>TFL-Yds</b> 1.0-2 1.5-8 - - 0.5-2 -	FF 1 -	<u>FR-Yds</u> - - -	Int-Yds - - -	BrUp -	-	Ũ
<ul> <li># Mountain View</li> <li>12 COVINGTON, Cade</li> <li>5 HOUSKEEPER,Aus.</li> <li>4 HOUSKEEPER,Alex</li> <li>44 IORG, Dusty</li> <li>74 KAMPMAN, Isaac</li> <li>82 SNOW, Jake</li> <li>53 HEREFORD,Dalton</li> </ul>	<b>Solo</b> 5 3 2 0 2 2 2 2	Ast 4 3 1 2 4 1 1	Total 2 9 8 4 4 4 4 3 3 3	<b>Sacks-Yds</b> - 1.0-8 -	<b>TFL-Yds</b> 1.0-2 1.5-8 -	FF 1 -	<u>FR-Yds</u> - - -	Int-Yds - - -	BrUp -	-	Ũ
<ul> <li># Mountain View</li> <li>12 COVINGTON, Cade</li> <li>HOUSKEEPER, Aus.</li> <li>HOUSKEEPER, Alex</li> <li>HOUSKEEPER, Alex</li> <li>IORG, Dusty</li> <li>KAMPMAN, Isaac</li> <li>SNOW, Jake</li> <li>HEREFORD, Dalton</li> <li>FLAKE, Caleb</li> </ul>	<b>Solo</b> 5 3 2 0 2 2 2 1	Ast 4 3 1 2 4 1 1 1 0	Total 2 9 8 4 4 4 3 3 3 1	<b>Sacks-Yds</b> - 1.0-8 -	<b>TFL-Yds</b> 1.0-2 1.5-8 - 0.5-2 - 1.0-1 -	FF 1 -	<u>FR-Yds</u> - - -	Int-Yds - - -	BrUp -	-	Ũ
<ul> <li># Mountain View</li> <li>12 COVINGTON, Cade</li> <li>5 HOUSKEEPER, Aus.</li> <li>4 HOUSKEEPER, Alex</li> <li>44 IORG, Dusty</li> <li>74 KAMPMAN, Isaac</li> <li>82 SNOW, Jake</li> <li>53 HEREFORD, Dalton</li> <li>3 FLAKE, Caleb</li> <li>65 IORG, Kale</li> </ul>	<b>Solo</b> 5 3 2 0 2 2 2 1 1 1	Ast 4 3 1 2 4 1 1 0 0	Total 9 8 4 4 3 3 3 1 1	<b>Sacks-Yds</b> - 1.0-8 -	<b>TFL-Yds</b> 1.0-2 1.5-8 - - 0.5-2 -	FF 1 -	<u>FR-Yds</u> - - -	Int-Yds - - -	BrUp -	-	Ũ
<ul> <li># Mountain View</li> <li>12 COVINGTON, Cade</li> <li>5 HOUSKEEPER, Aus.</li> <li>4 HOUSKEEPER, Alex</li> <li>44 IORG, Dusty</li> <li>74 KAMPMAN, Isaac</li> <li>82 SNOW, Jake</li> <li>53 HEREFORD, Dalton</li> <li>3 FLAKE, Caleb</li> <li>65 IORG, Kale</li> <li>58 HEREFORD, Kayman</li> </ul>	<b>Solo</b> 5 3 2 0 2 2 2 1 1 1 0	Ast 4 3 1 2 4 1 1 0 0 0 1	Total 9 8 4 4 3 3 3 1 1 1 1	<b>Sacks-Yds</b> - 1.0-8 -	<b>TFL-Yds</b> 1.0-2 1.5-8 - 0.5-2 - 1.0-1 -	FF 1 -	<u>FR-Yds</u> - - -	Int-Yds - - -	BrUp -	-	Ũ
<ul> <li># Mountain View</li> <li>12 COVINGTON, Cade</li> <li>5 HOUSKEEPER, Aus.</li> <li>4 HOUSKEEPER, Alex</li> <li>44 IORG, Dusty</li> <li>74 KAMPMAN, Isaac</li> <li>82 SNOW, Jake</li> <li>53 HEREFORD, Dalton</li> <li>3 FLAKE, Caleb</li> <li>65 IORG, Kale</li> <li>58 HEREFORD, Kayman</li> <li>38 MORETTI, Nate</li> </ul>	<b>Solo</b> 5 3 2 0 2 2 2 1 1 1 0 0 0	Ast 4 3 1 2 4 1 1 0 0 0 1 1	Total 9 8 4 4 3 3 3 1 1 1 1 1	<b>Sacks-Yds</b> - 1.0-8 -	<b>TFL-Yds</b> 1.0-2 1.5-8 - 0.5-2 - 1.0-1 -	FF 1 -	<u>FR-Yds</u> - - -	Int-Yds - - -	BrUp -	-	Ũ
<ul> <li># Mountain View</li> <li>12 COVINGTON, Cade</li> <li>5 HOUSKEEPER, Aus.</li> <li>4 HOUSKEEPER, Alex</li> <li>44 IORG, Dusty</li> <li>74 KAMPMAN, Isaac</li> <li>82 SNOW, Jake</li> <li>53 HEREFORD, Dalton</li> <li>3 FLAKE, Caleb</li> <li>65 IORG, Kale</li> <li>58 HEREFORD, Kayman</li> </ul>	<b>Solo</b> 5 3 2 0 2 2 2 1 1 1 0	Ast 4 3 1 2 4 1 1 0 0 0 1	Total 9 8 4 4 3 3 3 1 1 1 1	<b>Sacks-Yds</b> - 1.0-8 -	<b>TFL-Yds</b> 1.0-2 1.5-8 - 0.5-2 - 1.0-1 -	FF 1 -	<u>FR-Yds</u> - - -	Int-Yds - - -	BrUp -	-	Ũ

### Drive Chart (By Team) (Final) The Automated ScoreBook Big Horn vs Mountain View (Nov 15, 2014 at Laramie, Wyo.)

			Drive S	tarted		Driv	e Ended	Consum	ned
Team	Qtr	Spot	Time	Obtained	Spot	Time	How lost	PI - Yds	TOP
BH	1st	B21	12:00	Kickoff	M00	08:47	*TOUCHDOWN	8 - 79	3:13.
BH		B30	03:52	Punt	B23	02:40	Punt	3 - (7)	1:12
BH		M00	00:50	Interception	MOO	00:50	*TOUCHDOWN	0 - 0	0:00
BH	2nd	B14	11:20	Punt	B17	10:21	Punt	3 - 3	0:59
BH		B17	04:40	Kickoff	B22	03:46	Fumble	2 - 5	0:54
BH		M38	01:57	Kickoff	MOO	00:39	*TOUCHDOWN	4 - 38	1:18
BH	3rd	M25	10:30	Fumble	M31	09:47	Downs	4 - (6)	0:43
BH		B35	07:52	Punt	B44	07:00	Punt	3 - 9	0:52
BH		B35	04:37	Kickoff	B39	03:44	Punt	3 - 4	0:53
BH		M44	01:46	Punt	M42	00:25	Punt	3 - 2	1:21
BH	4th	B35	07:17	Kickoff	M47	05:45	Interception	7 - 18	1:32

	1st	2nd	3rd	4th	1st	2nd	
Big Horn	Qtr	Qtr	Qtr	Qtr	Half	Half	Total
Time of possession	04:25	03:11	03:49	01:32	07:36	05:21	12:57
3rd down conversions	1-2	0-1	0-4	1-2	1-3	1-6	2-9
Average field position	B25	B31	B50	B35	B28	B47	B38
4th down conversions	0-0	0-0	0-1	0-1	0-0	0-2	0-2

			Drive S	tarted		Driv	e Ended	Consum	ned
Team	Qtr	Spot	Time	Obtained	Spot	Time	How lost	PI - Yds	TOP
MV	1st	M22	08:47	Kickoff	B49	03:52	Punt	8 - 29	4:55
MV		M43	02:40	Punt	M44	00:50	Interception	3 - 1	1:50
MV		M28	00:50	Kickoff	M34	11:20	Punt	3 - 6	1:30
MV	2nd	M47	10:21	Punt	B00	04:40	*TOUCHDOWN	11 - 53	5:41.
MV		B22	03:46	Fumble	B00	01:57	*TOUCHDOWN	4 - 22	1:49.
MV		M28	00:39	Kickoff	B28	00:00	End of half	7 - 44	0:39
MV	3rd	M29	12:00	Kickoff	M25	10:30	Fumble	3 - (4)	1:30
MV		M31	09:47	Downs	M36	07:52	Punt	3 - 5	1:55
MV		M23	07:00	Punt	B00	04:37	*TOUCHDOWN	6 - 77	2:23
MV		M20	03:44	Punt	M26	01:46	Punt	3 - 6	1:58
MV		M20	00:25	Punt	B00	07:17	*TOUCHDOWN	12 - 80	5:08.
MV	4th	M46	05:45	Interception	B25	00:00	End of half	12 - 29	5:45.

	1st	2nd	3rd	4th	1st	2nd	
Mountain View	Qtr	Qtr	Qtr	Qtr	Half	Half	Total
Time of possession	07:35	08:49	08:11	10:28	16:24	18:39	35:03
3rd down conversions	1-3	3-4	1-4	3-5	4-7	4-9	8-16
Average field position	M31	B49	M24	M46	M41	M28	M34
4th down conversions	0-0	0-0	0-0	1-1	0-0	1-1	1-1

# Drive Chart (By Quarter) (Final) The Automated ScoreBook Big Horn vs Mountain View (Nov 15, 2014 at Laramie, Wyo.)

			Drive S	tarted		Driv	e Ended	Consum	ned
Team	Qtr	Spot	Time	Obtained	Spot	Time	How lost	PI - Yds	TOP
BH	1st	B21	12:00	Kickoff	M00	08:47	*TOUCHDOWN	8 - 79	3:13.
MV		M22	08:47	Kickoff	B49	03:52	Punt	8 - 29	4:55
BH		B30	03:52	Punt	B23	02:40	Punt	3 - (7)	1:12
MV		M43	02:40	Punt	M44	00:50	Interception	3 - 1	1:50
BH		M00	00:50	Interception	M00	00:50	*TOUCHDOWN	0 - 0	0:00
MV		M28	00:50	Kickoff	M34	11:20	Punt	3 - 6	1:30
BH	2nd	B14	11:20	Punt	B17	10:21	Punt	3 - 3	0:59
MV		M47	10:21	Punt	B00	04:40	*TOUCHDOWN	11 - 53	5:41.
BH		B17	04:40	Kickoff	B22	03:46	Fumble	2 - 5	0:54
MV		B22	03:46	Fumble	B00	01:57	*TOUCHDOWN	4 - 22	1:49.
BH		M38	01:57	Kickoff	M00	00:39	*TOUCHDOWN	4 - 38	1:18
MV		M28	00:39	Kickoff	B28	00:00	End of half	7 - 44	0:39
MV	3rd	M29	12:00	Kickoff	M25	10:30	Fumble	3 - (4)	1:30
BH		M25	10:30	Fumble	M31	09:47	Downs	4 - (6)	0:43
MV		M31	09:47	Downs	M36	07:52	Punt	3 - 5	1:55
BH		B35	07:52	Punt	B44	07:00	Punt	3 - 9	0:52
MV		M23	07:00	Punt	B00	04:37	*TOUCHDOWN	6 - 77	2:23
BH		B35	04:37	Kickoff	B39	03:44	Punt	3 - 4	0:53
MV		M20	03:44	Punt	M26	01:46	Punt	3 - 6	1:58
BH		M44	01:46	Punt	M42	00:25	Punt	3 - 2	1:21
MV		M20	00:25	Punt	B00	07:17	*TOUCHDOWN	12 - 80	5:08.
BH	4th	B35	07:17	Kickoff	M47	05:45	Interception	7 - 18	1:32
MV		M46	05:45	Interception	B25	00:00	End of half	12 - 29	5:45 .

### Play-by-Play Summary (1st quarter) Big Horn vs Mountain View (Nov 15, 2014 at Laramie, Wyo.)

Big Horn wins toss, v	vill receive.	
1-10 BH 40	MV ball on MV40.	
	THORNTON, Ryan kickoff 46 yards to the BH14, MAYER, Christian return 7 yards to the BH21	
	(HOUSKEEPER, Alex).	
1-10 BH 21	POWERS, Kerry rush for 6 yards to the BH27 (HOUSKEEPER, Alex).	<b>D1</b>
2-4 BH 27 1-10 BH 31	MAYER,Christian rush for 4 yards to the BH31, 1ST DOWN BH (HOUSKEEPER,Aus.). POWERS, Kerry rush for 8 yards to the BH39 (IORG, Dusty;HEREFORD,Kayman).	R1
2-2 BH 39	POWERS, Kerry rush for loss of 1 yard to the BH38 (HEREFORD, Dalton).	
3-3 BH 38	POWERS, Collin pass complete to MAYER, Christian for 22 yards to the MV40, 1ST DOWN BH	P2
	(HOUSKEEPER,Aus.; SNOW, Jake).	
1-10 MV 40	MAYER, Christian rush for 21 yards to the MV19, 1ST DOWN BH (HOUSKEEPER, Aus.).	R3
1-10 MV 19	POWERS, Kerry rush for 8 yards to the MV11 (HOUSKEEPER,Alex;MORETTI, Nate).	
2-2 MV 11	POWERS, Kerry rush for 11 yards to the MVO, 1ST DOWN BH, TOUCHDOWN, clock 08:47.	R4
1-G MV 02	BEISHER, Brice kick attempt failed. Big Horn 6, Mountain View 0	
	8 plays, 79 yards, 3:13	
	BEISHER, Brice kickoff 50 yards to the MV10, FLAKE, Caleb return 12 yards to the MV22	
	(ROSSELOTT,Kaleb).	
MOUNTAIN VIEW o	drive start at 08:47.	
1-10 MV 22	HOUSKEEPER, Aus. rush for 3 yards to the MV25 (POWERS, Kerry).	_
2-7 MV 25	COVINGTON, Cade rush for 15 yards to the MV40, 1ST DOWN MV (MAYER, Christian).	R1
1-10 MV 40 2-8 MV 42	COVINGTON, Cade rush for 2 yards to the MV42 (ALLEN, Garrett; LUBE, Mason).	
3-2 MV 48	COVINGTON, Cade rush for 6 yards to the MV48 (LUBE, Mason). COVINGTON, Cade rush for 2 yards to the 50 yardline, 1ST DOWN MV (LUBE, Mason;RATTY,	R2
5-2 1010 40	Andrew).	NZ
1-10 MV 50	PENALTY MV false start 5 yards to the MV45.	
1-15 MV 45	HOUSKEEPER, Aus. rush for 8 yards to the BH47 (ROSSELOTT, Kaleb).	
2-7 BH 47	HOUSKEEPER, Aus. rush for loss of 1 yard to the BH48 (ALLEN, Garrett).	
3-8 BH 48	HOUSKEEPER, Aus. pass complete to COVINGTON, Cade for loss of 1 yard to the BH49 (BLANEY,	
	Zach).	
4-9 BH 49	COVINGTON, Cade punt 19 yards to the BH30, out-of-bounds. <i>8 plays, 29 yards, 4:55</i>	
BIG HORN drive st		
1-10 BH 30	MAYER, Christian rush for 2 yards to the BH32 (HOUSKEEPER, Alex), PENALTY BH holding 10	
	yards to the BH20, NO PLAY.	
1-20 BH 20	POWERS, Kerry rush for 3 yards to the BH23 (HOUSKEEPER, Aus.).	
2-17 BH 23	POWERS, Collin pass incomplete to MAYER, Christian.	
3-17 BH 23	POWERS, Collin pass incomplete to KOBIELUSZ, Ryan (MADSEN, Spencer).	
4-17 BH 23	POWERS, Collin punt 41 yards to the MV36, FLAKE, Caleb return 7 yards to the MV43 (BEISHER, Brice).	
	(BETSHER, BIRCE). 3 plays, minus 7 yards, 1:12	
MOUNTAIN VIEW of	drive start at 02:40.	
1-10 MV 43	COVINGTON, Cade rush for 3 yards to the MV46 (POWERS, Kerry), PENALTY MV false start 5	
	yards to the MV38, NO PLAY.	
1-15 MV 38	HOUSKEEPER, Aus. rush for 4 yards to the MV42 (POWERS, Kerry).	
2-11 MV 42	COVINGTON, Cade rush for 2 yards to the MV44 (RATTY, Andrew; ROSSELOTT, Kaleb).	
3-9 MV 44	HOUSKEEPER, Aus. pass intercepted by LUBE, Mason at the 50 yardline, LUBE, Mason return 50 yards to the MV0, TOUCHDOWN, clock 00:50.	
	<i>3 plays, 1 yard, 1:50</i>	
1-G MV 02	BEISHER, Brice kick attempt good, PENALTY BH illegal participation 16 yards to the MV18,	
	NO PLAY.	
1-G MV 18	BEISHER, Brice kick attempt failed.	
	Big Horn 12, Mountain View 0	
	BEISHER, Brice kickoff 52 yards to the MV8, FLAKE, Caleb return 20 yards to the MV28	
	(ROSSELOTT, Kaleb; ALZHEIMER, Chris).	
1-10 MV 28	drive start at 00:50. HOUSKEEPER,Aus. rush for 1 yard to the MV29 (ROSSELOTT,Kaleb).	
2-9 MV 29	HOUSKEEPER, Aus. rush for 4 yards to the MV33 (ROSSELOTT, Kaleb).	
2 / 101 V Z 7	END OF 1st QUARTER: Big Horn 12, Mountain View 0	
<b>c</b> · · -	Time 1st Downs Conversions	
Quarter Sun		
Big Horn	12 04:25 3 1 0 4 1-2 0-0 8-60 1-3-0-22 2-26	
Mountain Vi	iew 0 07:35 2 0 0 2 1-3 0-0 11-46 1-2-1-(-1) 2-10	

### Quickie Statistics (1st quarter) Big Horn vs Mountain View (Nov 15, 2014 at Laramie, Wyo.)

	BH	MV
Score	12	0
FIRST DOWNS	4	2
RUSHES-YARDS (NET)	8-60	11-46
PASSING YDS (NET)	22	-1
Passes Att-Comp-Int	3-1-0	2-1-1
TOTAL OFFENSE PLAYS-YARDS	11-82	13-45
Fumble Returns-Yards	0-0	0-0
Punt Returns-Yards	0-0	1-7
Kickoff Returns-Yards	1-7	2-32
Interception Returns-Yards	1-50	0-0
Punts (Number-Avg)	1-41.0	1-19.0
Fumbles-Lost	0-0	0-0
Penalties-Yards	2-26	2-10
Possession Time	04:25	07:35
Third-Down Conversions	1 of 2	1 of 3
Fourth-Down Conversions	0 of 0	0 of 0

**Mountain View** 

#### Big Horn

•						
Rushing	No. Gain Los	s Net TD Lg Avg	Rushing	No. Gain Los	s Net TD	Lg Avg
POWERS, Kerry		1 35 1 11 5.8	COVINGTON, Cade	5 27	0 27 0	15 5.4
MAYER, Christian	2 25	0 25 0 21 12.5	HOUSKEEPER, Aus.	6 20	1 19 0	8 3.2
<b>-</b> ·			<b>_</b> .			
Passing		Yds TD Long Sack	Passing		Yds TD Lo	ong Sack
POWERS, Collin	1-3-0	22 0 22 0	HOUSKEEPER, Aus.	1-2-1	-1 0	0 0
Receiving	No. Yards	TD Long	Receiving	No. Yards	TD Long	a
MAYER, Christian	1 22	0 22	COVINGTON, Cade	1 -1	_	5
Punting	No. Yds A	Avg Long In20 TB	Punting	No. Yds	Avg Long	In20 TB
POWERS, Collin	1 41 4	1.0 41 0 0	COVINGTON, Cade	1 19 1	9.0 19	0 0
Punt Returns	No. Yards	TD Long	Punt Returns	No. Yards	TD Long	1
			FLAKE, Caleb	1 7	0 7	7
Kick Returns	No. Yards	TD Long	Kick Returns	No. Yards	TD Lond	1
MAYER, Christian	1 7	0 7	FLAKE, Caleb	2 32	0 20	L
Tackles						
	UA-A Total		Tackles	UA-A Total		TFL
ROSSELOTT, Kaleb	4-2 6	0.0 0.0	HOUSKEEPER, Aus.	3-1 4	0.0	0.0
	4-2 6 1-2 3	0.0 0.0 0.0 0.0			0.0	
ROSSELOTT, Kaleb	4-2 6 1-2 3 2-0 2	0.0 0.0 0.0 0.0 0.0 0.0	HOUSKEEPER, Aus.	3-1 4	0.0	0.0
ROSSELOTT,Kaleb LUBE, Mason	4-2 6 1-2 3	0.0 0.0 0.0 0.0 0.0 0.0	HOUSKEEPER,Aus. HOUSKEEPER,Alex	3-1 4 2-1 3	0.0 0.0	0.0 0.0
ROSSELOTT,Kaleb LUBE, Mason POWERS, Kerry ALLEN, Garrett	4-2 6 1-2 3 2-0 2 1-1 2	0.0 0.0 0.0 0.0 0.0 0.0	HOUSKEEPER,Aus. HOUSKEEPER,Alex HEREFORD,Dalton	3-142-131-01	0.0 0.0 0.0	0.0 0.0 1.0 0.0
ROSSELOTT, Kaleb LUBE, Mason POWERS, Kerry ALLEN, Garrett <u>Otr Time</u>	4-2 6 1-2 3 2-0 2 1-1 2 Scoring Play	0.00.00.00.00.00.00.01.0	HOUSKEEPER,Aus. HOUSKEEPER,Alex HEREFORD,Dalton MORETTI, Nate	3-1 4 2-1 3 1-0 1 0-1 1	0.0 0.0 0.0	0.0 0.0 1.0 0.0 <b>V-H</b>
ROSSELOTT,Kaleb LUBE, Mason POWERS, Kerry ALLEN, Garrett	4-2         6           1-2         3           2-0         2           1-1         2           Scoring Play           BH - POWERS,	0.0 0.0 0.0 0.0 0.0 0.0	HOUSKEEPER, Aus. HOUSKEEPER, Alex HEREFORD, Dalton MORETTI, Nate	3-1 4 2-1 3 1-0 1 0-1 1 8-79 3:13	0.0 0.0 0.0	0.0 0.0 1.0 0.0

#### Play-by-Play Summary (2nd quarter) Big Horn vs Mountain View (Nov 15, 2014 at Laramie, Wyo.)

BI	g Horn vs Mountain view (Nov 15, 2014 at Laramie, Wyo.)	
2 E MV(22	Start of 2nd guarter, clock 12:00.	
3-5 MV 33 3-5 MV 33	COVINGTON, Cade rush for 1 yard to the MV34 (LUBE, Max;LUBE, Mason).	
4-4 MV 34	COVINGTON, Cade punt 52 yards to the BH14, out-of-bounds.	
	3 plays, 6 yards, 1:30	
BIG HORN drive st		
1-10 BH 14	POWERS, Collin pass incomplete to MAYER, Christian.	
2-10 BH 14 3-13 BH 11	POWERS, Collin rush for loss of 3 yards to the BH11 (IORG, Kale). Timeout Mountain View, clock 10:39.	
3-13 BH 11	MAYER, Christian rush for 6 yards to the BH17 (SNOW, Jake).	
4-7 BH 17	POWERS, Collin punt 36 yards to the MV47, downed.	
	3 plays, 3 yards, 0:59	
	drive start at 10:21.	
1-10 MV 47	HOUSKEEPER, Aus. rush for 4 yards to the BH49 (ROSSELOTT, Kaleb; POWERS, Kerry).	
2-6 BH 49	COVINGTON, Cade rush for 4 yards to the BH45 (ALLEN, Garrett; POWERS, Kerry).	20
3-2 BH 45 1-10 BH 41	HOUSKEEPER,Aus. rush for 4 yards to the BH41, 1ST DOWN MV (POWERS, Kerry). COVINGTON, Cade rush for 3 yards to the BH38 (LUBE, Max;LUBE, Mason).	R3
2-7 BH 38	HOUSKEEPER, Aus. rush for 9 yards to the BH29, 1ST DOWN MV (POWERS, Kerry).	R4
1-10 BH 29	HOUSKEEPER, Aus. rush for 5 yards to the BH24 (LUBE, Mason).	
2-5 BH 24	COVINGTON, Cade rush for 1 yard to the BH23 (ALLEN, Garrett).	
3-4 BH 23	Timeout Mountain View, clock 06:39.	
3-4 BH 23	PENALTY BH offside defense 5 yards to the BH18, 1ST DOWN MV.	X5
1-10 BH 18 2-1 BH 09	COVINGTON, Cade rush for 9 yards to the BH9 (MCCAFFERTY, N.). HOUSKEEPER,Aus. rush for 4 yards to the BH5, 1ST DOWN MV (POWERS, Kerry).	R6
1-G BH 05	HOUSKEEPER, Aus. rush for 5 yards to the BH0, clock 05:43, PENALTY MV holding 10 yards to	RO
	the BH15, NO PLAY.	
1-G BH 15	HOUSKEEPER, Aus. rush for 7 yards to the BH8 (RATTY, Andrew).	
2-G BH 08	HOUSKEEPER, Aus. rush for 8 yards to the BH0, TOUCHDOWN, clock 04:40.	
1-G BH 02	THORNTON, Ryan kick attempt good.	
	Big Horn 12, Mountain View 7 11 plays, 53 yards, 5:41	
	THORNTON, Ryan kickoff 58 yards to the BH2, MAYER, Christian return 15 yards to the BH17	
	(COVINGTON, Cade).	
BIG HORN drive st		
1-10 BH 17	POWERS, Kerry rush for 4 yards to the BH21 (HEREFORD, Dalton).	
2-6 BH 21	WILLIAMS, Colton rush for 1 yard to the BH22, fumble forced by HOUSKEEPER, Alex, fumble by	
	WILLIAMS,Colton recovered by MV IORG, Dusty at BH22. 2 plays, 5 yards, 0:54	
MOUNTAIN VIEW of	drive start at 03:46.	
1-10 BH 22	COVINGTON, Cade rush for 3 yards to the BH19 (MCCAFFERTY, N.).	
2-7 BH 19	HOUSKEEPER, Aus. rush for 1 yard to the BH18 (LUBE, Mason; POWERS, Kerry).	
3-6 BH 18	HOUSKEEPER, Aus. pass complete to FLAKE, Caleb for 6 yards to the BH12, 1ST DOWN MV	P7
1 10 00 12	(BEISHER, Brice).	R8
1-10 BH 12 1-G BH 02	COVINGTON, Cade rush for 12 yards to the BH0, 1ST DOWN MV, TOUCHDOWN, clock 01:57. THORNTON, Ryan kick attempt good.	ко
	Mountain View 14, Big Horn 12	
	4 plays, 22 yards, 1:49	
	THORNTON, Ryan kickoff 48 yards to the BH12, MAYER, Christian return 50 yards to the MV38	
<b>BIC HODN drive et</b>	(IORG, Dusty).	
BIG HORN drive st 1-10 MV 38	POWERS, Kerry rush for 4 yards to the MV34 (COVINGTON, Cade).	
2-6 MV 34	POWERS, Kerry rush for 10 yards to the MV24, 1ST DOWN BH (COVINGTON, Cade).	R5
1-10 MV 24	POWERS, Kerry rush for 2 yards to the MV22 (COVINGTON, Cade; KAMPMAN, Isaac).	
2-8 MV 22	POWERS, Collin pass complete to MAYER, Christian for 22 yards to the MVO, 1ST DOWN BH,	P6
	TOUCHDOWN, clock 00:39.	
1-G MV 02	BEISHER, Brice kick attempt good.	
	Big Horn 19, Mountain View 14 4 plays, 38 yards, 1:18	
	BEISHER, Brice kickoff 50 yards to the MV10, FLAKE, Caleb return 18 yards to the MV28	
	(WALKER, Travis).	
	drive start at 00:39.	
1-10 MV 28	HOUSKEEPER, Aus. rush for 7 yards to the MV35 (ROSSELOTT, Kaleb).	(-l-l-
2-3 MV 35	HOUSKEEPER, Aus. rush for 8 yards to the MV43, 1ST DOWN MV (POWERS, Kerry; ROSSELOTT, K	aieby.9
1-10 MV 43 1-10 MV 43	Timeout Mountain View, clock 00:21. HOUSKEEPER,Aus. pass incomplete to FLAKE, Caleb.	
2-10 MV 43	HOUSKEEPER, Aus. pass incomplete to FLAKE, Caleb.	
		_

- 2-10 MV 43 HOUSKEEPER, Aus. pass incomplete to FLAKE, Caleb.
- HOUSKEEPER, Aus. pass complete to FLAKE, Caleb for 4 yards to the MV47, COVINGTON, Cade 3-10 MV 43 P10 for 8 yards to the BH45, 1ST DOWN MV (KOBIELUSZ, Ryan).
- 1-10 BH 45 TEAM pass incomplete.
- HOUSKEEPER, Aus. pass complete to IORG, Dusty for 17 yards to the BH28, 1ST DOWN MV (LUBE, P11 2-10 BH 45

# Play-by-Play Summary (2nd quarter) Big Horn vs Mountain View (Nov 15, 2014 at Laramie, Wyo.)

	ax). d of half,	clock 00	0:00.								
					7 pla	ys, 4	4 yards	5, 0:39			
	EN	D OF 2n	d QL	JART	ER:	Big I	Horn 1	9, Mour	ntain View 1	4	
		Time		1st D	owns	;	Conve	rsions			
Quarter Summary	Score	Time Poss	R	1st D P	owns X	с ; Т	Conve 3rd	rsions 4th	Rushing	Passing	Penalties
<u>Quarter Summary</u> Big Horn	Score 7					с т 2			Rushing 7-24	Passing 1-2-0-22	Penalties 1-5

### Quickie Statistics (Halftime) Big Horn vs Mountain View (Nov 15, 2014 at Laramie, Wyo.)

	BH	MV
Score	19	14
FIRST DOWNS	6	11
RUSHES-YARDS (NET)	15-84	28-136
PASSING YDS (NET)	44	34
Passes Att-Comp-Int	5-2-0	8-4-1
TOTAL OFFENSE PLAYS-YARDS	20-128	36-170
Fumble Returns-Yards	0-0	0-0
Punt Returns-Yards	0-0	1-7
Kickoff Returns-Yards	3-72	3-50
Interception Returns-Yards	1-50	0-0
Punts (Number-Avg)	2-38.5	2-35.5
Fumbles-Lost	1-1	0-0
Penalties-Yards	3-31	3-20
Possession Time	07:36	16:24
Third-Down Conversions	1 of 3	4 of 7
Fourth-Down Conversions	0 of 0	0 of 0

**Mountain View** 

#### Big Horn

<b>_</b>		<b>_</b>			
Rushing	No. Gain Loss Net TD Lg Avg		No. Gain Loss		Lg Avg
POWERS, Kerry	10 56 1 55 1 11 5.5		16 77 1		9 4.8
MAYER, Christian	3 31 0 31 0 21 10.3	COVINGTON, Cade	12 60 0	) 60 1	15 5.0
WILLIAMS,Colton	1 1 0 1 0 1 1.0				
POWERS, Collin	1 0 3 -3 0 0 -3.0				
Passing	C-A-I Yds TD Long Sack	Passing	C-A-I Y	ds TD Lor	ng Sack
POWERS, Collin	2-5-0 44 1 22 0	HOUSKEEPER, Aus.	4-7-1		17 0
		TEAM	0-1-0	0 0	0 0
Receiving	No. Yards TD Long	Receiving	No. Yards	TD Long	
MAYER, Christian	2 44 1 22	FLAKE, Caleb	2 10	0 6	
		IORG, Dusty	1 17	0 17	
		COVINGTON, Cade	1 7	0 0	
Punting	No. Yds Avg Long In20 TB	Punting N	No. Yds A	vg Long I	n20 TB
POWERS, Collin	2 77 38.5 41 0 0	COVINGTON, Cade		5.5 52	1 0
Punt Returns	No. Yards TD Long		No. Yards	TD Long	
Punt Returns	No. Yards TD Long	Punt Returns	No. Yards 1 7	TD         Long           0         7	
Punt Returns Kick Returns	No. Yards TD Long No. Yards TD Long	FLAKE, Caleb	No. Yards 1 7 No. Yards		
	<u>u</u>	FLAKE, Caleb	1 7	0 7	
Kick Returns MAYER,Christian	<u>No. Yards TD Long</u> 3 72 0 50	FLAKE, Caleb Kick Returns FLAKE, Caleb	1 7 <u>No. Yards</u> 3 50	0 7 TD Long 0 20	
Kick Returns MAYER,Christian Tackles	No. Yards TD Long 3 72 0 50 UA-A Total Sacks TFL	FLAKE, Caleb <u>Kick Returns</u> FLAKE, Caleb <u>Tackles</u>	1 7 <u>No. Yards</u> 3 50 UA-A Total	0 7 <u>TD Long</u> 0 20 <u>Sacks</u>	TFL
Kick Returns MAYER,Christian Tackles POWERS, Kerry	No.         Yards         TD         Long           3         72         0         50           UA-A         Total         Sacks         TFL           5-4         9         0.0         0.0	FLAKE, Caleb <u>Kick Returns</u> FLAKE, Caleb <u>Tackles</u> HOUSKEEPER,Alex	1 7 <u>No. Yards</u> 3 50 <u>UA-A Total</u> 3-1 4	0 7 <u>TD Long</u> 0 20 <u>Sacks</u> 0.0	<b>TFL</b> 0.0
Kick Returns MAYER,Christian Tackles POWERS, Kerry ROSSELOTT,Kaleb	No.         Yards         TD         Long           3         72         0         50           UA-A         Total         Sacks         TFL           5-4         9         0.0         0.0           5-4         9         0.0         0.0           5-4         9         0.0         0.0	FLAKE, Caleb         Kick Returns       I         FLAKE, Caleb         Tackles       U         HOUSKEEPER,Alex         HOUSKEEPER,Aus.	1         7           No.         Yards           3         50           UA-A         Total           3-1         4           3-1         4	0 7 <u>TD Long</u> 0 20 <u>Sacks</u> 0.0 0.0	<b>TFL</b> 0.0 0.0
Kick Returns MAYER,Christian Tackles POWERS, Kerry ROSSELOTT,Kaleb LUBE, Mason	No.         Yards         TD         Long           3         72         0         50           UA-A         Total         Sacks         TFL           5-4         9         0.0         0.0           5-4         9         0.0         0.0           5-4         9         0.0         0.0           2-5         7         0.0         0.0	FLAKE, Caleb         Kick Returns         FLAKE, Caleb         Tackles       L         HOUSKEEPER,Alex         HOUSKEEPER,Alex.         COVINGTON, Cad	1         7           No.         Yards           3         50           UA-A         Total           3-1         4           3-1         4           3-1         4	0 7 <u>TD Long</u> 0 20 <u>Sacks</u> 0.0 0.0 0.0 0.0	<b>TFL</b> 0.0 0.0 0.0
Kick Returns MAYER,Christian Tackles POWERS, Kerry ROSSELOTT,Kaleb	No.         Yards         TD         Long           3         72         0         50           UA-A         Total         Sacks         TFL           5-4         9         0.0         0.0           5-4         9         0.0         0.0           5-4         9         0.0         0.0	FLAKE, Caleb         Kick Returns       I         FLAKE, Caleb         Tackles       U         HOUSKEEPER,Alex         HOUSKEEPER,Aus.	1         7           No.         Yards           3         50           UA-A         Total           3-1         4           3-1         4	0 7 <u>TD Long</u> 0 20 <u>Sacks</u> 0.0 0.0	<b>TFL</b> 0.0 0.0
Kick Returns MAYER,Christian Tackles POWERS, Kerry ROSSELOTT,Kaleb LUBE, Mason	No.         Yards         TD         Long           3         72         0         50           UA-A         Total         Sacks         TFL           5-4         9         0.0         0.0           5-4         9         0.0         0.0           5-4         9         0.0         0.0           2-5         7         0.0         0.0	FLAKE, Caleb         Kick Returns         FLAKE, Caleb         Tackles       L         HOUSKEEPER,Alex         HOUSKEEPER,Alex.         COVINGTON, Cad	1         7           No.         Yards           3         50           UA-A         Total           3-1         4           3-1         4           3-1         4	0 7 <u>TD Long</u> 0 20 <u>Sacks</u> 0.0 0.0 0.0 0.0	<b>TFL</b> 0.0 0.0 0.0
Kick Returns MAYER,Christian Tackles POWERS, Kerry ROSSELOTT,Kaleb LUBE, Mason ALLEN, Garrett	No.         Yards         TD         Long           3         72         0         50           UA-A         Total         Sacks         TFL           5-4         9         0.0         0.0           5-4         9         0.0         0.0           2-5         7         0.0         0.0           2-2         4         0.0         1.0	FLAKE, Caleb         Kick Returns         FLAKE, Caleb         Tackles       U         HOUSKEEPER,Alex         HOUSKEEPER,Aus.         COVINGTON, Cad         HEREFORD,Dalton	1         7           No.         Yards           3         50           UA-A         Total           3-1         4           3-1         4           3-1         4           2-0         2	0 7 <u>TD Long</u> 0 20 <u>Sacks</u> 0.0 0.0 0.0 0.0	<b>TFL</b> 0.0 0.0 0.0 1.0
Kick Returns MAYER,Christian Tackles POWERS, Kerry ROSSELOTT,Kaleb LUBE, Mason ALLEN, Garrett <u>Otr Time</u>	No.         Yards         TD         Long           3         72         0         50           UA-A         Total         Sacks         TFL           5-4         9         0.0         0.0           5-4         9         0.0         0.0           2-5         7         0.0         0.0           2-2         4         0.0         1.0           Scoring Play           BH - POWERS, Kerry 11 yd run (BEIS)	FLAKE, Caleb Kick Returns FLAKE, Caleb Tackles HOUSKEEPER,Alex HOUSKEEPER,Aus. COVINGTON, Cad HEREFORD,Dalton HEREFORD,Dalton	1 7 No. Yards 3 50 UA-A Total 3-1 4 3-1 4 3-1 4 2-0 2 -79 3:13	0 7 <u>TD Long</u> 0 20 <u>Sacks</u> 0.0 0.0 0.0 0.0	<b>TFL</b> 0.0 0.0 0.0 1.0 <b>V-H</b>
Kick ReturnsMAYER,ChristianTacklesPOWERS, KerryROSSELOTT,KalebLUBE, MasonALLEN, GarrettOtr1st08:47	No.         Yards         TD         Long           3         72         0         50           UA-A         Total         Sacks         TFL           5-4         9         0.0         0.0           5-4         9         0.0         0.0           2-5         7         0.0         0.0           2-2         4         0.0         1.0	FLAKE, Caleb Kick Returns FLAKE, Caleb Tackles UUSKEEPER,Alex HOUSKEEPER,Aus. COVINGTON, Cad HEREFORD,Dalton HEREFORD,Dalton HEREFORD,Dalton	1         7           No. Yards         3           3         50           UA-A Total         3-1           3-1         4           3-1         4           2-0         2           -79         3:13           tick failed)         3	0 7 <u>TD Long</u> 0 20 <u>Sacks</u> 0.0 0.0 0.0 0.0	<b>TFL</b> 0.0 0.0 0.0 1.0 <b>V-H</b> 6 - 0
Kick ReturnsMAYER, ChristianTacklesPOWERS, KerryROSSELOTT, KalebLUBE, MasonALLEN, GarrettOtr1st08:4700:50	No.         Yards         TD         Long           3         72         0         50           UA-A         Total         Sacks         TFL           5-4         9         0.0         0.0           5-4         9         0.0         0.0           2-5         7         0.0         0.0           2-2         4         0.0         1.0           Scoring Play         BH - POWERS, Kerry 11 yd run (BEISI         BH - LUBE, Mason 50 yd interception	FLAKE, Caleb         Kick Returns         FLAKE, Caleb         Tackles       L         HOUSKEEPER,Alex         HOUSKEEPER,Aus.         COVINGTON, Cad         HEREFORD,Dalton         HER, Brice kick failed), 8-         return (BEISHER, Brice k         DRNTON, Ryan kick), 11-	1         7           No. Yards         3           3         50           UA-A Total         3-1           3-1         4           3-1         4           2-0         2           -79         3:13           cick failed)         -53	0 7 TD Long 0 20 Sacks 0.0 0.0 0.0 0.0 0.0	<b>TFL</b> 0.0 0.0 1.0 <b>V-H</b> 6 - 0 12 - 0
Kick ReturnsMAYER, ChristianTacklesPOWERS, KerryROSSELOTT, KalebLUBE, MasonALLEN, GarrettOtrIst08:4700:502nd04:40	No.         Yards         TD         Long           3         72         0         50           UA-A         Total         Sacks         TFL           5-4         9         0.0         0.0           5-4         9         0.0         0.0           2-5         7         0.0         0.0           2-2         4         0.0         1.0           Scoring Play         BH - POWERS, Kerry 11 yd run (BEISI           BH - LUBE, Mason 50 yd interception         MV - HOUSKEEPER,Aus. 8 yd run (THOUSKEEPER)	FLAKE, Caleb         Kick Returns         FLAKE, Caleb         Tackles       L         HOUSKEEPER,Alex         HOUSKEEPER,Alex         HOUSKEEPER,Aus.         COVINGTON, Cad         HEREFORD,Dalton         HER, Brice kick failed), 8-         return (BEISHER, Brice k         DRNTON, Ryan kick), 11-         HORNTON, Ryan kick), 4-	1       7         No.       Yards         3       50         UA-A       Total         3-1       4         3-1       4         2-0       2         -79       3:13         cick failed)       -53         -53       5:41         -22       1:49	0 7 TD Long 0 20 Sacks 0.0 0.0 0.0 0.0 0.0	<b>TFL</b> 0.0 0.0 1.0 <b>V-H</b> 6 - 0 12 - 0 12 - 7

#### Play-by-Play Summary (3rd quarter) Big Horn vs Mountain View (Nov 15, 2014 at Laramie, Wyo.)

Start of 3rd quarter, clock 12:00.

BH ball on BH40.

BEISHER, Brice kickoff 48 yards to the MV12, FLAKE, Caleb return 17 yards to the MV29 (MCCAFFERTY, N.).

#### MOUNTAIN VIEW drive start at 12:00.

- 1-10 MV 29 HOUSKEEPER, Aus. rush for 2 yards to the MV31 (MCCAFFERTY, N.).
- 2-8 MV 31 HOUSKEEPER, Aus. rush for no gain to the MV31 (MCCAFFERTY, N.; ALLEN, Garrett).
- 3-8 MV 31 HOUSKEEPER, Aus. sacked for loss of 6 yards to the MV25 (MCCAFFERTY, N.), fumble by HOUSKEEPER, Aus. recovered by BH ALLEN, Garrett at MV25.

3 plays, minus 4 yards, 1:30

#### BIG HORN drive start at 10:30.

1-10 BH 28

- 1-10 MV 25 POWERS, Kerry rush for 2 yards to the MV23 (HOUSKEEPER, Aus.).
- 2-8 MV 23 POWERS, Collin pass incomplete to LUBE, Max.
- MV 23 POWERS, Collin pass incomplete to KOBIELUSZ, Ryan (HOUSKEEPER, Alex). 3-8
- MV 23 4-8 KITE, Seth sacked for loss of 8 yards to the MV31 (HOUSKEEPER, Aus.).

#### 4 plays, minus 6 yards, 0:43

3 plays, 5 yards, 1:55

#### MOUNTAIN VIEW drive start at 09:47.

- 1-10 MV 31 COVINGTON, Cade rush for 1 yard to the MV32 (BRADSHAW, Dalton; LUBE, Mason).
- 2-9 MV 32 HOUSKEEPER, Aus. rush for 1 yard to the MV33 (ALLEN, Garrett). 3-8
  - MV 33 HOUSKEEPER, Aus. rush for 3 yards to the MV36 (ALLEN, Garrett).
- MV 36 COVINGTON, Cade punt 32 yards to the BH32, MAYER, Christian return 3 yards to the BH35 4-5 (FLAKE, Caleb).

#### BIG HORN drive start at 07:52.

- 1-10 BH 35 POWERS, Kerry rush for no gain to the BH35 (KAMPMAN, Isaac; COVINGTON, Cade).
- 2-10 BH 35 POWERS, Collin pass incomplete to MAYER, Christian.
- POWERS, Collin pass complete to KOBIELUSZ, Ryan for 9 yards to the BH44, fumble forced by 3-10 BH 35 COVINGTON, Cade, fumble by KOBIELUSZ, Ryan recovered by BH MAYER, Christian at BH44.
- BH 44 POWERS, Collin punt 33 yards to the MV23, downed. 4-1 3 plays, 9 yards, 0:52

#### MOUNTAIN VIEW drive start at 07:00

1-10	MV 23	HOUSKEEPER, Aus. rush for no gain to the MV23, fumble by HOUSKEEPER, Aus. recovered by MV	
		HOUSKEEPER, Aus. at MV23.	
2-10	MV 23	COVINGTON, Cade rush for 2 yards to the MV25 (LUBE, Mason).	
3-8	MV 25	HOUSKEEPER, Aus. pass complete to FLAKE, Caleb for 10 yards to the MV35, 1ST DOWN MV,	P12
		out-of-bounds.	
1-10	MV 35	COVINGTON, Cade rush for 14 yards to the MV49, 1ST DOWN MV (POWERS, Kerry).	R13
1-10	MV 49	HOUSKEEPER, Aus. rush for 24 yards to the BH27, 1ST DOWN MV (WILLIAMS, Colton).	R14
1-10	BH 27	HOUSKEEPER, Aus. rush for 27 yards to the BH0, 1ST DOWN MV, TOUCHDOWN, clock 04:37.	R15
1-G	BH 02	COVINGTON, Cade rush attempt failed.	

#### Mountain View 20, Big Horn 19 6 plays, 77 yards, 2:23

THORNTON, Ryan kickoff 36 yards to the BH24, out-of-bounds, BH ball on BH35.

#### BIG HORN drive start at 04:37.

- POWERS, Kerry rush for 4 yards to the BH39 (HEREFORD, Dalton; HOUSKEEPER, Aus.). 1-10 BH 35
- BH 39 POWERS, Collin pass incomplete to MAYER, Christian. 2-6
- BH 39 POWERS, Collin pass incomplete to BEISHER, Brice. 3-6
- BH 39 POWERS, Collin punt 41 yards to the MV20, downed. 4-6

#### 3 plays, 4 yards, 0:53

#### MOUNTAIN VIEW drive start at 03:44.

- 1-10 MV 20 HOUSKEEPER, Aus. rush for 2 yards to the MV22 (ROSSELOTT, Kaleb).
- 2-8 MV 22 COVINGTON, Cade rush for 2 yards to the MV24 (LUBE, Mason).
- 3-6 MV 24 HOUSKEEPER, Aus. rush for 2 yards to the MV26 (RATTY, Andrew).
- 4-4 MV 26 COVINGTON, Cade punt 24 yards to the 50 yardline, WILLIAMS, Colton return 0 yards to the
  - 50 yardline, fumble by WILLIAMS, Colton recovered by BH RATTY, Andrew at MV44.

3 plays, 6 yards, 1:58

#### BIG HORN drive start at 01:46, BH ball on MV44.

- 1-10 MV 44 POWERS, Kerry rush for loss of 1 yard to the MV45 (COVINGTON, Cade; HOUSKEEPER, Aus.).
- 2-11 MV 45 POWERS, Kerry rush for 3 yards to the MV42 (KAMPMAN, Isaac; IORG, Dusty).
- POWERS, Collin pass incomplete to MAYER, Christian (HOUSKEEPER, Aus.). 3-8 MV 42
- 4-8 MV 42 POWERS, Collin punt 42 yards to the MVO, touchback.
  - 3 plays, 2 yards, 1:21

#### MOUNTAIN VIEW drive start at 00:25.

1-10 MV 20	HOUSKEEPER, Aus. rush for 2 yards to the MV22 (ROSSELOTT, Kaleb; POWERS, Kerry).
	END OF 3rd QUARTER: Mountain View 20, Big Horn 19

# Play-by-Play Summary (3rd quarter) Big Horn vs Mountain View (Nov 15, 2014 at Laramie, Wyo.)

		Time		1st D	owns	5	Convers	sions			
Quarter Summary	Score	Poss	R	Р	Х	Т	3rd	4th	Rushing	Passing	Penalties
Big Horn	0	03:49	0	0	0	0	0-4	0-1	6-0	1-7-0-9	0-0
Mountain View	6	08:11	3	1	0	4	1-4	0-0	15-76	1-1-0-10	0-0

### Quickie Statistics (3rd quarter) Big Horn vs Mountain View (Nov 15, 2014 at Laramie, Wyo.)

	BH	MV
Score	19	20
FIRST DOWNS	6	15
RUSHES-YARDS (NET)	21-84	43-212
PASSING YDS (NET)	53	44
Passes Att-Comp-Int	12-3-0	9-5-1
TOTAL OFFENSE PLAYS-YARDS	33-137	52-256
Fumble Returns-Yards	0-0	0-0
Punt Returns-Yards	2-9	1-7
Kickoff Returns-Yards	3-72	4-67
Interception Returns-Yards	1-50	0-0
Punts (Number-Avg)	5-38.6	4-31.8
Fumbles-Lost	3-1	2-1
Penalties-Yards	3-31	3-20
Possession Time	11:25	24:35
Third-Down Conversions	1 of 7	5 of 11
Fourth-Down Conversions	0 of 1	0 of 0

**Mountain View** 

#### Big Horn

5														
Rushing		No. G	ain Los	s Ne	et TD	Lg Av	g	Rushing	No. C	Gain Los	s Ne	et TD	Lg A	٩vg
POWERS, K	Kerry	15	65	26	3 1	11 4.	2	HOUSKEEPER, Aus.	27	140	7 13	32	27	4.9
MAYER, Chr		3	31	03	1 0	21 10.	3	COVINGTON, Cade	16	79	0 7	9 1	15	4.9
WILLIAMS,	Colton	1			1 0	1 1.	0							
POWERS, C		1			3 0	0 -3.	0							
Passing		C-A	۱-۱ ۱	/ds <sup>-</sup>	TD Lo	ng Sac	k	Passing	C-/	A-I `	Yds 🛛	TD Lor	ng Sa	ack
POWERS, C	Collin	3-12	2-0	53	1	22	0	HOUSKEEPER, Aus.	5-8	3-1	44	-	17	1
KITE, Seth		0-0	-0	0	0	0	1	TEAM	0-1	1-0	0	0	0	0
Receiving		No.	Yards	TD	Long	a		Receiving	No.	Yards	TD	Long		
MAYER, Chr		2	44	1	22			FLAKE, Caleb	3	20	0	10		
KOBIELUSZ		1	9	0	C	9		IORG, Dusty	1	17	0	17		
								COVINGTON, Cade	1	7	0	0		
Punting		No.	Yds A			In20 1	<u>ГВ</u>	Punting	No.	Yds /	Avg L		n20	<u>TB</u>
POWERS, C	Collin	5	193 3	8.6	42	0	1	COVINGTON, Cade	4	127 3	31.8	52	1	0
Punt Retu	irns	No.	Yards	TD	Long	1		Punt Returns	No.	Yards	TD	Long		
WILLIAMS,	Colton	1	6	0	C			FLAKE, Caleb	1	7	0	7		
MAYER,Chr	ristian	1	3	0	3	3								
Kick Retu	rns	No.	Yards	TD	Long			Kick Returns	No.	Yards	TD	Long		
MAYER,Chr		3	72	0	50			FLAKE, Caleb	4	67	0	20		
	lotian	Ũ	· <b>-</b>							0,	U			
Tackles		UA-A			cks	TFL		Tackles	UA-A			cks	TFL	
POWERS, K		6-5	11		0.0	0.0		HOUSKEEPER, Aus.	5-3	8		1.0	1.5	
ROSSELOT			11		0.0	0.0		COVINGTON, Cad	4-3			0.0	0.5	
LUBE, Maso		4-6	10		0.0	0.0		HOUSKEEPER, Alex	3-1	4		0.0	0.0	
ALLEN, Gar	rrett	4-3	7		0.0	1.0		HEREFORD, Dalton	2-1	3		0.0	1.0	
Qtr T	ime	Scoring	a Plav										V-H	
				Kerrv	/ 11 vd	run (BE	ISHE	R, Brice kick failed),	8-79	3:13			6 - 0	
								turn (BEISHER, Brice					12 -	
								NTON, Ryan kick), 1					12 -	
								RNTON, Ryan kick),					12 - 1	
								in (BEISHER, Brice kick), 4-3					19 - 1	
								INGTON, Cade rush		, 6-77 2	:23		19 - 2	
						-								

#### Play-by-Play Summary (4th quarter) Big Horn vs Mountain View (Nov 15, 2014 at Laramie, Wyo.)

2-8	MV 22	Start of 4th quarter, clock 12:00.	
2-8	MV 22	COVINGTON, Cade rush for 6 yards to the MV28 (MCCAFFERTY, N.; WILLIAMS, Colton).	
3-2	MV 28	HOUSKEEPER, Aus. rush for 4 yards to the MV32, 1ST DOWN MV (MCCAFFERTY, N.).	R16
1-10	MV 32	HOUSKEEPER, Aus. rush for 4 yards to the MV36 (LUBE, Mason).	
2-6	MV 36	HOUSKEEPER, Aus. rush for 11 yards to the MV47, 1ST DOWN MV (LUBE, Mason).	R17
1-10	MV 47	HOUSKEEPER, Aus. rush for 4 yards to the BH49 (LUBE, Max).	
2-6	BH 49	COVINGTON, Cade rush for 2 yards to the BH47 (POWERS, Kerry).	
3-4	BH 47	HOUSKEEPER, Aus. pass complete to FLAKE, Caleb for 26 yards to the BH21, 1ST DOWN MV	P18
		(WILLIAMS, Colton)	
1-10	BH 21	HOUSKEEPER,Aus. rush for 3 yards to the BH18 (MCCAFFERTY, N.; LUBE, Mason).	
2-7	BH 18	COVINGTON, Cade rush for 7 yards to the BH11, 1ST DOWN MV (LUBE, Max; BEISHER, Brice).	R19
1-10	BH 11	HOUSKEEPER, Aus. rush for no gain to the BH11 (POWERS, Kerry).	
2-10	BH 11	COVINGTON, Cade rush for 11 yards to the BH0, 1ST DOWN MV, TOUCHDOWN, clock 07:17.	R20
1-G	BH 02	HOUSKEEPER,Aus. rush attempt good.	
		Mountain View 28, Big Horn 19	
		12 plays, 80 yards, 5:08	
		THORNTON, Ryan kickoff 30 yards to the BH30, out-of-bounds, BH ball on BH35.	
G HORN	drive start a	t 07·17	

#### BIG HORN drive start at 07:17. 1-10 BH 35 PENALTY BH false start 5 yards to the BH30. MAYER, Christian rush for 1 yard to the BH31 (IORG, Dusty). 1-15 BH 30 2-14 BH 31 POWERS, Collin pass incomplete to MAYER, Christian. 3-14 BH 31 POWERS, Collin pass complete to MAYER, Christian for 16 yards to the BH47, 1ST DOWN BH Ρ7 (COVINGTON, Cade). 1-10 BH 47 POWERS, Collin pass incomplete to MCCAFFERTY, N... 2-10 BH 47 POWERS, Collin pass complete to KITE, Seth for 9 yards to the MV44 (SNOW, Jake). MV 44 MCCAFFERTY, N. rush for loss of 3 yards to the MV47 (KAMPMAN, Isaac; COVINGTON, Cade). 3-1 MV 47 4-4 POWERS, Collin pass intercepted by IORG, Dusty at the MV42, IORG, Dusty return 4 yards to the MV46 (WILLIAMS, Colton). 7 plays, 18 yards, 1:32 MOUNTAIN VIEW drive start at 05:45. 1-10 MV 46 COVINGTON, Cade rush for 2 yards to the MV48 (RATTY, Andrew; LUBE, Mason). 2-8 MV 48 Timeout Big Horn, clock 05:40. 2-8 MV 48 HOUSKEEPER, Aus. rush for 7 yards to the BH45 (POWERS, Kerry). COVINGTON, Cade rush for 5 yards to the BH40, 1ST DOWN MV (POWERS, Kerry). 3-1 BH 45 R21 1-10 BH 40 HOUSKEEPER, Aus. rush for 7 yards to the BH33 (MCCAFFERTY, N.). COVINGTON, Cade rush for 3 yards to the BH30, 1ST DOWN MV (POWERS, Kerry; MCCAFFERTY, N.)R22 2-3 BH 33 1-10 BH 30 Timeout Big Horn, clock 03:59. 1-10 BH 30 PENALTY MV illegal procedure 5 yards to the BH35. 1-15 BH 35 COVINGTON, Cade rush for 12 yards to the BH23 (MAYER, Christian; RATTY, Andrew). 2-3 BH 23 HOUSKEEPER, Aus. rush for no gain to the BH23 (MCCAFFERTY, N.). 3-3 BH 23 Timeout Big Horn, clock 03:00.

3-3 BH 23 COVINGTON, Cade rush for 1 yard to the BH22 (MCCAFFERTY, N.; POWERS, Kerry).

4-2 BH 22 HOUSKEEPER, Aus. rush for 4 yards to the BH18, 1ST DOWN MV (LUBE, Max).

R23

1-10 BH 18 COVINGTON, Cade rush for 2 yards to the BH16 (LUBE, Max; ALLEN, Garrett).

2-8 BH 16 HOUSKEEPER, Aus. rush for no gain to the BH16 (POWERS, Kerry).

3-8 BH 16 PENALTY MV illegal procedure 5 yards to the BH21.

3-13 BH 21 TEAM rush for loss of 4 yards to the BH25.

End of game, clock 00:00.

#### 12 plays, 29 yards, 5:45 FINAL SCORE: Mountain View 28, Big Horn 19

		Time		1st D	owns	5	Conve	rsions			
Quarter Summary	Score	Poss	R	Р	Х	Т	3rd	4th	Rushing	Passing	Penalties
Big Horn	0	01:32	0	1	0	1	1-2	0-1	2-(-2)	2-5-1-25	1-5
Mountain View	8	10:28	7	1	0	8	3-5	1-1	22-91	1-1-0-26	2-10

### Quickie Statistics (4th quarter) Big Horn vs Mountain View (Nov 15, 2014 at Laramie, Wyo.)

	BH	MV
Score	19	28
FIRST DOWNS	7	23
RUSHES-YARDS (NET)	23-82	65-303
PASSING YDS (NET)	78	70
Passes Att-Comp-Int	17-5-1	10-6-1
TOTAL OFFENSE PLAYS-YARDS	40-160	75-373
Fumble Returns-Yards	0-0	0-0
Punt Returns-Yards	2-9	1-7
Kickoff Returns-Yards	3-72	4-67
Interception Returns-Yards	1-50	1-4
Punts (Number-Avg)	5-38.6	4-31.8
Fumbles-Lost	3-1	2-1
Penalties-Yards	4-36	5-30
Possession Time	12:57	35:03
Third-Down Conversions	2 of 9	8 of 16
Fourth-Down Conversions	0 of 2	1 of 1

**Mountain View** 

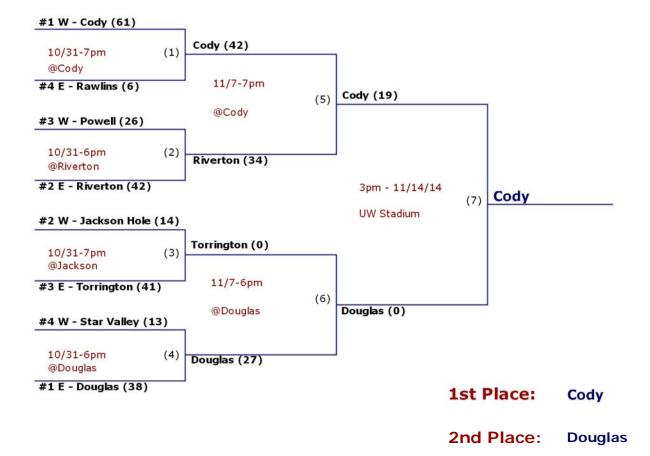
#### **Big Horn**

Rushing	No. Gain Loss Net TD Lg Avg	Rushing No. Gain Loss Net 1	D Lg Avg
POWERS, Kerry	15 65 2 63 1 11 4.2	HOUSKEEPER,Aus. 38 184 7 177	2 27 4.7
MAYER, Christian	4 32 0 32 0 21 8.0	COVINGTON, Cade 26 130 0 130	2 15 5.0
WILLIAMS,Colton	1 1 0 1 0 1 1.0	TEAM 1 0 4 -4	0 0 -4.0
POWERS, Collin	1 0 3 -3 0 0 -3.0		
-			
Passing	C-A-I Yds TD Long Sack	Passing C-A-I Yds TD	Long Sack
POWERS, Collin	5-17-1 78 1 22 0	HOUSKEEPER, Aus. 6-9-1 70 0	26 1
KITE, Seth	0-0-0 0 0 1	TEAM 0-1-0 0 0	0 0
·			
Receiving	No. Yards TD Long	Receiving No. Yards TD Lo	ong
MAYER, Christian	3 60 1 22	FLAKE, Caleb 4 46 0	26
KITE, Seth	1 9 0 9	IORG, Dusty 1 17 0	17
KOBIELUSZ, Ryan	1 9 0 9	COVINGTON, Cade 1 7 0	0
Punting	No. Yds Avg Long In20 TB	Punting No. Yds Avg Long	g In20 TB
POWERS, Collin	5 193 38.6 42 0 1	COVINGTON, Cade 4 127 31.8 5	
Punt Returns	No. Yards TD Long	Punt Returns No. Yards TD Lo	ng
WILLIAMS, Colton	1 6 0 0	FLAKE, Caleb 1 7 0	7
MAYER, Christian	1 3 0 3		
Kick Returns	No. Yards TD Long	Kick Returns No. Yards TD Lo	ong
MAYER, Christian	3 72 0 50	FLAKE, Caleb 4 67 0	20
Tackles	UA-A Total Sacks TFL	Tackles UA-A Total Sacks	TFL
POWERS, Kerry	11-7 18 0.0 0.0	COVINGTON, Cad 5-4 9 0.0	1.0
LUBE, Mason	6-8 14 0.0 0.0	HOUSKEEPER, Aus. 5-3 8 1.0	1.5
MCCAFFERTY, N.	8-5 13 1.0 1.0	HOUSKEEPER, Alex 3-1 4 0.0	0.0
ROSSELOTT, Kalel	o 6-5 11 0.0 0.0	IORG, Dusty 2-2 4 0.0	0.0
		,	
Qtr Time	Scoring Play		V-H
1st 08:47	BH - POWERS, Kerry 11 yd run (BEISH	ER, Brice kick failed), 8-79 3:13	6 - 0
00:50	BH - LUBE, Mason 50 yd interception re		12 - 0
2nd 04:40	MV - HOUSKEEPER, Aus. 8 yd run (THO		12 - 7
01:57	MV - COVINGTON, Cade 12 yd run (TH		12 - 14
00:39	BH - MAYER, Christian 22 yd pass from POWERS, Col		19 - 14
3rd 04:37	MV - HOUSKEEPER, Aus. 27 yd run (CO		19 - 20
4th 07:17	MV - COVINGTON, Cade 11 yd run (HO		19 - 28
			., 20



# 2014 State 3A Football Championship Bracket





#### Scoring Summary (Final) The Automated ScoreBook Douglas vs Cody (Nov 14, 2014 at Laramie, Wyo.)

Douglas (9-2) vs. Cody (10-1) Date: Nov 14, 2014 • Site: Laramie, Wyo. • Stadium: War Memorial Stadium Attendance:

Score by Quarters	1	2	3	4	Total
Douglas	0	0	0	0	0
Cody	0	7	6	6	19

Qtr Time Scoring Play	V-H
2nd 02:51 CO - MYERS, Carter 7 yd run (BEAUDRIE, John kick), 15-71 5:58	0 - 7
3rd 02:32 CO - MYERS, Cameron 7 yd run (MYERS, Carter kick failed), 8-81 3:13	0 - 13
4th 09:01 CO - RIVERA, Noah 2 yd run (RIVERA, Noah rush failed), 8-42 3:02	0 - 19

Kickoff time: 3 p.m. • End of Game: 5 p.m. • Total elapsed time: 2:00 Officials: Referee: John Cundall; Umpire: Chris Schutz; Linesman: Tyler Spear; Line judge: Todd Pearson; Back judge: Lane Buchanan; Temperature: 35F • Wind: 5-10 • Weather:

### Participation Report (Final) The Automated ScoreBook Douglas vs Cody (Nov 14, 2014 at Laramie, Wyo.)

#### Douglas

Cody

Pos	##	OFFENSE	Pos	##	OFFENSE
OT	67	HOOKER, Cody	QB	7	HINZE, Blake
OT	61	MCREYNOLDS,Colt	OT	77	SCHULTE, Jorden
G	52	GRAY, Tristan	OG	62	FLICKINGER, Ben
G	79	FOSTER, Bohan	С	68	OILAR, Malik
С	59	BOLINGER, Chris	OG	74	ROBINSON, D.
WR	22	BROOKS, Blake	OT	75	MCCLURE, Cap
WR	14	GAMBLE, Tanner	RB	34	MYERS, Carter
WR	15	LEMAN, Justin	ΤE	5	RIVERA, Noah
RB	9	HAMAN, Colter	WR	33	BOWER, Jackson
RB	8	BURGENER, Dalton	WR	19	BEAUDRIE, John
QB	2	LARSON, Ty	RB	32	MYERS, Cameron
Pos	##	DEFENSE	Pos	##	DEFENSE
Pos NG	<i>##</i> 8	DEFENSE BURGENER,Dalton	Pos DE	## 77	DEFENSE SCHULTE, Jorden
-		BURGENER, Dalton	-		
NG	8		DE	77	SCHULTE, Jorden
NG DE	8 99	BURGENER,Dalton PARKS, Bay	DE DT	77 58	SCHULTE, Jorden STROUD, Marc MCCLURE, Cap
NG DE DE	8 99 11	BURGENER,Dalton PARKS, Bay WEBER, Haize	DE DT DT	77 58 75	SCHULTE, Jorden STROUD, Marc
NG DE DE LB	8 99 11 7	BURGENER,Dalton PARKS, Bay WEBER, Haize WILLOX, James	DE DT DT DE	77 58 75 62	SCHULTE, Jorden STROUD, Marc MCCLURE, Cap FLICKINGER, Ben MYERS, Carter
NG DE DE LB LB	8 99 11 7 15	BURGENER,Dalton PARKS, Bay WEBER, Haize WILLOX, James LEMAN, Justin	DE DT DT DE LB	77 58 75 62 34	SCHULTE, Jorden STROUD, Marc MCCLURE, Cap FLICKINGER, Ben
NG DE DE LB LB LB	8 99 11 7 15 9	BURGENER, Dalton PARKS, Bay WEBER, Haize WILLOX, James LEMAN, Justin HAMAN, Colter KING, Brandon	DE DT DT DE LB LB	77 58 75 62 34 32	SCHULTE, Jorden STROUD, Marc MCCLURE, Cap FLICKINGER, Ben MYERS, Carter MYERS, Cameron
NG DE DE LB LB LB C	8 99 11 7 15 9 24 6	BURGENER, Dalton PARKS, Bay WEBER, Haize WILLOX, James LEMAN, Justin HAMAN, Colter KING, Brandon HAMAN, Hunter	DE DT DT DE LB LB CB	77 58 75 62 34 32 84	SCHULTE, Jorden STROUD, Marc MCCLURE, Cap FLICKINGER, Ben MYERS, Carter MYERS, Cameron FEUSNER,Brayden RIVERA, Noah
NG DE LB LB LB C C	8 99 11 7 15 9 24 6 25	BURGENER, Dalton PARKS, Bay WEBER, Haize WILLOX, James LEMAN, Justin HAMAN, Colter KING, Brandon HAMAN, Hunter GEORGE, Lane	DE DT DE LB LB CB S	77 58 75 62 34 32 84 5 19	SCHULTE, Jorden STROUD, Marc MCCLURE, Cap FLICKINGER, Ben MYERS, Carter MYERS, Cameron FEUSNER,Brayden RIVERA, Noah BEAUDRIE, John
NG DE DE LB LB LB C	8 99 11 7 15 9 24 6	BURGENER, Dalton PARKS, Bay WEBER, Haize WILLOX, James LEMAN, Justin HAMAN, Colter KING, Brandon HAMAN, Hunter	DE DT DT DE LB LB CB	77 58 75 62 34 32 84 5	SCHULTE, Jorden STROUD, Marc MCCLURE, Cap FLICKINGER, Ben MYERS, Carter MYERS, Cameron FEUSNER,Brayden RIVERA, Noah

Douglas: 4-LOCKE, Alex, 10-PITT, Gage, 19-LEUTHEN, Brett.

Cody: 29-ROYER, Austin, 52-BRONNENBERG, T., 78-VAUGHN, Dominic.

# Team Statistics (Final) The Automated ScoreBook Douglas vs Cody (Nov 14, 2014 at Laramie, Wyo.)

	DO	CO
FIRST DOWNS	7	16
Rushing	5	14
Passing	2	2
Penalty	0	0
NET YARDS RUSHING	74	281
Rushing Attempts	25	55
Average Per Rush	3.0	5.1
Rushing Touchdowns	0	3
Yards Gained Rushing	105	305
Yards Lost Rushing	31	24
NET YARDS PASSING	63	38
Completions-Attempts-Int	4-14-1	3-3-0
Average Per Attempt	4.5	12.7
Average Per Completion	15.8	12.7
Passing Touchdowns	0	0
TOTAL OFFENSE YARDS	137	319
Total offense plays	39	58
Average Gain Per Play	3.5	5.5
Fumbles: Number-Lost	1-1	2-0
Penalties: Number-Yards	6-40	10-78
PUNTS-YARDS	5-166	3-125
Average Yards Per Punt	33.2	41.7
Net Yards Per Punt	30.0	41.0
Inside 20	1	0
50+ Yards	0	0
Touchbacks	0	0
Fair catch	0	0
KICKOFFS-YARDS	1-36	4-160
Average Yards Per Kickoff	36.0	40.0
Net Yards Per Kickoff	29.0	34.0
Touchbacks	0	0
Punt returns: Number-Yards-TD	2-2-0	2-16-0
Average Per Return	1.0	8.0
Kickoff returns: Number-Yds-TD	4-24-0	1-7-0
Average Per Return	6.0	7.0
Interceptions: Number-Yds-TD	0-0-0	1-8-0
Fumble Returns: Number-Yds-TD	0-0-0	0-0-0
Miscellaneous Yards	0	0
Possession Time	20:18	27:42
1st Quarter	9:18	2:42
2nd Quarter	2:51	9:09
3rd Quarter	7:14	4:46
4th Quarter	0:55	11:05
Third-Down Conversions	3 of 10	7 of 10
Fourth-Down Conversions	1 of 1	0 of 1
Red-Zone Scores-Chances	0-1	3-4
Touchdowns	0-1	3-4
Field goals	0-1	0-4
Sacks By: Number-Yards	2-6	4-27
PAT Kicks	0-0	4-27
Field Goals	0-0	0-0
Points off turnovers	0-1	0-0
	0	0

### Individual Statistics (Final) The Automated ScoreBook Douglas vs Cody (Nov 14, 2014 at Laramie, Wyo.)

### Douglas

### Cody

RushingNo. Gain LossNetTDLgAvgHAMAN, Colter1145441093.7BURGENER, Dalton4270270156.8LEMAN, Justin1505055.0HAMAN, Hunter1404044.0PARKS, Bay1202022.0LOCKE, Alex100000.0WEBER, Haize62227-5016-0.8Totals2510531740163.0	RushingNo. Gain LossNetTDLgAvgMYERS, Carter2823902391218.5PEHRINGER, Tate4240240116.0RIVERA, Noah7213181112.6MYERS, Cameron415015173.8TEAM204-400-2.0HINZE, Blake10617-1103-1.1Totals55305242813215.1
PassingC-A-IYdsTDLongSackWEBER, Haize4-14-1630354Totals4-14-1630354	Passing         C-A-I         Yds         TD         Long         Sack           HINZE, Blake         3-3-0         38         0         17         2           Totals         3-3-0         38         0         17         2
ReceivingNo.YardsTDLongHAMAN, Hunter135035LEMAN, Justin112012BURGENER, Dalton1909HAMAN, Colter1707Totals463035	ReceivingNo.YardsTDLongFEUSNER,Brayden117017MYERS, Cameron112012BEAUDRIE, John1909Totals338017
PuntingNo.YdsAvgLongIn20TBWILLOX, James516633.24510Totals516633.24510	PuntingNo.YdsAvgLongIn20TBMYERS, Carter312541.74600Totals312541.74600
Punt         Kickoff         Intercept           Returns         No Yds         Lg No Yds         Lg No Yds         Lg No Yds         Lg           PITT, Gage         2         2         0 <td>Punt         Kickoff         Intercept           Returns         No         Yds         Lg         No         Yds         No         Yds         Lg         No         Yds         No         Yds         No         Yds         <thyds< <="" td=""></thyds<></td>	Punt         Kickoff         Intercept           Returns         No         Yds         Lg         No         Yds         No         Yds         Lg         No         Yds         No         Yds         No         Yds         Yds <thyds< <="" td=""></thyds<>
Field goalsOtrTimeDistResultLEUTHEN, Brett1st00:3639 yardsMissed	Field goals Qtr Time Dist Result
Kickoffs No. Yards Avg TB OB LEUTHEN, Brett 1 36 36.0 0 0	Kickoffs No. Yards Avg TB OB MYERS, Carter 4 160 40.0 0 0
All-purposeRunRcvKRPRIRTotalHAMAN, Colter41700048HAMAN, Hunter43500039BURGENER, Dalton27900036WILLOX, James00190019	All-purposeRunRcvKRPRIRTotalMYERS, Carter2390000239PEHRINGER, Tate24070031MYERS, Cameron151200027BEAUDRIE, John09016025

FUMBLES: Douglas-WILLOX, James 1-1. Cody-HINZE, Blake 2-0.

### Defensive Statistics (Final) The Automated ScoreBook Douglas vs Cody (Nov 14, 2014 at Laramie, Wyo.)

# Douglas	Solo	Ast	Total S	Sacks-Yds	TFL-Yds	FF	FR-Yds	Int-Yds	BrUp	Blks	QBH
25 GEORGE, Lane	6	5	11	-	-	-	-	-	-	-	-
6 HAMAN, Hunter	7	3	10	-	2.0-3	-	-	-	-	-	-
9 HAMAN, Colter	6	2	8	-	-	-	-	-	-	-	-
7 WILLOX, James	4	3	7	-	1.0-1	-	-	-	-	-	-
24 KING, Brandon	3	4	7	-	1.0-1	-	-	-	-	-	-
99 PARKS, Bay	2	5	7	-	0.5-2	-	-	-	-	-	-
15 LEMAN, Justin	3	3	6	1.0-1	2.0-7	-	-	-	-	-	-
4 LOCKE, Alex	4	1	5	1.0-5	1.0-5	-	-	-	-	-	-
8 BURGENER, Dalton	2	1	3	-	-	-	-	-	-	-	-
14 GAMBLE, Tanner	1	2	3	-	-	-	-	-	-	-	-
22 BROOKS, Blake	1	1	2	-	-	-	-	-	-	-	-
67 HOOKER, Cody	0	2	2	-	0.5-1	-	-	-	-	-	-
79 FOSTER, Bohan	1	0	1	-	-	-	-	-	-	-	_
Totals	40	32	72	2.0-6	8.0-20	0	0-0	0-0	0	0	0
# Cody	Solo	Ast		Sacks-Yds	TFL-Yds	FF	FR-Yds	Int-Yds	BrUp	Blks	QBH
34 MYERS, Carter	4	4	8	1.0-10	1.0-10	-	-	-	1	-	-
7 HINZE, Blake	5	1	6	-	-	-	-	1-8	-	-	-
32 MYERS, Cameron	4	2	6	-	1.0-1	-	-	-	-	-	-
75 MCCLURE, Cap	3	3	6	1.0-5	2.5-8	-	-	-	-	-	-
84 FEUSNER, Brayden	0	4	4	-	0.5-0	-	-	-	-	-	-
22 PEHRINGER, Tate	2	1	3	-	-	-	-	-	-	-	-
77 SCHULTE, Jorden	1	1	2	1.0-4	1.0-4	-	-	-	-	-	-
62 FLICKINGER, Ben	1	1	2	1.0-8	1.0-8	-	-	-	-	-	-
29 ROYER, Austin	1	0	1	-	-	-	-	-	-	-	-
33 BOWER, Jackson	1	0	1	-	-	-	-	-	-	-	-
52 BRONNENBERG, T.	1	0	1	-	-	-	-	-	-	-	-
68 OILAR, Malik	0	1	1	-	-	-	-	-	-	-	-
19 BEAUDRIE, John	0	1	1	-	-	-	-	-	-	-	-
5 RIVERA, Noah	0	1	1	-	-	-	-	-	-	-	-
78 VAUGHN, Dominic	0	0	0	-	-	-	1-0	-	-	-	-
Totals	23	20	43	4.0-27	7.0-31	0	1-0	1-8	1	0	0

# Drive Chart (By Team) (Final) The Automated ScoreBook Douglas vs Cody (Nov 14, 2014 at Laramie, Wyo.)

	Drive Started					Driv	Consum	ned	
Team	Qtr	Spot	Time	Obtained	Spot	Time	How lost	PI - Yds	TOP
DO	1st	D21	12:00	Kickoff	C48	08:50	Punt	7 - 31	3:10
DO		D26	06:44	Punt	C22	00:36	Missed FG	12 - 52	6:08.
DO	2nd	D30	10:34	Punt	D28	08:49	Punt	3 - (2)	1:45
DO		D38	02:51	Kickoff	D37	01:45	Interception	2 - (1)	1:06
DO	3rd	D36	10:30	Punt	C36	05:45	Punt	9 - 28	4:45
DO		D13	02:32	Kickoff	D10	00:03	Punt	3 - (3)	2:29
DO	4th	D32	09:01	Kickoff	D32	09:01	Fumble	0 - 0	0:00
DO		D36	06:31	Downs	D28	05:36	Punt	4 - (8)	0:55

	1st	2nd	3rd	4th	1st	2nd	
Douglas	Qtr	Qtr	Qtr	Qtr	Half	Half	Total
Time of possession	09:18	02:51	07:14	00:55	12:09	08:09	20:18
3rd down conversions	1-4	0-1	2-4	0-1	1-5	2-5	3-10
Average field position	D23	D34	D24	D36	D28	D28	D28
4th down conversions	1-1	0-0	0-0	0-0	1-1	0-0	1-1

Drive Started						Driv	e Ended	Consumed	
Team	Qtr	Spot	Time	Obtained	Spot	Time	How lost	PI - Yds	TOP
CO	1st	C22	08:50	Punt	C30	06:44	Punt	3 - 8	2:06
CO		C20	00:36	Missed FG	C26	10:34	Punt	3 - 6	2:02
CO	2nd	C29	08:49	Punt	D00	02:51	*TOUCHDOWN	15 - 71	5:58.
CO		C49	01:45	Interception	C47	00:00	End of half	4 - (2)	1:45
СО	3rd	C31	12:00	Kickoff	C29	10:30	Punt	3 - (2)	1:30
CO		C19	05:45	Punt	D00	02:32	*TOUCHDOWN	8 - 81	3:13.
СО		D42	00:03	Punt	D00	09:01	*TOUCHDOWN	8 - 42	3:02.
СО	4th	D32	09:01	Fumble	D36	06:31	Downs	4 - (4)	2:30
СО		C30	05:36	Punt	D07	00:00	End of half	10 - 63	5:36.

	1st	2nd	3rd	4th	1st	2nd	
Cody	Qtr	Qtr	Qtr	Qtr	Half	Half	Total
Time of possession	02:42	09:09	04:46	11:05	11:51	15:51	27:42
3rd down conversions	0-1	3-4	0-0	4-5	3-5	4-5	7-10
Average field position	C21	C39	C36	C49	C30	C41	C36
4th down conversions	0-0	0-0	0-0	0-1	0-0	0-1	0-1

# Drive Chart (By Quarter) (Final) The Automated ScoreBook Douglas vs Cody (Nov 14, 2014 at Laramie, Wyo.)

			Drive S	tarted		Driv	e Ended	Consum	ned
Team	Qtr	Spot	Time	Obtained	Spot	Time	How lost	PI - Yds	TOP
DO	1st	D21	12:00	Kickoff	C48	08:50	Punt	7 - 31	3:10
CO		C22	08:50	Punt	C30	06:44	Punt	3 - 8	2:06
DO		D26	06:44	Punt	C22	00:36	Missed FG	12 - 52	6:08.
CO		C20	00:36	Missed FG	C26	10:34	Punt	3 - 6	2:02
DO	2nd	D30	10:34	Punt	D28	08:49	Punt	3 - (2)	1:45
CO		C29	08:49	Punt	D00	02:51	*TOUCHDOWN	15 - 71	5:58.
DO		D38	02:51	Kickoff	D37	01:45	Interception	2 - (1)	1:06
CO		C49	01:45	Interception	C47	00:00	End of half	4 - (2)	1:45
CO	3rd	C31	12:00	Kickoff	C29	10:30	Punt	3 - (2)	1:30
DO		D36	10:30	Punt	C36	05:45	Punt	9 - 28	4:45
CO		C19	05:45	Punt	D00	02:32	*TOUCHDOWN	8 - 81	3:13.
DO		D13	02:32	Kickoff	D10	00:03	Punt	3 - (3)	2:29
CO		D42	00:03	Punt	D00	09:01	*TOUCHDOWN	8 - 42	3:02 .
DO	4th	D32	09:01	Kickoff	D32	09:01	Fumble	0 - 0	0:00
CO		D32	09:01	Fumble	D36	06:31	Downs	4 - (4)	2:30
DO		D36	06:31	Downs	D28	05:36	Punt	4 - (8)	0:55
CO		C30	05:36	Punt	D07	00:00	End of half	10 - 63	5:36 .

Play-by-Play Summary (1st quarter) Douglas vs Cody (Nov 14, 2014 at Laramie, Wyo.)

*Cody wins toss defe		
1-10 DO 40	CO ball on CO40.	
	MYERS, Carter kickoff 51 yards to the DO9, GEORGE, Lane return 12 yards to the DO21 (PEHRINGER, Tate).	
1-10 DO 21	BURGENER, Dalton rush for 7 yards to the DO28 (MYERS, Carter).	
2-3 DO 28	WEBER, Haize pass incomplete to LEMAN, Justin (MYERS, Carter).	
3-3 DO 28	HAMAN, Colter rush for 6 yards to the DO34, 1ST DOWN DO (PEHRINGER, Tate; FEUSNER, Brayden).	R1
1-10 DO 34	WEBER, Haize pass complete to LEMAN, Justin for 12 yards to the D046, 1ST DOWN DO (HINZE,	P2
1-10 DO 34	Blake).	٢Z
1-10 DO 46	HAMAN, Colter rush for 8 yards to the CO46 (MYERS, Carter; FEUSNER, Brayden).	
2-2 CO 46	PENALTY DO false start 5 yards to the DO49.	
2-7 DO 49	BURGENER, Dalton rush for 3 yards to the CO48 (MYERS, Cameron; SCHULTE, Jorden).	
3-4 CO 48	WEBER, Haize pass incomplete to GAMBLE, Tanner.	
4-4 CO 48	WILLOX, James punt 26 yards to the CO22, out-of-bounds.	
4 4 00 40	7 plays, 31 yards, 3:10	
CODY drive start a	, , , , , , , , , , , , , , , , , , , ,	
1-10 CO 22	MYERS, Cameron rush for 3 yards to the CO25 (PARKS, Bay).	
2-7 CO 25	MYERS, Cameron rush for 4 yards to the CO29 (HAMAN, Hunter).	
3-3 CO 29	MYERS, Carter rush for 1 yard to the CO30 (HAMAN, Colter; LEMAN, Justin).	
4-2 CO 30	MYERS, Carter punt 46 yards to the DO24, PITT, Gage return 2 yards to the DO26,	
. 2	out-of-bounds (BOWER, Jackson).	
	3 plays, 8 yards, 2:06	
DOUGLAS drive sta		
1-10 DO 26	PENALTY DO IB 10 yards to the DO16.	
1-20 DO 16	1st and 10.	
1-10 DO 16	HAMAN, Colter rush for loss of 1 yard to the DO15 (MCCLURE, Cap; FEUSNER, Brayden).	
2-11 DO 15	WEBER, Haize pass complete to HAMAN, Hunter for 35 yards to the 50 yardline, 1ST DOWN DO.	P3
1-10 DO 50	HAMAN, Hunter rush for 4 yards to the CO46 (RIVERA, Noah; FEUSNER, Brayden).	
2-6 CO 46	BURGENER, Dalton rush for 15 yards to the CO31, 1ST DOWN DO (HINZE, Blake; BEAUDRIE, John).	R4
1-10 CO 31	WEBER, Haize sacked for loss of 10 yards to the CO41 (MYERS, Carter).	
2-20 CO 41	HAMAN, Colter rush for 7 yards to the CO34 (HINZE, Blake).	
3-13 CO 34	WEBER, Haize rush for 6 yards to the CO28 (HINZE, Blake).	
4-7 CO 28	HAMAN, Colter rush for 9 yards to the CO19, 1ST DOWN DO (MYERS, Cameron).	R5
1-10 CO 19	WEBER, Haize pass incomplete to BURGENER, Dalton.	
2-10 CO 19	PENALTY DO personal foul 5 yards to the CO24.	
2-15 CO 24	PARKS, Bay rush for 2 yards to the CO22 (MCCLURE, Cap;OILAR, Malik).	
3-13 CO 22	WEBER, Haize pass incomplete to BROOKS, Blake.	
4-13 CO 22	LEUTHEN, Brett field goal attempt from 39 MISSED - short, spot at CO20, clock 00:36.	
	12 plays, 52 yards, 6:08	
CODY drive start a		
1-10 CO 20	RIVERA, Noah rush for loss of 1 yard to the CO19 (HAMAN, Hunter).	

RIVERA, Noah rush for loss of 1 yard to the CO19 (HAMAN, Hunter) 1-10 CO 20 as O

END OF 1st QUARTER: Cody (	), Doug	glas
----------------------------	---------	------

		Time		1st D	owns	5	Conve	rsions			
Quarter Summary	Score	Poss	R	Р	Х	Т	3rd	4th	Rushing	Passing	Penalties
Douglas	0	09:18	3	2	0	5	1-4	1-1	12-56	2-6-0-47	3-20
Cody	0	02:42	0	0	0	0	0-1	0-0	4-7	0-0-0-0	0-0

### Quickie Statistics (1st quarter) Douglas vs Cody (Nov 14, 2014 at Laramie, Wyo.)

	DO	CO
Score	0	0
FIRST DOWNS	5	0
RUSHES-YARDS (NET)	12-56	4-7
PASSING YDS (NET)	47	0
Passes Att-Comp-Int	6-2-0	0-0-0
TOTAL OFFENSE PLAYS-YARDS	18-103	4-7
Fumble Returns-Yards	0-0	0-0
Punt Returns-Yards	1-2	0-0
Kickoff Returns-Yards	1-12	0-0
Interception Returns-Yards	0-0	0-0
Punts (Number-Avg)	1-26.0	1-46.0
Fumbles-Lost	0-0	0-0
Penalties-Yards	3-20	0-0
Possession Time	09:18	02:42
Third-Down Conversions	1 of 4	0 of 1
Fourth-Down Conversions	1 of 1	0 of 0

Cody

#### Douglas

Rushing HAMAN, Colter BURGENER,Dalton HAMAN, Hunter PARKS, Bay	No. Gain LossNetTDLgAvg530129095.83250250158.31404044.01202022.0	RushingNo. Gain LossNetTDLgAvgMYERS, Cameron2707043.5MYERS, Carter1101011.0RIVERA, Noah101-100-1.0
Passing WEBER, Haize	C-A-IYdsTDLongSack2-6-0470351	Passing C-A-I Yds TD Long Sack
<u>Receiving</u> HAMAN, Hunter LEMAN, Justin	No. Yards TD Long 1 35 0 35 1 12 0 12	Receiving No. Yards TD Long
Punting WILLOX, James	No.         Yds         Avg         Long         In20         TB           1         26         26.0         26         0         0	PuntingNo.YdsAvgLongIn20TBMYERS, Carter14646.04600
Punt Returns PITT, Gage	No. Yards TD Long 1 2 0 2	Punt Returns No. Yards TD Long
Kick Returns GEORGE, Lane	No. Yards TD Long 1 12 0 12	Kick Returns No. Yards TD Long
<u>Tackles</u> HAMAN, Hunter PARKS, Bay HAMAN, Colter LEMAN, Justin	UA-ATotalSacksTFL2-020.01.01-010.00.00-110.00.00-110.00.0	TacklesUA-ATotalSacksTFLHINZE, Blake3-140.00.0FEUSNER,Brayden0-440.00.5MYERS, Carter2-131.01.0PEHRINGER, Tate1-120.00.0

# Play-by-Play Summary (2nd quarter) Douglas vs Cody (Nov 14, 2014 at Laramie, Wyo.)

2-11 CO 19	Start of 2nd quarter, clock 12:00.	
2-11 CO 19	PENALTY CO false start 5 yards to the CO14.	
2-16 CO 14 3-21 CO 09	HINZE, Blake sacked for loss of 5 yards to the CO9 (LOCKE, Alex).	
4-4 CO 26	MYERS, Carter rush for 17 yards to the CO26 (HAMAN, Hunter). MYERS, Carter punt 44 yards to the DO30, downed.	
4 4 00 20	3 plays, 6 yards, 2:02	
DOUGLAS drive sta		
1-10 DO 30	HAMAN, Colter rush for 2 yards to the DO32 (MYERS, Cameron).	
2-8 DO 32	LOCKE, Alex rush for no gain to the DO32 (MYERS, Carter).	
3-8 DO 32	WEBER, Haize sacked for loss of 4 yards to the DO28 (SCHULTE, Jorden), PENALTY DO holding	
4-12 DO 28	declined. Timeout Cody, clock 08:59.	
4-12 DO 28	WILLOX, James punt 43 yards to the CO29, downed.	
	3 plays, minus 2 yards, 1:45	
CODY drive start at		
1-10 CO 29	MYERS, Carter rush for 4 yards to the CO33 (HAMAN, Colter).	D4
2-6 CO 33 1-10 CO 39	MYERS, Carter rush for 6 yards to the CO39, 1ST DOWN CO (HAMAN, Colter).	R1
2-2 CO 47	PEHRINGER, Tate rush for 8 yards to the CO47 (GEORGE, Lane). HINZE, Blake rush for 1 yard to the CO48 (PARKS, Bay).	
3-1 CO 48	MYERS, Carter rush for 3 yards to the DO49, 1ST DOWN CO (KING, Brandon).	R2
1-10 DO 49	MYERS, Carter rush for no gain to the DO49 (BURGENER, Dalton).	
2-10 DO 49	HINZE, Blake rush for 2 yards to the DO47 (LEMAN, Justin; KING, Brandon).	
3-8 DO 47	HINZE, Blake pass complete to MYERS, Cameron for 12 yards to the DO35, 1ST DOWN CO	P3
1 10 00 25	(HAMAN, Hunter; LEMAN, Justin).	
1-10 DO 35 2-1 DO 26	MYERS, Carter rush for 9 yards to the DO26 (BURGENER,Dalton). MYERS, Carter rush for 3 yards to the DO23, 1ST DOWN CO (WILLOX, James;PARKS, Bay).	R4
1-10 DO 23	HINZE, Blake pass complete to BEAUDRIE, John for 9 yards to the DO14, out-of-bounds	114
	(BROOKS, Blake; GEORGE, Lane).	
2-1 DO 14	RIVERA, Noah rush for 6 yards to the DO8, 1ST DOWN CO, out-of-bounds (GEORGE, Lane).	R5
1-G DO 08	HINZE, Blake rush for no gain to the DO8, fumble by HINZE, Blake recovered by CO HINZE,	
	Blake at DO8.	
2-G DO 08 3-G DO 07	RIVERA, Noah rush for 1 yard to the DO7 (BURGENER,Dalton;KING, Brandon). MYERS, Carter rush for 7 yards to the DO0, TOUCHDOWN, clock 02:51.	
1-G D0 02	BEAUDRIE, John kick attempt good.	
	Cody 7, Douglas 0	
	15 plays, 71 yards, 5:58	
	MYERS, Carter kickoff 36 yards to the DO24, WILLOX, James return 14 yards to the DO38	
DOUGLAS drive sta	(ROYER, Austin).	
1-10 DO 38	HAMAN, Colter rush for loss of 1 yard to the DO37 (MYERS, Cameron).	
2-11 DO 37	WEBER, Haize pass intercepted by HINZE, Blake at the DO47, HINZE, Blake return 8 yards to	
	the DO39 (FOSTER, Bohan), PENALTY CO holding 12 yards to the CO49, 1st and 10, CO ball on	
	CO49.	
	2 plays, minus 1 yard, 1:06	
CODY drive start at 1-10 CO 49	MYERS, Carter rush for 8 yards to the DO43 (HAMAN, Colter).	
2-2 DO 43	RIVERA, Noah rush for 11 yards to the DO32, 1ST DOWN CO (HAMAN, Hunter).	R6
1-10 DO 32	RIVERA, Noah rush for 2 yards to the DO30 (KING, Brandon), PENALTY CO holding 13 yards to	
	the DO45, NO PLAY.	
1-23 DO 45	RIVERA, Noah rush for loss of 1 yard to the DO46 (WILLOX, James; LEMAN, Justin), PENALTY	
1 22 00 45	CO holding 10 yards to the CO45, NO PLAY.	
1-33 CO 45 2-26 DO 48	MYERS, Carter rush for 7 yards to the DO48 (HAMAN, Hunter; GAMBLE, Tanner). Timeout Cody, clock 00:15.	
2-26 DO 48 2-26 DO 48	RIVERA, Noah rush for 20 yards to the DO28 (LEMAN, Justin), PENALTY CO holding 3 yards to	
0 _0 10	the CO49, NO PLAY.	
2 20 00 40	TEAM much far loss of 2 words to the COAT	

2-29 CO 49 TEAM rush for loss of 2 yards to the CO47. End of half, clock 00:00.

#### 4 plays, minus 2 yards, 1:45 END OF 2nd QUARTER: Cody 7, Douglas 0

END OF 2nd QUARTER: Cody 7, Douglas 0											
Time 1st Downs Conversions											
Quarter Summary	Score	Poss	R	P	X	, T	3rd	4th	Rushing	Passing	Penalties
Douglas	0	02:51	0	0	0	0	0-1	0-0	4-(-3)	0-1-1-0	0-0
Cody	7	09:09	5	1	0	6	3-4	0-0	19-86	2-2-0-21	5-43

### Quickie Statistics (Halftime) Douglas vs Cody (Nov 14, 2014 at Laramie, Wyo.)

	DO	CO
Score	0	7
FIRST DOWNS	5	6
RUSHES-YARDS (NET)	16-53	23-93
PASSING YDS (NET)	47	21
Passes Att-Comp-Int	7-2-1	2-2-0
TOTAL OFFENSE PLAYS-YARDS	23-100	25-114
Fumble Returns-Yards	0-0	0-0
Punt Returns-Yards	1-2	0-0
Kickoff Returns-Yards	2-26	0-0
Interception Returns-Yards	0-0	1-8
Punts (Number-Avg)	2-34.5	2-45.0
Fumbles-Lost	0-0	1-0
Penalties-Yards	3-20	5-43
Possession Time	12:09	11:51
Third-Down Conversions	1 of 5	3 of 5
Fourth-Down Conversions	1 of 1	0 of 0

Cody

#### Douglas

5		5	
Rushing	No. Gain Loss Net TD Lg Avg	Rushing No. Gain Loss Net TD	Lg Avg
HAMAN, Colter	7 32 2 30 0 9 4.3	MYERS, Carter 11 65 0 65 1	17 5.9
BURGENER, Dalton		RIVERA, Noah 4 18 1 17 0	11 4.2
HAMAN, Hunter	1 4 0 4 0 4 4.0	PEHRINGER, Tate 1 8 0 8 0	8 8.0
PARKS, Bay	1 2 0 2 0 2 2.0	MYERS, Cameron 2 7 0 7 0	4 3.5
Passing	C-A-I Yds TD Long Sack	Passing C-A-I Yds TD Lor	ng Sack
WEBER, Haize	2-7-1 47 0 35 2	HINZE, Blake 2-2-0 21 0	12 1
Receiving	<u>No. Yards TD Long</u>	Receiving No. Yards TD Long	
HAMAN, Hunter	1 35 0 35	MYERS, Cameron 1 12 0 12	
LEMAN, Justin	1 12 0 12	BEAUDRIE, John 1 9 0 9	
Punting	No. Yds Avg Long In20 TB	Punting No. Yds Avg Long I	<u>n20 TB</u>
WILLOX, James	2 69 34.5 43 0 0	MYERS, Carter 2 90 45.0 46	0 0
Punt Returns	<u>No. Yards TD Long</u>	Punt Returns No. Yards TD Long	
PITT, Gage	1 2 0 2		
Kick Returns	<u>No. Yards TD Long</u>	Kick Returns No. Yards TD Long	
GEORGE, Lane	1 12 0 12		
WILLOX, James	1 14 0 14		
Tackles	UA-A Total Sacks TFL	Tackles UA-A Total Sacks	TFL
HAMAN, Hunter	4-2 6 0.0 1.0	MYERS, Carter 3-1 4 1.0	1.0
HAMAN, Colter	3-1 4 0.0 0.0	HINZE, Blake 3-1 4 0.0	0.0
PARKS, Bay	2-1 3 0.0 0.0	MYERS, Cameron 3-1 4 0.0	1.0
GEORGE, Lane	2-1 3 0.0 0.0	FEUSNER, Brayden 0-4 4 0.0	0.5
		-	
Qtr Time	Scoring Play		V-H
2nd 02:51	CO - MYERS, Carter 7 yd run (BEAUDRI	E, John kick), 15-71 5:58	0 - 7

# Play-by-Play Summary (3rd quarter) Douglas vs Cody (Nov 14, 2014 at Laramie, Wyo.)

	Start of 3rd quarter, clock 12:00.	
3-31 CO 47	DO ball on DO40.	
	LEUTHEN, Brett kickoff 36 yards to the CO24, PEHRINGER, Tate return 7 yards to the CO31 (GEORGE, Lane).	
CODY drive start a	t 12:00.	
1-10 CO 31 2-9 CO 32	RIVERA, Noah rush for 1 yard to the CO32 (HAMAN, Hunter). RIVERA, Noah rush for loss of 2 yards to the CO30 (HAMAN, Hunter).	
3-11 CO 30	HINZE, Blake sacked for loss of 1 yard to the CO29 (LEMAN, Justin), PENALTY CO holding 0	
2 12 00 22	yards to the CO29.	
3-12 CO 29 4-11 CO 29	4th and 11. MYERS, Carter punt 35 yards to the DO36, PITT, Gage return 0 yards to the DO36	
	(BRONNENBERG, T.).	
DOUGLAS drive sta	<i>3 plays, minus 2 yards, 1:30</i> art at 10:30	
1-10 DO 36	HAMAN, Colter rush for 7 yards to the DO43 (HINZE, Blake).	
2-3 DO 43	BURGENER, Dalton rush for 2 yards to the DO45 (MYERS, Carter; MCCLURE, Cap).	57
3-1 DO 45 1-10 DO 47	HAMAN, Colter rush for 2 yards to the DO47, 1ST DOWN DO (MCCLURE, Cap). PENALTY DO false start 5 yards to the DO42.	R6
1-15 DO 42	WEBER, Haize pass incomplete to GAMBLE, Tanner.	
2-15 DO 42	LEMAN, Justin rush for 5 yards to the DO47 (HINZE, Blake).	
3-10 DO 47	WEBER, Haize rush for 16 yards to the CO37, 1ST DOWN DO (MYERS, Carter).	R7
1-10 CO 37	HAMAN, Colter rush for loss of 2 yards to the CO39 (VAUGHN, Dominic), PENALTY DO holding off-setting, PENALTY CO face mask off-setting, NO PLAY.	
1-10 CO 37	WEBER, Haize sacked for loss of 8 yards to the CO45 (FLICKINGER, Ben).	
2-18 CO 45	WEBER, Haize pass incomplete to BROOKS, Blake, dropped pass.	
3-18 CO 45	WEBER, Haize pass complete to BURGENER, Dalton for 9 yards to the CO36 (MYERS, Cameron; MYERS, Carter).	
4-9 CO 36	WILLOX, James punt 17 yards to the CO19, out-of-bounds.	
	9 plays, 28 yards, 4:45	
CODY drive start a		R7
1-10 CO 19 1-10 CO 39	MYERS, Carter rush for 20 yards to the CO39, 1ST DOWN CO (GAMBLE, Tanner). MYERS, Carter rush for 1 yard to the CO40 (BURGENER,Dalton;HAMAN, Colter), PENALTY CO	R7
	holding 9 yards to the CO30, NO PLAY.	
1-19 CO 30	PEHRINGER, Tate rush for 11 yards to the CO41 (GEORGE, Lane).	50
2-8 CO 41 1-10 DO 38	MYERS, Carter rush for 21 yards to the DO38, 1ST DOWN CO (BROOKS, Blake). MYERS, Carter rush for 5 yards to the DO33 (GEORGE, Lane;LOCKE, Alex).	R8
2-5 DO 33	MYERS, Carter rush for 6 yards to the DO27, 1ST DOWN CO (WILLOX, James).	R9
1-10 DO 27	HINZE, Blake rush for 3 yards to the DO24 (HOOKER, Cody; PARKS, Bay).	_
2-7 DO 24	HINZE, Blake pass complete to FEUSNER,Brayden for 17 yards to the DO7, 1ST DOWN CO (GAMBLE, Tanner;GEORGE, Lane).	P10
1-G DO 07	MYERS, Cameron rush for 7 yards to the DOO, TOUCHDOWN, clock 02:32.	
1-G DO 02	MYERS, Carter kick attempt failed.	
	Cody 13, Douglas 0 8 plays, 81 yards, 3:13	
	MYERS, Carter kickoff 40 yards to the DO20, GEORGE, Lane return -7 yards to the DO13	
	(PEHRINGER, Tate).	
DOUGLAS drive sta 1-10 DO 13		
2-12 DO 11	HAMAN, Colter rush for loss of 2 yards to the DO11 (MCCLURE, Cap). WEBER, Haize sacked for loss of 5 yards to the DO6 (MCCLURE, Cap).	
3-17 DO 06	HAMAN, Colter rush for 4 yards to the DO10 (FLICKINGER, Ben; MYERS, Carter).	
4-13 DO 10	WILLOX, James punt 35 yards to the DO45, BEAUDRIE, John return 3 yards to the DO42	
	(LOCKE, Alex). 3 plays, minus 3 yards, 2:29	
CODY drive start a		
1-10 DO 42	PEHRINGER, Tate rush for 3 yards to the DO39 (KING, Brandon), PENALTY CO holding 11 yards	
1-21 CO 47	to the CO47, NO PLAY. MYERS, Carter rush for 11 yards to the DO42 (WILLOX, James;KING, Brandon).	
. 21 00 17	END OF 3rd QUARTER: Cody 13, Douglas 0	
Quarter Sun	Time 1st Downs Conversions nmary Score Poss R P X T 3rd 4th Rushing Passing Penalties	
Douglas	0 07:14 2 0 0 2 2-4 0-0 9-21 1-3-0-9 1-5	
Cody	6 04:46 3 1 0 4 0-0 0-0 11-82 1-1-0-17 3-20	

# Quickie Statistics (3rd quarter) Douglas vs Cody (Nov 14, 2014 at Laramie, Wyo.)

	DO	CO
Score	0	13
FIRST DOWNS	7	10
RUSHES-YARDS (NET)	25-74	34-175
PASSING YDS (NET)	56	38
Passes Att-Comp-Int	10-3-1	3-3-0
TOTAL OFFENSE PLAYS-YARDS	35-130	37-213
Fumble Returns-Yards	0-0	0-0
Punt Returns-Yards	2-2	1-3
Kickoff Returns-Yards	3-19	1-7
Interception Returns-Yards	0-0	1-8
Punts (Number-Avg)	4-30.2	3-41.7
Fumbles-Lost	0-0	1-0
Penalties-Yards	4-25	8-63
Possession Time	19:23	16:37
Third-Down Conversions	3 of 9	3 of 5
Fourth-Down Conversions	1 of 1	0 of 0

#### Douglas

DouglasRushingNo. Gain LossNetTDLgAvgHAMAN, Colter1145441093.7BURGENER,Dalton4270270156.8LEMAN, Justin1505055.0HAMAN, Hunter1404044.0	RushingNo. Gain LossNetTDLgAvgMYERS, Carter1612801281218.0PEHRINGER, Tate2190190119.5RIVERA, Noah6193160112.7MYERS, Cameron314014174.7
PassingC-A-IYdsTDLongSackWEBER, Haize3-10-1560354	PassingC-A-IYdsTDLongSackHINZE, Blake3-3-0380172
Receiving No. Yards TD Long HAMAN, Hunter 1 35 0 35 LEMAN, Justin 1 12 0 12 BURGENER,Dalton 1 9 0 9	Receiving No. Yards TD Long FEUSNER,Brayden 1 17 0 17 MYERS, Cameron 1 12 0 12 BEAUDRIE, John 1 9 0 9
PuntingNo.YdsAvgLongIn20TBWILLOX, James412130.24310	PuntingNo.YdsAvgLongIn20TBMYERS, Carter312541.74600
Punt Returns No. Yards TD Long PITT, Gage 2 2 0 2	Punt Returns No. Yards TD Long BEAUDRIE, John 1 3 0 3
<u>Kick Returns</u> <u>No. Yards TD Long</u> GEORGE, Lane 2 5 0 12 WILLOX, James 1 14 0 14	<u>Kick Returns No. Yards TD Long</u> PEHRINGER, Tate 1 7 0 7
TacklesUA-ATotalSacksTFLHAMAN, Hunter6-280.02.0GEORGE, Lane4-370.00.0HAMAN, Colter3-140.00.0PARKS, Bay2-240.00.0	TacklesUA-ATotalSacksTFLMYERS, Carter4-481.01.0HINZE, Blake5-160.00.0MCCLURE, Cap3-361.02.5MYERS, Cameron3-250.01.0
OtrTimeScoring Play2nd02:51CO - MYERS, Carter 7 yd run (BEAUDR3rd02:32CO - MYERS, Cameron 7 yd run (MYER)	

# Play-by-Play Summary (4th quarter) Douglas vs Cody (Nov 14, 2014 at Laramie, Wyo.)

2-10 DO 42	Start of 4th guarter, clock 12:00.	
2-10 DO 42 2-10 DO 42	MYERS, Carter rush for 7 yards to the DO35 (WILLOX, James; HAMAN, Colter).	
3-3 DO 35	MYERS, Carter rush for 18 yards to the DO17, 1ST DOWN CO (LEMAN, Justin).	R11
1-10 DO 17	MYERS, Carter rush for 8 yards to the DO9 (HAMAN, Hunter).	
2-2 DO 09	PEHRINGER, Tate rush for 3 yards to the DO6, 1ST DOWN CO (HAMAN, Colter).	R12
1-G DO 06	MYERS, Carter rush for 5 yards to the DO1 (KING, Brandon).	
2-G DO 01	HINZE, Blake rush for loss of 1 yard to the DO2 (KING, Brandon).	
3-G DO 02	RIVERA, Noah rush for 2 yards to the DOO, TOUCHDOWN, clock 09:01.	
1-G DO 02	RIVERA, Noah rush attempt failed.	
	Cody 19, Douglas 0	
	8 plays, 42 yards, 3:02	
	MYERS, Carter kickoff 33 yards to the DO27, WILLOX, James return 5 yards to the DO32,	
	fumble by WILLOX, James recovered by CO VAUGHN, Dominic at DO32.	
CODY drive start a		
1-10 DO 32	MYERS, Carter rush for 4 yards to the DO28 (HAMAN, Colter).	
2-6 DO 28	PENALTY CO false start 5 yards to the DO33.	
2-11 DO 33	MYERS, Cameron rush for 1 yard to the DO32 (WILLOX, James).	
3-10 DO 32	PEHRINGER, Tate rush for 2 yards to the DO30 (KING, Brandon; PARKS, Bay).	
4-8 DO 30	Timeout Cody, clock 06:36.	
4-8 DO 30	HINZE, Blake rush for no gain to the DO30, fumble by HINZE, Blake recovered by CO HINZE,	
	Blake at DO36 (LEMAN, Justin).	
DOLICI AS drive etc	<i>4 plays, minus 4 yards, 2:30</i>	
DOUGLAS drive sta 1-10 DO 36	WEBER, Haize pass incomplete to LEMAN, Justin.	
2-10 DO 36	WEBER, Haize pass incomplete to LEMAN, Justin. WEBER, Haize pass incomplete to LEMAN, Justin, PENALTY DO intentional grounding 10 yards	
2-10 00 30	to the DO26.	
3-20 DO 26	2nd and 20.	
2-20 DO 26	WEBER, Haize pass complete to HAMAN, Colter for 7 yards to the DO33 (MYERS, Cameron).	
3-13 DO 33	WEBER, Haize pass incomplete to BROOKS, Blake, PENALTY DO illegal motion declined.	
4-13 DO 33	PENALTY DO false start 5 yards to the DO28.	
4-18 DO 28	WILLOX, James punt 45 yards to the CO27, BEAUDRIE, John return 13 yards to the CO40	
1.10 20 20	(LOCKE, Alex), PENALTY CO illegal block 10 yards to the CO30, 1st and 10, CO ball on CO30.	
	4 plays, minus 8 yards, 0:55	
CODY drive start a		
1-10 CO 30	MYERS, Carter rush for 3 yards to the CO33 (HAMAN, Colter).	
2-7 CO 33	MYERS, Carter rush for 12 yards to the CO45, 1ST DOWN CO (LOCKE, Alex).	R13
1-10 CO 45	MYERS, Carter rush for 14 yards to the DO41, 1ST DOWN CO (GEORGE, Lane; PARKS, Bay).	R14
1-10 DO 41	HINZE, Blake rush for loss of 3 yards to the DO44 (PARKS, Bay; HOOKER, Cody).	
2-13 DO 44	MYERS, Carter rush for 12 yards to the DO32 (GEORGE, Lane).	
3-1 DO 32	MYERS, Carter rush for 16 yards to the DO16, 1ST DOWN CO (HAMAN, Hunter; GEORGE, Lane).	R15
1-10 DO 16	MYERS, Carter rush for 7 yards to the DO9 (WILLOX, James).	
2-3 DO 09	HINZE, Blake rush for loss of 1 yard to the DO10 (WILLOX, James).	
3-4 DO 10	MYERS, Carter rush for 5 yards to the DO5, 1ST DOWN CO (GEORGE, Lane).	R16
1-G DO 05	TEAM rush for loss of 2 yards to the DO7.	
	End of game, clock 00:00.	
	10 plays, 63 yards, 5:36	
	FINAL SCORE: Cody 19, Douglas 0	

		Time		1st D	owns	5	Conve	rsions			
Quarter Summary	Score	Poss	R	Ρ	Х	Т	3rd	4th	Rushing	Passing	Penalties
Douglas	0	00:55	0	0	0	0	0-1	0-0	0-0	1-4-0-7	2-15
Cody	6	11:05	6	0	0	6	4-5	0-1	21-106	0-0-0-0	2-15

### Quickie Statistics (4th quarter) Douglas vs Cody (Nov 14, 2014 at Laramie, Wyo.)

	DO	CO
Score	0	19
FIRST DOWNS	7	16
RUSHES-YARDS (NET)	25-74	55-281
PASSING YDS (NET)	63	38
Passes Att-Comp-Int	14-4-1	3-3-0
TOTAL OFFENSE PLAYS-YARDS	39-137	58-319
Fumble Returns-Yards	0-0	0-0
Punt Returns-Yards	2-2	2-16
Kickoff Returns-Yards	4-24	1-7
Interception Returns-Yards	0-0	1-8
Punts (Number-Avg)	5-33.2	3-41.7
Fumbles-Lost	1-1	2-0
Penalties-Yards	6-40	10-78
Possession Time	20:18	27:42
Third-Down Conversions	3 of 10	7 of 10
Fourth-Down Conversions	1 of 1	0 of 1

Cody

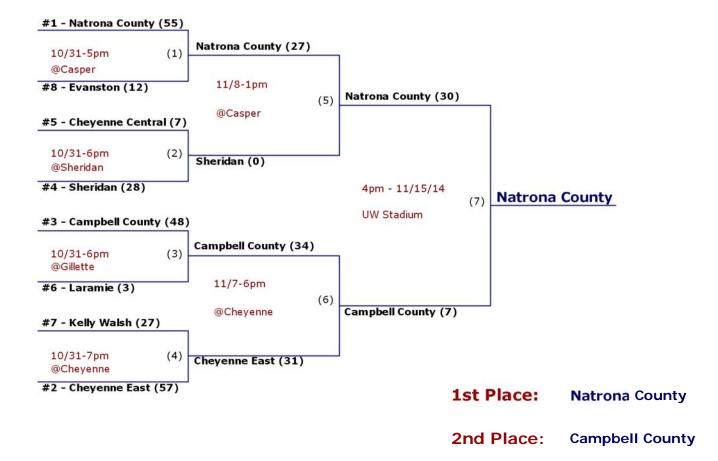
#### Douglas

Rushing	No. Gain Loss Net TD Lg Avg	Rushing No. Gain Loss Net TD	Lg Avg
HAMAN, Colter	11 45 4 41 0 9 3.7	MYERS, Carter 28 239 0 239 1	21 8.5
BURGENER, Dalton		PEHRINGER, Tate 4 24 0 24 0	11 6.0
LEMAN, Justin	1 5 0 5 0 5 5.0	RIVERA, Noah 7 21 3 18 1	11 2.6
HAMAN, Hunter	1 4 0 4 0 4 4.0	MYERS, Cameron 4 15 0 15 1	7 3.8
Passing	C-A-I Yds TD Long Sack	Passing C-A-I Yds TD Lo	
WEBER, Haize	4-14-1 63 0 35 4	HINZE, Blake 3-3-0 38 0	17 2
Receiving	No. Yards TD Long	Receiving No. Yards TD Long	a a a a a a a a a a a a a a a a a a a
HAMAN, Hunter	1 35 0 35	FEUSNER, Brayden 1 17 0 17	
LEMAN, Justin	1 12 0 12	MYERS, Cameron 1 12 0 12	)
BURGENER, Dalton		BEAUDRIE, John 1 9 0 9	
HAMAN, Colter	1 7 0 7		
Punting	No. Yds Avg Long In20 TB	Punting No. Yds Avg Long	In20 TB
WILLOX, James	5 166 33.2 45 1 0	MYERS, Carter 3 125 41.7 46	0 0
Punt Returns	No. Yards TD Long	Punt Returns No. Yards TD Long	
PITT, Gage	2 2 0 2	BEAUDRIE, John 2 16 0 13	
Kick Returns	No. Yards TD Long	Kick Returns No. Yards TD Long	
GEORGE, Lane	2 5 0 12	PEHRINGER, Tate 1 7 0 7	
WILLOX, James	2 19 0 14		
	2 17 0 11		
Tackles	UA-A Total Sacks TFL	Tackles UA-A Total Sacks	TFL
GEORGE, Lane	6-5 11 0.0 0.0	MYERS, Carter 4-4 8 1.0	1.0
HAMAN, Hunter	7-3 10 0.0 2.0	HINZE, Blake 5-1 6 0.0	0.0
HAMAN, Colter	6-2 8 0.0 0.0	MYERS, Cameron 4-2 6 0.0	1.0
WILLOX, James	4-3 7 0.0 1.0	MCCLURE, Cap 3-3 6 1.0	2.5
	Scoring Play		V-H
	CO - MYERS, Carter 7 yd run (BEAUDRI		0 - 7
	CO - MYERS, Cameron 7 yd run (MYERS		0 - 13
4th 09:01	CO - RIVERA, Noah 2 yd run (RIVERA, N	Noah rush failed), 8-42 3:02	0 - 19



# 2014 State 4A Football Championship Bracket





#### Box Score (Final) The Automated ScoreBook Campbell County vs Natrona County (Nov 15, 2014 at Laramie, Wyo.)

Score by Quarters	1	2	3	4	Total
Campbell County	0	0	0	7	7
Natrona County	0	10	13	7	30

Otr Time Scoring play

11:53	NC - RICHNER, Weston 24 yd field goal, 8-28 3:06
07:58	NC - BROWN, Stevann 9 yd run (RICHNER, Weston kick), 5-47 2:34
07:47	NC - WILSON, Logan 41 yd pass from HARSHMAN, Josh (RICHNER, Weston kick), 6-49 2:35
00:19	NC - BROWN, Stevann 1 yd run (RICHNER, Weston kick failed), 3-43 0:59
10:50	NC - ANDERSEN, Chase 57 yd pass from LUERS, Austin (RICHNER, Weston kick), 3-58 0:52
00:39	CC - Jordan FISCHER 15 yd pass from Dalton HOLST (Drew WANGLER kick), 6-55 1:10
	07:58 07:47 00:19 10:50

	CC	NC
FIRST DOWNS	11	15
RUSHES-YARDS (NET)	19-21	46-170
PASSING YDS (NET)	138	194
Passes Att-Comp-Int	31-8-5	16-9-2
TOTAL OFFENSE PLAYS-YARDS	50-159	62-364
Fumble Returns-Yards	0-0	0-0
Punt Returns-Yards	1-6	2-2
Kickoff Returns-Yards	5-159	1-14
Interception Returns-Yards	2-2	5-36
Punts (Number-Avg)	4-27.8	3-44.0
Fumbles-Lost	0-0	3-1
Penalties-Yards	0-0	8-73
Possession Time	16:18	31:42
Third-Down Conversions	2 of 10	6 of 14
Fourth-Down Conversions	0 of 3	2 of 2
Red-Zone Scores-Chances	1-1	3-4
Sacks By: Number-Yards	2-7	5-27

RUSHING: Campbell County-Zach TAYLOR 6-22; Talon NELSON 3-16; Roo ATEN 2-3; Madden PIKULA 5-minus 4; Dalton HOLST 3-minus 16. Natrona County-HARSHMAN, Josh 13-73; BROWN, Stevann 15-68; BURGEN, Casson 11-14; WILSON, Logan 1-11; DAHILL, Caleb 2-4; WEN, Jeffrey 1-3; BENARDIS, Matt 1-0; WILLIAMS, Karim 1-minus 1; TEAM 1-minus 2.

PASSING: Campbell County-Dalton HOLST 8-27-3-138; Madden PIKULA 0-4-2-0. Natrona County-HARSHMAN, Josh 6-11-1-84; BURGEN, Casson 2-4-1-53; LUERS, Austin 1-1-0-57.

RECEIVING: Campbell County-Talon NELSON 4-85; Jordan FISCHER 1-15; Nick ATEN 1-14; Zach OLSON 1-12; Caden ERICKSON 1-12. Natrona County-LUERS, Austin 3-58; BROWN, Stevann 3-23; WILSON, Logan 2-56; ANDERSEN, Chase 1-57.

INTERCEPTIONS: Campbell County-Talon NELSON 2-2. Natrona County-HARSHMAN, Josh 2-17; BURGEN, Casson 2-9; WILSON, Logan 1-10.

FUMBLES: Campbell County-None. Natrona County-HARSHMAN, Josh 2-1; BURGEN, Casson 1-0.

Campbell County (9-3) vs. Natrona County (12-0) Date: Nov 15, 2014 • Site: Laramie, Wyo. • Stadium: War Memorial Stadium Attendance:

Kickoff time: 4 p.m. • End of Game: 6:17 pm • Total elapsed time: 2:17 Officials: Referee: Alden Donston; Umpire: Kelly Brennan; Linesman: Dave Beard; Line judge: Richard Wright; Back judge: Tony Garber; Temperature: 4F • Wind: E 8 mph • Weather: Feel likes -11F SACKS (UA-A): Campbell County-Lane TUCKER 1-0; MATUSKA, Dillon 1-0. Natrona County-JACOBS, Joe 1-2; BERGMAN, Peter 0-1; O'NEAL, Layne 0-1; MORGAN, Trevor 0-1; FERGUSON, Lance 0-1; FRANZEN, Parker 0-1; HETT, Caleb 0-1.

TACKLES (UA-A): Campbell County-MATUSKA, Dillon 10-4; Zach TAYLOR 6-5; Jordan FISCHER 6-1; Nick ATEN 3-3; QUINONES, Carlos 3-3; B. SHELSTAD 2-2; Zach CLARK 2-2; Roo ATEN 2-0; Josh HUGHES 2-0; Dalton HOLST 2-0; Caden ERICKSON 2-0; Parker LONG 2-0; Talon NELSON 1-0; Lane TUCKER 1-0; VOILES, Lane 0-1; Drayson HLADKY 0-1. Natrona County-JACOBS, Joe 5-2; O'NEAL, Layne 2-3; OLSEN, Ryan 3-0; JONES, Morgan 2-1; FRANZEN, Parker 0-3; WILSON, Logan 2-0; WEN, Jeffrey 2-0; HETT, Caleb 1-1; ANDERSEN, Chase 1-1; BERGMAN, Peter 1-1; HARSHMAN, Josh 1-1; MORGAN, Trevor 0-2; FERGUSON, Lance 0-2; WILLIAMS, Karim 1-0; FERAUD, Marc 1-0; BURGEN, Casson 1-0; LANGI, Isaac 1-0; RICHNER, Weston 0-1.

Game Starters:

Campbell County

Natrona County

Pos	##	OFFENSE	Pos	##	OFFENSE
TE	19	Nick ATEN	QB	2	HARSHMAN, Josh
OT	65	Lane TUCKER	HB	22	BROWN, Stevann
OG	50	Tanner LUTHY	ΤE	45	LUERS, Austin
С	64	Derek HOOKER	AB	5	WILSON, Logan
OG	72	VOILES, Lane	FL	13	ANDERSEN, Chase
OT	57	Chance YANZICK	SE	83	OLSEN, Ryan
QB	14	Dalton HOLST	OT	70	BERGMAN, Peter
RB	35	Zach TAYLOR	OT	69	MORGAN, Trevor
WR	8	Talon NELSON	OG	62	FRANZEN, Parker
WR	12	Jordan FISCHER	OG	54	MELLENDORF, P.
WR	9	Josh HUGHES	С	53	HETT, Caleb
Pos	##	DEFENSE	Pos	##	DEFENSE
DE	<i># #</i> 65	Lane TUCKER	С	<i>##</i> 13	DEFENSE ANDERSEN, Chase
	65 66				ANDERSEN, Chase BURGEN, Casson
DE	65	Lane TUCKER	С	13	ANDERSEN, Chase
DE DT	65 66	Lane TUCKER QUINONES,Carlos	C S	13 12	ANDERSEN, Chase BURGEN, Casson
DE DT DT	65 66 52	Lane TUCKER QUINONES,Carlos B. SHELSTAD	C S CB	13 12 5	ANDERSEN, Chase BURGEN, Casson WILSON, Logan WEN, Jeffrey JACOBS, Joe
DE DT DT DE	65 66 52 88	Lane TUCKER QUINONES,Carlos B. SHELSTAD MATUSKA, Dillon	C S CB OLB	13 12 5 18	ANDERSEN, Chase BURGEN, Casson WILSON, Logan WEN, Jeffrey
DE DT DT DE LB	65 66 52 88 12	Lane TUCKER QUINONES,Carlos B. SHELSTAD MATUSKA, Dillon Jordan FISCHER	C S CB OLB ILB	13 12 5 18 32	ANDERSEN, Chase BURGEN, Casson WILSON, Logan WEN, Jeffrey JACOBS, Joe
DE DT DE LB LB LB CB	65 66 52 88 12 35	Lane TUCKER QUINONES,Carlos B. SHELSTAD MATUSKA, Dillon Jordan FISCHER Zach TAYLOR	C S CB OLB ILB ILB	13 12 5 18 32 9	ANDERSEN, Chase BURGEN, Casson WILSON, Logan WEN, Jeffrey JACOBS, Joe O'NEAL, Layne HARSHMAN, Josh FRANZEN, Parker
DE DT DE LB LB CB CB	65 66 52 88 12 35 31	Lane TUCKER QUINONES,Carlos B. SHELSTAD MATUSKA, Dillon Jordan FISCHER Zach TAYLOR Zach CLARK	C S CB OLB ILB ILB OLB	13 12 5 18 32 9 2	ANDERSEN, Chase BURGEN, Casson WILSON, Logan WEN, Jeffrey JACOBS, Joe O'NEAL, Layne HARSHMAN, Josh
DE DT DE LB LB LB CB	65 66 52 88 12 35 31 1	Lane TUCKER QUINONES, Carlos B. SHELSTAD MATUSKA, Dillon Jordan FISCHER Zach TAYLOR Zach CLARK Caden ERICKSON	C S CB OLB ILB ILB OLB DE	13 12 5 18 32 9 2 86	ANDERSEN, Chase BURGEN, Casson WILSON, Logan WEN, Jeffrey JACOBS, Joe O'NEAL, Layne HARSHMAN, Josh FRANZEN, Parker
DE DT DE LB LB CB CB	65 66 52 88 12 35 31 1 9	Lane TUCKER QUINONES, Carlos B. SHELSTAD MATUSKA, Dillon Jordan FISCHER Zach TAYLOR Zach CLARK Caden ERICKSON Josh HUGHES	C S CB OLB ILB ILB OLB DE DT	13 12 5 18 32 9 2 86 70	ANDERSEN, Chase BURGEN, Casson WILSON, Logan WEN, Jeffrey JACOBS, Joe O'NEAL, Layne HARSHMAN, Josh FRANZEN, Parker BERGMAN, Peter

Campbell County: 2-Madden PIKULA, 3-Kyler PERTILE, 4-Parker LONG, 5-Walker NEWELL, 6-Caleb THRALL, 7-Drayson HLADKY, 10-C. MOODRY, 11-Cale MIESSLER, 15-Dallas HARTMANN, 16-Corey SILVER, 17-Brad CHARLES, 18-Dustyn WALTON, 20-Tyson KEITH, 21-Colt TWEETEN, 23-Jason CORTEZ, 24-Triston SCHWAB, 25-Troy TWEETEN, 26-A. JOHNSTON, 27-Anthony KOCH, 28-Caleb DURGIN, 33-Kade GREER, 34-Joseph HARRIS, 36-Don REED, 37-Marius BAKKA, 40-Dalton MCKINSEY, 41-Josh KUHBACHER, 42-Austin WAHLER, 45-Zach OLSON, 47-Drew WANGLER, 62-Hunter DEATON.

Natrona County: 4-COUGHENOUR, C., 6-DEVORE, Braxton, 10-BENARDIS, Matt, 11-WILLIAMS, Karim, 14-HERRERA, Dominic, 15-DAHILL, Caleb, 34-RICHNER, Weston, 35-BERRY, Keegan, 88-LANGI, Isaac, 89-FERAUD, Marc.

### Scoring Summary (Final) The Automated ScoreBook Campbell County vs Natrona County (Nov 15, 2014 at Laramie, Wyo.)

Campbell County (9-3) vs. Natrona County (12-0) Date: Nov 15, 2014 • Site: Laramie, Wyo. • Stadium: War Memorial Stadium Attendance:

Score by Quarters	1	2	3	4	Total
Campbell County	0	0	0	7	7
Natrona County	0	10	13	7	30

Otr Time Scoring Play

2nd 11:53 NC - RICHNER, Weston 24 yd field goal, 8-28 3:06	0 - 3
07:58 NC - BROWN, Stevann 9 yd run (RICHNER, Weston kick), 5-47 2:34	0 - 10
3rd 07:47 NC - WILSON, Logan 41 yd pass from HARSHMAN, Josh (RICHNER, Weston kick), 6-49 2:35	0 - 17
00:19 NC - BROWN, Stevann 1 yd run (RICHNER, Weston kick failed), 3-43 0:5	59 0 - 23
4th 10:50 NC - ANDERSEN, Chase 57 yd pass from LUERS, Austin (RICHNER, Weston kick), 3-58 0:52	0 - 30
OO: 39 CC - Jordan FISCHER 15 yd pass from Dalton HOLST (Drew WANGLER kick), 6-55 1:10	7 - 30

V-H

Kickoff time: 4 p.m. • End of Game: 6:17 pm • Total elapsed time: 2:17 Officials: Referee: Alden Donston; Umpire: Kelly Brennan; Linesman: Dave Beard; Line judge: Richard Wright; Back judge: Tony Garber;

Temperature: 4F • Wind: E 8 mph • Weather: Feel likes -11F

# Team Statistics (Final) The Automated ScoreBook Campbell County vs Natrona County (Nov 15, 2014 at Laramie, Wyo.)

	CC	NC
FIRST DOWNS	11	15
Rushing	3	9
Passing	7	6
Penalty	1	0
NET YARDS RUSHING	21	170
Rushing Attempts	19	46
Average Per Rush	1.1	3.7
Rushing Touchdowns	0	2
Yards Gained Rushing	62	189
Yards Lost Rushing	41	19
NET YARDS PASSING	138	194
Completions-Attempts-Int	8-31-5	9-16-2
Average Per Attempt	4.5	12.1
Average Per Completion	17.2	21.6
Passing Touchdowns	17.2	21.0
TOTAL OFFENSE YARDS	159	364
Total offense plays	50	62
Average Gain Per Play	3.2	5.9
Fumbles: Number-Lost	0-0	3-1
Penalties: Number-Yards	0-0	8-73
PUNTS-YARDS	4-111	3-132
	27.8	44.0
Average Yards Per Punt Net Yards Per Punt		
	27.2	42.0
Inside 20	0	0
50+ Yards	0	0
Touchbacks	0	0
Fair catch	1	1
KICKOFFS-YARDS	2-78	6-325
Average Yards Per Kickoff	39.0	54.2
Net Yards Per Kickoff	32.0	24.3
Touchbacks	0	1
Punt returns: Number-Yards-TD	1-6-0	2-2-0
Average Per Return	6.0	1.0
Kickoff returns: Number-Yds-TD	5-159-0	1-14-0
Average Per Return	31.8	14.0
Interceptions: Number-Yds-TD	2-2-0	5-36-0
Fumble Returns: Number-Yds-TD	0-0-0	0-0-0
Miscellaneous Yards	0	0
Possession Time	16:18	31:42
1st Quarter	4:33	7:27
2nd Quarter	3:24	8:36
3rd Quarter	4:57	7:03
4th Quarter	3:24	8:36
Third-Down Conversions	2 of 10	6 of 14
Fourth-Down Conversions	0 of 3	2 of 2
Red-Zone Scores-Chances	1-1	3-4
Touchdowns	1-1	2-4
Field goals	0-1	1-4
Sacks By: Number-Yards	2-7	5-27
PAT Kicks	1-1	3-4
Field Goals	0-0	1-1
Points off turnovers	0	9

### Individual Statistics (Final) The Automated ScoreBook Campbell County vs Natrona County (Nov 15, 2014 at Laramie, Wyo.)

### Campbell County

#### Natrona County

RushingNo.Zach TAYLOR6Talon NELSON3Roo ATEN2Madden PIKULA5Dalton HOLST3Totals19	8       26       10       16       0       21       5.3         2       3       0       3       0       3       1.5         5       9       13       -4       0       6       -0.8         8       0       16       -16       0       0       -5.3	RushingNo. 0HARSHMAN, Josh13BROWN, Stevann15BURGEN, Casson11WILSON, Logan1DAHILL, Caleb2WEN, Jeffrey1BENARDIS, Matt1WILLIAMS, Karim1TeAM1Totals46	Gain LossNetTDLgAvg807730425.6680682204.523914051.31101101111.0404042.0303033.0000000.001-100-1.002-200-2.0189191702423.7
Dalton HOLST 8- Madden PIKULA 0	C-A-I         Yds         TD         Long         Sack           -27-3         138         1         38         3           O-4-2         0         0         2           -31-5         138         1         38         5	HARSHMAN, Josh 6-1 BURGEN, Casson 2 LUERS, Austin 1-	A-IYdsTDLongSack1-18414114-15303111-05715706-21942572
Jordan FISCHER Nick ATEN Caden ERICKSON Zach OLSON	D. Yards         TD         Long           4         85         0         38           1         15         1         15           1         14         0         14           1         12         0         12           1         12         0         12           1         138         1         38	ReceivingNo.LUERS, Austin3BROWN, Stevann3WILSON, Logan2ANDERSEN, Chase1Totals9	YardsTDLong58031230125614157157194257
PuntingNo.Parker LONG4Totals4	111 27.8 38 0 0	PuntingNo.WILSON, Logan3Totals3	YdsAvgLongIn20TB13244.0480013244.04800
ReturnsNoJordan FISCHER1MATUSKA, Dillon0Madden PIKULA0Talon NELSON0Totals1	Punt       Kickoff       Intercept         Yds       Lg       No       Yds       Lg       No       Yds       Lg         6       6       0       0       0       0       0       0         0       0       1       20       20       0       0       0         0       0       2       94       68       0       0       0         0       0       2       45       34       2       2       2         6       6       5       159       68       2       2       2	ReturnsNoYoBURGEN, Casson1ANDERSEN, Chase1	Intercept       Intercept         Intercept
Field goals Qtr	Time Dist Result		Time Dist Result 11:53 24 yards Good
<u>Kickoffs</u> <u>No.</u> Drew WANGLER 2	<u>Yards Avg TB OB</u> 78 39.0 0 0	Kickoffs No. RICHNER, Weston 6	<u>Yards Avg TB OB</u> 325 54.2 1 0
Madden PIKULA - Zach TAYLOR 2	nRcvKRPRIRTotal685450214840940090200002201506021	All-purposeRunBROWN, Stevann68HARSHMAN, Josh73WILSON, Logan11LUERS, Austin0	RcvKRPRIRTotal23000910001790560010775800058

FUMBLES: Campbell County-None. Natrona County-HARSHMAN, Josh 2-1; BURGEN, Casson 1-0.

#### Defensive Statistics (Final) The Automated ScoreBook Campbell County vs Natrona County (Nov 15, 2014 at Laramie, Wyo.)

# Campbell County	Solo	Ast	Total	Sacks-Yds	TFL-Yds	FF	FR-Yds	Int-Yds	BrUp	Blks	QBH
88 MATUSKA, Dillon	10	4	14	1.0-4	3.0-10	-	-	-	-	-	-
35 Zach TAYLOR	6	5	11	-	-	-	-	-	-	-	-
12 Jordan FISCHER	6	1	7	-	-	1	-	-	-	-	-
19 Nick ATEN	3	3	6	-	-	-	-	-	-	-	-
66 QUINONES, Carlos	3	3	6	-	1.0-1	1	1-0	-	-	-	-
31 Zach CLARK	2	2	4	-	1.0-1	-	-	-	-	-	-
52 B. SHELSTAD	2	2	4	-	-	-	-	-	-	-	-
4 Parker LONG	2	0	2	-	-	-	-	-	-	-	-
14 Dalton HOLST	2	0	2	-	-	-	-	-	-	-	-
9 Josh HUGHES	2	0	2	-	-	-	-	-	-	-	-
1 Caden ERICKSON	2	0	2	-	-	-	-	-	-	-	-
29 Roo ATEN	2	0	2	-	-	-	-	-	-	-	-
8 Talon NELSON	1	0	1	-	-	-	-	2-2	-	-	-
65 Lane TUCKER	1	0	1	1.0-3	1.0-3	-	-	-	-	-	-
72 VOILES, Lane	0	1	1	-	-	-	-	-	-	-	-
7 Drayson HLADKY	0	1	1	-	-	-	-	-	-	-	-
Totals	44	22	66	2.0-7	6.0-15	2	1-0	2-2	0	0	0
# Natrona County	Solo	Ast	Total 3	Sacks-Yds	TFL-Yds	FF	FR-Yds	Int-Yds	BrUp	Blks	QBH
32 JACOBS, Joe	5	2	7	2.0-11	3.0-12	-	-	-	-	-	-
9 O'NEAL, Layne	2	3	5	0.5-4	1.5-14	-	-	-	1	-	-
83 OLSEN, Ryan	3	0	3	-	-	-	-	-	-	-	-
75 JONES, Morgan	2	1	3	-	2.0-3	-	-	-	-	-	-
62 FRANZEN, Parker	0	3	3	0.5-5	0.5-5	-	-	-	-	-	-
18 WEN, Jeffrey	2	0	2	-	-	-	-	-	-	-	-
5 WILSON, Logan	2	0	2	-	-	-	-	1-10	1	-	-
2 HARSHMAN, Josh	1	1	2	-	-	-	-	2-17	-	-	-
53 HETT, Caleb	1	1	2	0.5-1	0.5-1	-	-	-	-	-	-
70 BERGMAN, Peter	1	1	2	0.5-1	0.5-1	-	-	-	-	-	-
13 ANDERSEN, Chase	1	1	2	-	-	-	-	-	1	-	-
69 MORGAN, Trevor	0	2	2	0.5-3	0.5-3	-	-	-	1	-	-
51 FERGUSON, Lance	0	2	2	0.5-2	0.5-2	-	-	-	-	-	-
89 FERAUD, Marc	1	0	1	-	-	-	-	-	-	-	-
11 WILLIAMS, Karim	1	0	1	-	-	-	-	-	-	-	-
12 BURGEN, Casson	1	0	1	-	-	-	-	2-9	-	-	-
88 LANGI, Isaac	1	0	1	-	-	-	-	-	-	-	-
34 RICHNER, Weston	0	1	1	-	-	-	-	-	-	-	-
Totals	24	18	42	5.0-27	9.0-41	0	0-0	5-36	4	0	0

# Drive Chart (By Team) (Final) The Automated ScoreBook Campbell County vs Natrona County (Nov 15, 2014 at Laramie, Wyo.)

Drive Started					Driv	e Ended	Consum	ned	
Team	Qtr	Spot	Time	Obtained	Spot	Time	How lost	PI - Yds	TOP
CC	1st	C31	09:27	Fumble	C45	06:36	Punt	5 - 14	2:51
CC		C17	04:41	Interception	C30	02:59	Interception	5 - 13	1:42
CC	2nd	C13	11:53	Kickoff	C16	10:32	Punt	3 - 3	1:21
CC		C27	07:58	Kickoff	C35	05:55	Punt	6 - 8	2:03
CC		C08	00:00	Interception	C08	00:00	End of half	0 - 0	0:00
CC	3rd	C20	12:00	Kickoff	C32	10:22	Punt	4 - 12	1:38
CC		N31	07:47	Kickoff	N32	06:03	Interception	4 - (1)	1:44
CC		C28	02:34	Punt	C35	01:18	Interception	3 - 7	1:16
CC		C37	00:19	Kickoff	N42	11:42	Downs	5 - 21	0:37
CC	4th	N47	10:50	Kickoff	N34	09:46	Interception	5 - 13	1:04
CC		C36	05:14	Punt	N27	04:22	Interception	4 - 37	0:52
CC		C45	01:49	Punt	N00	00:39	*TOUCHDOWN	6 - 55	1:10.

	1st	2nd	3rd	4th	1st	2nd	
Campbell County	Qtr	Qtr	Qtr	Qtr	Half	Half	Total
Time of possession	04:33	03:24	04:57	03:24	07:57	08:21	16:18
3rd down conversions	0-2	1-3	0-2	1-3	1-5	1-5	2-10
Average field position	C24	C20	C38	C44	C22	C41	C34
4th down conversions	0-0	0-0	0-1	0-2	0-0	0-3	0-3

	Drive Started					Driv	e Ended	Consum	ned
Team	Qtr	Spot	Time	Obtained	Spot	Time	How lost	PI - Yds	TOP
NC	1st	N35	12:00	Kickoff	C31	09:27	Fumble	5 - 34	2:33
NC		N22	06:36	Punt	N42	04:41	Interception	6 - 20	1:55
NC		C35	02:59	Interception	C07	11:53	*FIELD GOAL	8 - 28	3:06.
NC	2nd	C47	10:32	Punt	C00	07:58	*TOUCHDOWN	5 - 47	2:34.
NC		N37	05:55	Punt	C37	00:00	Interception	11 - 26	5:55.
NC	3rd	C49	10:22	Punt	C00	07:47	<b>*TOUCHDOWN</b>	6 - 49	2:35
NC		N18	06:03	Interception	N25	02:34	Punt	6 - 7	3:29
NC		C43	01:18	Interception	C00	00:19	*TOUCHDOWN	3 - 43	0:59.
NC	4th	N42	11:42	Downs	C00	10:50	*TOUCHDOWN	3 - 58	0:52
NC		N20	09:46	Interception	N27	05:14	Punt	6 - 7	4:32
NC		N11	04:22	Interception	N13	01:49	Punt	3 - 2	2:33
NC		N21	00:39	Kickoff	N19	00:00	End of half	1 - (2)	0:39

	1st	2nd	3rd	4th	1st	2nd	
Natrona County	Qtr	Qtr	Qtr	Qtr	Half	Half	Total
Time of possession	07:27	08:36	07:03	08:36	16:03	15:39	31:42
3rd down conversions	2-3	2-5	0-2	2-4	4-8	2-6	6-14
Average field position	N40	N45	N42	N23	N42	N31	N36
4th down conversions	0-0	1-1	1-1	0-0	1-1	1-1	2-2

# Drive Chart (By Quarter) (Final) The Automated ScoreBook Campbell County vs Natrona County (Nov 15, 2014 at Laramie, Wyo.)

			Drive S	tarted		Driv	e Ended	Consum	ned
Team	Qtr	Spot	Time	Obtained	Spot	Time	How lost	PI - Yds	TOP
NC	1st	N35	12:00	Kickoff	C31	09:27	Fumble	5 - 34	2:33
CC		C31	09:27	Fumble	C45	06:36	Punt	5 - 14	2:51
NC		N22	06:36	Punt	N42	04:41	Interception	6 - 20	1:55
CC		C17	04:41	Interception	C30	02:59	Interception	5 - 13	1:42
NC		C35	02:59	Interception	C07	11:53	*FIELD GOAL	8 - 28	3:06.
CC	2nd	C13	11:53	Kickoff	C16	10:32	Punt	3 - 3	1:21
NC		C47	10:32	Punt	C00	07:58	*TOUCHDOWN	5 - 47	2:34 .
CC		C27	07:58	Kickoff	C35	05:55	Punt	6 - 8	2:03
NC		N37	05:55	Punt	C37	00:00	Interception	11 - 26	5:55.
CC		C08	00:00	Interception	C08	00:00	End of half	0 - 0	0:00
CC	3rd	C20	12:00	Kickoff	C32	10:22	Punt	4 - 12	1:38
NC		C49	10:22	Punt	C00	07:47	*TOUCHDOWN	6 - 49	2:35
CC		N31	07:47	Kickoff	N32	06:03	Interception	4 - (1)	1:44
NC		N18	06:03	Interception	N25	02:34	Punt	6 - 7	3:29
CC		C28	02:34	Punt	C35	01:18	Interception	3 - 7	1:16
NC		C43	01:18	Interception	C00	00:19	*TOUCHDOWN	3 - 43	0:59.
CC		C37	00:19	Kickoff	N42	11:42	Downs	5 - 21	0:37
NC	4th	N42	11:42	Downs	C00	10:50	*TOUCHDOWN	3 - 58	0:52
CC		N47	10:50	Kickoff	N34	09:46	Interception	5 - 13	1:04
NC		N20	09:46	Interception	N27	05:14	Punt	6 - 7	4:32
CC		C36	05:14	Punt	N27	04:22	Interception	4 - 37	0:52
NC		N11	04:22	Interception	N13	01:49	Punt	3 - 2	2:33
CC		C45	01:49	Punt	NOO	00:39	*TOUCHDOWN	6 - 55	1:10.
NC		N21	00:39	Kickoff	N19	00:00	End of half	1 - (2)	0:39

### Quickie Statistics (Final) Campbell County vs Natrona County (Nov 15, 2014 at Laramie, Wyo.)

	CC	NC
Score	7	30
FIRST DOWNS	11	15
RUSHES-YARDS (NET)	19-21	46-170
PASSING YDS (NET)	138	194
Passes Att-Comp-Int	31-8-5	16-9-2
TOTAL OFFENSE PLAYS-YARDS	50-159	62-364
Fumble Returns-Yards	0-0	0-0
Punt Returns-Yards	1-6	2-2
Kickoff Returns-Yards	5-159	1-14
Interception Returns-Yards	2-2	5-36
Punts (Number-Avg)	4-27.8	3-44.0
Fumbles-Lost	0-0	3-1
Penalties-Yards	0-0	8-73
Possession Time	16:18	31:42
Third-Down Conversions	2 of 10	6 of 14
Fourth-Down Conversions	0 of 3	2 of 2
Red-Zone Scores-Chances	1-1	3-4

Natrona County

7 - 30

#### Campbell County

		i tati olia oconity	
Rushing	No. Gain Loss Net TD Lg Avg	Rushing No. Gain Loss Net T	D Lg Avg
Zach TAYLOR	6 24 2 22 0 13 3.7		0 42 5.6
Talon NELSON	3 26 10 16 0 21 5.3	BROWN, Stevann 15 68 0 68	2 20 4.5
Roo ATEN	2 3 0 3 0 3 1.5	BURGEN, Casson 11 23 9 14	0 5 1.3
Madden PIKULA	5 9 13 -4 0 6 -0.8		0 11 11.0
Passing	C-A-I Yds TD Long Sack	Passing C-A-I Yds TD I	Long Sack
Dalton HOLST	8-27-3 138 1 38 3	HARSHMAN, Josh 6-11-1 84 1	41 1
Madden PIKULA	0-4-2 0 0 0 2	BURGEN, Casson 2-4-1 53 0	31 1
Receiving	No. Yards TD Long	Receiving No. Yards TD Lo	ng
Talon NELSON	4 85 0 38		31
Jordan FISCHER	1 15 1 15		12
Nick ATEN	1 14 0 14		41
Caden ERICKSON	1 12 0 12	, 5	57
Punting	No. Yds Avg Long In20 TB	Punting No. Yds Avg Long	, In20 TB
Parker LONG	4 111 27.8 38 0 0	WILSON, Logan 3 132 44.0 48	
		,	
Punt Returns	No. Yards TD Long	Punt Returns No. Yards TD Lor	ng
Jordan FISCHER	1 6 0 6	BURGEN, Casson 1 5 0	5
		ANDERSEN, Chase 1 -3 0	0
Kick Returns	No. Yards TD Long	Kick Returns No. Yards TD Lor	ng
Talon NELSON	2 45 0 34		14
Madden PIKULA	2 94 0 68		
Tackles	UA-A Total Sacks TFL	Tackles UA-A Total Sacks	TFL
MATUSKA, Dillon	10-4 14 1.0 3.0	JACOBS, Joe 5-2 7 2.0	3.0
Zach TAYLOR	6-5 11 0.0 0.0	O'NEAL, Layne 2-3 5 0.5	1.5
Jordan FISCHER	6-1 7 0.0 0.0	OLSEN, Ryan 3-0 3 0.0	0.0
Nick ATEN	3-3 6 0.0 0.0	JONES, Morgan 2-1 3 0.0	2.0
		5	
Qtr Time	Scoring Play		V-H
2nd 11:53	NC - RICHNER, Weston 24 yd field goal,	, 8-28 3:06	0 - 3
07:58	NC - BROWN, Stevann 9 yd run (RICHN		0 - 10
3rd 07:47	NC - WILSON, Logan 41 yd pass from HARSHMAN, Jo		0 - 17
00:19	NC - BROWN, Stevann 1 yd run (RICHN		0 - 23
4th 10:50	NC - ANDERSEN, Chase 57 yd pass from LUERS, Aus		0 - 30

OO: 39 CC - Jordan FISCHER 15 yd pass from Dalton HOLST (Drew WANGLER kick), 6-55 1:10

# Play-by-Play Summary (1st quarter) Campbell County vs Natrona County (Nov 15, 2014 at Laramie, Wyo.)

Campbell County wo	<i>on the toss and deferred. Natrona County will receive</i> Drew WANGLER kickoff 39 yards to the NC21, WILLIAMS, Karim return 14 yards to the NC35	
	(Drayson HLADKY; Zach CLARK).	
1-10 NC 35	BROWN, Stevann rush for no gain to the NC35 (MATUSKA, Dillon).	
2-10 NC 35	HARSHMAN, Josh pass complete to WILSON, Logan for 15 yards to the 50 yardline, 1ST DOWN	P1
	NC (Zach TAYLOR).	
1-10 NC 50	HARSHMAN, Josh rush for 14 yards to the CC36, 1ST DOWN NC (Jordan FISCHER).	R2
1-10 CC 36	BROWN, Stevann rush for 5 yards to the CC31 (Zach TAYLOR; Jordan FISCHER).	
2-5 CC 31	HARSHMAN, Josh rush for no gain to the CC31, fumble forced by QUINONES, Carlos, fumble by	
	HARSHMAN, Josh recovered by CC QUINONES, Carlos at CC31.	
	<i>5 plays, 34 yards, 2:33</i>	
1-10 CC 31	Y drive start at 09:27. Zach TAYLOR rush for 2 yards to the CC33 (O'NEAL, Layne;FRANZEN, Parker).	
2-8 CC 33	Timeout Campbell County, clock 09:00.	
2-8 CC 33	Zach TAYLOR rush for 13 yards to the CC46, 1ST DOWN CC (BERGMAN, Peter).	R1
1-10 CC 46	Zach TAYLOR rush for 9 yards to the NC45 (O'NEAL, Layne).	
2-1 NC 45	Dalton HOLST pass incomplete to Zach TAYLOR (MORGAN, Trevor).	
3-1 NC 45	Dalton HOLST sacked for loss of 10 yards to the CC45 (FRANZEN, Parker; JACOBS, Joe).	
4-11 CC 45	Parker LONG punt 38 yards to the NC17, BURGEN, Casson return 5 yards to the NC22 (Zach	
	TAYLOR).	
	<i>5 plays, 14 yards, 2:51</i>	
	drive start at 06:36, NC ball on NC22.	
1-10 NC 22 2-5 NC 27	HARSHMAN, Josh pass complete to LUERS, Austin for 5 yards to the NC27 (Josh HUGHES). HARSHMAN, Josh rush for 4 yards to the NC31 (Nick ATEN;MATUSKA, Dillon).	
3-1 NC 31	BROWN, Stevann rush for 20 yards to the CC49, 1ST DOWN NC (Zach TAYLOR).	R3
1-10 CC 49	WEN, Jeffrey rush for 2 yards to the CC47 (Zach CLARK; QUINONES, Carlos), PENALTY NC	NO
1 10 00 17	holding 9 yards to the NC42, NO PLAY.	
1-19 NC 42	HARSHMAN, Josh pass incomplete to WILSON, Logan.	
2-19 NC 42	HARSHMAN, Josh pass incomplete to ANDERSEN, Chase.	
3-19 NC 42	HARSHMAN, Josh pass intercepted by Talon NELSON at the CC15, Talon NELSON return 2 yards	
	to the CC17 (OLSEN, Ryan).	
	<i>6 plays, 20 yards, 1:55</i>	
1-10 CC 17	Y drive start at 04:41. Roo ATEN rush for no gain to the CC17 (JACOBS, Joe).	
2-10 CC 17	Dalton HOLST pass complete to Nick ATEN for 14 yards to the CC31, 1ST DOWN CC (HARSHMAN,	P2
2-10 00 17	Josh).	12
1-10 CC 31	Zach TAYLOR rush for loss of 1 yard to the CC30 (JONES, Morgan).	
2-11 CC 30	Dalton HOLST pass incomplete to Zach TAYLOR.	
3-11 CC 30	Dalton HOLST pass intercepted by WILSON, Logan at the CC45, WILSON, Logan return 10 yards	
	to the CC35 (Talon NELSON).	
	<i>5 plays, 13 yards, 1:42</i>	
	drive start at 02:59.	D4
1-10 CC 35 1-10 CC 24	WILSON, Logan rush for 11 yards to the CC24, 1ST DOWN NC (Josh HUGHES). HARSHMAN, Josh rush for 4 yards to the CC20 (MATUSKA, Dillon).	R4
2-6 CC 20	BROWN, Stevann rush for 4 yards to the CC16 (Roo ATEN).	
3-2 CC 16	HARSHMAN, Josh rush for 4 yards to the CC12, 1ST DOWN NC (Nick ATEN; Zach TAYLOR).	R5
1-10 CC 12	HARSHMAN, Josh rush for 6 yards to the CC6 (Jordan FISCHER).	
2-4 CC 06	HARSHMAN, Josh rush for loss of 1 yard to the CC7 (QUINONES, Carlos).	
	END OF 1st QUARTER: Natrona County 0, Campbell County 0	

		Time		1st D	owns	5	Conve	rsions			
Quarter Summary	Score	Poss	R	Ρ	Х	Т	3rd	4th	Rushing	Passing	Penalties
Campbell County	0	04:33	1	1	0	2	0-2	0-0	6-13	1-4-1-14	0-0
Natrona County	0	07:27	4	1	0	5	1-2	0-0	12-71	2-5-1-20	1-9

# Play-by-Play Summary (2nd quarter) Campbell County vs Natrona County (Nov 15, 2014 at Laramie, Wyo.)

3-5 CC 07	Start of 2nd quarter, clock 12:00.	
3-5 CC 07	HARSHMAN, Josh pass incomplete to WILSON, Logan.	
4-5 CC 07	RICHNER, Weston field goal attempt from 24 GOOD, clock 11:53.	
	Natrona County 3, Campbell County 0	
	<i>8 plays, 28 yards, 3:06</i>	
	RICHNER, Weston kickoff 58 yards to the CC2, Talon NELSON return 11 yards to the CC13 (JACOBS, Joe).	
CAMPBELL COUNT	Y drive start at 11:53.	
1-10 CC 13	Talon NELSON rush for 5 yards to the CC18 (MORGAN, Trevor; O'NEAL, Layne).	
2-5 CC 18	Madden PIKULA rush for loss of 2 yards to the CC16 (JONES, Morgan).	
3-7 CC 16	Madden PIKULA pass incomplete to Talon NELSON.	
4-7 CC 16	Parker LONG punt 31 yards to the CC47, fair catch by ANDERSEN, Chase.	
	<i>3 plays, 3 yards, 1:21</i>	
1-10 CC 47	' drive start at 10:32. BROWN, Stevann rush for 1 yard to the CC46 (QUINONES,Carlos; Zach TAYLOR).	
2-9 CC 46	Timeout Natrona County, clock 09:54.	
2-9 CC 46	BURGEN, Casson pass complete to LUERS, Austin for 31 yards to the CC15, 1ST DOWN NC (Roo	Pé
	ATEN).	
1-10 CC 15	BURGEN, Casson rush for 1 yard to the CC14 (Zach TAYLOR).	
2-9 CC 14	BURGEN, Casson rush for 5 yards to the CC9 (Nick ATEN).	
3-4 CC 09	BROWN, Stevann rush for 9 yards to the CCO, 1ST DOWN NC, TOUCHDOWN, clock 07:58.	R
1-G CC 02	RICHNER, Weston kick attempt good. Natrona County 10, Campbell County 0	
	5 plays, 47 yards, 2:34	
	RICHNER, Weston kickoff 59 yards to the CC1, Madden PIKULA return 26 yards to the CC27	
	(OLSEN, Ryan).	
	Y drive start at 07:58.	
1-10 CC 27 2-10 CC 27	Dalton HOLST pass incomplete to Talon NELSON (WILSON, Logan). Dalton HOLST pass incomplete to Talon NELSON.	
3-10 CC 27	Dalton HOLST pass complete to Tation NELSON. Dalton HOLST pass complete to Zach OLSON for 12 yards to the CC39, 1ST DOWN CC (ANDERSEN,	P:
5-10 00 27	Chase).	1.
1-10 CC 39	Zach TAYLOR rush for no gain to the CC39 (FERGUSON, Lance; JONES, Morgan).	
2-10 CC 39	Dalton HOLST pass incomplete to Caden ERICKSON (O'NEAL, Layne).	
3-10 CC 39	Dalton HOLST sacked for loss of 4 yards to the CC35 (FERGUSON, Lance; JACOBS, Joe).	
4-14 CC 35	Parker LONG punt 25 yards to the NC40, ANDERSEN, Chase return -3 yards to the NC37	
	(Jordan FISCHER). 6 plays, 8 yards, 2:03	
NATRONA COUNTY	' drive start at 05:55.	
1-10 NC 37	BURGEN, Casson rush for 1 yard to the NC38 (Nick ATEN; Zach CLARK).	
2-9 NC 38	BURGEN, Casson rush for 3 yards to the NC41 (MATUSKA, Dillon).	
3-6 NC 41	BURGEN, Casson pass complete to LUERS, Austin for 22 yards to the CC37, 1ST DOWN NC,	P
	out-of-bounds (Dalton HOLST).	
1-10 CC 37	BROWN, Stevann rush for 4 yards to the CC33 (B. SHELSTAD; VOILES, Lane).	
2-6 CC 33 2-6 CC 33	Timeout Natrona County, clock 03:38. BURGEN, Casson rush for 5 yards to the CC28 (Zach CLARK).	
3-1 CC 28	BROWN, Stevann rush for no gain to the CC28 (MATUSKA, Dillon; QUINONES, Carlos).	
4-1 CC 28	BROWN, Stevann rush for 6 yards to the CC22, 1ST DOWN NC (Parker LONG).	R
1-10 CC 22	BURGEN, Casson rush for 2 yards to the CC20, fumble forced by Jordan FISCHER, fumble by	
	BURGEN, Casson recovered by NC WILSON, Logan at CC20.	
2-8 CC 20	BURGEN, Casson rush for loss of 4 yards to the CC24 (MATUSKA, Dillon), PENALTY NC IB 10	
	yards to the CC34.	
2-22 CC 34	2nd and 22.	
2-22 CC 34 3-25 CC 37	BURGEN, Casson sacked for loss of 3 yards to the CC37 (Lane TUCKER). Timeout Natrona County, clock 00:01.	
3-25 CC 37 3-25 CC 37	BURGEN, Casson pass intercepted by Talon NELSON at the CC8, Talon NELSON return 0 yards	
3 23 00 37	to the CC8.	
	11 plays, 26 yards, 5:55	
	Y drive start at 00:00.	
1-10 CC 08	1st and 10.	
	End of half, clock 00:00. END OF 2nd QUARTER: Natrona County 10, Campbell County 0	
	END OF ZHU ZUARTER. Nationa County TO, Campbell County O	_
	Time 1st Downs Conversions	
Quarter Sur		
Campbell C	$0.03 \cdot 24$ 0 1 0 1 1 2 0 0 4 (1) 1 5 0 1 2 0 0	

0 1 0 1 2 2 0 4 1-3

2-5

0-0

1-1

4-(-1)

13-30

1-5-0-12

2-4-1-53

0-0

1-10

Campbell County 0 03:24

10 08:36

Natrona County

# Play-by-Play Summary (3rd quarter) Campbell County vs Natrona County (Nov 15, 2014 at Laramie, Wyo.)

Sta	art of 3rd quarter, clock 12:00, NC ball on NC40.	
CAMPBELL COUNTY dri	RICHNER, Weston kickoff 60 yards to the CCO, touchback.	
	Iton HOLST pass complete to Talon NELSON for 10 yards to the CC30, 1ST DOWN CC (WILSON,	P4
	gan). o ATEN rush for 3 yards to the CC33 (JACOBS, Joe).	
	ch TAYLOR rush for loss of 1 yard to the CC32 (JACOBS, Joe).	
	Iton HOLST pass incomplete to Troy TWEETEN (ANDERSEN, Chase).	
4-8 CC 32 Par	rker LONG punt 17 yards to the CC49, out-of-bounds.	
NATRONA COUNTY driv	4 plays, 12 yards, 1:38	
1-10 CC 49	HARSHMAN, Josh pass incomplete to ANDERSEN, Chase.	
2-10 CC 49	HARSHMAN, Josh rush for 5 yards to the CC44 (Zach TAYLOR; MATUSKA, Dillon).	
3-5 CC 44	HARSHMAN, Josh pass complete to BROWN, Stevann for 4 yards to the CC40 (B. SHELSTAD).	
4-1 CC 40	HARSHMAN, Josh rush for 1 yard to the CC39, 1ST DOWN NC (B. SHELSTAD; Zach TAYLOR).	R10
1-10 CC 39	HARSHMAN, Josh rush for no gain to the CC39, fumble by HARSHMAN, Josh recovered by NC HARSHMAN, Josh at CC41.	
2-12 CC 41	HARSHMAN, Josh pass complete to WILSON, Logan for 41 yards to the CCO, 1ST DOWN NC,	P11
	TOUCHDOWN, clock 07:47.	
1-G CC 02	RICHNER, Weston kick attempt good.	
	Natrona County 17, Campbell County 0 6 plays, 49 yards, 2:35	
	RICHNER, Weston kickoff 59 yards to the CC1, Madden PIKULA return 68 yards to the NC31	
	(FERAUD, Marc).	
CAMPBELL COUNTY dri		
	dden PIKULA sacked for loss of 4 yards to the NC35 (JACOBS, Joe). dden PIKULA pass incomplete to Josh HUGHES.	
	dden PIKULA rush for 3 yards to the NC32 (HARSHMAN, Josh; FRANZEN, Parker).	
	dden PIKULA pass intercepted by HARSHMAN, Josh at the NC5, HARSHMAN, Josh return 13	
yar	rds to the NC18, out-of-bounds (Caden ERICKSON).	
NATRONA COUNTY driv	<i>4 plays, minus 1 yard, 1:44</i> ve start at 06:03	
1-10 NC 18	BROWN, Stevann rush for 9 yards to the NC27 (Parker LONG).	
2-1 NC 27	BROWN, Stevann rush for 5 yards to the NC32, 1ST DOWN NC (Caden ERICKSON).	R12
1-10 NC 32 2-6 NC 36	BURGEN, Casson rush for 4 yards to the NC36 (MATUSKA, Dillon). BURGEN, Casson rush for 2 yards to the NC38 (Dalton HOLST), PENALTY NC holding 10 yards	
2-0 NC 30	to the NC28.	
2-14 NC 28	2nd and 14.	
2-14 NC 28	BROWN, Stevann rush for 1 yard to the NC29 (MATUSKA, Dillon).	
3-13 NC 29 4-17 NC 25	HARSHMAN, Josh sacked for loss of 4 yards to the NC25 (MATUSKA, Dillon). WILSON, Logan punt 47 yards to the CC28, downed.	
4-17 NG 25	6 plays, 7 yards, 3:29	
CAMPBELL COUNTY dri		
	neout Campbell County, clock 02:34.	
	dden PIKULA rush for 2 yards to the CC30 (JACOBS, Joe), PENALTY NC face mask 8 yards to eC36, NO PLAY.	
	dden PIKULA rush for 6 yards to the CC42, 1ST DOWN CC (WEN, Jeffrey).	R5
1-10 CC 42 Ma	dden PIKULA sacked for loss of 7 yards to the CC35 (O'NEAL, Layne; MORGAN, Trevor).	
	dden PIKULA pass intercepted by HARSHMAN, Josh at the CC47, HARSHMAN, Josh return 4	
yar	rds to the CC43 (Nick ATEN). <i>3 plays, 7 yards, 1:16</i>	
NATRONA COUNTY driv		
1-10 CC 43	HARSHMAN, Josh rush for 42 yards to the CC1, 1ST DOWN NC, out-of-bounds (Jordan FISCHER).	R13
1-G CC 01	HARSHMAN, Josh rush for no gain to the CC1 (MATUSKA, Dillon; QUINONES, Carlos).	
2-G CC 01 1-G CC 02	BROWN, Stevann rush for 1 yard to the CC0, TOUCHDOWN, clock 00:19. RICHNER, Weston kick attempt failed.	
	Natrona County 23, Campbell County 0	
	3 plays, 43 yards, 0:59	
	RICHNER, Weston kickoff 57 yards to the CC3, Talon NELSON return 34 yards to the CC37	
CAMPBELL COUNTY dri	(HETT, Caleb). ive start at 00:19	
	on NELSON rush for 21 yards to the NC42, 1ST DOWN CC (BURGEN, Casson).	R6
	END OF 3rd QUARTER: Natrona County 23, Campbell County 0	
Quarter Summar	Time 1st Downs Conversions ry Score Poss R P X T 3rd 4th Rushing Passing Penalties	
Campbell Count		
Natrona County		

# Play-by-Play Summary (4th quarter) Campbell County vs Natrona County (Nov 15, 2014 at Laramie, Wyo.)

1-10 NC 42	Start of 4th quarter, clock 12:00.	
1-10 NC 42	Dalton HOLST pass incomplete to Nick ATEN. Dalton HOLST pass incomplete to Caden ERICKSON.	
2-10 NC 42 3-10 NC 42	Dalton HOLST pass incomplete to Caden ERTCKSON.	
4-10 NC 42	Dalton HOLST pass incomplete to Talon NELSON.	
	5 plays, 21 yards, 0:37	
NATRONA COUNTY	drive start at 11:42.	
1-10 NC 42	BROWN, Stevann rush for 1 yard to the NC43 (MATUSKA, Dillon).	
2-9 NC 43	BURGEN, Casson pass incomplete to WILSON, Logan.	
3-9 NC 43	LUERS, Austin pass complete to ANDERSEN, Chase for 57 yards to the CCO, 1ST DOWN NC,	P14
1 0 00 00	TOUCHDOWN, clock 10:50.	
1-G CC 02	RICHNER, Weston kick attempt good. Natrona County 30, Campbell County 0	
1-G NC 40	PENALTY NC false start 5 yards to the NC35.	
	3 plays, 58 yards, 0:52	
	RICHNER, Weston kickoff 32 yards to the CC33, MATUSKA, Dillon return 20 yards to the NC47	
	(ANDERSEN, Chase; RICHNER, Weston).	
	Y drive start at 10:50.	
1-10 NC 47	Dalton HOLST pass incomplete to Jordan FISCHER, PENALTY NC face mask 15 yards to the	X7
1-10 NC 32	NC32, 1ST DOWN CC. 1st and 10.	
1-10 NC 32	Dalton HOLST sacked for loss of 2 yards to the NC34 (HETT, Caleb; BERGMAN, Peter).	
2-12 NC 34	Dalton HOLST pass incomplete to Josh HUGHES.	
3-12 NC 34	Dalton HOLST pass incomplete to Jordan FISCHER.	
4-12 NC 34	Dalton HOLST pass intercepted by BURGEN, Casson at the NCO, BURGEN, Casson return 0 yards	
	to the NCO, touchback.	
	5 plays, 13 yards, 1:04	
1-10 NC 20	′ drive start at 09:46. BROWN, Stevann rush for 2 yards to the NC22 (Nick ATEN).	
2-8 NC 22	BENARDIS, Matt rush for no gain to the NC22 (B. SHELSTAD).	
3-8 NC 22	HARSHMAN, Josh pass complete to BROWN, Stevann for 12 yards to the NC34, 1ST DOWN NC	P15
	(MATUSKA, Dillon).	
1-10 NC 34	HARSHMAN, Josh rush for loss of 1 yard to the NC33 (QUINONES, Carlos), PENALTY NC holding	
	11 yards to the NC23, NO PLAY.	
1-21 NC 23	WEN, Jeffrey rush for 3 yards to the NC26 (Jordan FISCHER).	
2-18 NC 26 3-11 NC 33	HARSHMAN, Josh pass complete to BROWN, Stevann for 7 yards to the NC33 (Zach TAYLOR). PENALTY NC encroachment 5 yards to the NC28.	
3-16 NC 28	WILLIAMS, Karim rush for loss of 1 yard to the NC27 (Zach CLARK).	
4-17 NC 27	WILSON, Logan punt 37 yards to the CC36, fair catch by Jordan FISCHER.	
	6 plays, 7 yards, 4:32	
	Y drive start at 05:14.	
1-10 CC 36	Dalton HOLST pass incomplete to Caden ERICKSON.	
2-10 CC 36	Dalton HOLST pass complete to Talon NELSON for 23 yards to the NC41, 1ST DOWN CC (WEN,	P8
1-10 NC 41	Jeffrey). Dalton HOLST pass complete to Talon NELSON for 14 yards to the NC27, 1ST DOWN CC (WILSON,	P9
	Logan).	17
1-10 NC 27	Dalton HOLST pass intercepted by BURGEN, Casson at the NC2, BURGEN, Casson return 9 yards	
	to the NC11.	
	4 plays, 37 yards, 0:52	
	' drive start at 04:22.	
1-10 NC 11 2-6 NC 15	DAHILL, Caleb rush for 4 yards to the NC15 (QUINONES,Carlos). BURGEN, Casson rush for loss of 2 yards to the NC13 (MATUSKA, Dillon).	
3-8 NC 13	DAHILL, Caleb rush for no gain to the NC13 (Zach TAYLOR).	
4-8 NC 13	WILSON, Logan punt 48 yards to the CC39, Jordan FISCHER return 6 yards to the CC45,	
	out-of-bounds (WILLIAMS, Karim).	
	3 plays, 2 yards, 2:33	
	Y drive start at 01:49.	
1-10 CC 45	Dalton HOLST pass complete to Talon NELSON for 38 yards to the NC17, 1ST DOWN CC (LANGI,	P10
1-10 NC 17	Isaac). Dalton HOLST pass incomplete to Talon NELSON.	
2-10 NC 17	Dalton HOLST pass complete to Caden ERICKSON for 12 yards to the NC5, 1ST DOWN CC (OLSEN,	P11
2 10 110 17	Ryan).	
1-G NC 05	Dalton HOLST pass incomplete to Talon NELSON.	
2-G NC 05	Talon NELSON rush for loss of 10 yards to the NC15 (O'NEAL, Layne).	
3-G NC 15	Dalton HOLST pass complete to Jordan FISCHER for 15 yards to the NCO, TOUCHDOWN, clock	
1.0 10.00	00: 39.	
1-G NC 02	Drew WANGLER kick attempt good.	
	Natrona County 30, Campbell County 7	

# Play-by-Play Summary (4th quarter) Campbell County vs Natrona County (Nov 15, 2014 at Laramie, Wyo.)

Drew WANGLER kickoff 39 yards to the NC21, downed. NATRONA COUNTY drive start at 00:39. 1-10 NC 21 TEAM rush for loss of 2 yards to the NC19. End of game, clock 00:00.

				1,	olay,	mine	us 2 yai	rds, 0:3	<i>?9</i>				
	FINAL SCORE: Natrona County 30, Campbell County 7												
	Time 1st Downs Conversions												
Quarter Summary	Score	Poss	R	Ρ	Х		3rd	4th	Rushing	Passing	Penalties		
Campbell County	7	03:24	0	4	1	5	1-3	0-2	2-(-12)	5-17-2-102	0-0		
Natrona County	7	08:36	0	2	0	2	2-4	0-0	9-5	3-4-0-76	4-36		