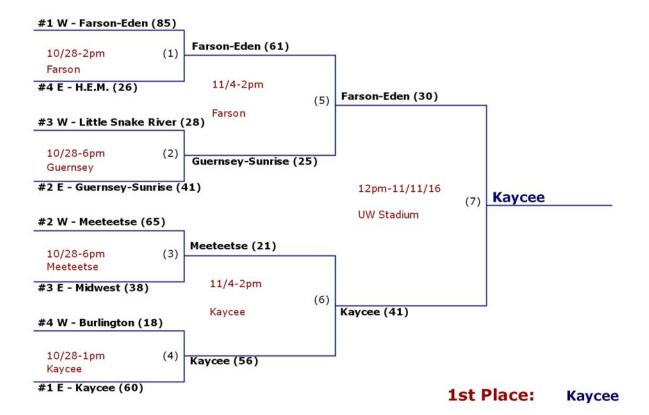


2016 State 1A - 6 Man Football Championship Bracket





2nd Place: Farson-Eden

NCAA OFFICIAL SCORING SUMMARY Kaycee Buckaroos vs. Farson-Eden Pronghorns Overall Record Now 11-0 Stadium War memorial Overall Record Now 10-1 Date Nov. 11, 2016 Site Laramie, WY (City, State) Attendance ___ Score by Quarters 2 3 OT LOT LOT OT: Final (V) Kaycee 15 12 41 (H) Fargon-Eden 30 16 Sample: 7-64 7-0 Tim Brown Kick FSU 7:43 John Smith 36 Pass from Bill Jones (Conversion) (Drive (Score) (Scoring Play) (Time (Qtr.) (Team) Plays-Yds.) Left) Rouse pass to Ramirez Kick Failed 0-6 Kaycee Kick Failed 10-12 7:16 Barlow 17 ya pass from Kick Blocked 6-12 F.E. 5:12 Ramirez 2 yd. rush
9:11 Rouse pass to Stafford 6-18 Rush Failed 6-26 Kaycee Largent Kick 7:45 32 yard rush Mitchelson Rezzonico 14-26 F.E. 9:40 Mitchelson 27 yd. run F.E. 22-26 REZZONICO Pass-Rouse 7:50 Elmer 27 yd. run 22-33 2:21 Ramirez 13 yd. run Largent Kick 22-41 2:12 Rezzonico 12 yd. Kickoff Rezzonica F.E. 30-41

Time of Game: Kickoff 12:00 pm	¹ End of Game	m_ Total Elapsed Time 1:55
Officials Myron Heny, Da Lundberg, Chris Ed	Ve Beemer Victo	or Cordes, Stan
Lundhera Chric Fo	Julande	
Laraberg, CMIS Co	(was.	^
Temperature 52° Wind $55E$	_ at <u>19</u> MPH Weather	<u>Sunny</u>

NCAA® FINAL TEAM STATISTICS

	Kaycee	Farson-Edon
	Visitor	Home
First Downs	12	12
Rushing	9	8
Passing	3	Loud
Penalty	0	D
Rushing Attempts	37	burney haven's
Yards Gained Rushing	225	250
Yards Lost Rushing	41	hanfi hamf
Net Yards Rushing	184	206
Net Yards Passing	71	1/5
Passes Attempted	10	13.
Passes Completed	5	7
Had Intercepted		/
Total Offensive Plays	4 4	for more
Total Net Yards	255	321
Average Gain Per Play	5.43	5.63
Fumbles: Number—Lost	0-0	2-1
Penalties: Number—Yards	3 - 35	3 - 25
Number of Punts—Yards	4-101	0-0
Average Per Punt	25,3	\circ
Punt Returns: Number—Yards	0-0	Danie 1 23
Kickoff Returns: Number—Yards	3 - 39	4-126
Interception Returns: Number—Yards	1-0	0-0
*Fumble Returns: Number—Yards	0-0	0-0
**Time of Possession		
Third-Down Conversions (Include overtimes)	of	of
Fourth-Down Conversions (Include overtimes)	of	of
Sacks By: Number—Yards		

^{*}Record only fumbles (includes backward passes) returned for yardage.
**Time of Possession does not include overtime periods and should total 60 minutes.

NCAA® FINAL INDIVIDUAL STATISTICS

Farson-Eden Kaycee Home Visitor Rushing Att. Rushing Lost Net TD Long sines Ramilee2 utchelsor imer 34 ucero 9 Rouse 4 ezzonico duf hand **Totals** Totals Passing Att.-Comp.-Int. Passing TD Sacks Att.-Comp.-Int. Yards Long Gines ou se applequist 24 -4-0 mitchelson -7-0 24 Totals Pass Receiving Pass Receiving No. TD Yards Long Barlow mitchelson 24 Totals Totals **Punting Punting** No. Yards Avg. Long 25.3 24 4 0 Totals Totals Field Goals Field Goals (After player's name list distances of each attempt and circle FGs (After player's name list distances of each attempt and circle FGs Made, e.g., 46- (23) -35) Made, e.g., 46- (23) -35) **Punts Punts** Kickoffs Int. Passes All Returns* No. Yds. LP All Returns* No. Yds. LP No. Yds. LP No. Yds. LP Mitchelson Sarrett Lucero Kamirez Rezzonia

Totals

Kickoffs

No. Yds. LP No. Yds. LP

Gain

Net

101

TD Long

(

36

36

TD

0

Yards

-

115

Yards

Yards

No.

No.

Sacks

Long

36

Long

Avg.

Int. Passes

Lost

TD

Long

Totals

Copyright 1997 National Collegiate Athletic Association

NCAA® DEFENSIVE STATISTICS

TEAM: Kaycee

<u> </u>					T	Т	Pass	·	T B	·
Sample:			Tackle		TFL-	* FR -	Int	Pass	Pass Sacks	
55 Jones, R.	LB	Solo 4	AT 3	Total 7	Yds. 1-6	Yds. 1-14	Yds	Def.	Yds. 1-	Other
(No.) (Player)	(Pos.)		J	'	1-0	1-14	1-14	1	5	
1 Troll, Nathan	LB		<u> </u>							
7 Bradshaw, Justin	NG					1				
9 Rouse, Hunter		11	1//	5	5					
12 Cleveland, Eric	LB	****								
14 Stafford, Reed	S	JHT I	J11 444	14	2-5					
15 Ealy, Dion	DE			<u> </u>						
18 Garrett, Atticus	LB	\	LHY	6	1-2	1-13	1 #			
22 Elmer, Hunter			of the second	6	1 Corr	11-17				
24 Ramirez, Danny		1111	HT	9						
27 Kukowski, Ben		1111	SHT I'S	12						
		§		16						
33 Aragon, Nicholas	LB			-						
35 Waldie, Clayton	LB									
48 Austin, Brice	LB	LHTII	HT III	15						FF
81 Largent, Mark	DE			17	1-10				1-13	۲۱
82 Malli, Connor	LB									
88 Blakeman, Rio	NG				***					
										,,,,,,,,,,,,,,,,,,,,,,,,,,,,,,,,,,,,,,,
,										
	`									
	J		<u> </u>					<u>l</u>		

NCAA® DEFENSIVE STATISTICS

TEAM: Farson-Eden

Sample: Solo AT Total Yds. Yds. Ags. Def. Yds. Solo AT Total Yds. Yds. Def. Yds.		<u> </u>			<u>'</u>	γ	· · · ·	4		
Stope Stop	Cample		· · · · · · · · · · · · · · · · · · ·		4			ı		
(No.) (Player) (Pos.)		1	1	1	1	1 1	Yds	1 .		Other
11 Loredo, Hector 12 Makris, Ty 13 Applequist, Braxton 16 Ludwig, Billy 17 Misner, Reed 18 Sloan, Cody 21 Mitchelson, Lain 23 Johannessen, Jarren 24 Barker, Cortland 27 Jones, Hagan 29 Gail, Zach 34 Lucero, Cruz 35 Rezzonico, Thomas 36 Malec, Carter 41 Barlow, Eddie 44 Richey, Jake 45 Curtis, Ryan 55 Gines, Clancy			3	 	1-6	1-14	1-14	1 1	5	
12 Makris, Ty 13 Applequist, Braxton 16 Ludwig, Billy 17 Misner, Reed 18 Sloan, Cody 21 Mitchelson, Lain 23 Johannessen, Jarren 24 Barker, Cortland 27 Jones, Hagan 29 Gail, Zach 34 Lucero, Cruz 35 Rezzonico, Thomas 36 Malec, Carter 41 Barlow, Eddie 44 Richey, Jake 45 Curtis, Ryan 55 Gines, Clancy										
13 Applequist, Braxton 16 Ludwig, Billy 17 Misner, Reed 18 Sloan, Cody 21 Mitchelson, Lain 23 Johannessen, Jarren 24 Barker, Cortland 27 Jones, Hagan 29 Gail, Zach 34 Lucero, Cruz 35 Rezzonico, Thomas 36 Malec, Carter 41 Barlow, Eddie 44 Richey, Jake 45 Curtis, Ryan 55 Gines, Clancy								 		
16 Ludwig, Billy 17 Misner, Reed 18 Sloan, Cody 21 Mitchelson, Lain 23 Johannessen, Jarren 24 Barker, Cortland 11 Mill 2-7 2-15 27 Jones, Hagan 29 Gail, Zach 34 Lucero, Cruz 35 Rezzonico, Thomas 36 Malec, Carter 41 Barlow, Eddie 44 Richey, Jake 45 Curtis, Ryan 55 Gines, Clancy		11	1 1 1	10						
17 Misner, Reed 18 Sloan, Cody 21 Mitchelson, Lain 23 Johannessen, Jarren 24 Barker, Cortland 27 Jones, Hagan 29 Gail, Zach 34 Lucero, Cruz 35 Rezzonico, Thomas 36 Malec, Carter 41 Barlow, Eddie 44 Richey, Jake 45 Curtis, Ryan 55 Gines, Clancy				0						
18 Sloan, Cody 21 Mitchelson, Lain 23 Johannessen, Jarren 24 Barker, Cortland 27 Jones, Hagan 29 Gail, Zach 34 Lucero, Cruz 35 Rezzonico, Thomas 36 Malec, Carter 41 Barlow, Eddie 44 Richey, Jake 45 Curtis, Ryan 55 Gines, Clancy										
21 Mitchelson, Lain 23 Johannessen, Jarren 24 Barker, Cortland 11 2-7 2-15 27 Jones, Hagan 29 Gail, Zach 34 Lucero, Cruz 35 Rezzonico, Thomas 36 Malec, Carter 41 Barlow, Eddie 44 Richey, Jake 45 Curtis, Ryan 55 Gines, Clancy 11										
23 Johannessen, Jarren 24 Barker, Cortland 11		11/15	1111	- Q						
24 Barker, Cortland 11 2-15 27 Jones, Hagan 29 Gail, Zach 1 1 34 Lucero, Cruz 35 Rezzonico, Thomas 1 9 36 Malec, Carter 1 1 9 41 Barlow, Eddie 44 Richey, Jake 45 Curtis, Ryan 1 1 1 55 Gines, Clancy 100 101 1 1 1 1				0						
27 Jones, Hagan 29 Gail, Zach 34 Lucero, Cruz 35 Rezzonico, Thomas 36 Malec, Carter 41 Barlow, Eddie 44 Richey, Jake 45 Curtis, Ryan 55 Gines, Clancy		11	W(1/11			-	· · · · · · · · · · · · · · · · · · ·			
29 Gail, Zach 34 Lucero, Cruz 35 Rezzonico, Thomas 36 Malec, Carter 41 Barlow, Eddie 44 Richey, Jake 45 Curtis, Ryan 55 Gines, Clancy		<u> </u>		11	2-1				2-15	
34 Lucero, Cruz 35 Rezzonico, Thomas 36 Malec, Carter 41 Barlow, Eddie 44 Richey, Jake 45 Curtis, Ryan 55 Gines, Clancy										
35 Rezzonico, Thomas 36 Malec, Carter 41 Barlow, Eddie 44 Richey, Jake 45 Curtis, Ryan 55 Gines, Clancy		<u> </u>		\			·			
36 Malec, Carter 41 Barlow, Eddie 44 Richey, Jake 45 Curtis, Ryan 55 Gines, Clancy										
41 Barlow, Eddie 44 Richey, Jake 45 Curtis, Ryan 55 Gines, Clancy	35 Rezzonico, Thomas		LAI III	9						
44 Richey, Jake 45 Curtis, Ryan 55 Gines, Clancy	36 Malec, Carter			1				*		
45 Curtis, Ryan 55 Gines, Clancy 100 101 101 102 103 104 105 107 107 108 108 109 109 109 109 109 109 109 109 109 109	41 Barlow, Eddie	144	al .	6						
45 Curtis, Ryan 55 Gines, Clancy 100 101 101 102 103 104 105 107 107 108 108 109 109 109 109 109 109 109 109 109 109	44 Richey, Jake									,
				4						
	55 Gines, Clancy	1(/)	4	8	2-7				1-9	



Vistors - Blue and White

Home Green

Kaycee Buckaroos vs. Farson-Eden Pronghorns 1A 6-Man State Championship Game

November 11, 2016

Jonah Field at War Memorial Stadium, Laramie, Wyoming

Game time: NOON Weathe is patly sunny and tempeaure is cool

lst quater Kaycee wins te toss nnd will defend e S. goal and kickoff

10000 - KC kicking off to FE - etuen by 21 to te H30 pitc to 21 to the H33 un to 55 runs to te 39 pitch to 34 for no gain

4th and 6 - 55 uns and doesn't make it - ball ove to KC

0837 - V36 run by V38 24 runs
pass C to 22 at te H19 fo a fist down
run by 24 to H17
run by 24 nea te goal line to te H2 - fist down
pass C to 24 pages fo a TD at 0646

kick no good 6-0/ 0645 - KC kicks off to FE kicks off and goes out of bounds FE as the ball at H20

run by 21 for 2 yds.

run by 34 to te H31

run by 55 fo a long gain

run by 21 for a shot gain

run by 34 fo a fist down

run by 55 fo a shot loss of th5ee

21 sacked fo a long loss

21 runs

55 treis to throww a pass by thows it out of bounds

intentioal gounding penalty

0330 - KC as te bal

run by 24 fo a shot gain un by 24 fo a good gain

run by 22 fo a nice gain

run by 24 for trheee yds.

pass IC by rouse

4th and four - penalty on FE wiegives-KG-a-fist-down 22 uns foa first down 1st and goal fom te H12

run by 24 fo a TD at 0050

congversion kick is no good

12-0

0050 - KC kicks off to FE - kick goes out of bounds
FE begins on the H25 -run by 21 fo a nice gain
run by 34 tackkled fo a loss of two yds.
run by 21 fo a first down

12-0 Kaycee at te end of te fist quate



November 11, 2016

Jonah Field at War Memorial Stadium, Laramie, Wyoming

2nd quater

18-6 Kaycee at ee end of te fist galf

```
1000 - run by 34 of FE
       run by 21 fo a sot gain
       un by 34 fo a small gain
       run by 55 close to a fist down to H18
       1st down fo FE - run by 21
       55 passes fo a tD to 41 at 0716
       35 kicking it's blocked
                                              12-6 favo of KC
0716 - FE kicking off to KC
       kicks off is no. 34 un by 9
       ball at H32
       run by 22 fo a loss of two
       run by 24 fo a goain of four
       run by 24 fo a gain of one
       pass C to 9 for a long gain to ete H9
       run by 24 fo a TD a 0512
       convesion un by 24 is no good fo te conversion
                                                            18-6 KC
0512 - KC kivks off to FE - run back by 21 fom e two yd. line
       ballon e H18
       run by 35 to te H26
       run by 35 close to a first down - yes
       run by 34
       run by 34 fo a sot gain
       run by 55 to te V35 - 4t down
       run by 21 close to a fis down
0232 - KC takes over
       24 runs fo a shot gain
       pass by 9 IC
       pass by 9 IC
       sma; os ove te ehad of e puner wo kicks anyway afe unning aound and it goes
             bounds
0159 - FEhas ee ball on H21
      run by 21
       run by 21 for a nice gain
      un by 55 acoss te 40 into KC teritory
      pitc back goes awry and is ecovered by 21
      passs by 55 is IC
      pass by 55 C to29
      55 pass IC - flag on te lay pass inefeeence
      FE still as e all1 55 pass almost inecepted
```

NCAA® QUICKIE STATISTICS

First Quarter Half Third Quarter Final (Circle One) Kaycee Farson-Eden Visitor Home ٥ First Downs..... 76 49 Passes—Att.-Comp.-Int..... - 3 --Total Offensive Plays—Yards *Fumble Returns—Yards..... Punt Returns—Yards..... Interception Returns—Yards Punts (Number-Average) Fumbles—Lost Time of Possession *Record only fumbles (includes backward passes) returned for yardage. INDIVIDUAL LEADERS Kaycee Farson-Eden Home Net Net Rushing Yards Rushing TD Long Att. Yards TD Long Komirez 39 14 3 Elmer 39 tchelson 3 16 Passing Att.-Comp.-Int. Yards Passing Att.-Comp.-Int. Yards TD Long 23 SUSE 17 24 24 amire2 Pass Receiving No. TD Yards Long Pass Receiving No. Yards TD Long Rmuse. 0 24 Elmer 23 0 Ramirez 2 Punting Avg. Long Punting No. Avg. Long argent 34 34

November 11, 2016

Jonah Field at War Memorial Stadium, Laramie, Wyoming

```
1300 hous e 3d quate egins
FE kicking off to KC
18-6 Kaycee leading
3rd quate
FE kicks to KC - 34 kicks 24 back fo KC - onsdie kick ecovered by KC at H39
1000- run by 22 fo a long gain
       run by 22 fo a sot gain
       pass by 9 IC to lagent
       pass C to 14 for a TD at 0911 pass from 9 convesin kick isgood!!
                    26-6 favo of KC
0911 - KC kicks to FE - into te EZ for a toucback
       FE as te ball
       run by 21
       run by 21
                  C tio 29 fo a long gain
       pass by
       run by 21 fo a long TD at 0745; convesion kick is good!
                                                                 26-14
0745 - FE kicks off to KC - kick off un back by 24 to V27
       un by 22
       run by 24
       pass by 9 but e's sacekd
       time out Kaycee
       run by 24 foa losss
       pass by 9 is IC - 4t down coming up
       punt by lageent is dipped by 21 but e ecoess
0505 - FE as te ball
       run by 21 fo a loss
       run by 35
       un b 21 passes back to C to 55
       un by 21 fo a shot gain
       run by 35 fo a sot loss
       run by 21 passes C to 29 fo a long gain to te V10
       run by 55
run by 44 down to te V5
       un by 35 - penalty on te play - holding on FE No. 45
       pass by 55 and inecepted and ten he dops it but 18 inecepted fo KC
Olll - KC as e ball - play called a touchback
       sacked 9 by FE
       run by 24 - flag on e play - penalty on FE decliend
       run by 24
end of e thid quate 26-14 Kaycee leading
```

November 11, 2016

Jonah Field at War Memorial Stadium, Laramie, Wyoming

```
4th quater - KC still as te ball on V
1000- punt y \, KC taken by 21 fo FE
      ball on V27
      un by 21 fo a TD fo FE at 0940 - kick is good 26-22 Kaycee
0940 - FE kicking off to KC
       onside kick - pooch kick - KC fumbles - KC eceoves
      ball on V22 -
      now te ball goes to FE ecoved by
      WAIT - kick off goes over
      kick off un by by 24 fo KC
      ball on V39
      un by 24
      unby 24
      un by 22 fo4 a loss
      unby 22 uns fo a TD at 0750 - convesion pass is good fofo te exta pt.
                   Kaycee 33 FE -22
                                                         24 fo ate pt
0750 - KC kicks off to FE -
      runs from e one yd. line no. 21 unning
      pass by 21 C to 44
      run by 21 fo a fist down
      unby 34
      run by 55 fo several yds.
      tie out at 0603
      pass by 21 loses e football and KC ecoves
0554 - KC as e ball -
      run by 24 fo a sot loss
      run to 22
       sacked is 9 %
      punt by KC lagent takesa FE bounce to te H22
0356 - FE as te ball
      pass by 21 is dopped in te backfield
      pass by 21 out of bounds
      pass IC by 13
       55 pass C 21 all goes ove to KC
0320 - KC as te ball
       4un by 29 for a loss
       time out at 0315
      un y 22
      run by 24
run by 24 fo a TD at 0221 - convesion kick is good by lagent 41-22 Kaycee leading
```



November 11, 2016

Jonah Field at War Memorial Stadium, Laramie, Wyoming

0221 - KC kicks off to FE
un back by 35 fo a TD at 0212 - convesion kick is good by 35
72 yd. kickoff etun
0212 - FE kicks o KC
squib kick is ecoveed by kc
un by 24 fo a long gain
run by 24
pass C t lagent from rouse


KC takes a knee and wins e WY state title fo a second gtaigt time

41-30 - Kaycee wins



2016 State 1A - 11 Man Football Championship Bracket





2nd Place: Tongue River

Scoring Summary (Final) The Automated ScoreBook

Pine Bluffs Hornets vs Tongue River Eagles (Nov 12, 2016 at Laramie, Wyo.)

Pine Bluffs Hornets vs. Tongue River Eagles

Date: Nov 12, 2016 • Site: Laramie, Wyo. • Stadium: War Memorial Stadium

Attendance:

Score by Quarters	1	2	3	4	Total
Pine Bluffs Hornets	0	3	0	7	10
Tongue River Eagles	0	0	7	0	7

Otr Time S	Scoring Play	V-H
2nd 00:27 F	PBHS - FORNSTROM, A. 27 yd field goal, 10-28 4:10	3 - 0
3rd 01:51 ⁻	TRHS - KUTTERER, B. 2 yd run (ARTACHO, A. kick), 13-69 7:10	3 - 7
4th 09:46 F	PBHS - THOMPSON, H. 18 yd pass from FORNSTROM, H. (FORNSTROM, A. kick), 10-70 3:57	10 - 7

Kickoff time: 1 p.m. • End of Game: 3:05 p.m • Total elapsed time: 2:05

Officials: Referee: Mike Jennings; Umpire: Dave Stoeger; Linesman: Jason Vowers;

Line judge: Marv Haiman; Back judge: Tim Williams;

Temperature: • Wind: • Weather:

Team Statistics (Final) The Automated ScoreBook

Pine Bluffs Hornets vs Tongue River Eagles (Nov 12, 2016 at Laramie, Wyo.)

	PBHS	TRHS
FIRST DOWNS	8	15
Rushing	4	12
Passing	4	2
Penalty	0	1
NET YARDS RUSHING	74	225
Rushing Attempts	31	49
Average Per Rush	2.4	4.6
Rushing Touchdowns	0	1
Yards Gained Rushing	99	230
Yards Lost Rushing	25	5
NET YARDS PASSING	54	24
Completions-Attempts-Int	5-11-0	4-12-3
Average Per Attempt	4.9	2.0
Average Per Completion	10.8	6.0
Passing Touchdowns	1	0
TOTAL OFFENSE YARDS	128	249
Total offense plays	42	61
Average Gain Per Play	3.0	4.1
Fumbles: Number-Lost	2-0	0-0
Penalties: Number-Yards	6-44	6-56
PUNTS-YARDS	6-236	1-47
Average Yards Per Punt	39.3	47.0
Net Yards Per Punt	37.3	47.0
Inside 20	3	1
50+ Yards	1	0
Touchbacks	0	0
Fair catch	0	0
KICKOFFS-YARDS	3-106	2-105
Average Yards Per Kickoff	35.3	52.5
Net Yards Per Kickoff	26.0	34.5
Touchbacks	0	0
Punt returns: Number-Yards-TD	1-0-0	1-12-0
Average Per Return	0.0	12.0
Kickoff returns: Number-Yds-TD	2-36-0	2-28-0
Average Per Return	18.0	14.0
Interceptions: Number-Yds-TD	3-62-0	0-0-0
Fumble Returns: Number-Yds-TD	0-0-0	0-0-0
Miscellaneous Yards	0	0
Possession Time	19:59	28:01
1st Quarter	3:15	8:45
2nd Quarter	5:13	6:47
3rd Quarter	4:50	7:10
4th Quarter	6:41	5:19
Third-Down Conversions	3 of 11	7 of 14
Fourth-Down Conversions	1 of 1	1 of 4
Red-Zone Scores-Chances	2-2	1-1
Touchdowns	1-2	1-1
Field goals	1-2	0-1
Sacks By: Number-Yards	1-1	0-0
PAT Kicks	1-1	1-1
Field Goals	1-1	0-0
Points off turnovers	3	0

Individual Statistics (Final) The Automated ScoreBook

Pine Bluffs Hornets vs Tongue River Eagles (Nov 12, 2016 at Laramie, Wyo.)

Pine Bluffs Hornets

Tongue River Eagles

Rushing LEWIS, Ruger FORNSTROM, H. STEGER, Kyle Totals	No. Gain Loss Net TD Lg Avg 23 68 7 61 0 14 2.7 5 30 15 15 0 24 3.0 3 1 3 -2 0 1 -0.7 31 99 25 74 0 24 2.4	Rushing No. Gain Loss Net TD Lg Avg KUTTERER, B. 34 175 4 171 1 26 5.0 LOBACH, Matt 14 55 0 55 0 10 3.9 KERNS, Will 1 0 1 -1 0 0 -1.0 Totals 49 230 5 225 1 26 4.6
Passing FORNSTROM, H. Totals	C-A-I Yds TD Long Sack 5-11-0 54 1 18 0 5-11-0 54 1 18 0	Passing C-A-I Yds TD Long Sack KUTTERER, B. 4-9-1 24 0 12 0 KERNS, Will 0-3-2 0 0 0 1 Totals 4-12-3 24 0 12 1
Receiving THOMPSON, H. FORNSTROM, A. DEPAULITTE, I. Totals	No. Yards TD Long 3 28 1 18 1 18 0 18 1 8 0 8 5 54 1 18	ReceivingNo.YardsTDLongKEO, Jay215012HATZENBILER, D.29010Totals424012
Punting FORNSTROM, H. Totals	No. Yds Avg Long In20 TB 6 236 39.3 55 3 0 6 236 39.3 55 3 0	Punting No. Yds Avg Long In20 TB KEO, Jay 1 47 47.0 47 1 0 Totals 1 47 47.0 47 1 0
Returns DEPAULITTE, I. GRAVES, Alex FORNSTROM, H. Totals	Punt Kickoff Intercept No Yds Lg No Yds Lg No Yds Lg 1 0 0 2 36 22 1 33 33 0 0 0 0 0 1 6 6 0 0 0 0 0 1 23 23 1 0 0 2 36 22 3 62 33	Returns No Yds Lg
Field goals FORNSTROM, A.	Otr Time Dist Result 2nd 00:27 27 yards Good	Field goals
Kickoffs FORNSTROM, A.	No. Yards Avg TB OB 3 106 35.3 0 1	KickoffsNo. YardsAvgTBOBARTACHO, A.210552.500
All-purpose DEPAULITTE, I. LEWIS, Ruger FORNSTROM, H. THOMPSON, H.	Run Rcv KR PR IR Total 0 8 36 0 33 77 61 0 0 0 61 15 0 0 0 23 38 0 28 0 0 0 28	All-purpose Run Rcv KR PR IR Total KUTTERER, B. 171 0 0 12 0 183 LOBACH, Matt 55 0 0 0 0 55 HATZENBILER, D. 0 9 28 0 0 37 KEO, Jay 0 15 0 0 0 15

FUMBLES: Pine Bluffs Hornets-FORNSTROM, H. 1-0; STEGER, Kyle 1-0. Tongue River Eagles-None.

Defensive Statistics (Final) The Automated ScoreBook Pine Bluffs Hornets vs Tongue River Eagles (Nov 12, 2016 at Laramie, Wyo.)

# Pine Bluffs Hornets	Solo	Ast	Total	Sacks-Yds	TFL-Yds	FF	FR-Yds	Int-Yds	BrUp	Blks	QBH
19 STEGER, Kyle	6	10	16	-	-	-	-	-	-	-	-
56 GRAVES, Alex	8	7	15	-	1.0-1	-	-	1-6	-	-	-
55 JEFFRES, Hunter	6	7	13	-	0.5-1	-	-	-	-	-	-
7 THOMPSON, H.	2	4	6	-	1.0-1	-	-	-	1	-	-
50 FORNSTROM, W.	1	5	6	1.0-1	1.5-3	-	-	-	-	-	-
65 MERRYFIELD, J.	2	3	5	-	-	-	-	-	-	-	-
10 FORNSTROM, H.	2	2	4	-	-	-	-	1-23	-	-	-
25 DEPAULITTE, I.	3	0	3	-	-	-	-	1-33	-	-	-
51 LIND, Tristan	1	2	3	-	-	-	-	-	-	-	-
58 SCHMIDL, Brad	1	1	2	-	-	-	-	-	-	-	-
33 LEWIS, Ruger	1	0	1	-	-	-	-	-	-	-	-
24 DEMANGOLD, Paul	1	0	1	-	-	-	-	-	-	-	-
77 HERMAN, Josh	0	1	1	-	-	-		-	-	-	
Totals	34	42	76	1.0-1	4.0-6	0	0-0	3-62	1	Ο	Ω
101413	34	42	70	1.0-1	4.0-0	U	0-0	3-02	'	O	U
# Tongue River Eagle				Sacks-Yds	TFL-Yds		FR-Yds	Int-Yds	·	Blks	J
									·	Ü	J
# Tongue River Eagle	Solo	Ast	Total		TFL-Yds				·	Ü	J
# Tongue River Eagle 21 LOBACH, Matt	Solo 3	Ast 7	Total 10		TFL-Yds 1.0-1				·	Ü	J
# Tongue River Eagle 21 LOBACH, Matt 5 KUTTERER, B.	Solo 3 2	Ast 7 5	Total 10 7		TFL-Yds 1.0-1 1.5-9				·	Ü	J
# Tongue River Eagle 21 LOBACH, Matt 5 KUTTERER, B. 78 DILLON-BENNETT,	Solo 3 2 2	Ast 7 5 5	Total 10 7 7		TFL-Yds 1.0-1 1.5-9				·	Ü	J
# Tongue River Eagle 21 LOBACH, Matt 5 KUTTERER, B. 78 DILLON-BENNETT, 23 HATZENBILER, D. 66 HEILING, Kyler 3 OSTLER, Ian	Solo 3 2 2 5	Ast 7 5 5 1	Total 10 7 7 6		TFL-Yds 1.0-1 1.5-9 0.5-1				·	Ü	J
# Tongue River Eagle 21 LOBACH, Matt 5 KUTTERER, B. 78 DILLON-BENNETT, 23 HATZENBILER, D. 66 HEILING, Kyler	Solo 3 2 2 5 2 4 2	Ast 7 5 5 1 4	Total 10 7 7 6 6 4 3		TFL-Yds 1.0-1 1.5-9 0.5-1 - 1.0-3				·	Ü	J
# Tongue River Eagle 21 LOBACH, Matt 5 KUTTERER, B. 78 DILLON-BENNETT, 23 HATZENBILER, D. 66 HEILING, Kyler 3 OSTLER, Ian 56 SCHRODER, Mason 12 KERNS, Will	Solo 3 2 2 5 2 4 2 2	Ast 7 5 5 1 4 0	Total 10 7 7 6 6 4		TFL-Yds 1.0-1 1.5-9 0.5-1 - 1.0-3				·	Ü	J
# Tongue River Eagle 21 LOBACH, Matt 5 KUTTERER, B. 78 DILLON-BENNETT, 23 HATZENBILER, D. 66 HEILING, Kyler 3 OSTLER, Ian 56 SCHRODER, Mason 12 KERNS, Will 25 BULLER, Cody	Solo 3 2 2 5 2 4 2 2 2	Ast 7 5 5 1 4 0 1 0 0	Total 10 7 7 6 6 4 3 2 2		TFL-Yds 1.0-1 1.5-9 0.5-1 - 1.0-3				·	Ü	J
# Tongue River Eagle 21 LOBACH, Matt 5 KUTTERER, B. 78 DILLON-BENNETT, 23 HATZENBILER, D. 66 HEILING, Kyler 3 OSTLER, Ian 56 SCHRODER, Mason 12 KERNS, Will 25 BULLER, Cody 44 SCHANKEY, Zack	Solo 3 2 2 5 2 4 2 2 2 1	Ast 7 5 5 1 4 0 1 0	Total 10 7 6 6 4 3 2 2 2		TFL-Yds 1.0-1 1.5-9 0.5-1 - 1.0-3				·	Ü	J
# Tongue River Eagle 21 LOBACH, Matt 5 KUTTERER, B. 78 DILLON-BENNETT, 23 HATZENBILER, D. 66 HEILING, Kyler 3 OSTLER, Ian 56 SCHRODER, Mason 12 KERNS, Will 25 BULLER, Cody	Solo 3 2 2 5 2 4 2 2 2	Ast 7 5 5 1 4 0 1 0 0	Total 10 7 7 6 6 4 3 2 2		TFL-Yds 1.0-1 1.5-9 0.5-1 - 1.0-3				·	Ü	J

Participation Report (Final) The Automated ScoreBook Pine Bluffs Hornets vs Tongue River Eagles (Nov 12, 2016 at Laramie, Wyo.)

Pine Bluffs Hornets: 7-THOMPSON, H., 10-FORNSTROM, H., 19-STEGER, Kyle, 20-FORNSTROM, A., 24-DEMANGOLD, Paul, 25-DEPAULITTE, I., 33-LEWIS, Ruger, 50-FORNSTROM, W., 51-LIND, Tristan, 55-JEFFRES, Hunter, 56-GRAVES, Alex, 58-SCHMIDL, Brad, 65-MERRYFIELD, J., 77-HERMAN, Josh.

Tongue River Eagles: 3-OSTLER, Ian, 5-KUTTERER, B., 12-KERNS, Will, 21-LOBACH, Matt, 23-HATZENBILER, D., 25-BULLER, Cody, 39-ARTACHO, A., 44-SCHANKEY, Zack, 56-SCHRODER, Mason, 66-HEILING, Kyler, 78-DILLON-BENNETT,, 81-KEO, Jay.

Drive Chart (By Team) (Final) The Automated ScoreBook

Pine Bluffs Hornets vs Tongue River Eagles (Nov 12, 2016 at Laramie, Wyo.)

	Drive Started					Drive	Consumed		
Team	Qtr	Spot	Time	Obtained	Spot	Time	How Iost	PI - Yds	TOP
PBHS	1st	P30	06:52	Downs	P41	03:37	Punt	6 - 11	3:15
PBHS	2nd	P38	08:37	Downs	P40	07:34	Punt	3 - 2	1:03
PBHS		T39	04:37	Interception	T11	00:27	*FIELD GOAL	10 - 28	4:10 .
PBHS	3rd	P29	11:52	Kickoff	P44	09:01	Punt	5 - 15	2:51
PBHS		P30	01:43	Kickoff	TOO	09:46	*TOUCHDOWN	10 - 70	3:57.
PBHS	4th	P17	08:32	Punt	P19	07:24	Punt	3 - 2	1:08
PBHS		T39	03:58	Interception	T42	02:24	Punt	3 - (3)	1:34
PBHS		T40	01:49	Interception	T46	00:04	Punt	3 - (6)	1:45

	1st	2nd	3rd	4th	1st	2nd	
Pine Bluffs Hornets	Qtr	Qtr	Qtr	Qtr	Half	Half	Total
Time of possession	03:15	05:13	04:50	06:41	08:28	11:31	19:59
3rd down conversions	1-2	0-3	1-2	1-4	1-5	2-6	3-11
Average field position	P30	P49	P29	P46	P43	P39	P40
4th down conversions	0-0	1-1	0-0	0-0	1-1	0-0	1-1

	Drive Started					Drive Ended			Consumed	
Team	Qtr	Spot	Time	Obtained	Spot	Time	How lost	PI - Yds	TOP	
TRHS	1st	T35	12:00	Kickoff	P30	06:52	Downs	10 - 35	5:08	
TRHS		T04	03:37	Punt	P38	08:37	Downs	14 - 58	7:00	
TRHS	2nd	T19	07:34	Punt	T40	04:37	Interception	7 - 21	2:57	
TRHS		T20	00:10	Kickoff	T27	00:00	End of half	1 - 7	0:10	
TRHS	3rd	T31	09:01	Punt	P00	01:51	*TOUCHDOWN	13 - 69	7:10 .	
TRHS	4th	T28	09:42	Kickoff	T36	08:32	Punt	3 - 8	1:10	
TRHS		T38	07:24	Punt	P47	03:58	Interception	6 - 15	3:26	
TRHS		T25	02:24	Punt	T46	01:49	Interception	6 - 21	0:35	
TRHS		T03	00:04	Punt	T02	00:00	End of half	1 - (1)	0:04	

	1st	2nd	3rd	4th	1st	2nd	
Tongue River Eagles	Qtr	Qtr	Qtr	Qtr	Half	Half	Total
Time of possession	08:45	06:47	07:10	05:19	15:32	12:29	28:01
3rd down conversions	2-3	2-4	2-3	1-4	4-7	3-7	7-14
Average field position	T19	T19	T31	T23	T19	T25	T22
4th down conversions	0-1	0-1	1-1	0-1	0-2	1-2	1-4

Drive Chart (By Quarter) (Final)

The Automated ScoreBook
Pine Bluffs Hornets vs Tongue River Eagles (Nov 12, 2016 at Laramie, Wyo.)

		_	Drive S	tarted	_	Drive	Consum	ned	
Team	Qtr	Spot	Time	Obtained	Spot	Time	How lost	PI - Yds	TOP
TRHS	1st	T35	12:00	Kickoff	P30	06:52	Downs	10 - 35	5:08
PBHS		P30	06:52	Downs	P41	03:37	Punt	6 - 11	3:15
TRHS		T04	03:37	Punt	P38	08:37	Downs	14 - 58	7:00
PBHS	2nd	P38	08:37	Downs	P40	07:34	Punt	3 - 2	1:03
TRHS		T19	07:34	Punt	T40	04:37	Interception	7 - 21	2:57
PBHS		T39	04:37	Interception	T11	00:27	*FIELD GOAL	10 - 28	4:10.
TRHS		T20	00:10	Kickoff	T27	00:00	End of half	1 - 7	0:10
PBHS	3rd	P29	11:52	Kickoff	P44	09:01	Punt	5 - 15	2:51
TRHS		T31	09:01	Punt	P00	01:51	*TOUCHDOWN	13 - 69	7:10 .
PBHS		P30	01:43	Kickoff	T00	09:46	*TOUCHDOWN	10 - 70	3:57.
TRHS	4th	T28	09:42	Kickoff	T36	08:32	Punt	3 - 8	1:10
PBHS		P17	08:32	Punt	P19	07:24	Punt	3 - 2	1:08
TRHS		T38	07:24	Punt	P47	03:58	Interception	6 - 15	3:26
PBHS		T39	03:58	Interception	T42	02:24	Punt	3 - (3)	1:34
TRHS		T25	02:24	Punt	T46	01:49	Interception	6 - 21	0:35
PBHS		T40	01:49	Interception	T46	00:04	Punt	3 - (6)	1:45
TRHS		T03	00:04	Punt	T02	00:00	End of half	1 - (1)	0:04

Play-by-Play Summary (1st quarter) Pine Bluffs Hornets vs Tongue River Eagles (Nov 12, 2016 at Laramie, Wyo.)

	FORNSTROM, A. kickoff 25 yards to the TRHS35, out-of-bounds, TRHS ball on TRHS35.	
1-10 Trhs 35	KUTTERER, B. rush for loss of 3 yards to the TRHS32 (FORNSTROM, W.; JEFFRES, Hunter).	
2-13 Trhs 32	KUTTERER, B. rush for 7 yards to the TRHS39 (STEGER, Kyle).	
3-6 Trhs 39	KUTTERER, B. pass complete to HATZENBILER, D. for 10 yards to the TRHS49, 1ST DOWN TRHS	P1
	(GRAVES, Alex).	
1-10 Trhs 49	KUTTERER, B. rush for 7 yards to the PBHS44 (GRAVES, Alex; STEGER, Kyle).	
2-3 Pbhs 44	KUTTERER, B. rush for 1 yard to the PBHS43 (THOMPSON, H.; GRAVES, Alex).	
3-2 Pbhs 43	KUTTERER, B. rush for 7 yards to the PBHS36, 1ST DOWN TRHS (STEGER, Kyle).	R2
1-10 Pbhs 36	LOBACH, Matt rush for 1 yard to the PBHS35 (GRAVES, Alex; STEGER, Kyle).	
2-9 Pbhs 35	KUTTERER, B. pass complete to KEO, Jay for 3 yards to the PBHS32 (GRAVES, Alex).	
3-6 Pbhs 32	· · · · · · · · · · · · · · · · · · ·	
4-6 Pbhs 32	KUTTERER, B. rush for 2 yards to the PBHS30 (GRAVES, Alex). 10 plays, 35 yards, 5:08	
DINE BLUEES HORN	IETS drive start at 06:52.	
	LEWIS, Ruger rush for 4 yards to the PBHS34 (HEILING, Kyler).	
2-6 Pbhs 34	LEWIS, Ruger rush for 1 yard to the PBHS35 (DILLON-BENNETT,).	
3-5 Pbhs 35	FORNSTROM, H. pass complete to THOMPSON, H. for 6 yards to the PBHS41, 1ST DOWN PBHS	P1
0 0 1 5110 00	(OSTLER, Ian).	
1-10 Pbhs 41	STEGER, Kyle rush for loss of 5 yards to the PBHS36, fumble by STEGER, Kyle recovered by	
	PBHS STEGER, Kyle at PBHS38.	
2-13 Pbhs 38	LEWIS, Ruger rush for 3 yards to the PBHS41 (KUTTERER, B.).	
3-10 Pbhs 41	FORNSTROM, H. rush for loss of 3 yards to the PBHS38, fumble by FORNSTROM, H. recovered	
	by PBHS FORNSTROM, H. at PBHS38, FORNSTROM, H. for 3 yards to the PBHS41 (LOBACH,	
	Matt; DILLON-BENNETT,).	
4-10 Pbhs 41	FORNSTROM, H. punt 55 yards to the TRHS4, downed.	
TONOUE DIVED 546	6 plays, 11 yards, 3:15	
	GLES drive start at 03:37.) D0
1-10 Trhs 04	KUTTERER, B. rush for 12 yards to the TRHS16, 1ST DOWN TRHS (GRAVES, Alex; FORNSTROM, H	.).R3
1-10 Trhs 16	KUTTERER, B. rush for 8 yards to the TRHS24 (STEGER, Kyle).	D4
2-2 Trhs 24 1-10 Trhs 26	KUTTERER, B. rush for 2 yards to the TRHS26, 1ST DOWN TRHS (GRAVES, Alex; MERRYFIELD, J.)	. K4
2-8 Trhs 28	LOBACH, Matt rush for 2 yards to the TRHS28 (MERRYFIELD, J.). LOBACH, Matt rush for 3 yards to the TRHS31 (FORNSTROM, H.; JEFFRES, Hunter).	
3-5 Trhs 31	PENALTY PBHS encroachment 5 yards to the TRHS36, 1ST DOWN TRHS.	X5
1-10 Trhs 36	KUTTERER, B. rush for 3 yards to the TRHS39 (THOMPSON, H.; JEFFRES, Hunter).	ΛJ
2-7 Trhs 39	LOBACH, Matt rush for 2 yards to the TRHS41 (JEFFRES, Hunter).	
2-1 11113 37	END OF 1st QUARTER: Tongue River Eagles 0, Pine Bluffs Hornets 0	

		Time		1st D	owns	6	Conver	sions			
Quarter Summary	Score	Poss	R	Р	Χ	Т	3rd	4th	Rushing	Passing	Penalties
Pine Bluffs Hornets	0	03:15	0	1	0	1	1-2	0-0	5-5	1-1-0-6	1-5
Tongue River Eagles	0	08:45	3	1	1	5	2-3	0-1	14-54	2-3-0-13	0-0

Quickie Statistics (1st quarter) Pine Bluffs Hornets vs Tongue River Eagles (Nov 12, 2016 at Laramie, Wyo.)

	PBHS	TRHS
Score	0	0
FIRST DOWNS	1	5
RUSHES-YARDS (NET)	5-5	14-54
PASSING YDS (NET)	6	13
Passes Att-Comp-Int	1-1-0	3-2-0
TOTAL OFFENSE PLAYS-YARD	S 6-11	17-67
Fumble Returns-Yards	0-0	0-0
Punt Returns-Yards	0-0	0-0
Kickoff Returns-Yards	0-0	0-0
Interception Returns-Yards	0-0	0-0
Punts (Number-Avg)	1-55.0	0-0.0
Fumbles-Lost	2-0	0-0
Penalties-Yards	1-5	0-0
Possession Time	03:15	08:45
Third-Down Conversions	1 of 2	2 of 3
Fourth-Down Conversions	0 of 0	0 of 1
	Tangua Divar	Facilia a

Pine	Bluffs	Hornets

Rushing No. Gain Loss Net TD Lg Avg LEWIS, Ruger 3 8 0 8 0 4 2.7 FORNSTROM, H. 1 3 3 0 0 0 0.0 STEGER, Kyle 1 0 3 -3 0 0 -3.0

Passing	C-A-I	Yds	TD	Long	Sack
FORNSTROM, H.	1-1-0	6	0	6	0

Receiving	No.	Yards	TD	Long
THOMPSON, H.	1	6	0	6

Punting	No.	Yds	Avg	Long	In20	TB
FORNSTROM, H.	1	55	55.0	55	1	0

Punt Returns	No.	Yards	TD	Long

Kick Returns	Nο	Yards	TD	Long
NICK NCTAINS	140.	i ai as	10	LOIIG

Tackles	UA-A	Total	Sacks	TFL
GRAVES, Alex	3-5	8	0.0	0.0
STEGER, Kyle	3-2	5	0.0	0.0
JEFFRES, Hunter	1-3	4	0.0	0.5
MERRYFIELD, J.	1-1	2	0.0	0.0

Tongue River Eagles

Rushing	No. (Gain L	.oss	Net	TD	Lg	Avg
KUTTERER, B.	10	49	3	46	0	12	4.6
LOBACH, Matt	4	8	0	8	0	3	2.0

Passing	C-A-I	Yds	TD	Long	Sack
KUTTERER, B.	2-3-0	13	0	10	0

Receiving	No.	Yards	TD	Long
HATZENBILER, D.	1	10	0	10
KEO, Jay	1	3	0	3

Punting No. Yds Avg Long In20 TB

Punt Returns No. Yards TD Long

Kick Returns	No.	Yards	TD	Long
•				

Tackles	UA-A	Total	Sacks	TFL
DILLON-BENNETT,	1-1	2	0.0	0.0
HEILING, Kyler	1-0	1	0.0	0.0
KUTTERER, B.	1-0	1	0.0	0.0
OSTLER, Ian	1-0	1	0.0	0.0

Play-by-Play Summary (2nd quarter)

Pine Bluffs Hornets vs Tongue River Eagles (Nov 12, 2016 at Laramie, Wyo.)

3-5 Trhs 41	Start of 2nd quarter, clock 12:00.	5.
3-5 Trhs 41	KUTTERER, B. rush for 9 yards to the 50 yardline, 1ST DOWN TRHS (LIND, Tristan).	R6
1-10 Trhs 50		D.7
2-5 Pbhs 45		R7
1-10 Pbhs 38	, , , , , , , , , , , , , , , , , , ,	
1-15 Pbhs 43 2-10 Pbhs 38	, , ,	
3-10 Pbhs 38		
4-10 Pbhs 38		
4-10 Pbhs 38		
4-10 FBHS 30	14 plays, 58 yards, 7:00	
PINE BLUEFS HORI	NETS drive start at 08:37.	
1-10 Pbhs 38	LEWIS, Ruger rush for loss of 1 yard to the PBHS37 (DILLON-BENNETT,; LOBACH, Matt).	
2-11 Pbhs 37	FORNSTROM, H. pass incomplete to FORNSTROM, A	
3-11 Pbhs 37	FORNSTROM, H. rush for 3 yards to the PBHS40 (HEILING, Kyler), PENALTY PBHS holding	
	declined.	
4-8 Pbhs 40	FORNSTROM, H. punt 41 yards to the TRHS19, downed.	
	3 plays, 2 yards, 1:03	
TONGUE RIVER EA	GLES drive start at 07:34.	
1-10 Trhs 19	LOBACH, Matt rush for 10 yards to the TRHS29, 1ST DOWN TRHS (FORNSTROM, H.).	R8
1-10 Trhs 29	KUTTERER, B. rush for 3 yards to the TRHS32 (STEGER, Kyle; JEFFRES, Hunter).	
2-7 Trhs 32	LOBACH, Matt rush for 6 yards to the TRHS38 (MERRYFIELD, J.).	
3-1 Trhs 38		R9
	Kyle).	
1-10 Trhs 50		
1 01 Tab - 20	to the TRHS39, NO PLAY.	
1-21 Trhs 39		
2-20 Trhs 40		
3-20 Trhs 40	to the TRHS39 (HATZENBILER, D.).	
	10 THE TRIBSSY (HATZENBILER, D.). 7 plays, 21 yards, 2:57	
PINE BLUEFS HORN	NETS drive start at 04:37.	
1-10 Trhs 39	Timeout Tongue River Eagles, clock 04:37.	
1-10 Trhs 39	LEWIS, Ruger rush for 4 yards to the TRHS35 (HATZENBILER, D.; KUTTERER, B.).	
2-6 Trhs 35	LEWIS, Ruger rush for 6 yards to the TRHS29, 1ST DOWN PBHS (HATZENBILER, D.).	R2
1-10 Trhs 29	LEWIS, Ruger rush for 2 yards to the TRHS27 (HATZENBILER, D.).	–
2-8 Trhs 27	STEGER, Kyle rush for no gain to the TRHS27 (SCHRODER, Mason).	
3-8 Trhs 27	Timeout Pine Bluffs Hornets, clock 02:28.	
3-8 Trhs 27	STEGER, Kyle rush for 1 yard to the TRHS26 (HEILING, Kyler), PENALTY PBHS holding 9 yards	
	to the TRHS36, NO PLAY.	
3-17 Trhs 36	FORNSTROM, H. pass incomplete to STEGER, Kyle (KEO, Jay).	
4-17 Trhs 36	FORNSTROM, H. pass complete to FORNSTROM, A. for 18 yards to the TRHS18, 1ST DOWN PBHS	P3
	(KEO, Jay).	
1-10 Trhs 18	LEWIS, Ruger rush for loss of 4 yards to the TRHS22 (KUTTERER, B.; HEILING, Kyler).	
2-14 Trhs 22	FORNSTROM, H. pass incomplete to THOMPSON, H., PENALTY TRHS pass interference 10 yards to	
	the TRHS12, NO PLAY.	
2-4 Trhs 12	LEWIS, Ruger rush for 1 yard to the TRHS11 (OSTLER, Ian).	
3-3 Trhs 11	FORNSTROM, H. pass incomplete to THOMPSON, H	
4-3 Trhs 11	FORNSTROM, A. field goal attempt from 27 GOOD, clock 00:27.	
	Pine Bluffs Hornets 3, Tongue River Eagles 0	
	10 plays, 28 yards, 4:27 EODNSTDOM: A kickoff 41 yards to the TDHS10, HAT7ENDILED, D, return 20 yards to the	

FORNSTROM, A. kickoff 41 yards to the TRHS19, HATZENBILER, D. return 20 yards to the TRHS39 (DEMANGOLD, Paul), PENALTY TRHS IB 20 yards to the TRHS19, 1st and 10, TRHS ball on TRHS20.

TONGUE RIVER EAGLES drive start at 00:10.

1-10 Trhs 20 LOBACH, Matt rush for 7 yards to the TRHS27 (STEGER, Kyle). End of half, clock 00:00.

1 play, 7 yards, 0:10

END OF 2nd QUARTER: Pine Bluffs Hornets 3, Tongue River Eagles 0

		Time		1st D	owns	;	Convers	sions			
Quarter Summary	Score	Poss	R	Р	Χ	Т	3rd	4th	Rushing	Passing	Penalties
Pine Bluffs Hornets	3	05:30	1	1	0	2	0-3	1-1	8-11	1-4-0-18	1-9
Tongue River Eagles	0	06:30	4	0	0	4	2-4	0-1	11-65	0-4-1-0	4-46

Quickie Statistics (Halftime) Pine Bluffs Hornets vs Tongue River Eagles (Nov 12, 2016 at Laramie, Wyo.)

Score

FIRST DOWNS

RUSHES-YARDS (NET)

	ROSHES TARDS (NET)	13 10	23 117
	PASSING YDS (NET)	24	13
	Passes Att-Comp-Int	5-2-0	7-2-1
	TOTAL OFFENSE PLAYS-YAR	DS 18-40	32-132
	Fumble Returns-Yards	0-0	0-0
	Punt Returns-Yards	0-0	0-0
	Kickoff Returns-Yards	0-0	1-20
	Interception Returns-Yards	1-6	0-0
	Punts (Number-Avg)	2-48.0	0-0.0
	Fumbles-Lost	2-0	0-0
	Penalties-Yards	2-14	4-46
	Possession Time	08:45	15:15
	Third-Down Conversions	1 of 5	4 of 7
	Fourth-Down Conversions	1 of 1	0 of 2
Pine Bluffs Hor	rnets	Tongue River E	agles
Rushing	No. Gain Loss Net TD Lg Avg	Rushing	No. Gain Loss Net TD Lg Avg
LEWIS, Ruger	9 21 5 16 0 6 1.8	KUTTERER, B.	16 79 3 76 0 12 4.8
FORNSTROM, H.	2 6 3 3 0 3 1.5	LOBACH, Matt	9 43 0 43 0 10 4.8
STEGER, Kyle	2 0 3 -3 0 0 -1.5		
Passing	C-A-I Yds TD Long Sack	Passing	C-A-I Yds TD Long Sack
FORNSTROM, H.	2-5-0 24 0 18 0	KUTTERER, B.	2-6-0 13 0 10 0
		KERNS, Will	0-1-1 0 0 0 0
Receiving	No. Yards TD Long	Receiving	No. Yards TD Long
FORNSTROM, A.	1 18 0 18	HATZENBILER, D.	1 10 0 10
THOMPSON, H.	1 6 0 6	KEO, Jay	1 3 0 3
Punting	No. Yds Avg Long In20 TB	Punting	No. Yds Avg Long In20 TB
	, ,		, , ,

PBHS

13-16

3

3

TRHS

25-119

0 9

FORNSTROM, H.	2-5-0	24 0	18 0	KUTTERER, B. KERNS, Will	2-6-0 0-1-1)	13 0 0 0	10 0	0
Receiving FORNSTROM, A. THOMPSON, H.	No. Yards 1 18 1 6	TD Long 0 18 0 6	•	Receiving HATZENBILER, D. KEO, Jay	No. Y 1 1	'ards 10 3	TD Lor 0 0	<u>ng</u> 10 3	
<u>Punting</u> FORNSTROM, H.		Avg Long I 8.0 55	n20 TB 2 0	Punting	No. Y	'ds A	vg Long	In20	ТВ
Punt Returns	No. Yards	TD Long		Punt Returns	No. Y	ards	TD Lor	<u>ng</u>	
Kick Returns	No. Yards	TD Long		Kick Returns HATZENBILER, D.	No. Y	ards 20	TD Lor	<u>ng</u> 20	
Tackles	UA-A Total	Sacks	TFL	Tackles	UA-A	Total	Sacks	TFL	
JEFFRES, Hunter	4-5 9	0.0	0.5	HATZENBILER, D.	3-1	4	0.0	0.0	
STEGER, Kyle	4-4 8	0.0	0.0	HEILING, Kyler	2-1	3	0.0	0.5	
GRAVES, Alex	3-5 8	0.0	0.0	KUTTERER, B.	1-2	3	0.0	0.5	
MERRYFIELD, J.	2-1 3	0.0	0.0	DILLON-BENNETT,	1-2	3	0.0	0.5	
<u> Qtr Time</u>	Scoring Play							V-H	
2nd 00:27	PBHS - FORNS	TROM, A. 27	yd field goa	I, 10-28 4:27				3 - 0	

Play-by-Play Summary (3rd quarter) Pine Bluffs Hornets vs Tongue River Eagles (Nov 12, 2016 at Laramie, Wyo.)

Start of 3rd quarter, clock 12:00. ARTACHO, A. kickoff 58 yards to the PBHS15, DEPAULITTE, I. return 14 yards to the PBHS29 (SCHANKEY, Zack).

1-10 Pbhs 29 1-5 Pbhs 34 1-6 Pbhs 48 1-7 Pbhs 49 1-7 Pbhs 49 1-7 Pbhs 49 1-8 Pbhs 49 1-8 Pbhs 49 1-8 Pbhs 49 1-8 Pbhs 49 1-9 Pbhs 49 1-10 Pbhs 40 1-10 Pbhs 30 1-10 Pbhs 40 1-10 Pbhs 40	PINE BLUFFS HORNETS of	OCHANNET, Zaun). Hriva etart at 11-52	
2-5 Pbhs 34 LEWIS, Ruger rush for 14 yards to the PBHS48, 1ST DOWN PBHS (BULLER, Cody). 1-10 Pbhs 48 STEGER, Kyle rush for 1 yard to the PBHS49 (SCHANKEY, Zack: DILLON-BENNETT,). 1-10 Pbhs 49 LEWIS, Ruger rush for no gain to the PBHS49 (DILLON-BENNETT,). 1-10 Fbhs 44 Pbhs 44 FORNSTROM, H. pass incomplete to FORNSTROM, A. 1-10 Pbhs 45 FORNSTROM, H. pass incomplete to FORNSTROM, A. 1-10 Trhs 35 KUTTERER, B. rush for 1 yards to the TRHS31 (STEGER, Kyle:FORNSTROM, W.). 1-10 Trhs 35 KUTTERER, B. rush for 10 yards to the TRHS35 (STEGER, Kyle:FORNSTROM, W.). 1-10 Trhs 35 KUTTERER, B. rush for 10 yards to the TRHS45, 1ST DOWN TRHS (GRAVES, Alex). 1-10 Pbhs 29 LOBACH, Matt rush for 5 yards to the PBHS24 (STEGER, Kyle:FORNSTROM, W.). 2-5 Pbhs 24 KUTTERER, B. rush for 2 yards to the PBHS24 (STEGER, Kyle:FORNSTROM, W.). 2-7 Pbhs 15 KUTTERER, B. rush for 3 yards to the PBHS21 (FORNSTROM, W.). 1-10 Pbhs 18 KUTTERER, B. rush for 3 yards to the PBHS41, TST DOWN TRHS (THOMPSON, H.;LIND, Tristan). 1-10 Pbhs 14 KUTTERER, B. rush for 3 yards to the PBHS15 (STEGER, Kyle:FORNSTROM, W.). 2-7 Pbhs 15 LOBACH, Matt rush for 1 yards to the PBHS13 (JEFFRES, Hunter). 1-6 Pbhs 14 KUTTERER, B. rush for 1 yard to the PBHS13 (JEFFRES, Hunter). 1-6 Pbhs 06 KUTTERER, B. rush for 1 yard to the PBHS10, clock 03:34, PENALTY TRHS false start 5 yards to the PBHS6, NO PLAY. 1-6 Pbhs 07 KUTTERER, B. rush for 1 yard to the PBHS2 (STEGER, Kyle:GRAVES, Alex). 1-7 Pbhs 15 Trhs 40 TRHS ball on TRHS45, ARTACHO, A. kickoff 47 yards to the PBHS8, DEPAULITTE, 1. return 22 yards to the PBHS30 (KERNS, Will). 1-7 Pbhs 30 LEWIS, Ruger rush for 1 yards to the PBHS31 (KUTTERER, B. SCHRODER, Mason). 2-9 Pbhs 31 LEWIS, Ruger rush for 3 yards to the PBHS31 (KUTTERER, B. SCHRODER, Mason). 2-9 Pbhs 31 LEWIS, Ruger rush for 6 yards to the PBHS31 (KUTTERER, B. SCHRODER, Mason). 2-9 Pbhs 30 LEWIS, Ruger rush for 6 yards to the PBHS30 (ORLER, Ian). 3-1 Pbhs 39 LEWIS, Ruger rush for 6 yards to the PBHS42. TST DOWN PBHS (LOBACH, Matt). 85 PDHS 30 LEWIS, R			
1-10 Pbhs 49 LEWIS, Ruger rush for 1 yard to the PBHS49 (SCHANKEY, Zack: DILLON-BENNETT,). 2-9 Pbhs 49 LEWIS, Ruger rush for no gain to the PBHS44. 3-14 Pbhs 44 FORNSTROM, H. pass incomplete to FORNSTROM, A 4-14 Pbhs 44 FORNSTROM, H. pass incomplete to FORNSTROM, A FORNSTROM, H. punt 37 yards to the TRHS19, KUTTERER, B. return 12 yards to the TRHS31 (LEWIS, Ruger). 5 plays, 15 yards, 2:51 TONGUE RI VER EAGLES drive start at 09:01. 1-10 Trhs 31 KUTTERER, B. rush for 4 yards to the TRHS45, 1ST DOWN TRHS (STEGER, Kyle). R10 1-10 Trhs 45 KUTTERER, B. rush for 10 yards to the PBHS29, 1ST DOWN TRHS (GRAVES, Alex). R11 1-10 Pbhs 29 LOBACH, Malt rush for 5 yards to the PBHS24 (STEGER, Kyle;FORNSTROM, W.). 2-5 Pbhs 24 KUTTERER, B. rush for 2 yards to the PBHS22 (FORNSTROM, W.). STEGER, Kyle). 3-3 Pbhs 22 KUTTERER, B. rush for 3 yards to the PBHS18, 1ST DOWN TRHS (THOMPSON, H.). LIND, Tristan). R12 1-10 Pbhs 18 KUTTERER, B. rush for 3 yards to the PBHS14 (THOMPSON, H.). 3-6 Pbhs 14 KUTTERER, B. rush for 1 yard to the PBHS14 (THOMPSON, H.). 4-5 Pbhs 15 LOBACH, Malt rush for 1 yard to the PBHS14 (THOMPSON, H.). 1-G Pbhs 06 KUTTERER, B. rush for 1 yard to the PBHS0, clock 03:34, PENALTY TRHS false start 5 yards to the PBHS0, Clock PBHS1, 1ST DOWN TRHS (THOMPSON, H.). 1-G Pbhs 07 KUTTERER, B. rush for 1 yard to the PBHS0, Clock 03:34, PENALTY TRHS false start 5 yards to the PBHS0, New Treatment of the PBHS1, 1ST DOWN TRHS (THOMPSON, H.). 1-G Pbhs 07 KUTTERER, B. rush for 1 yard to the PBHS0, TOUCHDOWN, clock 01:51. 1-G Pbhs 08 KUTTERER, B. rush for 5 yards to the PBHS0, TOUCHDOWN, clock 01:51. 1-G Pbhs 09 KUTTERER, B. rush for 5 yards to the PBHS0, TOUCHDOWN, clock 01:51. 1-G Pbhs 01 KUTTERER, B. rush for 5 yards to the PBHS0, TOUCHDOWN, clock 01:51. 1-G Pbhs 03 LEWIS, Ruger rush for 1 yard to the PBHS30 (USTLER, Ian). 3-1 Pbhs 30 LEWIS, Ruger rush for 8 yards to the PBHS30 (OSTLER, Ian). 3-1 Pbhs 31 LEWIS, Ruger rush for 6 yards to the PBHS30 (OSTLER, Ian). 3-1 Pbhs 42 FORNSTROM, H. pass complete			RΛ
2-9 Pbhs 49 LEWIS, Ruger rush for no gain to the PBHS49 (DILLON-BENNETT,). 3-9 Pbhs 49 PENALTY PBHS false start 5 yards to the PBHS44. 4-14 Pbhs 44 FORNSTROM, H. pass incomplete to FORNSTROM, A 4-14 Pbhs 44 FORNSTROM, H. punt 37 yards to the TRHS19, KUTTERER, B. return 12 yards to the TRHS31 (LEWIS, Ruger). 5 plays, 15 yards, 2:51 TONGUE RI VER EAGLES drive start at 09:01. 1-10 Trhs 31 KUTTERER, B. rush for 4 yards to the TRHS35 (STEGER, Kyle; FORNSTROM, W.). 2-6 Trhs 35 KUTTERER, B. rush for 10 yards to the TRHS45, 1ST DOWN TRHS (GTEGER, Kyle). R10 1-10 Pbhs 29 LOBACH, Matt rush for 5 yards to the PBHS29, 1ST DOWN TRHS (GRAVES, Alex). R11 1-10 Pbhs 29 LOBACH, Matt rush for 2 yards to the PBHS29, 1ST DOWN TRHS (GRAVES, Alex). R11 1-10 Pbhs 18 KUTTERER, B. rush for 4 yards to the PBHS24 (STEGER, Kyle; FORNSTROM, W.). 2-5 Pbhs 24 KUTTERER, B. rush for 2 yards to the PBHS18, 1ST DOWN TRHS (THOMPSON, H.; LIND, Tristan). R12 1-10 Pbhs 18 KUTTERER, B. rush for 4 yards to the PBHS18, 1ST DOWN TRHS (THOMPSON, H.; LIND, Tristan). R12 2-7 Pbhs 15 LOBACH, Matt rush for 1 yard to the PBHS14 (THOMPSON, H.). 3-6 Pbhs 14 KUTTERER, B. rush for 1 yard to the PBHS14 (THOMPSON, H.). 4-5 Pbhs 13 KUTTERER, B. pass complete to KEO, Jay for 12 yards to the PBHS1, 1ST DOWN TRHS (DEPAULITTE, I.). 1-G Pbhs 06 KUTTERER, B. rush for 1 yard to the PBHS0, clock 03:34, PENALTY TRHS false start 5 yards to the PBHS6, NO PLAY. 1-G Pbhs 07 KUTTERER, B. rush for 5 yards to the PBHS0, TOUCHDOWN, clock 01:51. 1-G Pbhs 08 KUTTERER, B. rush for 5 yards to the PBHS0, TOUCHDOWN, clock 01:51. 1-G Trhs 40 TRHS ball on TRHS45, ARTACHO, A. kickoff 47 yards to the PBHS8, DEPAULITTE, I. return 22 yards to the PBHS30 (USTLER, Ian). 3-1 Pbhs 30 LEWIS, Ruger rush for 8 yards to the PBHS31 (KUTTERER, B.; SCHRODER, Mason). 2-9 Pbhs 31 LEWIS, Ruger rush for 8 yards to the PBHS30 (OSTLER, Ian). 3-1 Pbhs 34 LEWIS, Ruger rush for 8 yards to the PBHS30 (OSTLER, Ian). 3-1 Pbhs 42 FORNSTROM, H. pass complete to DEPAULITTE, I. for 8 yards to the 50 yardline.		• 5 • • • • • • • • • • • • • • • • • •	11.4
3-9 Pbhs 49 PENALTY PBHS false start 5 yards to the PBHS44. 3-14 Pbhs 44 FORNSTROM, H. pass incomplete to FORNSTROM, A., 4-14 Pbhs 44 FORNSTROM, H. punt 37 yards to the TRHS19, KUTTERER, B. return 12 yards to the TRHS31 (LEWIS, Ruger). 5 plays, 15 yards, 2:51 TONGUE RI VER EAGLES drive start at 09:01. 1-10 Trhs 31 KUTTERER, B. rush for 10 yards to the TRHS35 (STEGER, Kyle; FORNSTROM, W.). 2-6 Trhs 35 KUTTERER, B. rush for 10 yards to the TRHS45, 1ST DOWN TRHS (STEGER, Kyle). R10 1-10 Trhs 45 KUTTERER, B. rush for 10 yards to the PBHS29, 1ST DOWN TRHS (GRAVES, Alex). R11 1-10 Pbhs 29 LOBACH, Matt rush for 5 yards to the PBHS24 (STEGER, Kyle; FORNSTROM, W.). 2-5 Pbhs 24 KUTTERER, B. rush for 2 yards to the PBHS24 (STEGER, Kyle; FORNSTROM, W.). 3-3 Pbhs 25 KUTTERER, B. rush for 2 yards to the PBHS24 (STEGER, Kyle; FORNSTROM, W.). 1-10 Pbhs 18 KUTTERER, B. rush for 3 yards to the PBHS18, 1ST DOWN TRHS (THOMPSON, H.; LIND, Tristan). R12 1-10 Pbhs 15 LOBACH, Matt rush for 1 yard to the PBHS14 (THOMPSON, H.). 3-6 Pbhs 15 LOBACH, Matt rush for 1 yard to the PBHS14 (THOMPSON, H.). KUTTERER, B. rush for 1 yard to the PBHS14 (THOMPSON, H.). KUTTERER, B. rush for 1 yard to the PBHS1, 1ST DOWN TRHS (THOMPSON, H.). CEPAULITTE, I.). 1-G Pbhs 01 LOBACH, Matt rush for 1 yard to the PBHS0, clock 03:34, PENALTY TRHS false start 5 yards to the PBHS6, NO PLAY. 1-G Pbhs 03 KUTTERER, B. rush for 1 yard to the PBHS0, Clock 03:34, PENALTY TRHS false start 5 yards to the PBHS6, NO PLAY. 1-G Pbhs 04 KUTTERER, B. rush for 5 yards to the PBHS0, THOMPSON, H.). Tongue River Eagles 7, Pine Bluffs Hornets 3 1-G Pbhs 05 KUTTERER, B. rush for 5 yards to the PBHS0, TOUCHDOWN, clock 01:51. Tongue River Eagles 7, Pine Bluffs Hornets 3 1-G Pbhs 30 LEWIS, Ruger rush for 8 yards to the PBHS31 (KUTTERER, B.;SCHRODER, Mason). LEWIS, Ruger rush for 1 yard to the PBHS31 (KUTTERER, B.;SCHRODER, Mason). LEWIS, Ruger rush for 8 yards to the PBHS39 (OSTLER, Ian). 1-10 Pbhs 31 EWIS, Ruger rush for 8 yards to the PBHS42, IST DOWN PBHS			
3-14 Pbhs 44 4-14 Pbhs 44 4-14 Pbhs 44 FORNSTROM, H. punt 37 yards to the TRHS19, KUTTERER, B. return 12 yards to the TRHS31 (LEWIS, Ruger). 5 plays, 15 yards, 2:51 TONGUE RI VER EAGLES drive start at 09:01. 1-10 Trhs 31 2-6 Trhs 35 KUTTERER, B. rush for 4 yards to the TRHS35 (STEGER, Kyle; FORNSTROM, W.). KUTTERER, B. rush for 10 yards to the PBHS29, 1ST DOWN TRHS (STEGER, Kyle). R10 1-10 Pbhs 29 LOBACH, Matt rush for 5 yards to the PBHS29, 1ST DOWN TRHS (GRAVES, Alex). R11 1-10 Pbhs 12 LOBACH, Matt rush for 5 yards to the PBHS24 (STEGER, Kyle; FORNSTROM, W.). KUTTERER, B. rush for 2 yards to the PBHS18, 1ST DOWN TRHS (STEGER, Kyle). R11 1-10 Pbhs 18 KUTTERER, B. rush for 3 yards to the PBHS18, 1ST DOWN TRHS (STEGER, Kyle). R12 1-10 Pbhs 18 KUTTERER, B. rush for 3 yards to the PBHS15 (STEGER, Kyle; FORNSTROM, W.). LOBACH, Matt rush for 1 yard to the PBHS15 (STEGER, Kyle; JEFFRES, Hunter). LOBACH, Matt rush for 1 yard to the PBHS14 (THOMPSON, H.). LOBACH, Matt rush for 1 yard to the PBHS13 (JEFFRES, Hunter; SCHMIDL, Brad). KUTTERER, B. pass complete to KEO, Jay for 12 yards to the PBHS1, 1ST DOWN TRHS (DEPAULITTE, I.). LOBACH, Matt rush for 1 yard to the PBHS0, clock 03:34, PENALTY TRHS false start 5 yards to the PBHS6, NO PLAY. 1-G Pbhs 06 KUTTERER, B. rush for 5 yards to the PBHS2 (STEGER, Kyle; GRAVES, Alex). 3-G Pbhs 07 KUTTERER, B. rush for 5 yards to the PBHS2 (STEGER, Kyle; GRAVES, Alex). 3-G Pbhs 08 KUTTERER, B. rush for 5 yards to the PBHS0, TOUCHDOWN, clock 01:51. ARTACHO, A. kick attempt good. Tongue River Eagles 7, Pine Bluffs Hornets 3 1-G Trhs 40 TRHS ball on TRHS45, ARTACHO, A. kickoff 47 yards to the PBHS8, DEPAULITTE, I. return 22 yards to the PBHS30 (KERNS, Will). 13 plays, 69 yards, 7:18 PINE BLUFFS HORNETS drive start at 01:43. 1-10 Pbhs 30 LEWIS, Ruger rush for 1 yard to the PBHS31 (KUTTERER, B.; SCHRODER, Mason). LEWIS, Ruger rush for 8 yards to the PBHS39 (OSTLER, Ian). FORNSTROM, H. pass complete to DEPAULITTE, I. for 8 yards to the 50 yardline.			
4-14 Pbhs 44 FORNSTROM, H. punt 37 yards to the TRHS19, KUTTERER, B. return 12 yards to the TRHS31 (LEWIS, Ruger). 5 plays, 15 yards, 2:51 TONGUE RIVER EAGLES drive start at 09:01. 1-10 Trhs 31 KUTTERER, B. rush for 4 yards to the TRHS35 (STEGER, Kyle; FORNSTROM, W.). 2-6 Trhs 35 KUTTERER, B. rush for 10 yards to the TRHS45, 1ST DOWN TRHS (STEGER, Kyle). R10 1-10 Trhs 45 KUTTERER, B. rush for 26 yards to the PBHS29, 1ST DOWN TRHS (GRAVES, Alex). R11 1-10 Pbhs 29 LOBACH, Matt rush for 5 yards to the PBHS22 (FORNSTROM, W.). 2-5 Pbhs 24 KUTTERER, B. rush for 2 yards to the PBHS22 (FORNSTROM, W.). STEGER, Kyle). 3-3 Pbhs 18 KUTTERER, B. rush for 3 yards to the PBHS18, 1ST DOWN TRHS (THOMPSON, H.;LIND, Tristan). R12 KUTTERER, B. rush for 3 yards to the PBHS18, 1ST DOWN TRHS (THOMPSON, H.;LIND, Tristan). R12 KUTTERER, B. rush for 3 yards to the PBHS14, 1ST DOWN TRHS (THOMPSON, H.). KUTTERER, B. rush for 1 yard to the PBHS14 (THOMPSON, H.). 1-6 Pbhs 14 KUTTERER, B. rush for 1 yard to the PBHS13 (JEFFRES, Hunter: SCHMIDL, Brad). KUTTERER, B. pass complete to KEO, Jay for 12 yards to the PBHS1, 1ST DOWN TRHS 1-G Pbhs 01 LOBACH, Matt rush for 1 yard to the PBHS0, clock 03:34, PENALTY TRHS false start 5 yards to the PBHS6, NO PLAY. KUTTERER, B. rush for 1 syard to the PBHS7 (THOMPSON, H.). 2-6 Pbhs 04 KUTTERER, B. rush for 2 yards to the PBHS7 (THOMPSON, H.). KUTTERER, B. rush for 2 yards to the PBHS7 (THOMPSON, H.). KUTTERER, B. rush for 2 yards to the PBHS7 (THOMPSON, H.). KUTTERER, B. rush for 2 yards to the PBHS7 (THOMPSON, H.). KUTTERER, B. rush for 2 yards to the PBHS7 (THOMPSON, H.). KUTTERER, B. rush for 5 yards to the PBHS7 (THOMPSON, H.). KUTTERER, B. rush for 5 yards to the PBHS9 (STEGER, Kyle; GRAVES, Alex). KUTTERER, B. rush for 5 yards to the PBHS9 (STEGER, Kyle; GRAVES, Alex). KUTTERER, B. rush for 5 yards to the PBHS9 (STEGER, Kyle; GRAVES, Alex). The PBHS9 (STEGER, Kyle; GRA		g and the state of	
(LEWIS, Ruger). 5 plays, 15 yards, 2:51 TONGUE RIVER EAGLES drive start at 09:01. 1-10 Trhs 31 KUTTERER, B. rush for 4 yards to the TRHS35 (STEGER, Kyle; FORNSTROM, W.). 2-6 Trhs 35 KUTTERER, B. rush for 2 yards to the PBHS29, 1ST DOWN TRHS (STEGER, Kyle). R10 1-10 Trhs 45 KUTTERER, B. rush for 26 yards to the PBHS29, 1ST DOWN TRHS (GRAVES, Alex). R11 1-10 Pbhs 29 LOBACH, Matt rush for 5 yards to the PBHS24 (STEGER, Kyle; FORNSTROM, W.). 2-5 Pbhs 24 KUTTERER, B. rush for 4 yards to the PBHS22 (FORNSTROM, W.; STEGER, Kyle). 3-3 Pbhs 22 KUTTERER, B. rush for 4 yards to the PBHS18, 1ST DOWN TRHS (THOMPSON, H.; LIND, Tristan). R12 1-10 Pbhs 18 KUTTERER, B. rush for 4 yards to the PBHS15 (STEGER, Kyle; FORNSTROM, W.). 2-7 Pbhs 15 LOBACH, Matt rush for 1 yard to the PBHS13 (JEFFRES, Hunter). 2-7 Pbhs 15 LOBACH, Matt rush for 1 yard to the PBHS13 (JEFFRES, Hunter). 3-6 Pbhs 14 KUTTERER, B. rush for 1 yard to the PBHS13 (JEFFRES, Hunter). KUTTERER, B. rush for 1 yard to the PBHS13 (JEFFRES, Hunter). (DEPAULITTE, I.). 1-G Pbhs 01 LOBACH, Matt rush for 1 yard to the PBHS0, clock 03:34, PENALTY TRHS false start 5 yards to the PBHS0, hope to the PBHS0, hope to the PBHS0, repair to the PBHS0, rush for 5 yards to the PBHS0, rush for 6 yards to the PBHS0, rush for 7 yards to the PBHS0, rush for 7 yards to the PBHS0, rush for 8 yards to the PBHS0, rush for 8 yards to the PBHS0, rush pBHS0, rush for 8 yards to the PBHS0, rush pBHS0, rus			
TONGUE RI VER EAGLES drive start at 09:01. 1-10 Trhs 31 KUTTERER, B. rush for 4 yards to the TRHS35 (STEGER, Kyle; FORNSTROM, W.). 2-6 Trhs 35 KUTTERER, B. rush for 10 yards to the TRHS45, 1ST DOWN TRHS (GTEGER, Kyle). 1-10 Trhs 45 KUTTERER, B. rush for 26 yards to the PBHS29, 1ST DOWN TRHS (GRAVES, Alex). 1-10 Pbhs 29 LOBACH, Matt rush for 5 yards to the PBHS29, 1ST DOWN TRHS (GRAVES, Alex). 3-3 Pbhs 24 KUTTERER, B. rush for 2 yards to the PBHS22 (FORNSTROM, W.). 2-5 Pbhs 24 KUTTERER, B. rush for 2 yards to the PBHS18, 1ST DOWN TRHS (THOMPSON, H.). KUTTERER, B. rush for 4 yards to the PBHS18, 1ST DOWN TRHS (THOMPSON, H.). LOBACH, Matt rush for 1 yard to the PBHS14 (THOMPSON, H.). KUTTERER, B. rush for 1 yard to the PBHS13 (JEFFRES, Hunter; SCHMIDL, Brad). KUTTERER, B. rush for 1 yard to the PBHS15 (STEGER, Kyle; JEFFRES, Hunter). 1-6 Pbhs 13 KUTTERER, B. rush for 1 yard to the PBHS13 (JEFFRES, Hunter; SCHMIDL, Brad). KUTTERER, B. pass complete to KEO, Jay for 12 yards to the PBHS1, 1ST DOWN TRHS (DEPAULITTE, I.). 1-6 Pbhs 01 LOBACH, Matt rush for 1 yard to the PBHS0, clock 03:34, PENALTY TRHS false start 5 yards to the PBHS6, NO PLAY. 1-7 Pbhs 04 KUTTERER, B. rush for 1 yards to the PBHS7 (THOMPSON, H.). KUTTERER, B. rush for 5 yards to the PBHS7 (THOMPSON, H.). KUTTERER, B. rush for 5 yards to the PBHS7 (THOMPSON, H.). KUTTERER, B. rush for 5 yards to the PBHS0, TOUCHDOWN, clock 01:51. 1-7 Pbhs 04 KUTTERER, B. rush for 5 yards to the PBHS0, TOUCHDOWN, clock 01:51. Tongue River Eagles 7, Pine Bluffs Hornets 3 1-8 Trhs 40 TRHS45, ARTACHO, A. kickoff 47 yards to the PBHS8, DEPAULITTE, I. return 22 yards to the PBHS30 (KERNS, Will). 1-9 Pbhs 30 LEWIS, Ruger rush for 1 yard to the PBHS31 (KUTTERER, B.; SCHRODER, Mason). 1-10 Pbhs 30 LEWIS, Ruger rush for 3 yards to the PBHS32 (OSTLER, Ian). 1-10 Pbhs 40 FORNSTROM, H. pass complete to DEPAULITTE, I. for 8 yards to the 50 yardline.			
TONGUE RIVER EAGLES drive start at 09:01. 1-10 Trhs 31 KUTTERER, B. rush for 4 yards to the TRHS35 (STEGER, Kyle; FORNSTROM, W.). 2-6 Trhs 35 KUTTERER, B. rush for 10 yards to the TRHS45, 1ST DOWN TRHS (STEGER, Kyle). R10 1-10 Trhs 45 KUTTERER, B. rush for 26 yards to the PBHS29, 1ST DOWN TRHS (GRAVES, Alex). R11 1-10 Pbhs 29 LOBACH, Matt rush for 5 yards to the PBHS24 (STEGER, Kyle; FORNSTROM, W.). 2-5 Pbhs 24 KUTTERER, B. rush for 2 yards to the PBHS24 (STEGER, Kyle; FORNSTROM, W.). 3-3 Pbhs 22 KUTTERER, B. rush for 4 yards to the PBHS18, 1ST DOWN TRHS (THOMPSON, H.; LIND, Tristan). R12 1-10 Pbhs 18 KUTTERER, B. rush for 3 yards to the PBHS15 (STEGER, Kyle; JEFFRES, Hunter). 2-7 Pbhs 15 LOBACH, Matt rush for 1 yard to the PBHS13 (JEFFRES, Hunter). SCHMIDL, Brad). 4-5 Pbhs 14 KUTTERER, B. rush for 1 yard to the PBHS13 (JEFFRES, Hunter). SCHMIDL, Brad). 4-5 Pbhs 15 KUTTERER, B. rush for 1 yard to the PBHS0, clock 03:34, PENALTY TRHS false start 5 yards to the PBHS6, NO PLAY. 1-G Pbhs 01 LOBACH, Matt rush for 1 yard to the PBHS0, clock 03:34, PENALTY TRHS false start 5 yards to the PBHS6, NO PLAY. 1-G Pbhs 04 KUTTERER, B. rush for loss of 1 yard to the PBHS7 (THOMPSON, H.). 2-G Pbhs 07 KUTTERER, B. rush for 5 yards to the PBHS2 (STEGER, Kyle; GRAVES, Alex). 3-G Pbhs 08 KUTTERER, B. rush for 5 yards to the PBHS0, TOUCHDOWN, clock 01:51. 1-G Pbhs 09 ARTACHO, A. kick attempt good. Tongue River Eagles 7, Pine Bluffs Hornets 3 1-G Trhs 40 TRHS ball on TRHS45, ARTACHO, A. kickoff 47 yards to the PBHS8, DEPAULITTE, I. return 22 yards to the PBHS30 (KERNS, Will). 13 plays, 69 yards, 7:18 PINE BLUFFS HORNETS drive start at 01:43. 1-10 Pbhs 30 LEWIS, Ruger rush for 1 yard to the PBHS31 (KUTTERER, B.;SCHRODER, Mason). 2-9 Pbhs 31 LEWIS, Ruger rush for 3 yards to the PBHS39 (OSTLER, Ian). 3-1 Pbhs 39 LEWIS, Ruger rush for 3 yards to the PBHS42, ST DOWN PBHS (LOBACH, Matt). 1-10 Pbhs 42 FORNSTROM, H. pass complete to DEPAULITTE, I. for 8 yards to the 50 yardline.	(LLVV		
1-10 Trhs 31 KUTTERER, B. rush for 4 yards to the TRHS35 (STEGER, Kyle; FORNSTROM, W.). 2-6 Trhs 35 KUTTERER, B. rush for 10 yards to the TRHS45, 1ST DOWN TRHS (STEGER, Kyle). 3-10 Pbhs 29 LOBACH, Matt rush for 5 yards to the PBHS24 (STEGER, Kyle; FORNSTROM, W.). 3-3 Pbhs 24 KUTTERER, B. rush for 2 yards to the PBHS22 (FORNSTROM, W.; STEGER, Kyle). 3-3 Pbhs 22 KUTTERER, B. rush for 4 yards to the PBHS22 (FORNSTROM, W.; STEGER, Kyle). 3-3 Pbhs 18 KUTTERER, B. rush for 4 yards to the PBHS18, 1ST DOWN TRHS (TRHOMPSON, H.; LIND, Tristan). 3-6 Pbhs 18 KUTTERER, B. rush for 1 yard to the PBHS14 (THOMPSON, H.). 3-6 Pbhs 14 KUTTERER, B. rush for 1 yard to the PBHS14 (THOMPSON, H.). 3-7 Pbhs 15 KUTTERER, B. pass complete to KEO, Jay for 12 yards to the PBHS1, 1ST DOWN TRHS (THOMPSON, H.). 3-8 Pbhs 01 LOBACH, Matt rush for 1 yard to the PBHS1 (JEFRES, Hunter). 3-9 Pbhs 01 LOBACH, Matt rush for 1 yard to the PBHS1 (JEFRES, Hunter). 3-6 Pbhs 04 KUTTERER, B. pass complete to KEO, Jay for 12 yards to the PBHS1, 1ST DOWN TRHS (DEPAULITTE, I.). 3-6 Pbhs 05 KUTTERER, B. rush for 1 yard to the PBHS0, clock 03:34, PENALTY TRHS false start 5 yards to the PBHS6, NO PLAY. 3-6 Pbhs 06 KUTTERER, B. rush for 1 yard to the PBHS2 (STEGER, Kyle; GRAVES, Alex). 3-7 Pbhs 07 KUTTERER, B. rush for 5 yards to the PBHS2 (STEGER, Kyle; GRAVES, Alex). 3-8 Pbhs 08 KUTTERER, B. rush for 2 yards to the PBHS0, TOUCHDOWN, clock 01:51. 3-9 Pbhs 09 This 40 TRHS ball on TRHS45, ARTACHO, A. kickoff 47 yards to the PBHS8, DEPAULITTE, I. return 22 yards to the PBHS30 (KERNS, Will). 3-1 Pbhs 30 LEWIS, Ruger rush for 1 yard to the PBHS31 (KUTTERER, B.; SCHRODER, Mason). 3-1 Pbhs 39 LEWIS, Ruger rush for 3 yards to the PBHS30 (STLER, Ian). 3-1 Pohs 40 FORNSTROM, H. pass complete to DEPAULITTE, I. for 8 yards to the 50 yardline.	TONGLE RIVER FAGIES	, 3 . 3	
2-6 Trhs 35 KUTTERER, B. rush for 10 yards to the TRHS45, 1ST DÓWN TRHS (STEGER, Kyle). 1-10 Trhs 45 KUTTERER, B. rush for 26 yards to the PBHS29, 1ST DÓWN TRHS (GRAVES, Alex). 1-10 Pbhs 29 LOBACH, Matt rush for 5 yards to the PBHS24 (STEGER, Kyle; FORNSTROM, W.). 2-5 Pbhs 24 KUTTERER, B. rush for 2 yards to the PBHS22 (FORNSTROM, W.; STEGER, Kyle). 3-3 Pbhs 22 KUTTERER, B. rush for 2 yards to the PBHS18, 1ST DOWN TRHS (THOMPSON, H.; LIND, Tristan). 1-10 Pbhs 18 KUTTERER, B. rush for 3 yards to the PBHS18, 1ST DOWN TRHS (THOMPSON, H.; LIND, Tristan). 2-7 Pbhs 15 LOBACH, Matt rush for 1 yard to the PBHS14 (THOMPSON, H.). 3-6 Pbhs 14 KUTTERER, B. rush for 1 yard to the PBHS13 (JEFFRES, Hunter; SCHMIDL, Brad). 4-5 Pbhs 13 (KUTTERER, B. rush for 1 yard to the PBHS13 (JEFFRES, Hunter; SCHMIDL, Brad). 4-6 Pbhs 01 LOBACH, Matt rush for 1 yard to the PBHS0, clock 03:34, PENALTY TRHS false start 5 yards to the PBHS6, NO PLAY. 1-G Pbhs 06 KUTTERER, B. rush for loss of 1 yard to the PBHS7 (THOMPSON, H.). 2-G Pbhs 07 KUTTERER, B. rush for 5 yards to the PBHS2 (STEGER, Kyle; GRAVES, Alex). 3-G Pbhs 07 KUTTERER, B. rush for 5 yards to the PBHS0, TOUCHDOWN, clock 01:51. 4-F Pbhs 08 ARTACHO, A. kick attempt good. 1-G Trhs 40 TRHS 45, ARTACHO, A. kickoff 47 yards to the PBHS8, DEPAULITTE, I. return 22 yards to the PBHS30 (KERNS, Will). 1-G Pbhs 30 LEWIS, Ruger rush for 1 yard to the PBHS31 (KUTTERER, B.; SCHRODER, Mason). 2-9 Pbhs 31 LEWIS, Ruger rush for 8 yards to the PBHS39 (OSTLER, Ian). 3-1 Pbhs 39 LEWIS, Ruger rush for 8 yards to the PBHS42, IsT DOWN PBHS (LOBACH, Matt). 85 PHONE STROM, H. pass complete to DEPAULITTE, I. for 8 yards to the 50 yardsline.			
1-10 Trhs 45 KUTTERER, B. rush for 26 yards to the PBHS29, 1ST DOWN TRHS (GRAVES, Alex). R11 1-10 Pbhs 29 LOBACH, Matt rush for 5 yards to the PBHS24 (STEGER, Kyle;FORNSTROM, W.). 2-5 Pbhs 24 KUTTERER, B. rush for 2 yards to the PBHS22 (FORNSTROM, W.) STEGER, Kyle). 3-3 Pbhs 22 KUTTERER, B. rush for 4 yards to the PBHS18, 1ST DOWN TRHS (THOMPSON, H.;LIND, Tristan). R12 1-10 Pbhs 18 KUTTERER, B. rush for 3 yards to the PBHS16 (STEGER, Kyle;JEFFRES, Hunter). 2-7 Pbhs 15 LOBACH, Matt rush for 1 yard to the PBHS11 (STEGER, Kyle;JEFFRES, Hunter). 3-6 Pbhs 14 KUTTERER, B. rush for 1 yard to the PBHS13 (JEFFRES, Hunter;SCHMIDL, Brad). 4-5 Pbhs 13 KUTTERER, B. pass complete to KEO, Jay for 12 yards to the PBHS1, 1ST DOWN TRHS (DEPAULITTE, I.). 1-G Pbhs 01 LOBACH, Matt rush for 1 yard to the PBHS0, clock 03:34, PENALTY TRHS false start 5 yards to the PBHS6, NO PLAY. KUTTERER, B. rush for 1 syard to the PBHS7 (THOMPSON, H.). 2-G Pbhs 07 KUTTERER, B. rush for 1 syard to the PBHS2 (STEGER, Kyle;GRAVES, Alex). 3-G Pbhs 08 KUTTERER, B. rush for 2 yards to the PBHS2 (STEGER, Kyle;GRAVES, Alex). 3-G Pbhs 09 KUTTERER, B. rush for 2 yards to the PBHS0, TOUCHDOWN, clock 01:51. 3-G Pbhs 01 ARTACHO, A. kick attempt good. Tongue River Eagles 7, Pine Bluffs Hornets 3 1-G Trhs 40 TRHS ball on TRHS45, ARTACHO, A. kickoff 47 yards to the PBHS8, DEPAULITTE, I. return 22 yards to the PBHS30 (KERNS, Will). 13 plays, 69 yards, 7:18 PINE BLUFFS HORNETS drive start at 01:43. 1-10 Pbhs 30 LEWIS, Ruger rush for 1 yard to the PBHS31 (KUTTERER, B.;SCHRODER, Mason). LEWIS, Ruger rush for 8 yards to the PBHS39 (OSTLER, Ian). 1-10 Pbhs 42 FORNSTROM, H. pass complete to DEPAULITTE, I. for 8 yards to the 50 yardline.			R10
1-10 Pbhs 29 LOBACH, Matt rush for 5 yards to the PBHS24 (STEGER, Kyle; FORNSTROM, W.). 2-5 Pbhs 24 KUTTERER, B. rush for 2 yards to the PBHS22 (FORNSTROM, W.; STEGER, Kyle). 3-3 Pbhs 22 KUTTERER, B. rush for 4 yards to the PBHS18, 1ST DOWN TRHS (THOMPSON, H.; LIND, Tristan). R12 1-10 Pbhs 18 KUTTERER, B. rush for 3 yards to the PBHS15 (STEGER, Kyle; JEFFRES, Hunter). 2-7 Pbhs 15 LOBACH, Matt rush for 1 yard to the PBHS14 (THOMPSON, H.). 3-6 Pbhs 14 KUTTERER, B. rush for 1 yard to the PBHS13 (JEFFRES, Hunter; SCHMIDL, Brad). 4-5 Pbhs 13 KUTTERER, B. pass complete to KEO, Jay for 12 yards to the PBHS1, 1ST DOWN TRHS (DEPAULITTE, I.). 1-G Pbhs 01 LOBACH, Matt rush for 1 yard to the PBHS0, clock 03:34, PENALTY TRHS false start 5 yards to the PBHS6, NO PLAY. 1-G Pbhs 06 KUTTERER, B. rush for loss of 1 yard to the PBHS7 (THOMPSON, H.). 2-G Pbhs 07 KUTTERER, B. rush for 5 yards to the PBHS2 (STEGER, Kyle; GRAVES, Alex). 3-G Pbhs 02 KUTTERER, B. rush for 5 yards to the PBHS0, TOUCHDOWN, clock 01:51. 1-G Pbhs 03 ARTACHO, A. kick attempt good. Tongue River Eagles 7, Pine Bluffs Hornets 3 1-G Trhs 40 TRHS ball on TRHS45, ARTACHO, A. kickoff 47 yards to the PBHS8, DEPAULITTE, I. return 22 yards to the PBHS30 (KERNS, Will). 7 Aglays, 69 yards, 7:18 PINE BLUFFS HORNETS drive start at 01:43. 1-10 Pbhs 30 LEWIS, Ruger rush for 1 yards to the PBHS31 (KUTTERER, B.; SCHRODER, Mason). 1-G Pbhs 04 LEWIS, Ruger rush for 8 yards to the PBHS42, 1ST DOWN PBHS (LOBACH, Matt). 1-10 Pbhs 42 FORNSTROM, H. pass complete to DEPAULITTE, I. for 8 yards to the 50 yardline.			
2-5 Pbhs 24 KUTTERER, B. rush for 2 yards to the PBHS22 (FORNSTROM, W.; STEGER, Kyle). 3-3 Pbhs 22 KUTTERER, B. rush for 4 yards to the PBHS18, 1ST DOWN TRHS (THOMPSON, H.; LIND, Tristan). R12 1-10 Pbhs 18 KUTTERER, B. rush for 3 yards to the PBHS15 (STEGER, Kyle; JEFFRES, Hunter). 2-7 Pbhs 15 LOBACH, Matt rush for 1 yard to the PBHS14 (THOMPSON, H.). 3-6 Pbhs 14 KUTTERER, B. rush for 1 yard to the PBHS13 (JEFFRES, Hunter; SCHMIDL, Brad). KUTTERER, B. pass complete to KEO, Jay for 12 yards to the PBHS1, 1ST DOWN TRHS (DEPAULITTE, I.). 1-G Pbhs 01 LOBACH, Matt rush for 1 yard to the PBHS0, clock 03:34, PENALTY TRHS false start 5 yards to the PBHS6, NO PLAY. 1-G Pbhs 06 KUTTERER, B. rush for 1 yard to the PBHS7 (THOMPSON, H.). 2-G Pbhs 07 KUTTERER, B. rush for 1 yards to the PBHS2 (STEGER, Kyle; GRAVES, Alex). 3-G Pbhs 02 KUTTERER, B. rush for 2 yards to the PBHS2 (STEGER, Kyle; GRAVES, Alex). 3-G Pbhs 03 ARTACHO, A. kick attempt good. Tongue River Eagles 7, Pine Bluffs Hornets 3 1-G Trhs 40 TRHS ball on TRHS45, ARTACHO, A. kickoff 47 yards to the PBHS8, DEPAULITTE, I. return 22 yards to the PBHS30 (KERNS, Will). 13 plays, 69 yards, 7: 18 PINE BLUFFS HORNETS drive start at 01:43. 1-10 Pbhs 30 LEWIS, Ruger rush for 1 yards to the PBHS31 (KUTTERER, B.; SCHRODER, Mason). LEWIS, Ruger rush for 3 yards to the PBHS32 (OSTLER, Ian). 3-1 Pbhs 39 LEWIS, Ruger rush for 3 yards to the PBHS42, 1ST DOWN PBHS (LOBACH, Matt). FORNSTROM, H. pass complete to DEPAULITTE, I. for 8 yards to the 50 yardline.			
3-3 Pbhs 22 KUTTERER, B. rush for 4 yards to the PBHS18, 1ST DOWN TRHS (THOMPSON, H.; LIND, Tristan). R12 1-10 Pbhs 18 KUTTERER, B. rush for 3 yards to the PBHS15 (STEGER, Kyle; JEFFRES, Hunter). 2-7 Pbhs 15 LOBACH, Matt rush for 1 yard to the PBHS14 (THOMPSON, H.). 3-6 Pbhs 14 KUTTERER, B. rush for 1 yard to the PBHS13 (JEFFRES, Hunter; SCHMIDL, Brad). 4-5 Pbhs 13 KUTTERER, B. pass complete to KEO, Jay for 12 yards to the PBHS1, 1ST DOWN TRHS (DEPAULITTE, I.). 1-G Pbhs 01 LOBACH, Matt rush for 1 yard to the PBHS0, clock 03:34, PENALTY TRHS false start 5 yards to the PBHS6, NO PLAY. 1-G Pbhs 06 KUTTERER, B. rush for loss of 1 yard to the PBHS7 (THOMPSON, H.). 2-G Pbhs 07 KUTTERER, B. rush for 5 yards to the PBHS2 (STEGER, Kyle; GRAVES, Alex). 3-G Pbhs 03 KUTTERER, B. rush for 2 yards to the PBHS0, TOUCHDOWN, clock 01:51. 1-G Pbhs 03 ARTACHO, A. kick attempt good. Tongue River Eagles 7, Pine Bluffs Hornets 3 1-G Trhs 40 TRHS ball on TRHS45, ARTACHO, A. kickoff 47 yards to the PBHS8, DEPAULITTE, I. return 22 yards to the PBHS30 (KERNS, Will). 13 plays, 69 yards, 7:18 PINE BLUFFS HORNETS drive start at 01:43. 1-10 Pbhs 30 LEWIS, Ruger rush for 1 yard to the PBHS31 (KUTTERER, B.; SCHRODER, Mason). 2-9 Pbhs 31 LEWIS, Ruger rush for 8 yards to the PBHS32 (OSTLER, Ian). 3-1 Pbhs 39 LEWIS, Ruger rush for 3 yards to the PBHS42, 1ST DOWN PBHS (LOBACH, Matt). 87 FINE BLUFFS HORNETS drive start to DEPAULITTE, I. for 8 yards to the 50 yardline.			
1-10 Pbhs 18 KUTTERER, B. rush for 3 yards to the PBHS15 (STEGER, Kyle; JEFFRES, Hunter). 2-7 Pbhs 15 LOBACH, Matt rush for 1 yard to the PBHS14 (THOMPSON, H.). 3-6 Pbhs 14 KUTTERER, B. rush for 1 yard to the PBHS13 (JEFFRES, Hunter; SCHMIDL, Brad). 4-5 Pbhs 13 KUTTERER, B. pass complete to KEO, Jay for 12 yards to the PBHS1, 1ST DOWN TRHS (DEPAULITTE, I.). 1-G Pbhs 01 LOBACH, Matt rush for 1 yard to the PBHS0, clock 03:34, PENALTY TRHS false start 5 yards to the PBHS6, NO PLAY. 1-G Pbhs 06 KUTTERER, B. rush for 1 byard to the PBHS7 (THOMPSON, H.). 3-G Pbhs 07 KUTTERER, B. rush for 5 yards to the PBHS2 (STEGER, Kyle; GRAVES, Alex). 3-G Pbhs 03 KUTTERER, B. rush for 2 yards to the PBHS0, TOUCHDOWN, clock 01:51. 3-G Pbhs 04 Trhs 40 TRHS ball on TRHS45, ARTACHO, A. kickoff 47 yards to the PBHS8, DEPAULITTE, I. return 22 yards to the PBHS30 (KERNS, Will). 13 plays, 69 yards, 7:18 PINE BLUFFS HORNETS drive start at 01:43. 1-10 Pbhs 30 LEWIS, Ruger rush for 1 yard to the PBHS31 (KUTTERER, B.; SCHRODER, Mason). 2-9 Pbhs 31 LEWIS, Ruger rush for 3 yards to the PBHS42, 1ST DOWN PBHS (LOBACH, Matt). 85 3-1-10 Pbhs 42 FORNSTROM, H. pass complete to DEPAULITTE, I. for 8 yards to the 50 yardline.			R12
2-7 Pbhs 15 LOBACH, Matt rush for 1 yard to the PBHS14 (THOMPSON, H.). 3-6 Pbhs 14 KUTTERER, B. rush for 1 yard to the PBHS13 (JEFFRES, Hunter; SCHMIDL, Brad). 4-5 Pbhs 13 KUTTERER, B. pass complete to KEO, Jay for 12 yards to the PBHS1, 1ST DOWN TRHS (DEPAULITTE, I.). 1-G Pbhs 01 LOBACH, Matt rush for 1 yard to the PBHS0, clock 03:34, PENALTY TRHS false start 5 yards to the PBHS6, NO PLAY. 1-G Pbhs 06 KUTTERER, B. rush for loss of 1 yard to the PBHS7 (THOMPSON, H.). 2-G Pbhs 07 KUTTERER, B. rush for 5 yards to the PBHS2 (STEGER, Kyle; GRAVES, Alex). 3-G Pbhs 02 KUTTERER, B. rush for 2 yards to the PBHS0, TOUCHDOWN, clock 01:51. 1-G Pbhs 03 ARTACHO, A. kick attempt good. Tongue River Eagles 7, Pine Bluffs Hornets 3 1-G Trhs 40 TRHS ball on TRHS45, ARTACHO, A. kickoff 47 yards to the PBHS8, DEPAULITTE, I. return 22 yards to the PBHS30 (KERNS, Will). 13 plays, 69 yards, 7:18 PINE BLUFFS HORNETS drive start at 01:43. 1-10 Pbhs 30 LEWIS, Ruger rush for 8 yards to the PBHS31 (KUTTERER, B.; SCHRODER, Mason). 2-9 Pbhs 31 LEWIS, Ruger rush for 8 yards to the PBHS39 (OSTLER, Ian). 3-1 Pbhs 39 LEWIS, Ruger rush for 3 yards to the PBHS42, 1ST DOWN PBHS (LOBACH, Matt). R5 1-10 Pbhs 42 FORNSTROM, H. pass complete to DEPAULITTE, I. for 8 yards to the 50 yardline.			
3-6 Pbhs 14 KUTTERER, B. rush for 1 yard to the PBHS13 (JEFFRES, Hunter; SCHMIDL, Brad). 4-5 Pbhs 13 KUTTERER, B. pass complete to KEO, Jay for 12 yards to the PBHS1, 1ST DOWN TRHS (DEPAULITTE, I.). 1-G Pbhs 01 LOBACH, Matt rush for 1 yard to the PBHS0, clock 03:34, PENALTY TRHS false start 5 yards to the PBHS6, NO PLAY. 1-G Pbhs 06 KUTTERER, B. rush for loss of 1 yard to the PBHS7 (THOMPSON, H.). 2-G Pbhs 07 KUTTERER, B. rush for 5 yards to the PBHS2 (STEGER, Kyle; GRAVES, Alex). 3-G Pbhs 02 KUTTERER, B. rush for 2 yards to the PBHS0, TOUCHDOWN, clock 01:51. 1-G Pbhs 03 ARTACHO, A. kick attempt good. Tongue River Eagles 7, Pine Bluffs Hornets 3 1-G Trhs 40 TRHS ball on TRHS45, ARTACHO, A. kickoff 47 yards to the PBHS8, DEPAULITTE, I. return 22 yards to the PBHS30 (KERNS, Will). 13 plays, 69 yards, 7:18 PINE BLUFFS HORNETS drive start at 01:43. 1-10 Pbhs 30 LEWIS, Ruger rush for 1 yard to the PBHS31 (KUTTERER, B.; SCHRODER, Mason). 2-9 Pbhs 31 LEWIS, Ruger rush for 3 yards to the PBHS42, 1ST DOWN PBHS (LOBACH, Matt). R5 1-10 Pbhs 42 FORNSTROM, H. pass complete to DEPAULITTE, I. for 8 yards to the 50 yardline.			
4-5 Pbhs 13 KUTTERER, B. pass complete to KEO, Jay for 12 yards to the PBHS1, 1ST DOWN TRHS (DEPAULITTE, I.). 1-G Pbhs 01 LOBACH, Matt rush for 1 yard to the PBHS0, clock 03:34, PENALTY TRHS false start 5 yards to the PBHS6, NO PLAY. 1-G Pbhs 06 KUTTERER, B. rush for 1 yard to the PBHS7 (THOMPSON, H.). 2-G Pbhs 07 KUTTERER, B. rush for 5 yards to the PBHS2 (STEGER, Kyle; GRAVES, Alex). 3-G Pbhs 08 KUTTERER, B. rush for 2 yards to the PBHS0, TOUCHDOWN, clock 01:51. 1-G Pbhs 09 ARTACHO, A. kick attempt good. Tongue River Eagles 7, Pine Bluffs Hornets 3 1-G Trhs 40 TRHS ball on TRHS45, ARTACHO, A. kickoff 47 yards to the PBHS8, DEPAULITTE, I. return 22 yards to the PBHS30 (KERNS, Will). 13 plays, 69 yards, 7:18 PINE BLUFFS HORNETS drive start at 01:43. 1-10 Pbhs 30 LEWIS, Ruger rush for 1 yard to the PBHS31 (KUTTERER, B.; SCHRODER, Mason). 2-9 Pbhs 31 LEWIS, Ruger rush for 8 yards to the PBHS42, 1ST DOWN PBHS (LOBACH, Matt). R5 1-10 Pbhs 42 FORNSTROM, H. pass complete to DEPAULITTE, I. for 8 yards to the 50 yardline.			
(DEPAULITTE, I.). 1-G Pbhs 01 LOBACH, Matt rush for 1 yard to the PBHS0, clock 03:34, PENALTY TRHS false start 5 yards to the PBHS6, NO PLAY. 1-G Pbhs 06 KUTTERER, B. rush for loss of 1 yard to the PBHS7 (THOMPSON, H.). 2-G Pbhs 07 KUTTERER, B. rush for 5 yards to the PBHS2 (STEGER, Kyle; GRAVES, Alex). 3-G Pbhs 02 KUTTERER, B. rush for 2 yards to the PBHS0, TOUCHDOWN, clock 01:51. 1-G Pbhs 03 ARTACHO, A. kick attempt good. Tongue River Eagles 7, Pine Bluffs Hornets 3 1-G Trhs 40 TRHS ball on TRHS45, ARTACHO, A. kickoff 47 yards to the PBHS8, DEPAULITTE, I. return 22 yards to the PBHS30 (KERNS, Will). 13 plays, 69 yards, 7:18 PINE BLUFFS HORNETS drive start at 01:43. 1-10 Pbhs 30 LEWIS, Ruger rush for 1 yard to the PBHS31 (KUTTERER, B.; SCHRODER, Mason). 2-9 Pbhs 31 LEWIS, Ruger rush for 8 yards to the PBHS42, 1ST DOWN PBHS (LOBACH, Matt). R5 1-10 Pbhs 42 FORNSTROM, H. pass complete to DEPAULITTE, I. for 8 yards to the 50 yardline.			P13
1-G Pbhs 01 LOBACH, Matt rush for 1 yard to the PBHS0, clock 03:34, PENALTY TRHS false start 5 yards to the PBHS6, NO PLAY. 1-G Pbhs 06 KUTTERER, B. rush for loss of 1 yard to the PBHS7 (THOMPSON, H.). 2-G Pbhs 07 KUTTERER, B. rush for 5 yards to the PBHS2 (STEGER, Kyle; GRAVES, Alex). 3-G Pbhs 02 KUTTERER, B. rush for 2 yards to the PBHS0, TOUCHDOWN, clock 01:51. ARTACHO, A. kick attempt good. Tongue River Eagles 7, Pine Bluffs Hornets 3 1-G Trhs 40 TRHS ball on TRHS45, ARTACHO, A. kickoff 47 yards to the PBHS8, DEPAULITTE, I. return 22 yards to the PBHS30 (KERNS, Will). 13 plays, 69 yards, 7:18 PINE BLUFFS HORNETS drive start at 01:43. 1-10 Pbhs 30 LEWIS, Ruger rush for 1 yard to the PBHS31 (KUTTERER, B.; SCHRODER, Mason). 2-9 Pbhs 31 LEWIS, Ruger rush for 8 yards to the PBHS42, 1ST DOWN PBHS (LOBACH, Matt). R5 1-10 Pbhs 42 FORNSTROM, H. pass complete to DEPAULITTE, I. for 8 yards to the 50 yardline.			
to the PBHS6, NO PLAY. 1-G Pbhs 06 KUTTERER, B. rush for loss of 1 yard to the PBHS7 (THOMPSON, H.). 2-G Pbhs 07 KUTTERER, B. rush for 5 yards to the PBHS2 (STEGER, Kyle; GRAVES, Alex). 3-G Pbhs 02 KUTTERER, B. rush for 2 yards to the PBHS0, TOUCHDOWN, clock 01:51. 1-G Pbhs 03 ARTACHO, A. kick attempt good. Tongue River Eagles 7, Pine Bluffs Hornets 3 1-G Trhs 40 TRHS ball on TRHS45, ARTACHO, A. kickoff 47 yards to the PBHS8, DEPAULITTE, I. return 22 yards to the PBHS30 (KERNS, Will). 13 plays, 69 yards, 7:18 PINE BLUFFS HORNETS drive start at 01:43. 1-10 Pbhs 30 LEWIS, Ruger rush for 1 yard to the PBHS31 (KUTTERER, B.; SCHRODER, Mason). 2-9 Pbhs 31 LEWIS, Ruger rush for 8 yards to the PBHS42, 1ST DOWN PBHS (LOBACH, Matt). R5 1-10 Pbhs 42 FORNSTROM, H. pass complete to DEPAULITTE, I. for 8 yards to the 50 yardline.	`		
1-G Pbhs 06 KUTTERER, B. rush for loss of 1 yard to the PBHS7 (THOMPSON, H.). 2-G Pbhs 07 KUTTERER, B. rush for 5 yards to the PBHS2 (STEGER, Kyle; GRAVES, Alex). 3-G Pbhs 02 KUTTERER, B. rush for 2 yards to the PBHS0, TOUCHDOWN, clock 01:51. 1-G Pbhs 03 ARTACHO, A. kick attempt good. Tongue River Eagles 7, Pine Bluffs Hornets 3 1-G Trhs 40 TRHS ball on TRHS45, ARTACHO, A. kickoff 47 yards to the PBHS8, DEPAULITTE, I. return 22 yards to the PBHS30 (KERNS, Will). 13 plays, 69 yards, 7:18 PINE BLUFFS HORNETS drive start at 01:43. 1-10 Pbhs 30 LEWIS, Ruger rush for 1 yard to the PBHS31 (KUTTERER, B.; SCHRODER, Mason). 2-9 Pbhs 31 LEWIS, Ruger rush for 8 yards to the PBHS39 (OSTLER, Ian). 3-1 Pbhs 39 LEWIS, Ruger rush for 3 yards to the PBHS42, 1ST DOWN PBHS (LOBACH, Matt). R5 1-10 Pbhs 42 FORNSTROM, H. pass complete to DEPAULITTE, I. for 8 yards to the 50 yardline.			
2-G Pbhs 07 KUTTERER, B. rush for 5 yards to the PBHS2 (STEGER, Kyle; GRAVES, Alex). 3-G Pbhs 02 KUTTERER, B. rush for 2 yards to the PBHS0, TOUCHDOWN, clock 01:51. 1-G Pbhs 03 ARTACHO, A. kick attempt good. Tongue River Eagles 7, Pine Bluffs Hornets 3 1-G Trhs 40 TRHS ball on TRHS45, ARTACHO, A. kickoff 47 yards to the PBHS8, DEPAULITTE, I. return 22 yards to the PBHS30 (KERNS, Will). 13 plays, 69 yards, 7:18 PINE BLUFFS HORNETS drive start at 01:43. 1-10 Pbhs 30 LEWIS, Ruger rush for 1 yard to the PBHS31 (KUTTERER, B.; SCHRODER, Mason). 2-9 Pbhs 31 LEWIS, Ruger rush for 8 yards to the PBHS39 (OSTLER, Ian). 3-1 Pbhs 39 LEWIS, Ruger rush for 3 yards to the PBHS42, 1ST DOWN PBHS (LOBACH, Matt). R5 1-10 Pbhs 42 FORNSTROM, H. pass complete to DEPAULITTE, I. for 8 yards to the 50 yardline.			
3-G Pbhs 02 KUTTERER, B. rush for 2 yards to the PBHS0, TOUCHDOWN, clock 01:51. 1-G Pbhs 03 ARTACHO, A. kick attempt good. Tongue River Eagles 7, Pine Bluffs Hornets 3 1-G Trhs 40 TRHS ball on TRHS45, ARTACHO, A. kickoff 47 yards to the PBHS8, DEPAULITTE, I. return 22 yards to the PBHS30 (KERNS, Will). 13 plays, 69 yards, 7:18 PINE BLUFFS HORNETS drive start at 01:43. 1-10 Pbhs 30 LEWIS, Ruger rush for 1 yard to the PBHS31 (KUTTERER, B.; SCHRODER, Mason). 2-9 Pbhs 31 LEWIS, Ruger rush for 8 yards to the PBHS39 (OSTLER, Ian). 3-1 Pbhs 39 LEWIS, Ruger rush for 3 yards to the PBHS42, 1ST DOWN PBHS (LOBACH, Matt). R5 1-10 Pbhs 42 FORNSTROM, H. pass complete to DEPAULITTE, I. for 8 yards to the 50 yardline.			
1-G Pbhs 03 ARTACHO, A. kick attempt good. Tongue River Eagles 7, Pine Bluffs Hornets 3 1-G Trhs 40 TRHS ball on TRHS45, ARTACHO, A. kickoff 47 yards to the PBHS8, DEPAULITTE, I. return 22 yards to the PBHS30 (KERNS, Will). 13 plays, 69 yards, 7:18 PINE BLUFFS HORNETS drive start at 01:43. 1-10 Pbhs 30 LEWIS, Ruger rush for 1 yard to the PBHS31 (KUTTERER, B.; SCHRODER, Mason). 2-9 Pbhs 31 LEWIS, Ruger rush for 8 yards to the PBHS39 (OSTLER, Ian). 3-1 Pbhs 39 LEWIS, Ruger rush for 3 yards to the PBHS42, 1ST DOWN PBHS (LOBACH, Matt). R5 1-10 Pbhs 42 FORNSTROM, H. pass complete to DEPAULITTE, I. for 8 yards to the 50 yardline.			
Tongue River Eagles 7, Pine Bluffs Hornets 3 1-G Trhs 40 TRHS ball on TRHS45, ARTACHO, A. kickoff 47 yards to the PBHS8, DEPAULITTE, I. return 22 yards to the PBHS30 (KERNS, Will). 13 plays, 69 yards, 7:18 PINE BLUFFS HORNETS drive start at 01:43. 1-10 Pbhs 30 LEWIS, Ruger rush for 1 yard to the PBHS31 (KUTTERER, B.; SCHRODER, Mason). 2-9 Pbhs 31 LEWIS, Ruger rush for 8 yards to the PBHS39 (OSTLER, Ian). 3-1 Pbhs 39 LEWIS, Ruger rush for 3 yards to the PBHS42, 1ST DOWN PBHS (LOBACH, Matt). R5 1-10 Pbhs 42 FORNSTROM, H. pass complete to DEPAULITTE, I. for 8 yards to the 50 yardline.			
1-G Trhs 40 TRHS ball on TRHS45, ARTACHO, A. kickoff 47 yards to the PBHS8, DEPAULITTE, I. return 22 yards to the PBHS30 (KERNS, Will). 13 plays, 69 yards, 7:18 PINE BLUFFS HORNETS drive start at 01:43. 1-10 Pbhs 30 LEWIS, Ruger rush for 1 yard to the PBHS31 (KUTTERER, B.; SCHRODER, Mason). 2-9 Pbhs 31 LEWIS, Ruger rush for 8 yards to the PBHS39 (OSTLER, Ian). 3-1 Pbhs 39 LEWIS, Ruger rush for 3 yards to the PBHS42, 1ST DOWN PBHS (LOBACH, Matt). R5 1-10 Pbhs 42 FORNSTROM, H. pass complete to DEPAULITTE, I. for 8 yards to the 50 yardline.		Tongue River Eagles 7, Pine Bluffs Hornets 3	
yards to the PBHS30 (KERNS, Will). 13 plays, 69 yards, 7:18 PINE BLUFFS HORNETS drive start at 01:43. 1-10 Pbhs 30	1-G Trhs 40 T		
PINE BLUFFS HORNETS drive start at 01:43. 1-10 Pbhs 30 LEWIS, Ruger rush for 1 yard to the PBHS31 (KUTTERER, B.; SCHRODER, Mason). 2-9 Pbhs 31 LEWIS, Ruger rush for 8 yards to the PBHS39 (OSTLER, Ian). 3-1 Pbhs 39 LEWIS, Ruger rush for 3 yards to the PBHS42, 1ST DOWN PBHS (LOBACH, Matt). R5 1-10 Pbhs 42 FORNSTROM, H. pass complete to DEPAULITTE, I. for 8 yards to the 50 yardline.			
1-10 Pbhs 30 LEWIS, Ruger rush for 1 yard to the PBHS31 (KUTTERER, B.; SCHRODER, Mason). 2-9 Pbhs 31 LEWIS, Ruger rush for 8 yards to the PBHS39 (OSTLER, Ian). 3-1 Pbhs 39 LEWIS, Ruger rush for 3 yards to the PBHS42, 1ST DOWN PBHS (LOBACH, Matt). R5 1-10 Pbhs 42 FORNSTROM, H. pass complete to DEPAULITTE, I. for 8 yards to the 50 yardline.	,	13 plays, 69 yards, 7:18	
2-9 Pbhs 31 LEWIS, Ruger rush for 8 yards to the PBHS39 (OSTLER, Ian). 3-1 Pbhs 39 LEWIS, Ruger rush for 3 yards to the PBHS42, 1ST DOWN PBHS (LOBACH, Matt). R5 1-10 Pbhs 42 FORNSTROM, H. pass complete to DEPAULITTE, I. for 8 yards to the 50 yardline.	PINE BLUFFS HORNETS (drive start at 01:43.	
3-1 Pbhs 39 LEWIS, Ruger rush for 3 yards to the PBHS42, 1ST DOWN PBHS (LOBACH, Matt). R5 1-10 Pbhs 42 FORNSTROM, H. pass complete to DEPAULITTE, I. for 8 yards to the 50 yardline.	1-10 Pbhs 30 LEWI	S, Ruger rush for 1 yard to the PBHS31 (KUTTERER, B.; SCHRODER, Mason).	
1-10 Pbhs 42 FORNSTROM, H. pass complete to DEPAULITTE, I. for 8 yards to the 50 yardline.	2-9 Pbhs 31 LEWI	S, Ruger rush for 8 yards to the PBHS39 (OSTLER, Ian).	
	3-1 Pbhs 39 LEWI	S, Ruger rush for 3 yards to the PBHS42, 1ST DOWN PBHS (LOBACH, Matt).	R5
END OF 3rd QUARTER: Tongue River Eagles 7, Pine Bluffs Hornets 3	1-10 Pbhs 42 FORN	NSTROM, H. pass complete to DEPAULITTE, I. for 8 yards to the 50 yardline.	
		END OF 3rd QUARTER: Tongue River Eagles 7, Pine Bluffs Hornets 3	

		Time		1st D	owns	6	Conver	sions			
Quarter Summary	Score	Poss	R	Р	Χ	Т	3rd	4th	Rushing	Passing	Penalties
Pine Bluffs Hornets	0	04:34	2	0	0	2	0-1	0-0	7-32	1-2-0-8	1-5
Tongue River Eagles	7	07:18	3	1	0	4	2-3	1-1	12-62	1-1-0-12	1-5

Quickie Statistics (3rd quarter) Pine Bluffs Hornets vs Tongue River Eagles (Nov 12, 2016 at Laramie, Wyo.)

Score

Tackles

STEGER, Kyle

GRAVES, Alex

Qtr

THOMPSON, H.

Time

00:27 01:51

JEFFRES, Hunter

UA-A

5-9

4-7

4-6

2-3

Scoring Play

Total

14

11

10

5

Sacks

0.0

0.0

0.0

0.0

PBHS - FORNSTROM, A. 27 yd field goal, 10-28 4:27

TFL

0.0

0.5

0.0

1.0

TRHS - KUTTERER, B. 2 yd run (ARTACHO, A. kick), 13-69 7:18

FIRST DOWNS

RUSHES-YARDS (NET)

TOTAL OFFENSE PLAYS-YARDS

PASSING YDS (NET)

Fumble Returns-Yards

Passes Att-Comp-Int

PBHS

20-48

7-3-0

27-80

0-0

3

5

32

TRHS

37-181

8-3-1

45-206

7

13

25

0-0

	Tamble Retains Talas	0 0	0 0	
	Punt Returns-Yards	0-0	1-12	
	Kickoff Returns-Yards	2-36	1-20	
	Interception Returns-Yards	1-6	0-0	
	Punts (Number-Avg)	3-44.3	0-0.0	
	Fumbles-Lost	2-0	0-0	
	Penalties-Yards	3-19	5-51	
	Possession Time	13:19	22:33	
	Third-Down Conversions	2 of 7	6 of 10	
	Fourth-Down Conversions	1 of 1	1 of 3	
Pine Bluffs Hor	note	Tongue River E	agles	
		<u> </u>	9	
Rushing	No. Gain Loss Net TD Lg Avg	Rushing	No. Gain Loss Net TD Lg Avg	-
LEWIS, Ruger	15 52 5 47 0 14 3.1	KUTTERER, B.	26 136 4 132 1 26 5.1	
FORNSTROM, H.	2 6 3 3 0 3 1.5 3 1 3 -2 0 1 -0.7	LOBACH, Matt	11 49 0 49 0 10 4.5	
STEGER, Kyle	3 1 3 -2 0 1 -0.7			
Passing	C-A-I Yds TD Long Sack	Passing	C-A-I Yds TD Long Sack	
FORNSTROM, H.	3-7-0 32 0 18 0	KUTTERER, B.	3-7-0 25 0 12 0	-
		KERNS, Will	0-1-1 0 0 0 0	1
Desertation	No Verde TD Leren	Danah dan	No Verde TD Leve	
Receiving FORNSTROM, A.	No. Yards TD Long 1 18 0 18	<u>Receiving</u> KEO, Jay	No. Yards TD Long 2 15 0 12	
			1 10 0 12	
DEPAULITTE, I. THOMPSON, H.	1 8 0 8 1 6 0 6	HATZENBILER, D.	1 10 0 10	
THOWFSON, II.	1 0 0 0			
Punting	No. Yds Avg Long In20 TB	Punting	No. Yds Avg Long In20 TE	В
FORNSTROM, H.	3 133 44.3 55 2 0	<u>· · · · · · · · · · · · · · · · · · · </u>		_
Punt Returns	No. Yards TD Long	Punt Returns	No. Yards TD Long	
		KUTTERER, B.	1 12 0 12	
Kick Returns	No. Yards TD Long	Kick Returns	No. Yards TD Long	
DEPAULITTE, I.	2 36 0 22	HATZENBILER, D.	1 20 0 20	
22.7.02.1.12,1.	2 00 0 22		. 20 0 20	

Tackles

DILLON-BENNETT,

HATZENBILER, D.

KUTTERER, B.

LOBACH, Matt

UA-A

2-3

1-4

3-1

1-3

Total

5

5

4

4

Sacks

0.0

0.0

0.0

0.0

TFL

0.5

0.5

0.0

0.5

V-H

3 - 0

3 - 7

Play-by-Play Summary (4th quarter) Pine Bluffs Hornets vs Tongue River Eagles (Nov 12, 2016 at Laramie, Wyo.)

```
Start of 4th quarter, clock 12:00.
  2-2
        Pbhs 50
  2-2
        Pbhs 50
                    FORNSTROM, H. pass complete to THOMPSON, H. for 4 yards to the TRHS46, 1ST DOWN PBHS
                                                                                                                     P6
                    (BULLER, Cody)
  1-10 Trhs 46
                    LEWIS, Ruger rush for 3 yards to the TRHS43 (SCHRODER, Mason).
  2-7 Trhs 43
                    PENALTY PBHS false start 5 yards to the TRHS48.
  2-12 Trhs 48
                    FORNSTROM, H. pass incomplete to DEPAULITTE, I..
  3-12 Trhs 48
                    FORNSTROM, H. rush for 24 yards to the TRHS24, 1ST DOWN PBHS (LOBACH, Matt), PENALTY TRHS
                                                                                                                     R7
                    face mask 5 yards to the TRHS19.
  1-5 Trhs 19
                    1st and 10.
  1-10 Trhs 19
                    LEWIS, Ruger rush for 1 yard to the TRHS18 (LOBACH, Matt; DILLON-BENNETT,).
       Trhs 18
                    FORNSTROM, H. pass complete to THOMPSON, H. for 18 yards to the TRHSO, 1ST DOWN PBHS,
                                                                                                                     P8
                    TOUCHDOWN, clock 09:46.
  1-G Trhs 03
                    FORNSTROM, A. kick attempt good.
                                    Pine Bluffs Hornets 10, Tongue River Eagles 7
                                                   10 plays, 70 yards, 4:01
                    FORNSTROM, A. kickoff 40 yards to the TRHS20, HATZENBILER, D. return 8 yards to the
                    TRHS28 (STEGER, Kyle).
TONGUE RIVER EAGLES drive start at 09:42.
      1-10 Trhs 28
                        KUTTERER, B. rush for 1 yard to the TRHS29 (THOMPSON, H.; STEGER, Kyle).
           Trhs 29
                        KUTTERER, B. pass complete to HATZENBILER, D. for loss of 1 yard to the TRHS28 (GRAVES,
      2-9
                        Alex).
      3-10 Trhs 28
                        Timeout Tongue River Eagles, clock 08:49.
                        KUTTERER, B. rush for 8 yards to the TRHS36 (FORNSTROM, H.).
      3-10 Trhs 28
           Trhs 36
                        KEO, Jay punt 47 yards to the PBHS17, DEPAULITTE, I. return 0 yards to the PBHS17.
                                                    3 plays, 8 yards, 1:10
PINE BLUFFS HORNETS drive start at 08:32.
                    LEWIS, Ruger rush for 4 yards to the PBHS21 (LOBACH, Matt).
  1-10 Pbhs 17
  2-6
        Pbhs 21
                    LEWIS, Ruger rush for loss of 2 yards to the PBHS19 (HEILING, Kyler; LOBACH, Matt).
        Pbhs 19
                    FORNSTROM, H. pass incomplete to THOMPSON, H..
  3-8
  4-8
      Pbhs 19
                    FORNSTROM, H. punt 43 yards to the TRHS38, out-of-bounds.
                                                    3 plays, 2 yards, 1:08
TONGUE RIVER EAGLES drive start at 07:24.
      1-10 Trhs 38
                        KUTTERER, B. rush for 1 yard to the TRHS39 (FORNSTROM, W.; MERRYFIELD, J.).
      2-9
            Trhs 39
                        KUTTERER, B. rush for 6 yards to the TRHS45 (GRAVES, Alex; MERRYFIELD, J.).
      3-3
           Trhs 45
                        LOBACH, Matt rush for 3 yards to the TRHS48, 1ST DOWN TRHS (GRAVES, Alex).
                                                                                                                     R14
      1-10 Trhs 48
                        LOBACH, Matt rush for 1 yard to the TRHS49 (JEFFRES, Hunter).
      2-9
            Trhs 49
                        KUTTERER, B. rush for 4 yards to the PBHS47 (GRAVES, Alex).
      3-5
           Pbhs 47
                        KUTTERER, B. pass intercepted by FORNSTROM, H. at the PBHS38, FORNSTROM, H. return 23
                        yards to the TRHS39 (HATZENBILER, D.).
                                                   6 plays, 15 yards, 3:26
PINE BLUFFS HORNETS drive start at 03:58.
  1-10 Trhs 39
                    FORNSTROM, H. rush for loss of 5 yards to the TRHS44 (OSTLER, Ian).
                    Timeout Tongue River Eagles, clock 03:41.
  2-15 Trhs 44
  2-15 Trhs 44
                    LEWIS, Ruger rush for 3 yards to the TRHS41 (DILLON-BENNETT,; HEILING, Kyler).
  3-12 Trhs 41
                    PENALTY PBHS delay of game 5 yards to the TRHS46.
  3-17 Trhs 46
                    LEWIS, Ruger rush for 4 yards to the TRHS42 (LOBACH, Matt; HEILING, Kyler).
  4-13 Trhs 42
                    FORNSTROM, H. punt 17 yards to the TRHS25, out-of-bounds.
                                                 3 plays, minus 3 yards, 1:34
TONGUE RIVER EAGLES drive start at 02:24.
                        KUTTERER, B. rush for 9 yards to the TRHS34 (DEPAULITTE, I.).
      1-10 Trhs 25
      2-1
           Trhs 34
                        KUTTERER, B. rush for 9 yards to the TRHS43, 1ST DOWN TRHS (DEPAULITTE, I.).
                                                                                                                     R15
      1-10 Trhs 43
                        KUTTERER, B. rush for 1 yard to the TRHS44 (GRAVES, Alex).
      2-9
           Trhs 44
                        LOBACH, Matt rush for 2 yards to the TRHS46 (JEFFRES, Hunter).
      3-7
            Trhs 46
                        Timeout Tongue River Eagles, clock 02:01.
      3-7
            Trhs 46
                        KERNS, Will pass incomplete to KEO, Jay (THOMPSON, H.).
            Trhs 46
                        KERNS, Will pass intercepted by DEPAULITTE, I. at the PBHS42, DEPAULITTE, I. return 33
      4-7
                        yards to the TRHS25 (KERNS, Will), PENALTY PBHS unsportsmanlike conduct 15 yards to the
                        TRHS40, 1st and 10, PBHS ball on TRHS40.
                                                   6 plays, 21 yards, 0:35
PINE BLUFFS HORNETS drive start at 01:49.
  1-10 Trhs 40
                    LEWIS, Ruger rush for 1 yard to the TRHS39 (LOBACH, Matt; KUTTERER, B.).
       Trhs 39
  2-9
                    LEWIS, Ruger rush for no gain to the TRHS39 (HATZENBILER, D.).
  3-9
        Trhs 39
                    Timeout Pine Bluffs Hornets, clock 00:58.
  3-9 Trhs 39
                    FORNSTROM, H. rush for loss of 7 yards to the TRHS46 (KUTTERER, B.).
  4-16 Trhs 46
                    FORNSTROM, H. punt 43 yards to the TRHS3, downed.
                                                 3 plays, minus 6 yards, 1:45
TONGUE RIVER EAGLES drive start at 00:04.
                        KERNS, Will sacked for loss of 1 yard to the TRHS2 (FORNSTROM, W.).
```

1-10 Trhs 03

End of game, clock 00:00.

Play-by-Play Summary (4th quarter) Pine Bluffs Hornets vs Tongue River Eagles (Nov 12, 2016 at Laramie, Wyo.)

1 play, minus 1 yard, 0:04
FINAL SCORE: Pine Bluffs Hornets 10, Tongue River Eagles 7

		Time		1st Downs			Conve	rsions			
Quarter Summary	Score	Poss	R	Р	Χ	Т	3rd	4th	Rushing	Passing	Penalties
Pine Bluffs Hornets	•	06:45	1	_	_	3	1-4	0-0	11-26	2-4-0-22	3-25
Tongue River Eagles	O	05:15	2	0	0	2	1-4	0-1	12-44	1-4-2-(-1)	1-5

Quickie Statistics (4th quarter) Pine Bluffs Hornets vs Tongue River Eagles (Nov 12, 2016 at Laramie, Wyo.)

Score

STEGER, Kyle

GRAVES, Alex

JEFFRES, Hunter

Time

00:27

01:51

09:46

THOMPSON, H.

Qtr

3rd 4th 6-10

8-7

6-7

2-4

Scoring Play

16

15

13

6

0.0

0.0

0.0

0.0

PBHS - FORNSTROM, A. 27 yd field goal, 10-28 4:27

0.0

1.0

0.5

1.0

TRHS - KUTTERER, B. 2 yd run (ARTACHO, A. kick), 13-69 7:18

PBHS - THOMPSON, H. 18 yd pass from FORNSTROM, H. (FORNSTROM, A. kick), 10-70 4:01

FIRST DOWNS

RUSHES-YARDS (NET)

TOTAL OFFENSE PLAYS-YARDS

PASSING YDS (NET)

Passes Att-Comp-Int

PBHS

31-74

11-5-0

42-128

10

54

8

TRHS

49-225

12-4-3

61-249

7

15

24

1.0

0.5

1.5

0.0

V-H

3 - 0

3 - 7

10 - 7

	Fumble Returns-Yards	0-0 0-0				
	Punt Returns-Yards	1-0	1-12			
	Kickoff Returns-Yards	2-36	2-28			
	Interception Returns-Yards	3-62	0-0			
	Punts (Number-Avg)	6-39.3	1-47.0			
	Fumbles-Lost	2-0	0-0			
	Penalties-Yards	6-44	6-56			
	Possession Time	20:04	27:48			
	Third-Down Conversions	3 of 11	7 of 14			
	Fourth-Down Conversions	1 of 1	1 of 4			
Pine Bluffs Hor	nets	Tongue River E	agles			
Rushing	No. Gain Loss Net TD Lg Avg	Rushing	No. Gain Loss Net TD Lg Avg			
LEWIS, Ruger	23 68 7 61 0 14 2.7	KUTTERER, B.	34 175 4 171 1 26 5.0			
FORNSTROM, H.	5 30 15 15 0 24 3.0	LOBACH, Matt	14 55 0 55 0 10 3.9			
STEGER, Kyle	3 1 3 -2 0 1 -0.7	KERNS, Will	1 0 1 -1 0 0 -1.0			
Passing	C-A-I Yds TD Long Sack	Passing	C-A-I Yds TD Long Sack			
FORNSTROM, H.	5-11-0 54 1 18 0	KUTTERER, B.	4-9-1 24 0 12 0			
,		KERNS, Will	0-3-2 0 0 0 1			
Receiving	No. Yards TD Long	Receiving	No. Yards TD Long			
THOMPSON, H.	3 28 1 18	KEO, Jay	2 15 0 12			
FORNSTROM, A.	1 18 0 18	HATZENBILER, D.	2 9 0 10			
DEPAULITTE, I.	1 8 0 8	TIMIZENDILEN, D.	2 / 0 10			
Dunting	No. Vdo Averland In 20 TD	Dtim a	No Vdo Ave Long La20 TD			
<u>Punting</u> FORNSTROM, H.	No. Yds Avg Long In20 TB 6 236 39.3 55 3 0	<u>Punting</u> KEO, Jay	No. Yds Avg Long In20 TB 1 47 47.0 47 1 0			
FURINSTRUIVI, H.	6 230 39.3 55 3 0	KEO, Jay	1 47 47.0 47 1 0			
Punt Returns	No. Yards TD Long	Punt Returns	No. Yards TD Long 1 12 0 12			
DEPAULITTE, I.	1 0 0 0	KUTTERER, B.	1 12 0 12			
Kick Returns	No. Yards TD Long	Kick Returns	No. Yards TD Long			
DEPAULITTE, I.	2 36 0 22	HATZENBILER, D.	No. Yards TD Long 2 28 0 20			
Tackles	UA-A Total Sacks TFL	Tackles	UA-A Total Sacks TFL			
OTEOED IV	/ 10 1/ 00 00	LODAOLL MARK	0.7 10 0.0 1.0			

LOBACH, Matt

KUTTERER, B.

DILLON-BENNETT,

HATZENBILER, D.

3-7

2-5

2-5

5-1

10

7

7

6

0.0

0.0

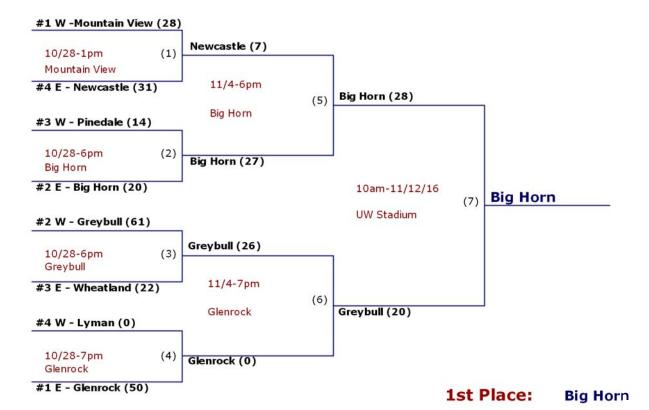
0.0

0.0



2016 State 2A Football Championship Bracket





2nd Place: Greybull

Scoring Summary (Final) The Automated ScoreBook Big Horn Rams vs Greybull Buffaloes (Nov 12, 2016 at Laramie, Wyo.)

Big Horn Rams vs. Greybull Buffaloes

Date: Nov 12, 2016 • Site: Laramie, Wyo. • Stadium: War Memorial Stadium

Attendance:

Score by Quarters	1	2	3	4	Total
Big Horn Rams	7	7	0	14	28
Greybull Buffaloes	7	7	0	6	20

Otr Time	Scoring Play	V-H
1st 07:21	GHS - MCEWAN, Dawson 33 yd pass from HILL, Riley (PETTY, Ralph kick), 3-39 1:28	0 - 7
02:41	BHHS - WILLIAMS, C. 62 yd run (IBERLIN, Noah kick), 4-77 1:10	7 - 7
2nd 08:20	GHS - FORCELLA, D. 1 yd run (PETTY, Ralph kick), 4-9 1:52	7 - 14
01:34	BHHS - WILLIAMS, C. 86 yd run (IBERLIN, Noah kick), 4-80 2:37	14 - 14
4th 11:05	BHHS - BATES, Colton 26 yd interception return (IBERLIN, Noah kick)	21 - 14
	BHHS - EISELE, Kade 10 yd run (IBERLIN, Noah kick), 3-23 1:02	28 - 14
01:12	2 GHS - FORCELLA, D. 2 yd run (PETTY, Ralph kick failed), 4-57 0:58	28 - 20

Kickoff time: 10 a.m. • End of Game: 12:22 pm • Total elapsed time: 2:22 Officials: Referee: John Cundall; Umpire: Chris Schutz; Linesman: Todd Miller;

Line judge: David Willems; Back judge: Jeff Hale;

Temperature: • Wind: • Weather:

Team Statistics (Final) The Automated ScoreBook Big Horn Rams vs Greybull Buffaloes (Nov 12, 2016 at Laramie, Wyo.)

	BHHS	GHS
FIRST DOWNS	20	7
Rushing	15	3
Passing	4	4
Penalty	1	0
NET YARDS RUSHING	289	68
Rushing Attempts	53	30
Average Per Rush	5.5	2.3
Rushing Touchdowns	3	2
Yards Gained Rushing	335	81
Yards Lost Rushing	46	13
NET YARDS PASSING	85	122
Completions-Attempts-Int	7-18-1	5-15-3
Average Per Attempt	4.7	8.1
Average Per Completion	12.1	24.4
Passing Touchdowns	0	1
TOTAL OFFENSE YARDS	374	190
Total offense plays	71	45
Average Gain Per Play	5.3	4.2
Fumbles: Number-Lost	1-0	1-1
Penalties: Number-Yards	7-80	6-70
PUNTS-YARDS	3-69	5-230
Average Yards Per Punt	23.0	46.0
Net Yards Per Punt	10.3	38.0
Inside 20	0	1
50+ Yards	0	2
Touchbacks	0	2
Fair catch	0	0
KICKOFFS-YARDS	5-178	4-167
Average Yards Per Kickoff	35.6	41.8
Net Yards Per Kickoff	25.8	26.2
Touchbacks	0	1
Punt returns: Number-Yards-TD	0-0-0	1-38-0
Average Per Return	0.0	38.0
Kickoff returns: Number-Yds-TD	2-42-0	2-49-0
Average Per Return	21.0	24.5
Interceptions: Number-Yds-TD	3-64-1	1-4-0
Fumble Returns: Number-Yds-TD	0-0-0	0-0-0
Miscellaneous Yards	0	0
Possession Time	29:12	18:48
1st Quarter	4:23	7:37
2nd Quarter	8:34	3:26
3rd Quarter	9:47	2:13
4th Quarter	6: 28	5:32
Third-Down Conversions	5 of 15	2 of 9
Fourth-Down Conversions	1 of 5	1 of 1
Red-Zone Scores-Chances	1-3	2-2
Touchdowns	1-3	2-2
Field goals	0-3	0-2
Sacks By: Number-Yards	2-7	3-16
PAT Kicks	4-4	2-3
Field Goals	0-0	0-0
Points off turnovers	14	0-0
TOTALS OF LATEOVOLS	14	U

Individual Statistics (Final) The Automated ScoreBook Big Horn Rams vs Greybull Buffaloes (Nov 12, 2016 at Laramie, Wyo.)

Big Horn Rams

Greybull Buffaloes

Rushing No. Gain Loss Net TD Lg Avg WILLIAMS, C. 32 271 8 263 2 86 8.2 EISELE, Kade 7 30 6 24 1 11 3.4 MCCAFFERTY, N. 5 23 1 22 0 10 4.4 TEAM 2 0 9 -9 0 0 -4.5 WARDER, Tanner 7 11 22 -11 0 6 -1.6 Totals 53 335 46 289 3 86 5.5	Rushing No. Gain Loss Net TD Lg Avg FORCELLA, D. 22 73 6 67 2 9 3.0 MCEWAN, Dawson 4 8 0 8 0 4 2.0 HILL, Riley 4 0 7 -7 0 0 -1.8 Totals 30 81 13 68 2 9 2.3
Passing C-A-I Yds TD Long Sack WARDER, Tanner 7-18-1 85 0 31 3 Totals 7-18-1 85 0 31 3	Passing C-A-I Yds TD Long Sack HILL, Riley 5-14-3 122 1 33 2 FORCELLA, D. 0-1-0 0 0 0 0 Totals 5-15-3 122 1 33 2
Receiving No. Yards TD Long BATES, Colton 2 35 0 31 VANDYKEN, Kade 2 23 0 14 MCCAFFERTY, N. 1 13 0 13 WILLIAMS, C. 1 9 0 9 IBERLIN, Noah 1 5 0 5 Totals 7 85 0 31	ReceivingNo.YardsTDLongMCEWAN, Dawson258133GOMEZ, Miguel244029DOOLEY, Cade120020Totals5122133
Punting No. Yds Avg Long In20 TB IBERLIN, Noah 2 45 22.5 32 0 0 MCCAFFERTY, N. 1 24 24.0 24 0 0 Totals 3 69 23.0 32 0 0	Punting No. Yds Avg Long In20 TB HILL, Riley 4 192 48.0 61 0 2 KEISEL, Zack 1 38 38.0 38 1 0 Totals 5 230 46.0 61 1 2
Returns No Yds Lg	Returns No Yds Lg
Field goals	Field goals
IBERLIN, Noah 5 178 35.6 0 1	PETTY, Ralph 3 150 50.0 1 0 HILL, Riley 1 17 17.0 0 0
All-purpose Run Rcv KR PR IR Total WILLIAMS, C. 263 9 16 0 0 288 BATES, Colton 0 35 0 0 57 92 MCCAFFERTY, N. 22 13 0 0 0 35 IBERLIN, Noah 0 5 26 0 0 31	All-purpose Run Rcv KR PR IR Total MCEWAN, Dawson 8 58 0 38 0 104 FORCELLA, D. 67 0 32 0 0 99 GOMEZ, Miguel 0 44 0 0 0 44 DOOLEY, Cade 0 20 17 0 0 37

FUMBLES: Big Horn Rams-WILLIAMS, C. 1-0. Greybull Buffaloes-HILL, Riley 1-1.

Defensive Statistics (Final) The Automated ScoreBook Big Horn Rams vs Greybull Buffaloes (Nov 12, 2016 at Laramie, Wyo.)

# Big Horn Rams	Solo	Ast	Total	Sacks-Yds	TFL-Yds	FF	FR-Yds	Int-Yds	BrUp	Blks	QBH
66 MULLINAX, Seth	6	6	12	0.5-1	0.5-1	-	1-0	-	-	-	-
42 MCCAFFERTY, N.	5	4	9	-	-	-	-	-	-	-	-
79 RATTY, Andrew	5	2	7	1.0-3	2.0-7	1	-	-	-	-	-
72 PARKER, Jaxon	1	3	4	0.5-3	0.5-3	-	-	-	-	-	-
23 EISELE, Kade	3	Ο	3	-	1.0-2	-	-	-	-	-	-
3 BATES, Colton	2	1	3	-	-	-	-	2-57	2	-	-
25 VANDYKEN, Kade	1	2	3	-	-	-	-	1-7	-	-	-
32 GREENELSH, Liam	1	0	1	-	-	-	-	-	-	-	-
7 WARDER, Tanner	1	Ο	1	-	-	-	-	-	-	-	-
5 PELISSIER, Will	0	1	1	-	-	-	-	-	-	-	-
75 RADER, Nolan	0	1	1	-	_	-	-	_	-	-	
Totals	25	20	45	2.0-7	4.0-13	1	1-0	3-64	2	0	0
# Greybull Buffaloes	Solo	Ast	Total	Sacks-Yds	TFL-Yds	FF	FR-Yds	Int-Yds	BrUp	Blks	QBH
60 PETTY, Ralph	10	4	14	2.0-14	4.0-16	-	-	-	-	-	-
82 DOOLEY, Cade	6	3	9	-	-	-	-	-	-	-	-
10 HILL, Riley	4										
	7	5	9	1.0-2	1.5-3	-	-	-	-	-	-
50 CARMONA, Jose	4	5	9	1.0-2 -	1.5-3 -	-	-	-	-	-	-
17 FORCELLA, D.		5 2		1.0-2 - -	1.5-3 - -	- - -	- - -	- - -	- - 1	- - -	-
·	4	5 2 3	9	1.0-2 - - -	1.5-3 - - 2.5-4	- - -	- - -	- - -	- - 1 -	- - -	- - -
17 FORCELLA, D. 51 CORRAL, Gerardo 42 MCEWAN, Dawson	4	5 2 3 3	9 6	1.0-2 - - - -	-	- - - - 1	- - - -	- - - -	- - 1 -	- - - -	- - -
17 FORCELLA, D. 51 CORRAL, Gerardo 42 MCEWAN, Dawson 16 CASTRO, Brayan	4 4 3	5 2 3	9 6 6	1.0-2 - - - - -	- - 2.5-4	- - - 1	- - - -	- - - -	- 1 - - -	- - - - -	- - - -
17 FORCELLA, D. 51 CORRAL, Gerardo 42 MCEWAN, Dawson	4 4 3 3	5 2 3 3 1 2	9 6 6 6	1.0-2 - - - - - -	- - 2.5-4	- - - 1 -	- - - - -	- - - -	- 1 - - -	- - - -	- - - -
17 FORCELLA, D. 51 CORRAL, Gerardo 42 MCEWAN, Dawson 16 CASTRO, Brayan	4 4 3 3 3	5 2 3 3	9 6 6 6 4	1.0-2 - - - - - - -	2.5-4 1.0-4	- - - 1 -	- - - - - -	- - - - -	- 1 - - - 1	-	-
17 FORCELLA, D. 51 CORRAL, Gerardo 42 MCEWAN, Dawson 16 CASTRO, Brayan 71 KEISEL, Gabe	4 4 3 3 3 2	5 2 3 3 1 2	9 6 6 6 4 4	1.0-2 - - - - - - -	2.5-4 1.0-4	- - - 1 - -	- - - - - -	- - - - - - 1-4	- - - -	- - - - - -	-
17 FORCELLA, D. 51 CORRAL, Gerardo 42 MCEWAN, Dawson 16 CASTRO, Brayan 71 KEISEL, Gabe 13 GOMEZ, Miguel	4 4 3 3 3 2 2	5 2 3 3 1 2 2	9 6 6 6 4 4	1.0-2 - - - - - - - -	2.5-4 1.0-4 - 1.0-6	- - 1 - - -	- - - - - - -	- - - - - - 1-4	- - - -	-	-
17 FORCELLA, D. 51 CORRAL, Gerardo 42 MCEWAN, Dawson 16 CASTRO, Brayan 71 KEISEL, Gabe 13 GOMEZ, Miguel 64 EWEN, Elias	4 4 3 3 3 2 2 1 1 0	5 2 3 3 1 2 2 1 0	9 6 6 6 4 4 4 2 1	1.0-2 - - - - - - - - -	2.5-4 1.0-4 - 1.0-6 - 1.0-4	- - - 1 - - - -	- - - - - - - -	- - - - - - 1-4	- - - 1 - -	- - - - - - - -	-
17 FORCELLA, D. 51 CORRAL, Gerardo 42 MCEWAN, Dawson 16 CASTRO, Brayan 71 KEISEL, Gabe 13 GOMEZ, Miguel 64 EWEN, Elias 45 KEISEL, Zack	4 4 3 3 3 2 2 1 1	5 2 3 3 1 2 2 1 0	9 6 6 6 4 4 4 2	1.0-2 - - - - - - - - - - - - -	2.5-4 1.0-4 - 1.0-6	- - - 1 - - - - 1	- - - - - - - - - -	- - - - - - 1-4 - 1-4	- - - -	- - - - - - - - - 0	- - - - - - - - - - - - - - - - - - -

Participation Report (Final) The Automated ScoreBook Big Horn Rams vs Greybull Buffaloes (Nov 12, 2016 at Laramie, Wyo.)

Big Horn Rams

Greybull Buffaloes

Pos	##	OFFENSE	Pos	##	OFFENSE
WR	3	BATES, Colton	QB	10	HILL, Riley
QB	7	WARDER, Tanner	WR	13	GOMEZ, Miguel
RB	19	WILLIAMS, C.	RB	17	FORCELLA, D.
WR	21	IBERLIN, Noah	RB	42	MCEWAN, Dawson
TE	25	VANDYKEN, Kade	RB	45	KEISEL, Zack
RB	42	MCCAFFERTY, N.	OL	50	CARMONA, Jose
OL	55	JOHNSON, Ryan	OL	54	GREENE, Dade
OL	58	WOLFE-KRUCK, J.	OL	60	PETTY, Ralph
OL	66	MULLINAX, Seth	OL	64	EWEN, Elias
OL	71	MCCURRY, Aidan	OL	71	KEISEL, Gabe
OL	79	RATTY, Andrew	WR	82	DOOLEY, Cade
Pos	##	DEFENSE	Pos	##	DEFENSE
Pos DB	##	DEFENSE BATES, Colton	Pos LB	##	DEFENSE HILL, Riley
DB DB	3 7				HILL, Riley GOMEZ, Miguel
DB	3	BATES, Colton	LB	10	HILL, Riley GOMEZ, Miguel FORCELLA, D.
DB DB	3 7	BATES, Colton WARDER, Tanner	LB DB	10 13	HILL, Riley GOMEZ, Miguel
DB DB LB	3 7 19	BATES, Colton WARDER, Tanner WILLIAMS, C.	LB DB LB	10 13 17	HILL, Riley GOMEZ, Miguel FORCELLA, D. MCEWAN, Dawson KEISEL, Zack
DB DB LB DB LB DB	3 7 19 21 23 25	BATES, Colton WARDER, Tanner WILLIAMS, C. IBERLIN, Noah EISELE, Kade VANDYKEN, Kade	LB DB LB LB LB LB	10 13 17 42 45 50	HILL, Riley GOMEZ, Miguel FORCELLA, D. MCEWAN, Dawson KEISEL, Zack CARMONA, Jose
DB DB LB DB LB DB LB DB	3 7 19 21 23 25 42	BATES, Colton WARDER, Tanner WILLIAMS, C. IBERLIN, Noah EISELE, Kade VANDYKEN, Kade MCCAFFERTY, N.	LB DB LB LB LB LB LB LB	10 13 17 42 45	HILL, Riley GOMEZ, Miguel FORCELLA, D. MCEWAN, Dawson KEISEL, Zack CARMONA, Jose CORRAL, Gerardo
DB DB LB DB LB DB LB DB LB DB	3 7 19 21 23 25	BATES, Colton WARDER, Tanner WILLIAMS, C. IBERLIN, Noah EISELE, Kade VANDYKEN, Kade	LB DB LB LB LB LB LB DE	10 13 17 42 45 50	HILL, Riley GOMEZ, Miguel FORCELLA, D. MCEWAN, Dawson KEISEL, Zack CARMONA, Jose CORRAL, Gerardo PETTY, Ralph
DB DB LB DB LB DB LB DB LB DD	3 7 19 21 23 25 42 58 66	BATES, Colton WARDER, Tanner WILLIAMS, C. IBERLIN, Noah EISELE, Kade VANDYKEN, Kade MCCAFFERTY, N. WOLFE-KRUCK, J. MULLINAX, Seth	LB DB LB LB LB LB DE DE	10 13 17 42 45 50 51 60 64	HILL, Riley GOMEZ, Miguel FORCELLA, D. MCEWAN, Dawson KEISEL, Zack CARMONA, Jose CORRAL, Gerardo PETTY, Ralph EWEN, Elias
DB DB LB DB LB DB LB DB LB DB	3 7 19 21 23 25 42 58 66 71	BATES, Colton WARDER, Tanner WILLIAMS, C. IBERLIN, Noah EISELE, Kade VANDYKEN, Kade MCCAFFERTY, N. WOLFE-KRUCK, J. MULLINAX, Seth MCCURRY, Aidan	LB DB LB LB LB LB DE DL DL	10 13 17 42 45 50 51 60 64 71	HILL, Riley GOMEZ, Miguel FORCELLA, D. MCEWAN, Dawson KEISEL, Zack CARMONA, Jose CORRAL, Gerardo PETTY, Ralph EWEN, Elias KEISEL, Gabe
DB DB LB DB LB DB LB DB LB DD	3 7 19 21 23 25 42 58 66	BATES, Colton WARDER, Tanner WILLIAMS, C. IBERLIN, Noah EISELE, Kade VANDYKEN, Kade MCCAFFERTY, N. WOLFE-KRUCK, J. MULLINAX, Seth	LB DB LB LB LB LB DE DE	10 13 17 42 45 50 51 60 64	HILL, Riley GOMEZ, Miguel FORCELLA, D. MCEWAN, Dawson KEISEL, Zack CARMONA, Jose CORRAL, Gerardo PETTY, Ralph EWEN, Elias

Big Horn Rams: 5-PELISSIER, Will, 32-GREENELSH, Liam, 72-PARKER, Jaxon, 75-RADER, Nolan.

Greybull Buffaloes: 7-GARAY, Jovani, 14-HILL, Brock, 16-CASTRO, Brayan.

Drive Chart (By Team) (Final) The Automated ScoreBook Big Horn Rams vs Greybull Buffaloes (Nov 12, 2016 at Laramie, Wyo.)

	Drive Started					Drive	e Ended	Consumed		
Team	Qtr	Spot	Time	Obtained	Spot	Time	How lost	PI - Yds	TOP	
BHHS	1st	B15	10:02	Punt	B15	08:49	Punt	3 - 0	1:13	
BHHS		B45	07:21	Kickoff	G23	05:21	Downs	7 - 32	2:00	
BHHS		B23	03:51	Punt	G00	02:41	*TOUCHDOWN	4 - 77	1:10	
BHHS	2nd	B20	11:48	Punt	B15	10:12	Punt	3 - (5)	1:36	
BHHS		B20	08:20	Kickoff	B20	05:09	Punt	6 - 0	3:11	
BHHS		B20	04:11	Punt	G00	01:34	*TOUCHDOWN	4 - 80	2:37	
BHHS		B42	01:15	Interception	G28	00:05	Interception	6 - 30	1:10	
BHHS	3rd	B42	12:00	Kickoff	G17	07:11	Downs	11 - 41	4:49 .	
BHHS		B23	05:34	Punt	G21	00:36	Downs	13 - 56	4:58 .	
BHHS	4th	G00	11:05	Interception	G00	11:05	*TOUCHDOWN	0 - 0	0:00	
BHHS		G23	09:06	Interception	G00	08:04	*TOUCHDOWN	3 - 23	1:02 .	
BHHS		B47	06:24	Fumble	G43	02:10	Downs	8 - 10	4:14	
BHHS		B43	01:12	Kickoff	B30	00:00	End of half	3 - (13)	1:12	

	1st	2nd	3rd	4th	1st	2nd	
Big Horn Rams	Qtr	Qtr	Qtr	Qtr	Half	Half	Total
Time of possession	04:23	08:34	09:47	06:28	12:57	16:15	29:12
3rd down conversions	1-3	1-4	3-6	0-2	2-7	3-8	5-15
Average field position	B27	B25	B32	G45	B26	B46	B34
4th down conversions	0-1	0-0	1-3	0-1	0-1	1-4	1-5

Drive Started						Drive	e Ended	Consum	ned
Team	Qtr	Spot	Time	Obtained	Spot	Time	How lost	PI - Yds	TOP
GHS	1st	G45	12:00	Kickoff	G47	10:02	Punt	3 - 2	1:58
GHS		B39	08:49	Punt	B00	07:21	*TOUCHDOWN	3 - 39	1:28
GHS		G23	05:21	Downs	G27	03:51	Punt	3 - 4	1:30
GHS		G32	02:41	Kickoff	B40	11:48	Punt	7 - 28	2:53
GHS	2nd	B09	10:12	Punt	B00	08:20	*TOUCHDOWN	4 - 9	1:52 .
GHS		B33	05:09	Punt	B41	04:11	Punt	3 - (8)	0:58
GHS		G50	01:34	Kickoff	G50	01:15	Interception	2 - 0	0:19
GHS		G38	00:05	Interception	G46	00:00	End of half	1 - 8	0:05
GHS	3rd	G17	07:11	Downs	G16	05:34	Punt	3 - (1)	1:37
GHS		G21	00:36	Downs	G25	11:05	Interception	5 - 4	1:31
GHS	4th	G35	11:05	Kickoff	G39	09:06	Interception	3 - 4	1:59
GHS		G42	08:04	Kickoff	B47	06:24	Fumble	4 - 11	1:40
GHS		G43	02:10	Downs	B00	01:12	*TOUCHDOWN	4 - 57	0:58

	1st	2nd	3rd	4th	1st	2nd	
Greybull Buffaloes	Qtr	Qtr	Qtr	Qtr	Half	Half	Total
Time of possession	07:37	03:26	02:13	05:32	11:03	07:45	18:48
3rd down conversions	1-3	0-3	0-1	1-2	1-6	1-3	2-9
Average field position	G40	B39	G19	G40	G50	G31	G43
4th down conversions	0-0	1-1	0-0	0-0	1-1	0-0	1-1

Drive Chart (By Quarter) (Final) The Automated ScoreBook Big Horn Rams vs Greybull Buffaloes (Nov 12, 2016 at Laramie, Wyo.)

			Drive S	tarted		Driv	Consum	ned	
Team	Qtr	Spot	Time	Obtained	Spot	Time	How lost	PI - Yds	TOP
GHS	1st	G45	12:00	Kickoff	G47	10:02	Punt	3 - 2	1:58
BHHS		B15	10:02	Punt	B15	08:49	Punt	3 - 0	1:13
GHS		B39	08:49	Punt	B00	07:21	*TOUCHDOWN	3 - 39	1:28
BHHS		B45	07:21	Kickoff	G23	05:21	Downs	7 - 32	2:00
GHS		G23	05:21	Downs	G27	03:51	Punt	3 - 4	1:30
BHHS		B23	03:51	Punt	G00	02:41	*TOUCHDOWN	4 - 77	1:10
GHS		G32	02:41	Kickoff	B40	11:48	Punt	7 - 28	2:53
BHHS	2nd	B20	11:48	Punt	B15	10:12	Punt	3 - (5)	1:36
GHS		B09	10:12	Punt	B00	08:20	*TOUCHDOWN	4 - 9	1:52 .
BHHS		B20	08:20	Kickoff	B20	05:09	Punt	6 - 0	3:11
GHS		B33	05:09	Punt	B41	04:11	Punt	3 - (8)	0:58
BHHS		B20	04:11	Punt	G00	01:34	*TOUCHDOWN	4 - 80	2:37
GHS		G50	01:34	Kickoff	G50	01:15	Interception	2 - 0	0:19
BHHS		B42	01:15	Interception	G28	00:05	Interception	6 - 30	1:10
GHS		G38	00:05	Interception	G46	00:00	End of half	1 - 8	0:05
BHHS	3rd	B42	12:00	Kickoff	G17	07:11	Downs	11 - 41	4:49 .
GHS		G17	07:11	Downs	G16	05:34	Punt	3 - (1)	1:37
BHHS		B23	05:34	Punt	G21	00:36	Downs	13 - 56	4:58.
GHS		G21	00:36	Downs	G25	11:05	Interception	5 - 4	1:31
BHHS	4th	G00	11:05	Interception	G00	11:05	*TOUCHDOWN	0 - 0	0:00
GHS		G35	11:05	Kickoff	G39	09:06	Interception	3 - 4	1:59
BHHS		G23	09:06	Interception	G00	08:04	*TOUCHDOWN	3 - 23	1:02.
GHS		G42	08:04	Kickoff	B47	06:24	Fumble	4 - 11	1:40
BHHS		B47	06:24	Fumble	G43	02:10	Downs	8 - 10	4:14
GHS		G43	02:10	Downs	B00	01:12	*TOUCHDOWN	4 - 57	0:58 .
BHHS		B43	01:12	Kickoff	B30	00:00	End of half	3 - (13)	1:12

Play-by-Play Summary (1st quarter) Big Horn Rams vs Greybull Buffaloes (Nov 12, 2016 at Laramie, Wyo.)

IF	BERLIN, Noah kickoff 47 yards to the GHS13, FORCELLA, D. return 32 yards to the GHS45	
	GREENELSH, Liam).	
1-10 GHS 45	FORCELLA, D. rush for no gain to the GHS45 (MCCAFFERTY, N.).	
2-10 GHS 45	FORCELLA, D. rush for loss of 2 yards to the GHS43 (EISELE, Kade).	
3-12 GHS 43 4-8 GHS 47	FORCELLA, D. rush for 4 yards to the GHS47 (EISELE, Kade). KEISEL, Zack punt 38 yards to the BHHS15, downed.	
4-0 GH3 47	3 plays, 2 yards, 1:58	
BIG HORN RAMS drive		
	/ARDER, Tanner pass incomplete to MCCAFFERTY, N	
	/ILLIAMS, C. rush for 1 yard to the BHHS16 (MCEWAN, Dawson). /ILLIAMS, C. rush for loss of 1 yard to the BHHS15 (PETTY, Ralph).	
	CCAFFERTY, N. punt 24 yards to the BHHS39, out-of-bounds.	
	3 plays, 0 yards, 1:13	
GREYBULL BUFFALOE 1-10 Bhhs 39	S drive start at 08:49.	
2-6 Bhhs 35	FORCELLA, D. rush for 4 yards to the BHHS35 (MULLINAX, Seth; MCCAFFERTY, N.). FORCELLA, D. rush for 2 yards to the BHHS33 (BATES, Colton).	
3-4 Bhhs 33	HILL, Riley pass complete to MCEWAN, Dawson for 33 yards to the BHHSO, 1ST DOWN GHS,	P1
	TOUCHDOWN, clock 07:21.	
1-G Bhhs 03	PETTY, Ralph kick attempt good.	
	Greybull Buffaloes 7, Big Horn Rams 0 3 plays, 39 yards, 1:28	
	PETTY, Ralph kickoff 46 yards to the BHHS14, WILLIAMS, C. return 16 yards to the BHHS30	
	(KEISEL, Zack), PENALTY GHS personal foul 15 yards to the BHHS45, 1st and 10, BHHS ball	
D. O O. D D	on BHHS45.	
BIG HORN RAMS drive 1-10 Bhhs 45 W		
	/ILLIAMS, C. rush for 2 yards to the BHHS47 (HILL, Riley), PENALTY GHS face mask 7 yards to the GHS48, NO PLAY.	
	/ARDER, Tanner pass incomplete to IBERLIN, Noah.	
	/ARDER, Tanner rush for 6 yards to the GHS42, 1ST DOWN BHHS (DOOLEY, Cade).	R1
	CCAFFERTY, N. rush for 10 yards to the GHS32, 1ST DOWN BHHS (CASTRO, Brayan).	R2
	/ARDER, Tanner pass incomplete to BATES, Colton. ISELE, Kade rush for 5 yards to the GHS27 (CARMONA, Jose; PETTY, Ralph).	
	/ARDER, Tanner pass complete to BATES, Colton for 4 yards to the GHS23 (FORCELLA, D.).	
	/ILLIAMS, C. rush for no gain to the GHS23 (MCEWAN, Dawson; KEISEL, Gabe).	
	7 plays, 32 yards, 2:00	
	S drive start at 05:21.	
1-10 GHS 23 2-6 GHS 27	MCEWAN, Dawson rush for 4 yards to the GHS27 (MULLINAX, Seth). HILL, Riley rush for no gain to the GHS27 (VANDYKEN, Kade; MCCAFFERTY, N.).	
3-6 GHS 27	HILL, Riley pass incomplete to DOOLEY, Cade (BATES, Colton).	
4-6 GHS 27	HILL, Riley punt 50 yards to the BHHS23, downed.	
D. O O. D D	3 plays, 4 yards, 1:30	
BIG HORN RAMS drive		
	/ILLIAMS, C. rush for 2 yards to the BHHS25, fumble forced by MCEWAN, Dawson, fumble by //ILLIAMS, C. recovered by BHHS TEAM at BHHS25.	
	ISELE, Kade rush for 4 yards to the BHHS29 (MCEWAN, Dawson; CARMONA, Jose).	
	ARDER, Tanner pass complete to VANDYKEN, Kade for 9 yards to the BHHS38, 1ST DOWN BHHS	P3
	CASTRO, Brayan; DOOLEY, Cade).	D.4
	/ILLIAMS, C. rush for 62 yards to the GHS0, 1ST DOWN BHHS, TOUCHDOWN, clock 02:41. BERLIN, Noah kick attempt good.	R4
1-0 0115 05 12	Greybull Buffaloes 7, Big Horn Rams 7	
	4 plays, 77 yards, 1:10	
	BERLIN, Noah kickoff 28 yards to the GHS32, downed.	
1-10 GHS 32	S drive start at 02:41. FORCELLA, D. rush for 1 yard to the GHS33 (MULLINAX, Seth; PARKER, Jaxon).	
2-9 GHS 33	HILL, Riley pass complete to GOMEZ, Miguel for 15 yards to the GHS48, 1ST DOWN GHS	P2
	(EISELE, Kade).	
1-10 GHS 48	FORCELLA, D. rush for 7 yards to the BHHS45 (MULLINAX, Seth; MCCAFFERTY, N.).	
2-3 Bhhs 45	FORCELLA, D. rush for 3 yards to the BHHS42, 1ST DOWN GHS (MCCAFFERTY, N.).	R3
1 10 0666 10	MCEWAN, Dawson rush for 2 yards to the BHHS40 (BATES, Colton).	
1-10 Bhhs 42 2-8 Bhhs 40	HILL, Riley pass incomplete to GOMEZ, Miguel (BATES, Colton).	

		Time		1st Downs			Conve	rsions			
Quarter Summary	Score	Poss	R	Р	Х	Т	3rd	4th	Rushing	Passing	Penalties
Big Horn Rams	7	04:23	3	1	0	4	1-3	0-1	9-89	2-5-0-13	0-0
Greybull Buffaloes	7	07:37	1	2	0	3	1-3	0-0	11-25	2-4-0-48	2-22

Quickie Statistics (1st quarter) Big Horn Rams vs Greybull Buffaloes (Nov 12, 2016 at Laramie, Wyo.)

Score

FIRST DOWNS

RUSHES-YARDS (NET)

TOTAL OFFENSE PLAYS-YARDS

PASSING YDS (NET)

Passes Att-Comp-Int

Fumble Returns-Yards

Kickoff Returns-Yards

Punts (Number-Avg)

Qtr Time

1st

07:21

02:41

Scoring Play

Interception Returns-Yards

Punt Returns-Yards

BHHS

9-89

5-2-0

14-102

7

4

13

0-0

0-0

0-0

1-16

1-24.0

GHS

11-25

4-2-0

15-73

0-0

0-0

0-0

V-H

0 - 7

7 - 7

1-32

2-44.0

7

3

48

	Fumbles Lest		1-0	2 44.0					
	Fumbles-Lost			0-0					
	Penalties-Yards		0-0	2-22					
	Possession Time		04:23	07:37					
	Third-Down Conversions	1 of 3 1 of 3							
	Fourth-Down Conversion	IS	0 of 1	0 of 0					
Big Horn Rams			Greybull Buffalo	oes					
Rushing	No. Gain Loss Net TD Lg /	Avg	Rushing	No. Gain L	oss Net TD	Lg Avg			
WILLIAMS, C.	5 65 1 64 1 62 1		FORCELLA, D.	8 21	2 19 0	7 2.4			
MCCAFFERTY, N.	1 10 0 10 0 10 1	0.0	MCEWAN, Dawson	2 6	0 6 0	4 3.0			
EISELE, Kade	2 9 0 9 0 5	4.5	HILL, Riley	1 0	0 0 0	0 0.0			
WARDER, Tanner	1 6 0 6 0 6	6.0	•						
Passing	C-A-I Yds TD Long S	ack	Passing	C-A-I	Yds TD Lo	ng Sack			
WARDER, Tanner	2-5-0 13 0 9	0	HILL, Riley	2-4-0	48 1	33 0			
			•						
Receiving	No. Yards TD Long		Receiving	No. Yard					
VANDYKEN, Kade	1 9 0 9		MCEWAN, Dawson		33 1 33				
BATES, Colton	1 4 0 4		GOMEZ, Miguel	1 1	15 0 15	5			
Punting	No. Yds Avg Long In20	ТВ	Punting	No. Yds	Avg Long	In20 TB			
MCCAFFERTY, N.	1 24 24.0 24 0	0	KEISEL, Zack	1 38	38.0 38	1 0			
	. 2. 2 2 3	· ·	HILL, Riley	1 50	50.0 50	0 0			
5 . 5 .	N			N					
Punt Returns	No. Yards TD Long		Punt Returns	No. Yard	ls TD Long	<u>L</u>			
Kick Returns	No. Yards TD Long		Kick Returns	No. Yard	ls TD Long	1			
WILLIAMS, C.	1 16 0 16		FORCELLA, D.		2 0 32				
WIEEI/ WIO / O.	. 10 0 10		TOROLLET, D.	. 0	2 0 02	•			
Tackles	UA-A Total Sacks TFL	_	Tackles	UA-A Tot	tal Sacks	<u>TFL</u>			
MCCAFFERTY, N.	2-3 5 0.0 0.0		MCEWAN, Dawson	2-2	4 0.0	0.0			
MULLINAX, Seth	1-3 4 0.0 0.0		PETTY, Ralph	1-1	2 0.0	1.0			
EISELE, Kade	3-0 3 0.0 1.0		DOOLEY, Cade	1-1	2 0.0	0.0			
BATES, Colton	2-0 2 0.0 0.0		CASTRO, Brayan	1-1	2 0.0	0.0			
Otra Times	Canada a Diag					\			

GHS - MCEWAN, Dawson 33 yd pass from HILL, Riley (PETTY, Ralph kick), 3-39 1:28

BHHS - WILLIAMS, C. 62 yd run (IBERLIN, Noah kick), 4-77 1:10

Play-by-Play Summary (2nd quarter) Big Horn Rams vs Greybull Buffaloes (Nov 12, 2016 at Laramie, Wyo.)

3-8 Bhhs 40 3-8 Bhhs 40 4-8 Bhhs 40	HILL, Riley rush for no gain to the BHHS40 (PARKER, Jaxon). HILL, Riley punt 40 yards to the BHHS0, touchback.	
BIG HORN RAMS dr	<i>7 plays, 28 yards, 2:53</i> rive start at 11:48	
1-10 Bhhs 20 2-9 Bhhs 21	WILLIAMS, C. rush for 1 yard to the BHHS21 (HILL, Riley; KEISEL, Gabe). WARDER, Tanner pass incomplete to EISELE, Kade.	
3-9 Bhhs 21 4-15 Bhhs 15	WARDER, Tanner rush for loss of 6 yards to the BHHS15 (KEISEL, Gabe). IBERLIN, Noah punt 32 yards to the BHHS47, MCEWAN, Dawson return 38 yards to the BHHS9 (MCCAFFERTY, N.).	
CDEVIDUAL BUIEFAL	3 plays, minus 5 yards, 1:36	
1-G Bhhs 09	OES drive start at 10:12. FORCELLA, D. rush for 5 yards to the BHHS4 (RATTY, Andrew).	
2-G Bhhs 04		
3-G Bhhs 04	FORCELLA, D. rush for 3 yards to the BHHS1 (MCCAFFERTY, N.; MULLINAX, Seth).	
4-G Bhhs 01	· · · · · · · · · · · · · · · · · · ·	
1-G Bhhs 03		
	Greybull Buffaloes 14, Big Horn Rams 7 4 plays, 9 yards, 1:52	
	PETTY, Ralph kickoff 60 yards to the BHHSO, touchback.	
BIG HORN RAMS dr		
1-10 Bhhs 20	WILLIAMS, C. rush for 6 yards to the BHHS26 (CARMONA, Jose; CORRAL, Gerardo).	
2-4 Bhhs 26 3-1 Bhhs 29	WILLIAMS, C. rush for 3 yards to the BHHS29 (KEISEL, Gabe). WILLIAMS, C. rush for 1 yard to the BHHS30, 1ST DOWN BHHS (HILL, Riley; EWEN, Elias).	R5
1-10 Bhhs 30	WILLIAMS, C. rush for 6 yards to the BHHS36 (FORCELLA, D.; CORRAL, Gerardo).	IV.5
2-4 Bhhs 36	WILLIAMS, C. rush for 2 yards to the BHHS38 (CARMONA, Jose), PENALTY BHHS holding 10	
	yards to the BHHS26, NO PLAY.	
2-14 Bhhs 26	WARDER, Tanner sacked for loss of 6 yards to the BHHS20 (PETTY, Ralph).	
3-20 Bhhs 20 4-20 Bhhs 20	WARDER, Tanner pass incomplete to BATES, Colton. IBERLIN, Noah punt 13 yards to the BHHS33, downed.	
1 20 21113 20	6 plays, O yards, 3:11	
GREYBULL BUFFAL	OES drive start at 05:09.	
1-10 Bhhs 33	• • • • • • • • • • • • • • • • • • • •	
2-5 Bhhs 28	FORCELLA, D. rush for 4 yards to the BHHS24 (BATES, Colton), PENALTY GHS holding 13 yards to the BHHS41, NO PLAY.	
2-18 Bhhs 41		
3-18 Bhhs 41		
4-18 Bhhs 41		
	3 plays, minus 8 yards, 0:58	
BIG HORN RAMS dr 1-10 Bhhs 20	MCCAFFERTY, N. rush for loss of 1 yard to the BHHS19 (HILL, Riley; CORRAL, Gerardo).	
2-11 Bhhs 19	WARDER, Tanner rush for 3 yards to the BHHS22 (CARMONA, Jose; MCEWAN, Dawson).	
3-8 Bhhs 22	WARDER, Tanner pass complete to IBERLIN, Noah for 8 yards to the BHHS30 (CORRAL,	
0.00 811 07	Gerardo), PENALTY BHHS holding 15 yards to the BHHS7, NO PLAY.	
3-23 Bhhs 07	WARDER, Tanner sacked for loss of 2 yards to the BHHS5 (HILL, Riley). IREDLIN, Nooh punt 20 yards to the BHHS25, downed, BENALTY CHS personal foul 15 yards to	Х6
4-25 Bhhs 05	IBERLIN, Noah punt 30 yards to the BHHS35, downed, PENALTY GHS personal foul 15 yards to the BHHS20, 1ST DOWN BHHS, NO PLAY.	ΛΟ
1-10 Bhhs 20	WILLIAMS, C. rush for 4 yards to the BHHS24, fumble forced by CORRAL, Gerardo, fumble by	
	WILLIAMS, C. recovered by BHHS RATTY, Andrew at BHHS24, PENALTY BHHS holding 6 yards to	
1 1/ Dbbo 1/	the BHHS14, NO PLAY.	D.7
1-16 Bhhs 14 1-G GHS 03	WILLIAMS, C. rush for 86 yards to the GHS0, 1ST DOWN BHHS, TOUCHDOWN, clock 01:34. IBERLIN, Noah kick attempt good.	R7
1 0 0115 05	Greybull Buffaloes 14, Big Horn Rams 14	
1-G Bhhs 40	PENALTY BHHS personal foul 15 yards to the BHHS25.	
	4 plays, 80 yards, 2:37	
CDEVRIIII RIIFEAL	IBERLIN, Noah kickoff 43 yards to the GHS32, out-of-bounds, GHS ball on 50 yardline. OES drive start at 01:34.	
1-10 GHS 50		
2-10 GHS 50		
B10110B11	2 plays, 0 yards, 0:19	
BIG HORN RAMS dr		
1-10 Bhhs 42 2-8 Bhhs 44	WARDER, Tanner rush for 2 yards to the BHHS44 (CARMONA, Jose). WARDER, Tanner pass complete to WILLIAMS, C. for 9 yards to the GHS47, 1ST DOWN BHHS	P8
2 0 31113 11	(CASTRO, Brayan).	. 0
1-10 GHS 47	WARDER, Tanner pass complete to IBERLIN, Noah for 5 yards to the GHS42 (FORCELLA, D.).	
2-5 GHS 42	WARDER, Tanner pass complete to VANDYKEN, Kade for 14 yards to the GHS28, 1ST DOWN BHHS	P9
1-10 GHS 28	(GOMEZ, Miguel; DOOLEY, Cade). WARDER, Tanner pass incomplete to BATES, Colton.	
1-10 0113 20	WARDER, Tallier pass incomplete to DATES, Contoll.	

Play-by-Play Summary (2nd quarter) Big Horn Rams vs Greybull Buffaloes (Nov 12, 2016 at Laramie, Wyo.)

WARDER, Tanner pass intercepted by EWEN, Elias at the GHS34, EWEN, Elias return 4 yards to the GHS38 (RATTY, Andrew). 2-10 GHS 28

6 plays, 30 yards, 1:10

GREYBULL BUFFALOES drive start at 00:05.

FORCELLA, D. rush for 8 yards to the GHS46 (MULLINAX, Seth). 1-10 GHS 38

End of half, clock 00:00.

1 play, 8 yards, 0:05 END OF 2nd QUARTER: Greybull Buffaloes 14, Big Horn Rams 14

		Time		1st Downs		;	Conversions				
Quarter Summary	Score	Poss	R	Р	Χ	Т	3rd	4th	Rushing	Passing	Penalties
Big Horn Rams Greybull Buffaloes	-	08:34 03:26	2	2	1 0	5 0	1-4 0-3	0-0 1-1	12-93 7-22	3-7-1-28 0-4-1-0	4-46 2-28

Quickie Statistics (Halftime) Big Horn Rams vs Greybull Buffaloes (Nov 12, 2016 at Laramie, Wyo.)

Score

FIRST DOWNS

RUSHES-YARDS (NET)

TOTAL OFFENSE PLAYS-YARDS

PASSING YDS (NET)

Fumble Returns-Yards

Kickoff Returns-Yards

Interception Returns-Yards

Punt Returns-Yards

Passes Att-Comp-Int

GHS

18-47

26-95

0-0

1-38

1-32

1-4

14

48 8-2-1

3

BHHS

21-182

12-5-1

33-223

14

9

41

0-0

0-0

1-16

1-7

	Punts (Number-Avg)	3-23.0						
	Fumbles-Lost Penalties-Yards	1-0 4-46	0-0 4-50					
	Possession Time	12:57	11:03					
	Third-Down Conversions	2 of 7	1 of 6					
	Fourth-Down Conversions		0 of 1 1 of 1					
Big Horn Rams		Greybull Buffalo	oes					
Rushing	No. Gain Loss Net TD Lg Avg	Rushing No. Gain Loss Net TD Lo						
WILLIAMS, C.	11 168 1 167 2 86 15.2	FORCELLA, D.	13 43 2 41					
EISELE, Kade	2 9 0 9 0 5 4.5 2 10 1 9 0 10 4.5	MCEWAN, Dawson	3 6 0 6 2 0 0 0					
MCCAFFERTY, N. WARDER, Tanner	2 10 1 9 0 10 4.5 6 11 14 -3 0 6 -0.5	HILL, Riley	2 0 0 0	0 0 0.0				
WANDLIN, Tariffer	0 11 14 -3 0 0 -0.3							
Passing	C-A-I Yds TD Long Sack	Passing	C-A-I Yds TI	D Long Sack				
WARDER, Tanner	5-12-1 41 0 14 2	HILL, Riley		1 33 0				
		FORCELLA, D.	0-1-0 0	0 0 0				
Receiving	No. Yards TD Long	Receiving	No. Yards TD	Long				
VANDYKEN, Kade	2 23 0 14	MCEWAN, Dawson	1 33 1	33				
WILLIAMS, C.	1 9 0 9	GOMEZ, Miguel	1 15 0	15				
IBERLIN, Noah	1 5 0 5							
BATES, Colton	1 4 0 4							
Punting	No. Yds Avg Long In20 TB	Punting	No. Yds Avg Lo	ong In20 TB				
IBERLIN, Noah	2 45 22.5 32 0 0	HILL, Riley	3 131 43.7	50 0 2				
MCCAFFERTY, N.	1 24 24.0 24 0 0	KEISEL, Zack	1 38 38.0	38 1 0				
Punt Returns	No. Yards TD Long	Punt Returns	No. Yards TD	Long				
T drit Retains	No. raras 18 Long	MCEWAN, Dawson	1 38 0	38				
Kick Returns	No. Yards TD Long	Kick Returns	No. Yards TD	Long				
WILLIAMS, C.	1 16 0 16	FORCELLA, D.	1 32 0	32				
Tackles	UA-A Total Sacks TFL	Tackles	UA-A Total Sack	ks TFL				
MULLINAX, Seth	4-4 8 0.0 0.0	CARMONA, Jose	2-4 6 0	0.0				
MCCAFFERTY, N.	3-4 7 0.0 0.0	MCEWAN, Dawson		0.0				
EISELE, Kade	3-0 3 0.0 1.0	KEISEL, Gabe		0.0 1.0				
RATTY, Andrew	2-0 2 0.0 0.0	HILL, Riley	1-3 4 1	.0 1.5				
Qtr Time	Scoring Play			V-H				
	GHS - MCEWAN, Dawson 33 yd pass from HILL, Riley			0 - 7				
02:41	BHHS - WILLIAMS, C. 62 yd run (IBERLI		1:10	7 - 7				
2nd 08:20	GHS - FORCELLA, D. 1 yd run (PETTY, R		2, 27	7 - 14				
01:34	BHHS - WILLIAMS, C. 86 yd run (IBERLI	III, NUAII KICK), 4-80	2.31	14 - 14				

Play-by-Play Summary (3rd quarter) Big Horn Rams vs Greybull Buffaloes (Nov 12, 2016 at Laramie, Wyo.)

Start of 3rd quarter, clock 12:00, GHS ball on GHS40. PETTY, Ralph kickoff 44 yards to the BHHS16, IBERLIN, Noah return 26 yards to the BHHS42 (DOOLEY, Cade).

BIG HORN RAMS dr	rive start at 12:00.	
1-10 Bhhs 42	WILLIAMS, C. rush for 10 yards to the GHS48, 1ST DOWN BHHS (HILL, Riley).	R10
1-10 GHS 48	WILLIAMS, C. rush for 3 yards to the GHS45 (HILL, Riley).	
2-7 GHS 45	WILLIAMS, C. rush for 10 yards to the GHS35 (FORCELLA, D.), PENALTY BHHS holding 11 yards	
	to the BHHS44, NO PLAY.	
2-18 Bhhs 44	WILLIAMS, C. rush for 12 yards to the GHS44 (GOMEZ, Miguel).	
3-6 GHS 44	WILLIAMS, C. rush for no gain to the GHS44 (CORRAL, Gerardo).	
4-6 GHS 44	MCCAFFERTY, N. rush for 6 yards to the GHS38, 1ST DOWN BHHS (DOOLEY, Cade).	R11
1-10 GHS 38	WILLIAMS, C. rush for 11 yards to the GHS27, 1ST DOWN BHHS (DOOLEY, Cade).	R12
1-10 GHS 27	WILLIAMS, C. rush for 11 yards to the GHS16, 1ST DOWN BHHS (DOOLEY, Cade).	R13
1-10 GHS 16	EISELE, Kade rush for loss of 2 yards to the GHS18 (CORRAL, Gerardo).	
2-12 GHS 18	WILLIAMS, C. rush for 3 yards to the GHS15 (CARMONA, Jose).	
3-9 GHS 15	WILLIAMS, C. rush for loss of 2 yards to the GHS17 (CORRAL, Gerardo).	
4-11 GHS 17	WARDER, Tanner pass incomplete to VANDYKEN, Kade (GOMEZ, Miguel).	
	11 plays, 41 yards, 4:49	
	OES drive start at 07:11.	
1-10 GHS 17		
2-7 GHS 20		
3-11 GHS 16		
4-11 GHS 16	, 31	
	3 plays, minus 1 yard, 1:37	
BIG HORN RAMS dr		
1-10 Bhhs 23	WILLIAMS, C. rush for no gain to the BHHS23 (PETTY, Ralph).	
2-10 Bhhs 23	WILLIAMS, C. rush for 6 yards to the BHHS29 (CASTRO, Brayan).	54.4
3-4 Bhhs 29	EISELE, Kade rush for 11 yards to the BHHS40, 1ST DOWN BHHS (HILL, Riley).	R14
1-10 Bhhs 40	WILLIAMS, C. rush for no gain to the BHHS40 (PETTY, Ralph).	
2-10 Bhhs 40	WARDER, Tanner pass incomplete to MCCAFFERTY, N	D4.E
3-10 Bhhs 40	WARDER, Tanner pass complete to BATES, Colton for 31 yards to the GHS29, 1ST DOWN BHHS	P15
1 10 CUC 20	(FORCELLA, D.).	
1-10 GHS 29	MCCAFFERTY, N. rush for 3 yards to the GHS26 (PETTY, Ralph).	
2-7 GHS 26	MCCAFFERTY, N. rush for 4 yards to the GHS22 (HILL, Riley; PETTY, Ralph).	D17
3-3 GHS 22 1-10 GHS 17	WILLIAMS, C. rush for 5 yards to the GHS17, 1ST DOWN BHHS (PETTY, Ralph; HILL, Riley).	R16
2-10 GHS 17	EISELE, Kade rush for no gain to the GHS17 (PETTY, Ralph). EISELE, Kade rush for loss of 4 yards to the GHS21 (MCEWAN, Dawson), PENALTY BHHS IB	
2-10 GH3 17	declined.	
3-14 GHS 21	WARDER, Tanner pass incomplete to VANDYKEN, Kade.	
4-14 GHS 21	WARDER, Tanner pass incomplete to VANDYKEN, Kade. WARDER, Tanner pass incomplete to VANDYKEN, Kade (FORCELLA, D.).	
7-14 0113 21	13 plays, 56 yards, 4:58	
GREYBULL BUFFALO	OES drive start at 00:36.	
1-10 GHS 21		
2-7 GHS 24	·	

2-7 GHS 24 FORCELLA, D. rush for 4 yards to the GHS28 (VANDYKEN, Kade; BATES, Colton).

END OF 3rd QUARTER: Greybull Buffaloes 14, Big Horn Rams 14

		Time		1st Downs		Conversions					
Quarter Summary	Score	Poss	R	Р	Χ	Т	3rd	4th	Rushing	Passing	Penalties
Big Horn Rams	0	09:47	6	1	0	7	3-6	1-3	19-77	1-5-0-31	1-11
Greybull Buffaloes	0	02:13	0	0	0	0	0-1	0-0	4-6	0-1-0-0	0-0

Quickie Statistics (3rd quarter) Big Horn Rams vs Greybull Buffaloes (Nov 12, 2016 at Laramie, Wyo.)

Score

FIRST DOWNS

RUSHES-YARDS (NET)

TOTAL OFFENSE PLAYS-YARDS

PASSING YDS (NET)

Fumble Returns-Yards

Kickoff Returns-Yards

Interception Returns-Yards

Punt Returns-Yards

Passes Att-Comp-Int

GHS

22-53

31-101

14

48 9-2-1

0-0

1-38

1-32

1-4

3

BHHS

40-259

17-6-1

57-331

14

16

72

0-0

0-0

1-7

2-42

Punts (Number-Avg)	3-23.0	5-46.0
Fumbles-Lost	1-0	0-0
Penalties-Yards	5-57	4-50
Possession Time	22:44	13:16
Third-Down Conversions	5 of 13	1 of 7
Fourth-Down Conversions	1 of 4	1 of 1
Big Horn Rams	Greybull Buffalo	pes
Rushing No. Gain Loss Net TD Lg Avg	Rushing	No. Gain Loss Net TD Lg Avg
WILLIAMS, C. 23 229 3 226 2 86 9.8	FORCELLA, D.	17 53 6 47 1 8 2.8
MCCAFFERTY, N. 5 23 1 22 0 10 4.4	MCEWAN, Dawson	3 6 0 6 0 4 2.0 2 0 0 0 0 0 0.0
EISELE, Kade 6 20 6 14 0 11 2.3 WARDER, Tanner 6 11 14 -3 0 6 -0.5	HILL, Riley	2 0 0 0 0 0 0.0
WARDER, Tanner 6 11 14 -3 0 6 -0.5		
Passing C-A-I Yds TD Long Sack	Passing	C-A-I Yds TD Long Sack
WARDER, Tanner 6-17-1 72 0 31 2	HILL, Riley	2-8-1 48 1 33 0
	FORCELLA, D.	0-1-0 0 0 0
Receiving No. Yards TD Long	Doggiving	No. Yards TD Long
Receiving No. Yards TD Long BATES, Colton 2 35 0 31	Receiving MCEWAN, Dawson	No. Yards TD Long 1 33 1 33
VANDYKEN, Kade 2 23 0 14	GOMEZ, Miguel	1 15 0 15
WILLIAMS, C. 1 9 0 9	oomzz, mgae.	
IBERLIN, Noah 1 5 0 5		
Donathan No. Vol. Ave. Least 15.00 TD	Dtira a	No Valo Aven Leven Le 20 TD
Punting No. Yds Avg Long In20 TB	Punting	No. Yds Avg Long In20 TB
IBERLIN, Noah 2 45 22.5 32 0 0	HILL, Riley	4 192 48.0 61 0 2
IBERLIN, Noah 2 45 22.5 32 0 0	HILL, Riley KEISEL, Zack Punt Returns	4 192 48.0 61 0 2 1 38 38.0 38 1 0 No. Yards TD Long
IBERLIN, Noah 2 45 22.5 32 0 0 MCCAFFERTY, N. 1 24 24.0 24 0 0	HILL, Riley KEISEL, Zack	4 192 48.0 61 0 2 1 38 38.0 38 1 0
IBERLIN, Noah 2 45 22.5 32 0 0 MCCAFFERTY, N. 1 24 24.0 24 0 0 Punt Returns No. Yards TD Long	HILL, Riley KEISEL, Zack Punt Returns MCEWAN, Dawson	4 192 48.0 61 0 2 1 38 38.0 38 1 0 No. Yards TD Long 1 38 0 38
IBERLIN, Noah 2 45 22.5 32 0 0 MCCAFFERTY, N. 1 24 24.0 24 0 0 Punt Returns No. Yards TD Long Kick Returns No. Yards TD Long	HILL, Riley KEISEL, Zack Punt Returns MCEWAN, Dawson Kick Returns	4 192 48.0 61 0 2 1 38 38.0 38 1 0 No. Yards TD Long 1 38 0 38 No. Yards TD Long
IBERLIN, Noah 2 45 22.5 32 0 0 MCCAFFERTY, N. 1 24 24.0 24 0 0 Punt Returns No. Yards TD Long Kick Returns No. Yards TD Long	HILL, Riley KEISEL, Zack Punt Returns MCEWAN, Dawson	4 192 48.0 61 0 2 1 38 38.0 38 1 0 No. Yards TD Long 1 38 0 38 No. Yards TD Long
IBERLIN, Noah 2 45 22.5 32 0 0 MCCAFFERTY, N. 1 24 24.0 24 0 0 Punt Returns No. Yards TD Long Kick Returns No. Yards TD Long WILLIAMS, C. 1 16 0 16 IBERLIN, Noah 1 26 0 26	HILL, Riley KEISEL, Zack Punt Returns MCEWAN, Dawson Kick Returns FORCELLA, D.	4 192 48.0 61 0 2 1 38 38.0 38 1 0 No. Yards TD Long 1 32 0 32
BERLIN, Noah 2 45 22.5 32 0 0	HILL, Riley KEISEL, Zack Punt Returns MCEWAN, Dawson Kick Returns FORCELLA, D.	4 192 48.0 61 0 2 1 38 38.0 38 1 0 No. Yards TD Long 1 32 0 32 UA-A Total Sacks TFL
IBERLIN, Noah 2 45 22.5 32 0 0 MCCAFFERTY, N. 1 24 24.0 24 0 0 Punt Returns No. Yards TD Long Kick Returns No. Yards TD Long WILLIAMS, C. 1 16 0 16 IBERLIN, Noah 1 26 0 26 Tackles UA-A Total Sacks TFL MULLINAX, Seth 4-4 8 0.0 0.0	HILL, Riley KEISEL, Zack Punt Returns MCEWAN, Dawson Kick Returns FORCELLA, D. Tackles PETTY, Ralph	4 192 48.0 61 0 2 1 38 38.0 38 1 0 No. Yards TD Long 1 32 0 32 UA-A Total Sacks TFL 6-3 9 1.0 2.0
No. Yards TD Long	HILL, Riley KEISEL, Zack Punt Returns MCEWAN, Dawson Kick Returns FORCELLA, D. Tackles PETTY, Ralph HILL, Riley	4 192 48.0 61 0 2 1 38 38.0 38 1 0 No. Yards TD Long 1 32 0 32 UA-A Total Sacks TFL 6-3 9 1.0 2.0 4-5 9 1.0 1.5
No. Yards TD Long	HILL, Riley KEISEL, Zack Punt Returns MCEWAN, Dawson Kick Returns FORCELLA, D. Tackles PETTY, Ralph HILL, Riley DOOLEY, Cade	4 192 48.0 61 0 2 1 38 38.0 38 1 0 No. Yards TD Long 1 32 0 32 UA-A Total Sacks TFL 6-3 9 1.0 2.0 4-5 9 1.0 1.5 5-2 7 0.0 0.0
No. Yards TD Long	HILL, Riley KEISEL, Zack Punt Returns MCEWAN, Dawson Kick Returns FORCELLA, D. Tackles PETTY, Ralph HILL, Riley	4 192 48.0 61 0 2 1 38 38.0 38 1 0 No. Yards TD Long 1 32 0 32 UA-A Total Sacks TFL 6-3 9 1.0 2.0 4-5 9 1.0 1.5
No. Yards TD Long	HILL, Riley KEISEL, Zack Punt Returns MCEWAN, Dawson Kick Returns FORCELLA, D. Tackles PETTY, Ralph HILL, Riley DOOLEY, Cade CARMONA, Jose	4 192 48.0 61 0 2 1 38 38.0 38 1 0 No. Yards TD Long 1 32 0 32 UA-A Total Sacks TFL 6-3 9 1.0 2.0 4-5 9 1.0 1.5 5-2 7 0.0 0.0 3-4 7 0.0 0.0 V-H
No. Yards TD Long	HILL, Riley KEISEL, Zack Punt Returns MCEWAN, Dawson Kick Returns FORCELLA, D. Tackles PETTY, Ralph HILL, Riley DOOLEY, Cade CARMONA, Jose	4 192 48.0 61 0 2 1 38 38.0 38 1 0 No. Yards TD Long 1 38 0 38 No. Yards TD Long 1 32 0 32 UA-A Total Sacks TFL 6-3 9 1.0 2.0 4-5 9 1.0 1.5 5-2 7 0.0 0.0 3-4 7 0.0 0.0 3-4 7 0.0 0.0 V-H 28 0 - 7
No. Yards TD Long	HILL, Riley KEISEL, Zack Punt Returns MCEWAN, Dawson Kick Returns FORCELLA, D. Tackles PETTY, Ralph HILL, Riley DOOLEY, Cade CARMONA, Jose (PETTY, Ralph kick), 3-39 1:	4 192 48.0 61 0 2 1 38 38.0 38 1 0 No. Yards TD Long 1 38 0 38 No. Yards TD Long 1 32 0 32 UA-A Total Sacks TFL 6-3 9 1.0 2.0 4-5 9 1.0 1.5 5-2 7 0.0 0.0 3-4 7 0.0 0.0 3-4 7 0.0 0.0 W-H 1:10 7-7
No. Yards TD Long	HILL, Riley KEISEL, Zack Punt Returns MCEWAN, Dawson Kick Returns FORCELLA, D. Tackles PETTY, Ralph HILL, Riley DOOLEY, Cade CARMONA, Jose (PETTY, Ralph kick), 3-39 1: IN, Noah kick), 4-77 Ralph kick), 4-9 1:52	4 192 48.0 61 0 2 1 38 38.0 38 1 0 No. Yards TD Long 1 32 0 32 UA-A Total Sacks TFL 6-3 9 1.0 2.0 4-5 9 1.0 1.5 5-2 7 0.0 0.0 3-4 7 0.0 0.0 3-4 7 0.0 7 1:10 7-7 7-7 7-14

Play-by-Play Summary (4th quarter) Big Horn Rams vs Greybull Buffaloes (Nov 12, 2016 at Laramie, Wyo.)

BIG HORN RAMS dr 1-10 Bhhs 43 2-14 Bhhs 39 3-19 Bhhs 34	HILL, Riley kickoff 17 yards to the BHHS43, downed.	
	Big Horn Rams 28, Greybull Buffaloes 20 4 plays, 57 yards, 0:58	
2-G Bhhs 02 1-G Bhhs 03	FORCELLA, D. rush for 2 yards to the BHHS0, TOUCHDOWN, clock 01:12. PETTY, Ralph kick attempt failed.	
1-10 Bhhs 32 1-G Bhhs 03	(WARDER, Tanner). FORCELLA, D. rush for 1 yard to the BHHS2.	P7
1-10 GHS 43	HILL, Riley pass complete to MCEWAN, Dawson for 25 yards to the BHHS32, 1ST DOWN GHS (VANDYKEN, Kade). HILL, Riley pass complete to GOMEZ, Miguel for 29 yards to the BHHS3, 1ST DOWN GHS	P6
	8 plays, 10 yards, 4:14 DES drive start at 02:10. LULL Pilou pass samplets to MCFWAN, Device for 25 yards to the PULIS 23, 15T DOWN CUS	D/
3-22 GHS 42 4-15 GHS 35	WILLIAMS, C. rush for 7 yards to the GHS35 (PETTY, Ralph; FORCELLA, D.). WARDER, Tanner sacked for loss of 8 yards to the GHS43 (PETTY, Ralph).	
2-9 GHS 29 3-10 GHS 30	WILLIAMS, C. rush for loss of 1 yard to the GHS30 (PETTY, Ralph). WILLIAMS, C. rush for 5 yards to the GHS25 (DOOLEY, Cade), PENALTY BHHS holding 12 yards to the GHS42, NO PLAY.	
1-10 GHS 30	WILLIAMS, C. rush for 1 yard to the GHS29 (PETTY, Ralph).	NZU
1-10 GHS 43 2-3 GHS 36	WILLIAMS, C. rush for 7 yards to the GHS36 (HILL, Brock; CARMONA, Jose). WILLIAMS, C. rush for 6 yards to the GHS30, 1ST DOWN BHHS (PETTY, Ralph).	R20
BIG HORN RAMS dr 1-10 Bhhs 47 2-7 Bhhs 50		R19
2-10 BNNS 45	fumble by HILL, Riley recovered by BHHS MULLINAX, Seth at BHHS47. 4 plays, 11 yards, 1:40	
1-10 Bhhs 45 2-10 Bhhs 45	HILL, Riley pass incomplete to FORCELLA, D HILL, Riley sacked for loss of 2 yards to the BHHS47 (RATTY, Andrew; MULLINAX, Seth),	11.5
1-10 GHS 42 2-6 GHS 46	FORCELLA, D. rush for 4 yards to the GHS46 (MCCAFFERTY, N.). FORCELLA, D. rush for 9 yards to the BHHS45, 1ST DOWN GHS (MULLINAX, Seth).	R5
GREYBULL BUFFALO	(RADER, Nolan; PELISSIER, Will). DES drive start at 08:04.	
	3 plays, 23 yards, 1:02 IBERLIN, Noah kickoff 35 yards to the GHS25, DOOLEY, Cade return 17 yards to the GHS42	
1-G GHS 03	IBERLIN, Noah kick attempt good. Big Horn Rams 28, Greybull Buffaloes 14	
2-8 GHS 10 1-G GHS 03	Miguel; DOOLEY, Cade). EISELE, Kade rush for 10 yards to the GHSO, 1ST DOWN BHHS, TOUCHDOWN, clock 08:04. IBERLIN, Noah kick attempt good.	R18
1-21 GHS 23	to the GHS23, NO PLAY. WARDER, Tanner pass complete to MCCAFFERTY, N. for 13 yards to the GHS10 (GOMEZ,	
BIG HORN RAMS dr 1-10 GHS 23 1-10 GHS 12	WILLIAMS, C. rush for 11 yards to the GHS12, 1ST DOWN BHHS (DOOLEY, Cade). WILLIAMS, C. rush for 4 yards to the GHS8 (DOOLEY, Cade), PENALTY BHHS holding 11 yards	R17
	yards to the GHS23 (CARMONA, Jose). 3 plays, 4 yards, 1:59	
2-26 GHS 19 3-6 GHS 39	HILL, Riley pass complete to DOOLEY, Cade for 20 yards to the GHS39 (RATTY, Andrew). HILL, Riley pass intercepted by BATES, Colton at the BHHS46, BATES, Colton return 31	
1-10 GHS 35	MCEWAN, Dawson rush for no gain to the GHS35 (MCCAFFERTY, N.), PENALTY GHS holding 11 yards to the GHS24, NO PLAY. HILL, Riley sacked for loss of 5 yards to the GHS19 (PARKER, Jaxon; RATTY, Andrew).	
GREYBULL BUFFALO 1-10 GHS 35	DES drive start at 11:05.	
1 0 0113 03	Big Horn Rams 21, Greybull Buffaloes 14 IBERLIN, Noah kickoff 25 yards to the GHS35, downed.	
1-G GHS 03	5 plays, 4 yards, 1:31 IBERLIN, Noah kick attempt good.	
2-17 GHS 25	to the GHS25, NO PLAY. HILL, Riley pass intercepted by BATES, Colton at the GHS26, BATES, Colton return 26 yards to the GHS0, TOUCHDOWN, clock 11:05.	
1-10 GHS 32 2-8 GHS 34	MCEWAN, Dawson rush for 2 yards to the GHS34 (MULLINAX, Seth). FORCELLA, D. rush for 5 yards to the GHS39 (MCCAFFERTY, N.), PENALTY GHS holding 9 yards	
3-3 GHS 28	FORCELLA, D. rush for 4 yards to the GHS32, 1ST DOWN GHS (PARKER, Jaxon; MULLINAX, Seth).	R4
3-3 GHS 28	Start of 4th quarter, clock 12:00.	

3 plays, minus 13 yards, 1:12
FINAL SCORE: Big Horn Rams 28, Greybull Buffaloes 20

Play-by-Play Summary (4th quarter) Big Horn Rams vs Greybull Buffaloes (Nov 12, 2016 at Laramie, Wyo.)

		Time		1st Downs		;	Conversions				
Quarter Summary	Score	Poss	R	Р	Χ	Т	3rd -	4th	Rushing	Passing	Penalties
Big Horn Rams	14	06:28	4	0	0	4	0-2	0-1	13-30	1-1-0-13	2-23
Greybull Buffaloes	6	05:32	2	2	0	4	1-2 (0-0	8-15	3-6-2-74	2-20

Quickie Statistics (4th quarter) Big Horn Rams vs Greybull Buffaloes (Nov 12, 2016 at Laramie, Wyo.)

Score

FIRST DOWNS

RUSHES-YARDS (NET)

TOTAL OFFENSE PLAYS-YARDS

PASSING YDS (NET)

Fumble Returns-Yards

Kickoff Returns-Yards

Interception Returns-Yards

Punt Returns-Yards

Passes Att-Comp-Int

BHHS

53-289

18-7-1

71-374

28

20

85

0-0

0-0

2-42

3-64

GHS

30-68

15-5-3

45-190

122

0-0

1-38

2-49

1-4

20

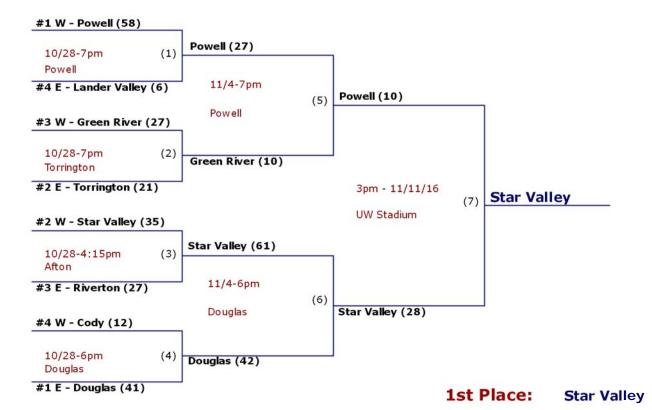
7

Punts (Number-Avg)	3-64 3-23.0	5-46.0	
Fumbles-Lost	1-0	1-1	
Penalties-Yards	7-80	6-70	
Possession Time	29:12	18:48	
Third-Down Conversions	5 of 15	2 of 9	
Fourth-Down Conversions	1 of 5	1 of 1	
Big Horn Rams	Greybull Buffalo		
Rushing No. Gain Loss Net TD Lg Avg			TD Lg Avg
WILLIAMS, C. 32 271 8 263 2 86 8.2	FORCELLA, D.	22 73 6 67	
EISELE, Kade 7 30 6 24 1 11 3.4	MCEWAN, Dawson	4 8 0 8 4 0 7 -7	
MCCAFFERTY, N. 5 23 1 22 0 10 4.4 TEAM 2 0 9 -9 0 0 -4.5	HILL, Riley	4 0 7 -7	0 0 -1.8
TEAM 2 0 9 -9 0 0 -4.5			
Passing C-A-I Yds TD Long Sack	Passing		D Long Sack
WARDER, Tanner 7-18-1 85 0 31 3	HILL, Riley		1 33 2
	FORCELLA, D.	0-1-0 0	0 0 0
Receiving No. Yards TD Long	Receiving	No. Yards TD	Long
BATES, Colton 2 35 0 31	MCEWAN, Dawson	2 58 1	33
VANDYKEN, Kade 2 23 0 14	GOMEZ, Miguel	2 44 0	29
MCCAFFERTY, N. 1 13 0 13	DOOLEY, Cade	1 20 0	20
WILLIAMS, C. 1 9 0 9			
Punting No. Yds Avg Long In20 TB	Punting	No. Yds Avg Lo	ong In20 TB
IBERLIN, Noah 2 45 22.5 32 0 0	HILL, Riley	4 192 48.0	61 0 2
MCCAFFERTY, N. 1 24 24.0 24 0 0	KEISEL, Zack	1 38 38.0	38 1 0
Punt Returns No. Yards TD Long	Punt Returns		<u>Long</u>
	MCEWAN, Dawson	1 38 0	38
Kick Returns No. Yards TD Long	Kick Returns	No. Yards TD	Long
WILLIAMS, C. 1 16 0 16	FORCELLA, D.	1 32 0	32
IBERLIN, Noah 1 26 0 26	DOOLEY, Cade	1 17 0	17
Tackles UA-A Total Sacks TFL	Tackles	UA-A Total Sack	ks TFL
MULLINAX, Seth 6-6 12 0.5 0.5	PETTY, Ralph		.0 4.0
MCCAFFERTY, N. 5-4 9 0.0 0.0	DOOLEY, Cade	6-3 9 0	.0 0.0
RATTY, Andrew 5-2 7 1.0 2.0	HILL, Riley	4-5 9 1	.0 1.5
PARKER, Jaxon 1-3 4 0.5 0.5	CARMONA, Jose	4-5 9 0	.0 0.0
Qtr Time Scoring Play			V-H
1st 07: 21 GHS - MCEWAN, Dawson 33 yd pass from HILL, Riley	(PETTY, Ralph kick), 3-39 1-2	28	0 - 7
02:41 BHHS - WILLIAMS, C. 62 yd run (IBERLI			7 - 7
2nd 08:20 GHS - FORCELLA, D. 1 yd run (PETTY, R	alph kick), 4-9 1:52		7 - 14
01:34 BHHS - WILLIAMS, C. 86 yd run (IBERLI	IN, Noah kick), 4-80 2		14 - 14
4th 11:05 BHHS - BATES, Colton 26 yd interceptio			21 - 14
08:04 BHHS - EISELE, Kade 10 yd run (IBERLI			28 - 14
01:12 GHS - FORCELLA, D. 2 yd run (PETTY, R	taiph kick failed), 4-5	/ U:58	28 - 20



2016 State 3A Football Championship Bracket





2nd Place: Powell

Scoring Summary (Final) The Automated ScoreBook Star Valley Braves vs Powell Panthers (Nov 11, 2016 at Laramie, Wyo.)

Star Valley Braves vs. Powell Panthers

Date: Nov 11, 2016 • Site: Laramie, Wyo. • Stadium: War Memorial Stadium

Attendance:

Score by Quarters	1	2	3	4	Total
Star Valley Braves	7	7	7	7	28
Powell Panthers	0	10	0	0	10

Otr Time	Scoring Play	V-H
1st 11:42	SVB - DAWSON, Josh 76 yd run (HUTCHINSON, N. kick), 1-76 0:18	7 - 0
2nd 09:36	PHS - OLSEN, Mason 1 yd run (STUTZMAN, G. kick), 16-90 7:44	7 - 7
02:36	PHS - STUTZMAN, G. 35 yd field goal, 10-62 2:58	7 - 10
00:00	SVB - MCGINLEY, C. 1 yd run (HUTCHINSON, N. kick), 7-56 2:36	14 - 10
3rd 03:03	SVB - HANSEN, Kellen 43 yd run (HUTCHINSON, N. kick), 11-88 5:15	21 - 10
4th 08:00	SVB - MCGINLEY, C. 1 yd run (HUTCHINSON, N. kick), 11-58 5:12	28 - 10

Kickoff time: 3 p.m. • End of Game: 5:18 PM • Total elapsed time: 2:18

Officials: Referee: Alden Donston; Umpire: Richard Wright; Linesman: Dave Beard;

Line judge: Kelly Brennan; Back judge: Tony Garber;

Temperature: • Wind: • Weather:

Team Statistics (Final) The Automated ScoreBook Star Valley Braves vs Powell Panthers (Nov 11, 2016 at Laramie, Wyo.)

	SVB	PHS
FIRST DOWNS	18	13
Rushing	15	6
Passing	2	5
Penalty	1	2
NET YARDS RUSHING	321	109
Rushing Attempts	51	25
Average Per Rush	6.3	4.4
Rushing Touchdowns	4	1
Yards Gained Rushing	324	121
Yards Lost Rushing	3	12
NET YARDS PASSING	87	156
Completions-Attempts-Int	3-3-0	12-24-0
Average Per Attempt	29.0	6.5
Average Per Completion	29.0	13.0
Passing Touchdowns	0	0
TOTAL OFFENSE YARDS	408	265
Total offense plays	54	49
Average Gain Per Play	7.6	5.4
Fumbles: Number-Lost	1-1	0-0
Penalties: Number-Yards	9-80	6-69
PUNTS-YARDS	1-42	3-98
Average Yards Per Punt	42.0	32.7
Net Yards Per Punt	22.0	32.7
Inside 20	0	1
50+ Yards	0	0
Touchbacks	1	0
Fair catch	0	0
KICKOFFS-YARDS	4-233	3-158
Average Yards Per Kickoff	58.2	52.7
Net Yards Per Kickoff	39.5	24.3
Touchbacks	3	0
Punt returns: Number-Yards-TD	0-0-0	0-0-0
Average Per Return	0.0	0.0
Kickoff returns: Number-Yds-TD	3-85-0	1-15-0
Average Per Return	28.3	15.0
Interceptions: Number-Yds-TD	0-0-0	0-0-0
Fumble Returns: Number-Yds-TD	0-0-0	0-0-0
Miscellaneous Yards	0	0
Possession Time	26:56	21:04
1st Quarter	5:45	6:15
2nd Quarter	6:38	5:22
3rd Quarter	6:27	5:33
4th Quarter	8:06	3:54
Third-Down Conversions	9 of 13	2 of 9
Fourth-Down Conversions	2 of 2	2 of 3
Red-Zone Scores-Chances	2-3	2-2
Touchdowns	2-3	1-2
Field goals	0-3	1-2
Sacks By: Number-Yards	2-10	0-0
PAT Kicks	4-4	1-1
Field Goals	0-0	1-1
Points off turnovers	0	7

Individual Statistics (Final) The Automated ScoreBook Star Valley Braves vs Powell Panthers (Nov 11, 2016 at Laramie, Wyo.)

Star Valley Braves

Powell Panthers

Rushing No. Gain Loss Net TD Lg Avg DAWSON, Josh 11 132 0 132 1 76 12.0 HANSEN, Kellen 10 92 0 92 1 43 9.2 MCGINLEY, C. 21 77 0 77 2 7 3.7 JACOBSON, H. 4 15 2 13 0 10 3.2 ERICKSON, P. 3 7 0 7 0 3 2.3 BROWN, David 1 1 0 1 0 1 1.0 TEAM 1 0 1 -1 0 0 -1.0 Totals 51 324 3 321 4 76 6.3	Rushing No. Gain Loss Net TD Lg Avg OLSEN, Mason 10 71 10 61 1 23 6.1 ABRAHAM, T.J. 15 50 2 48 0 14 3.2 Totals 25 121 12 109 1 23 4.4
Passing C-A-I Yds TD Long Sack ERICKSON, P. 3-3-0 87 0 49 0 Totals 3-3-0 87 0 49 0	Passing C-A-I Yds TD Long Sack OLSEN, Mason 11-23-0 130 0 24 2 GANN, Paige 1-1-0 26 0 26 0 Totals 12-24-0 156 0 26 2
Receiving No. Yards TD Long SMITH, Conner 2 38 0 29 MCGINLEY, C. 1 49 0 49 Totals 3 87 0 49	Receiving No. Yards TD Long ABRAHAM, T.J. 5 44 0 15 EASUM, Zach 2 25 0 16 HEINEN, Carson 2 23 0 18 OLSEN, Mason 1 26 0 26 GANN, Kanyon 1 24 0 24 HERD, Brekyn 1 14 0 14 Totals 12 156 0 26
Punting No. Yds Avg Long In20 TB HUTCHINSON, N. 1 42 42.0 42 0 1 Totals 1 42 42.0 42 0 1	Punting No. Yds Avg Long In20 TB MAGILL, Nate 3 98 32.7 38 1 0 Totals 3 98 32.7 38 1 0
Returns No Yds Lg	Punt Kickoff Intercept Returns No Yds Lg No Yds Lg No Yds Lg ABRAHAM, T.J. 0 0 1 15 15 0 0 0 Totals 0 0 0 1 15 15 0 0 0
Field goals	Field goals Qtr Time Dist Result STUTZMAN, G. 2nd 02:36 35 yards Good
KickoffsNo. YardsAvgTBOBHUTCHINSON, N.423358.230	Kickoffs No. Yards Avg TB OB STUTZMAN, G. 3 158 52.7 0 0
All-purpose Run Rcv KR PR IR Total DAWSON, Josh 132 0 0 0 0 132 MCGINLEY, C. 77 49 0 0 0 126 HANSEN, Kellen 92 0 17 0 0 109 SCHWAB, Dylan 0 0 68 0 0 68	All-purpose Run Rcv KR PR IR Total ABRAHAM, T.J. 48 44 15 0 0 107 OLSEN, Mason 61 26 0 0 0 87 EASUM, Zach 0 25 0 0 0 25 GANN, Kanyon 0 24 0 0 0 24

FUMBLES: Star Valley Braves-MCGINLEY, C. 1-1. Powell Panthers-None.

Defensive Statistics (Final) The Automated ScoreBook Star Valley Braves vs Powell Panthers (Nov 11, 2016 at Laramie, Wyo.)

" CL V II D	C 1		-	2 1 1/1	TEL 1/ 1		ED 1/ 1		Б	DII	0011
# Star Valley Braves	Solo			Sacks-Yds	TFL-Yds	FF	FR-Yds	Int-Yds	BrUp	Blks	QBH
7 MCGINLEY, C.	2	7	9	-	1.5-4	-	-	-	-	-	-
25 SMITH, Conner	2	4	6	-	0.5-1	-	-	-	1	-	-
21 SCHWAB, Dylan	5	0	5	-	-	-	-	-	-	-	-
63 WALKER, Jason	3	2	5	-	0.5-0	-	-	-	-	-	-
33 DAWSON, Josh	3	2	5		0.5-1	-	-	-	-	-	-
77 SMITH, McCabe	2	2	4	2.0-10	2.0-10	-	-	-	-	-	-
68 FLETCHER, Max	3	0	3	-	-	-	-	-	-	-	-
80 ERICKSON, Alias	2	0	2	-	-	-	-	-	2	-	-
15 ERICKSON, Mason	1	1	2	-	-	-	-	-	1	-	-
73 CRANNEY, Hunter	1	0	1	-	-	-	-	-	-	-	-
24 JACOBSON, H.	1	0	1	-	-	-	-	-	1	-	-
1 WOODWARD, H.	1	0	1	-	-	-	-	-	-	-	-
34 HANSEN, Kellen	1	0	1	-	=	-	-	=	-	-	_
Totals	27	18	45	2.0-10	5.0-16	0	0-0	0-0	5	0	0
# Powell Panthers	Solo	Ast	Total S	Sacks-Yds	TFL-Yds	FF	FR-Yds	Int-Yds	BrUp	Blks	QBH
# Powell Panthers 34 ABRAHAM, T.J.	Solo 9	Ast 4	13	Sacks-Yds -	TFL-Yds -	FF -	FR-Yds -	Int-Yds -	BrUp -	Blks -	QBH -
				Sacks-Yds - -	TFL-Yds - -	FF - 1	FR-Yds - -	Int-Yds - -	BrUp - -	Blks - -	<u>QBH</u> - -
34 ABRAHAM, T.J.	9	4	13	Sacks-Yds - - -	TFL-Yds - - 1.0-1	-	FR-Yds - - -	Int-Yds - - -	BrUp - - -	Blks - -	<u>QBH</u> - -
34 ABRAHAM, T.J. 64 BRIGGS, Eli	9 10	4 2	13 12	Sacks-Yds - - - -	-	-	FR-Yds - - - -	Int-Yds - - - -	BrUp - - - -	Blks - - - -	QBH - - -
34 ABRAHAM, T.J. 64 BRIGGS, Eli 21 BROOKS, Asher	9 10 7	4 2 3	13 12 10	Sacks-Yds - - - - -	- - 1.0-1	-	FR-Yds - - - - -	Int-Yds - - - -	BrUp - - - -	Blks	<u>QBH</u>
34 ABRAHAM, T.J. 64 BRIGGS, Eli 21 BROOKS, Asher 33 SWENSON, S.	9 10 7 5	4 2 3 0	13 12 10 5	Sacks-Yds - - - - - -	- - 1.0-1	-	FR-Yds - - - - -	Int-Yds	BrUp - - - - -	Blks	QBH - - - - -
34 ABRAHAM, T.J. 64 BRIGGS, Eli 21 BROOKS, Asher 33 SWENSON, S. 30 LEWIS, A.J.	9 10 7 5 2	4 2 3 0 3	13 12 10 5 5	Sacks-Yds - - - - - -	- - 1.0-1	-	FR-Yds - - - - - - -	Int-Yds	BrUp - - - - - -	Blks	QBH - - - - - -
34 ABRAHAM, T.J. 64 BRIGGS, Eli 21 BROOKS, Asher 33 SWENSON, S. 30 LEWIS, A.J. 50 MAGILL, Nate 3 GANN, Paige	9 10 7 5 2 3	4 2 3 0 3 1	13 12 10 5 5	Sacks-Yds	- - 1.0-1	-	FR-Yds - - - - - - - -	Int-Yds	BrUp	Blks	OBH
34 ABRAHAM, T.J. 64 BRIGGS, Eli 21 BROOKS, Asher 33 SWENSON, S. 30 LEWIS, A.J. 50 MAGILL, Nate	9 10 7 5 2 3	4 2 3 0 3 1 0	13 12 10 5 5 4 3	Sacks-Yds	- - 1.0-1	-	FR-Yds - - - - - - - -	Int-Yds	BrUp	Blks	QBH - - - - - - -
34 ABRAHAM, T.J. 64 BRIGGS, Eli 21 BROOKS, Asher 33 SWENSON, S. 30 LEWIS, A.J. 50 MAGILL, Nate 3 GANN, Paige 20 HERD, Brekyn	9 10 7 5 2 3 3	4 2 3 0 3 1 0	13 12 10 5 5 4 3	Sacks-Yds	- - 1.0-1	-	FR-Yds	Int-Yds	BrUp	Blks	QBH - - - - - - -
34 ABRAHAM, T.J. 64 BRIGGS, Eli 21 BROOKS, Asher 33 SWENSON, S. 30 LEWIS, A.J. 50 MAGILL, Nate 3 GANN, Paige 20 HERD, Brekyn 10 OLSEN, Mason 17 STUTZMAN, G.	9 10 7 5 2 3 3 2 2	4 2 3 0 3 1 0	13 12 10 5 5 4 3 3	Sacks-Yds	- - 1.0-1	-	FR-Yds	Int-Yds	BrUp	Blks	QBH
34 ABRAHAM, T.J. 64 BRIGGS, Eli 21 BROOKS, Asher 33 SWENSON, S. 30 LEWIS, A.J. 50 MAGILL, Nate 3 GANN, Paige 20 HERD, Brekyn 10 OLSEN, Mason	9 10 7 5 2 3 3 2 2	4 2 3 0 3 1 0 1 0	13 12 10 5 5 4 3 3 2	Sacks-Yds	- - 1.0-1	-	FR-Yds 1-0	Int-Yds	BrUp	Blks	QBH

Participation Report (Final) The Automated ScoreBook Star Valley Braves vs Powell Panthers (Nov 11, 2016 at Laramie, Wyo.)

Star Valley Braves

Powell Panthers

Pos	##	OFFENSE	Pos	##	OFFENSE
RB	7	MCGINLEY, C.	QB	10	OLSEN, Mason
QB	18	ERICKSON, P.	WR	1	GANN, Kanyon
WR	21	SCHWAB, Dylan	WR	20	HERD, Brekyn
RB	33	DAWSON, Josh	RB	30	LEWIS, A.J.
WR	34	HANSEN, Kellen	RB	34	ABRAHAM, T.J.
WR	39	ERICKSON, H.	TE	48	HEINEN, Carson
OL	66	HOKANSON, S.	OL	50	MAGILL, Nate
OL	68	FLETCHER, Max	OL	52	GALLAGHER, Max
OL	70	MORGAN, Cosmo	OL	64	BRIGGS, Eli
OL	73	CRANNEY, Hunter	OL	77	OLSEN, Carter
OL	77	SMITH, McCabe	OL	79	LAMB, Logan
Pos	##	DEFENSE	Pos	##	DEFENSE
LB	7	MCGINLEY, C.	DB	3	GANN, Paige
LB DB	7 15	MCGINLEY, C. ERICKSON, Mason	DB DB	3 10	GANN, Paige OLSEN, Mason
LB DB LB	7 15 18	MCGINLEY, C. ERICKSON, Mason ERICKSON, P.	DB DB DB	3 10 20	GANN, Paige OLSEN, Mason HERD, Brekyn
LB DB LB DB	7 15 18 21	MCGINLEY, C. ERICKSON, Mason ERICKSON, P. SCHWAB, Dylan	DB DB DB LB	3 10 20 21	GANN, Paige OLSEN, Mason HERD, Brekyn BROOKS, Asher
LB DB LB DB LB	7 15 18 21 25	MCGINLEY, C. ERICKSON, Mason ERICKSON, P. SCHWAB, Dylan SMITH, Conner	DB DB DB	3 10 20 21 30	GANN, Paige OLSEN, Mason HERD, Brekyn BROOKS, Asher LEWIS, A.J.
LB DB LB DB LB LB	7 15 18 21 25 33	MCGINLEY, C. ERICKSON, Mason ERICKSON, P. SCHWAB, Dylan SMITH, Conner DAWSON, Josh	DB DB DB LB LB DB	3 10 20 21 30 33	GANN, Paige OLSEN, Mason HERD, Brekyn BROOKS, Asher LEWIS, A.J. SWENSON, S.
LB DB LB DB LB	7 15 18 21 25 33 34	MCGINLEY, C. ERICKSON, Mason ERICKSON, P. SCHWAB, Dylan SMITH, Conner DAWSON, Josh HANSEN, Kellen	DB DB DB LB LB DB	3 10 20 21 30	GANN, Paige OLSEN, Mason HERD, Brekyn BROOKS, Asher LEWIS, A.J.
LB DB LB DB LB LB	7 15 18 21 25 33	MCGINLEY, C. ERICKSON, Mason ERICKSON, P. SCHWAB, Dylan SMITH, Conner DAWSON, Josh	DB DB DB LB LB DB	3 10 20 21 30 33	GANN, Paige OLSEN, Mason HERD, Brekyn BROOKS, Asher LEWIS, A.J. SWENSON, S.
LB DB LB DB LB LB DB	7 15 18 21 25 33 34	MCGINLEY, C. ERICKSON, Mason ERICKSON, P. SCHWAB, Dylan SMITH, Conner DAWSON, Josh HANSEN, Kellen	DB DB DB LB LB LB DB	3 10 20 21 30 33 34	GANN, Paige OLSEN, Mason HERD, Brekyn BROOKS, Asher LEWIS, A.J. SWENSON, S. ABRAHAM, T.J.
LB DB LB LB LB LB DB LB DD	7 15 18 21 25 33 34 63	MCGINLEY, C. ERICKSON, Mason ERICKSON, P. SCHWAB, Dylan SMITH, Conner DAWSON, Josh HANSEN, Kellen WALKER, Jason	DB DB DB LB LB DB LB DB	3 10 20 21 30 33 34 40	GANN, Paige OLSEN, Mason HERD, Brekyn BROOKS, Asher LEWIS, A.J. SWENSON, S. ABRAHAM, T.J. EASUM, Zach

Star Valley Braves: 1-WOODWARD, H., 4-HUTCHINSON, N., 24-JACOBSON, H., 32-BROWN, David.

Powell Panthers: 17-STUTZMAN, G...

Drive Chart (By Team) (Final) The Automated ScoreBook Star Valley Braves vs Powell Panthers (Nov 11, 2016 at Laramie, Wyo.)

	Drive Started					Driv	Consumed		
Team	Qtr	Spot	Time	Obtained	Spot	Time	How lost	PI - Yds	TOP
SVB	1st	S24	12:00	Kickoff	P00	11:42	*TOUCHDOWN	1 - 76	0:18
SVB		S46	10:47	Punt	P10	05:20	Fumble	10 - 44	5:27.
SVB	2nd	S29	09:36	Kickoff	P42	05:34	Punt	8 - 29	4:02
SVB		S44	02:36	Kickoff	P00	12:00	*TOUCHDOWN	7 - 56	2:36.
SVB	3rd	S12	08:18	Punt	P00	03:03	*TOUCHDOWN	11 - 88	5:15
SVB		S42	01:12	Punt	P00	08:00	*TOUCHDOWN	11 - 58	5:12.
SVB	4th	S46	04:06	Downs	P37	00:00	End of half	6 - 17	4:06

	1st	2nd	3rd	4th	1st	2nd	
Star Valley Braves	Qtr	Qtr	Qtr	Qtr	Half	Half	Total
Time of possession	05:45	06:38	06:27	08:06	12:23	14:33	26:56
3rd down conversions	0-2	3-4	3-3	3-4	3-6	6-7	9-13
Average field position	S35	S36	S27	S46	S35	S33	S34
4th down conversions	1-1	0-0	0-0	1-1	1-1	1-1	2-2

Drive Started				Driv	Consun	ned			
Team	Qtr	Spot	Time	Obtained	Spot	Time	How lost	PI - Yds	TOP
PHS	1st	P20	11:42	Kickoff	P24	10:47	Punt	3 - 4	0:55
PHS		P10	05:20	Fumble	S00	09:36	*TOUCHDOWN	16 - 90	7:44 .
PHS	2nd	P20	05:34	Punt	S18	02:36	*FIELD GOAL	10 - 62	2:58 .
PHS	3rd	P20	12:00	Kickoff	P50	08:18	Punt	7 - 30	3:42
PHS		P20	03:03	Kickoff	P28	01:12	Punt	3 - 8	1:51
PHS	4th	P17	08:00	Kickoff	S46	04:06	Downs	11 - 37	3:54

	1st	2nd	3rd	4th	1st	2nd	
Powell Panthers	Qtr	Qtr	Qtr	Qtr	Half	Half	Total
Time of possession	06:15	05:22	05:33	03:54	11:37	09:27	21:04
3rd down conversions	0-1	1-3	0-2	1-3	1-4	1-5	2-9
Average field position	P15	P20	P20	P17	P16	P19	P17
4th down conversions	0-0	1-1	0-0	1-2	1-1	1-2	2-3

Drive Chart (By Quarter) (Final) The Automated ScoreBook Star Valley Braves vs Powell Panthers (Nov 11, 2016 at Laramie, Wyo.)

		Drive Started				Drive	Consumed		
Team	Qtr	Spot	Time	Obtained	Spot	Time	How lost	PI - Yds	TOP
SVB	1st	S24	12:00	Kickoff	P00	11:42	*TOUCHDOWN	1 - 76	0:18
PHS		P20	11:42	Kickoff	P24	10:47	Punt	3 - 4	0:55
SVB		S46	10:47	Punt	P10	05:20	Fumble	10 - 44	5:27 .
PHS		P10	05:20	Fumble	S00	09:36	*TOUCHDOWN	16 - 90	7:44.
SVB	2nd	S29	09:36	Kickoff	P42	05:34	Punt	8 - 29	4:02
PHS		P20	05:34	Punt	S18	02:36	*FIELD GOAL	10 - 62	2:58.
SVB		S44	02:36	Kickoff	P00	12:00	*TOUCHDOWN	7 - 56	2:36 .
PHS	3rd	P20	12:00	Kickoff	P50	08:18	Punt	7 - 30	3:42
SVB		S12	08:18	Punt	P00	03:03	*TOUCHDOWN	11 - 88	5:15
PHS		P20	03:03	Kickoff	P28	01:12	Punt	3 - 8	1:51
SVB		S42	01:12	Punt	P00	08:00	*TOUCHDOWN	11 - 58	5:12.
PHS	4th	P17	08:00	Kickoff	S46	04:06	Downs	11 - 37	3:54
SVB		S46	04:06	Downs	P37	00:00	End of half	6 - 17	4:06

Play-by-Play Summary (1st quarter) Star Valley Braves vs Powell Panthers (Nov 11, 2016 at Laramie, Wyo.)

1-10 SVB 40	PHS ball on PHS40.	
	STUTZMAN, G. kickoff 53 yards to the SVB7, HANSEN, Kellen return 17 yards to the SVB24	
	(MAGILL, Nate).	
1-10 SVB 24	DAWSON, Josh rush for 76 yards to the PHSO, 1ST DOWN SVB, TOUCHDOWN, clock 11:42.	R1
1-G PHS 03	HUTCHINSON, N. kick attempt good.	
	Star Valley Braves 7, Powell Panthers 0	
	1 play, 76 yards, 0:18	
	HUTCHINSON, N. kickoff 60 yards to the PHSO, touchback.	
	S drive start at 11:42.	
1-10 PHS 20	PHS ball on PHS20.	
1-10 PHS 20	ABRAHAM, T.J. rush for 4 yards to the PHS24 (WALKER, Jason).	
2-6 PHS 24	OLSEN, Mason pass incomplete to MORROW, Jon.	
3-6 PHS 24	OLSEN, Mason pass incomplete to LEWIS, A.J	
4-6 PHS 24	MAGILL, Nate punt 30 yards to the SVB46, downed.	
	3 plays, 4 yards, 0:55	
	/ES drive start at 10:47.	
1-10 SVB 46	DAWSON, Josh rush for 10 yards to the PHS44, 1ST DOWN SVB (ABRAHAM, T.J.).	R2
1-10 PHS 44	DAWSON, Josh rush for 3 yards to the PHS41 (BRIGGS, Eli).	
2-7 PHS 41	MCGINLEY, C. rush for 5 yards to the PHS36 (MAGILL, Nate).	
3-2 PHS 36	PENALTY SVB false start 5 yards to the PHS41.	
3-7 PHS 41	MCGINLEY, C. rush for 6 yards to the PHS35 (BROOKS, Asher; LEWIS, A.J.).	
4-1 PHS 35	3rd and 4.	
3-4 PHS 35	MCGINLEY, C. rush for 3 yards to the PHS32 (BROOKS, Asher).	DO
4-1 PHS 32	MCGINLEY, C. rush for 3 yards to the PHS29, 1ST DOWN SVB (GANN, Paige).	R3
1-10 PHS 29 2-3 PHS 22	DAWSON, Josh rush for 7 yards to the PHS22 (BROOKS, Asher; ABRAHAM, T.J.).	R4
1-10 PHS 18	MCGINLEY, C. rush for 4 yards to the PHS18, 1ST DOWN SVB (ABRAHAM, T.J.). MCGINLEY, C. rush for 5 yards to the PHS13 (GANN, Paige).	K4
2-5 PHS 13	MCGINLEY, C. rush for 3 yards to the PHS10, fumble forced by BRIGGS, Eli, fumble by	
2-5 FIIS IS	MCGINLEY, C. recovered by PHS EASUM, Zach at PHS10.	
	10 plays, 44 yards, 5:27	
POWELL PANTHERS	S drive start at 05:20.	
1-10 PHS 10	ABRAHAM, T.J. rush for loss of 1 yard to the PHS9 (SMITH, Conner; WALKER, Jason).	
2-11 PHS 09	OLSEN, Mason pass complete to HERD, Brekyn for 14 yards to the PHS23, 1ST DOWN PHS	P1
2 11 1113 07	(SCHWAB, Dylan).	
1-10 PHS 23	ABRAHAM, T.J. rush for 2 yards to the PHS25 (SMITH, McCabe; MCGINLEY, C.).	
2-8 PHS 25	OLSEN, Mason rush for 23 yards to the PHS48, 1ST DOWN PHS, out-of-bounds (JACOBSON, H.).	R2
1-10 PHS 48	OLSEN, Mason rush for 4 yards to the SVB48 (MCGINLEY, C.; SMITH, Conner).	
2-6 SVB 48	OLSEN, Mason rush for 15 yards to the SVB33 (SCHWAB, Dylan), PENALTY PHS holding 10 yards	
2 0 012 .0	to the SVB43.	
2-1 SVB 43	2nd and 1.	
2-1 SVB 43	ABRAHAM, T.J. rush for 3 yards to the SVB40, 1ST DOWN PHS (MCGINLEY, C.; SMITH, McCabe).	R3
1-10 SVB 40	ABRAHAM, T.J. rush for 2 yards to the SVB38 (MCGINLEY, C.).	
2-8 SVB 38	OLSEN, Mason pass complete to HEINEN, Carson for 18 yards to the SVB20, 1ST DOWN PHS	P4
	(SMITH, Conner; ERICKSON, Mason).	
1-10 SVB 20	ABRAHAM, T.J. rush for 2 yards to the SVB18, out-of-bounds (MCGINLEY, C.), PENALTY PHS 12	
	men on the field 15 yards to the SVB35, NO PLAY.	
1-25 SVB 35	OLSEN, Mason rush for 1 yard to the SVB34 (CRANNEY, Hunter).	
2-24 SVB 34	PENALTY PHS illegal motion declined.	
2-24 SVB 34	OLSEN, Mason pass complete to ABRAHAM, T.J. for loss of 4 yards to the SVB38 (MCGINLEY,	
	C.).	
	FND OF 4-+ OHADTED C+V-II D 7 DII DII 0	

END OF 1st QUARTER: Star Valley Braves 7, Powell Panthers 0

		Time		1st D	owns	5	Conve	rsions			
Quarter Summary	Score	Poss	R	Р	X	T	3rd	4th	Rushing	Passing	Penalties
Star Valley Braves	7	05:45	4	0	0	4	0-2	1-1	11-125	0-0-0-0	1-5
Powell Panthers	0	06:15	2	2	0	4	0-1	0-0	9-53	3-5-0-28	2-25

Quickie Statistics (1st quarter) Star Valley Braves vs Powell Panthers (Nov 11, 2016 at Laramie, Wyo.)

	SVB	PHS
Score	7	0
FIRST DOWNS	4	4
RUSHES-YARDS (NET)	11-125	9-53
PASSING YDS (NET)	0	28
Passes Att-Comp-Int	0-0-0	5-3-0
TOTAL OFFENSE PLAYS-YARDS	11-125	14-81
Fumble Returns-Yards	0-0	0-0
Punt Returns-Yards	0-0	0-0
Kickoff Returns-Yards	1-17	0-0
Interception Returns-Yards	0-0	0-0
Punts (Number-Avg)	0-0.0	1-30.0
Fumbles-Lost	1-1	0-0
Penalties-Yards	1-5	2-25
Possession Time	05:45	06:15
Third-Down Conversions	0 of 2	0 of 1
Fourth-Down Conversions	1 of 1	0 of 0
F	Powell Panthe	ers

Star Valley Bra	ives	Powell Panthers						
Rushing	No. Gain Loss Net TD Lg Avg	Rushing	No. Gain Loss Net TD	Lg Avg				
DAWSON, Josh	4 96 0 96 1 76 24.0	OLSEN, Mason	4 43 0 43 0	23 10.8				
MCGINLEY, C.	7 29 0 29 0 6 4.1	ABRAHAM, T.J.	5 11 1 10 0	4 2.0				
<u>Passing</u>	C-A-I Yds TD Long Sack	Passing		ng Sack				
		OLSEN, Mason	3-5-0 28 0	18 0				
Receiving	No. Yards TD Long	Receiving	No. Yards TD Long	1				
Receiving	TVO. Taras TB Long	HEINEN, Carson	1 18 0 18	_				
		HERD, Brekyn	1 14 0 14					
		ABRAHAM, Ť.J.	1 -4 0 0)				
Punting	No. Yds Avg Long In20 TB	Punting	9 9	<u>In20 TB</u>				
		MAGILL, Nate	1 30 30.0 30	0 0				
Punt Returns	No. Yards TD Long	Punt Returns	No. Yards TD Long	ı				
		- Gill Hotelino		_				
Kick Returns	No. Yards TD Long	Kick Returns	No. Yards TD Long	<u>L</u>				
HANSEN, Kellen	1 17 0 17							
-		-		T E.				
Tackles	UA-A Total Sacks TFL	Tackles	UA-A Total Sacks	TFL				
MCGINLEY, C.	2-3 5 0.0 1.0 0-3 3 0.0 0.5	ABRAHAM, T.J.	2-1 3 0.0 1-2 3 0.0	0.0 0.0				
SMITH, Conner SCHWAB, Dylan		BROOKS, Asher BRIGGS, Eli		0.0				
WALKER, Jason	2-0 2 0.0 0.0 1-1 2 0.0 0.5	MAGILL, Nate	2-0 2 0.0 2-0 2 0.0	0.0				
WALKER, Jason	1-1 2 0.0 0.5	MAGILL, Nate	2-0 2 0.0	0.0				
Qtr Time	Scoring Play			V-H				
1st 11:42	SVB - DAWSON, Josh 76 yd run (HUTCH	HINSON, N. kick), 1-	76 0:18	7 - 0				

Play-by-Play Summary (2nd quarter) Star Valley Braves vs Powell Panthers (Nov 11, 2016 at Laramie, Wyo.)

		SVB 38	Start of 2nd quarter, clock 12:00.	
		SVB 38 SVB 14	OLSEN, Mason pass complete to GANN, Kanyon for 24 yards to the SVB14 (ERICKSON, Alias). Timeout Powell Panthers, clock 11:23.	
		SVB 14	OLSEN, Mason pass complete to HEINEN, Carson for 5 yards to the SVB9, 1ST DOWN PHS	P5
		0.0	(SCHWAB, Dylan).	. 0
1		SVB 09	ABRAHAM, T.J. rush for 4 yards to the SVB5 (FLETCHER, Max).	
2	2-G	SVB 05	ABRAHAM, T.J. rush for loss of 3 yards to the SVB8, fumble by ABRAHAM, T.J. recovered by	
_		SVB 16	PHS ABRAHAM, T.J. at SVB5, PENALTY PHS IB 11 yards to the SVB16, NO PLAY.	Х6
2	2-G	300 10	OLSEN, Mason pass complete to ABRAHAM, T.J. for 15 yards to the SVB1, out-of-bounds (DAWSON, Josh), PENALTY SVB holding 0 yards to the SVB1, 1ST DOWN PHS.	۸٥
1	I-G	SVB 01	1st and 1.	
		SVB 01	OLSEN, Mason rush for 1 yard to the SVB0, TOUCHDOWN, clock 09:36.	
1	I-G	SVB 03	STUTZMAN, G. kick attempt good.	
			Powell Panthers 7, Star Valley Braves 7	
			<i>16 plays, 90 yards, 7:44</i> STUTZMAN, G. kickoff 53 yards to the SVB39,	
			out-of-bounds (BRIGGS, Eli), PENALTY SVB holding 10 yards to the SVB29, 1st and 10, SVB	
			ball on SVB29.	
STAR V	'ALLE	Y BRAV	'ES drive start at 09:36.	
1-10			MCGINLEY, C. rush for 4 yards to the SVB33 (ABRAHAM, T.J.; BROOKS, Asher).	55
2-6 1-10			MCGINLEY, C. rush for 7 yards to the SVB40, 1ST DOWN SVB, out-of-bounds (HERD, Brekyn). MCGINLEY, C. rush for 6 yards to the SVB46 (ABRAHAM, T.J.).	R5
2-4	SVB		MCGINLEY, C. rush for 3 yards to the SVB49 (ABRAHAM, T.J.).	
3-1	SVB		ERICKSON, P. rush for 3 yards to the PHS48, 1ST DOWN SVB (BRIGGS, Eli).	R6
1-10	PHS	48	MCGINLEY, C. rush for 5 yards to the PHS43 (SWENSON, S.).	
2-5	PHS		DAWSON, Josh rush for 2 yards to the PHS41 (BRIGGS, Eli).	
3-3	PHS		JACOBSON, H. rush for loss of 1 yard to the PHS42, out-of-bounds (SWENSON, S.).	
4-4	PHS	42	HUTCHINSON, N. punt 42 yards to the PHSO, touchback. 8 plays, 29 yards, 4:02	
POWFI	ΙPΑ	NTHERS	S drive start at 05:34.	
		PHS 20	ABRAHAM, T.J. rush for 2 yards to the PHS22 (WALKER, Jason; MCGINLEY, C.).	
2	2-8	PHS 22	Timeout Powell Panthers, clock 04:59.	
2	2-8	PHS 22	GANN, Paige pass complete to OLSEN, Mason for 26 yards to the PHS48, 1ST DOWN PHS	P7
-	1 10	DLIC 40	(ERICKSON, Mason).	
		PHS 48 PHS 48	ABRAHAM, T.J. rush for no gain to the PHS48 (FLETCHER, Max). OLSEN, Mason pass incomplete to HERD, Brekyn (SMITH, Conner).	
		PHS 48	OLSEN, Mason rush for 13 yards to the SVB39, 1ST DOWN PHS, out-of-bounds (ERICKSON,	R8
			Alias).	
1	1-10	SVB 39	OLSEN, Mason pass complete to EASUM, Zach for 16 yards to the SVB23, 1ST DOWN PHS,	P9
_		0.45.00	out-of-bounds (SCHWAB, Dylan).	
		SVB 23	OLSEN, Mason rush for 5 yards to the SVB18 (SMITH, Conner; MCGINLEY, C.).	
		SVB 18 SVB 18	OLSEN, Mason pass incomplete to HERD, Brekyn. OLSEN, Mason pass incomplete to GROVES, Kaelan (ERICKSON, Alias).	
		SVB 18	STUTZMAN, G. field goal attempt from 35 GOOD, clock 02:36.	
			Powell Panthers 10, Star Valley Braves 7	
			10 plays, 62 yards, 2:58	
			STUTZMAN, G. kickoff 52 yards to the SVB8, SCHWAB, Dylan return 36 yards to the SVB44,	
STAR V	′ΔΙΙΕ	Y BRAV	out-of-bounds (STUTZMAN, G.). 'ES drive start at 02:36.	
1-10			ERICKSON, P. pass complete to SCHWAB, Dylan for 12 yards to the PHS44 (BROOKS, Asher),	
			PENALTY SVB IB 11 yards to the SVB33, NO PLAY.	
1-21	SVB	33	ERICKSON, P. pass complete to MCGINLEY, C. for 49 yards to the PHS18, 1ST DOWN SVB	P7
	51.10		(BROOKS, Asher).	
1-10			Timeout Powell Panthers, clock 01:51. PAWSON Joseph riveh for 7 yeards to the PUS11 (SWENSON S.)	
1-10 2-3	PHS		DAWSON, Josh rush for 7 yards to the PHS11 (SWENSON, S.). DAWSON, Josh rush for no gain to the PHS11 (GALLAGHER, Max).	
3-3	PHS		DAWSON, Josh rush for 6 yards to the PHS5, 1ST DOWN SVB (BROOKS, Asher).	R8
1-G	PHS		Timeout Star Valley Braves, clock 00:34.	
1-G	PHS	05	MCGINLEY, C. rush for 3 yards to the PHS2 (LEWIS, A.J.; ABRAHAM, T.J.).	
2-G	PHS		MCGINLEY, C. rush for 1 yard to the PHS1 (ABRAHAM, T.J.).	
3-G	PHS		Timeout Star Valley Braves, clock 00:04.	
3-G	PHS		MCGINLEY, C. rush for 1 yard to the PHS0, TOUCHDOWN, clock 00:00.	
1-G	PHS	US	HUTCHINSON, N. kick attempt good. Star Valley Braves 14, Powell Panthers 10	
			End of half, clock 00:00.	

End of half, clock 00:00.

7 plays, 56 yards, 2:36 END OF 2nd QUARTER: Star Valley Braves 14, Powell Panthers 10

Play-by-Play Summary (2nd quarter) Star Valley Braves vs Powell Panthers (Nov 11, 2016 at Laramie, Wyo.)

		Time		1st D	owns	6	Conver	sions			
Quarter Summary	Score	Poss	R	Р	Χ	Т	3rd	4th	Rushing	Passing	Penalties
Star Valley Braves	7	06:38	3	1	0	4	3-4	0-0	14-47	1-1-0-49	3-21
Powell Panthers	10	05:22	1	3	1	5	1-3	1-1	6-25	5-8-0-86	1-11

Quickie Statistics (Halftime) Star Valley Braves vs Powell Panthers (Nov 11, 2016 at Laramie, Wyo.)

Score

00:00

FIRST DOWNS

RUSHES-YARDS (NET)

PASSING YDS (NET)

Passes Att-Comp-Int

PHS

15-78

13-8-0

114

10

9

14 - 10

SVB

25-172

1-1-0

14

49

8

	TOTAL OFFENSE PLAYS-YAR	DS 26-221	28-192	
	Fumble Returns-Yards	0-0		
	Punt Returns-Yards	0-0	0-0	
	Kickoff Returns-Yards	3-85	0-0	
	Interception Returns-Yards	0-0	0-0	
	Punts (Number-Avg)	1-42.0		
	Fumbles-Lost	1-1	0-0	
	Penalties-Yards	4-26		
	Possession Time	12:23	3-36 11:37	
	Third-Down Conversions	3 of 6	1 of 4	
	Fourth-Down Conversions	1 of 1	1 of 1	
Star Valley Bra	nvos	Powell Panther		
•				
Rushing	No. Gain Loss Net TD Lg Avg	Rushing	No. Gain Loss Ne	
DAWSON, Josh	8 111 0 111 1 76 13.9	OLSEN, Mason	7 62 0 62	
MCGINLEY, C.	15 59 0 59 1 7 3.9	ABRAHAM, T.J.	8 17 1 16	6 0 4 2.0
ERICKSON, P.	1 3 0 3 0 3 3.0			
JACOBSON, H.	1 0 1 -1 0 0 -1.0			
Dossina	CAL Vdc TD Lang Sook	Dessina		'D Long Cook
<u>Passing</u> ERICKSON, P.	C-A-I Yds TD Long Sack 1-1-0 49 0 49 0	<u>Passing</u> OLSEN, Mason	C-A-I Yds T 7-12-0 88	D Long Sack 0 24 0
ERICKSON, F.	1-1-0 49 0 49 0	GANN, Paige	1-1-0 26	0 26 0
		GAININ, Faige	1-1-0 20	0 20 0
Receiving	No. Yards TD Long	Receiving	No. Yards TD	Long
MCGINLEY, C.	1 49 0 49	HEINEN, Carson	2 23 0	18
	, .,	ABRAHAM, T.J.	2 11 0	15
		OLSEN, Mason	1 26 0	26
		GANN, Kanyon	1 24 0	24
Punting	No. Vds. Ava Long In20. TP	Punting	No Vds Ava I	ong In2O TP
HUTCHINSON, N.	No. Yds Avg Long In20 TB 1 42 42.0 42 0 1	MAGILL, Nate	No. Yds Avg L 1 30 30.0	ong In20 IB 30 0 0
Punt Returns	No. Yards TD Long	Punt Returns	No. Yards TD	Long
Kick Returns	No. Yards TD Long	Kick Returns	No. Yards TD	Long
SCHWAB, Dylan	2 68 0 36	- THORT TROUBLE		<u></u>
HANSEN, Kellen	1 17 0 17			
•				
Tackles	UA-A Total Sacks TFL	Tackles	UA-A Total Sac	ks TFL
MCGINLEY, C.	2-5 7 0.0 1.0	ABRAHAM, T.J.	5-3 8 (0.0
SCHWAB, Dylan	4-0 4 0.0 0.0	BROOKS, Asher	3-3 6 0	0.0
SMITH, Conner	0-4 4 0.0 0.5	BRIGGS, Eli	5-0 5 (0.0
WALKER, Jason	1-2 3 0.0 0.5	SWENSON, S.	3-0 3 0	0.0 1.0
Qtr Time	Scoring Play			V-H
<u> </u>	Scoring Play SVB - DAWSON, Josh 76 yd run (HUTCH	HINSON N kick) 1	.76 ∩·18	7 - O
2nd 09:36	PHS - OLSEN, Mason 1 yd run (STUTZM			7 - 0
02:36	PHS - STUTZMAN, G. 35 yd field goal, 1		7.11	7 - 10
02.50		NCON N Kak 7 F	0.27	14 10

SVB - MCGINLEY, C. 1 yd run (HUTCHINSON, N. kick), 7-56 2:36

Play-by-Play Summary (3rd quarter) Star Valley Braves vs Powell Panthers (Nov 11, 2016 at Laramie, Wyo.)

Start of 3rd quarter, clock 12:00, SVB ball on SVB40. HUTCHINSON, N. kickoff 60 yards to the PHS0, touchback.

	HUTCHINSON, N. kickoff 60 yards to the PHSO, touchback.	
POWELL PANTHERS	S drive start at 12:00.	
1-10 PHS 20	ABRAHAM, T.J. rush for 14 yards to the PHS34, 1ST DOWN PHS (DAWSON, Josh; MCGINLEY, C.).	R10
1-10 PHS 34	ABRAHAM, T.J. rush for 3 yards to the PHS37 (WALKER, Jason).	
2-7 PHS 37	ABRAHAM, T.J. rush for loss of 1 yard to the PHS36 (DAWSON, Josh; MCGINLEY, C.).	
3-8 PHS 36		
3-8 PHS 36	OLSEN, Mason pass complete to ABRAHAM, T.J. for 12 yards to the PHS48 (DAWSON, Josh),	
	PENALTY PHS holding 13 yards to the PHS35.	
3-9 PHS 35	2nd and 12.	
2-12 PHS 35	PENALTY SVB personal foul 15 yards to the 50 yardline, 1ST DOWN PHS.	X11
1-10 PHS 50	· · · · · · · · · · · · · · · · · · ·	, , , ,
2-10 PHS 50		
3-10 PHS 50		
4-10 PHS 50		
4-10 1113 30	7 plays, 30 yards, 3:42	
STAR VALLEY RRAV	/ES drive start at 08:18.	
1-10 SVB 12	DAWSON, Josh rush for 9 yards to the SVB21 (BROOKS, Asher).	
2-1 SVB 21	HANSEN, Kellen rush for no gain to the SVB21 (MAGILL, Nate).	
3-1 SVB 21	Timeout Star Valley Braves, clock 06:57.	
3-1 SVB 21	MCGINLEY, C. rush for 3 yards to the SVB24, 1ST DOWN SVB (BROOKS, Asher).	R9
1-10 SVB 24		R10
	JACOBSON, H. rush for 10 yards to the SVB34, 1ST DOWN SVB (BRIGGS, Eli).	RIU
1-10 SVB 34	DAWSON, Josh rush for 8 yards to the SVB42 (OLSEN, Mason).	
2-2 SVB 42	ERICKSON, P. rush for 1 yard to the SVB43 (ABRAHAM, T.J.).	D11
3-1 SVB 43	MCGINLEY, C. rush for 3 yards to the SVB46, 1ST DOWN SVB (LEWIS, A.J.).	R11
1-10 SVB 46	DAWSON, Josh rush for 4 yards to the 50 yardline (BRIGGS, Eli; LEWIS, A.J.).	
2-6 SVB 50	JACOBSON, H. rush for 5 yards to the PHS45 (HERD, Brekyn).	D40
3-1 PHS 45	MCGINLEY, C. rush for 2 yards to the PHS43, 1ST DOWN SVB (BRIGGS, Eli; HERD, Brekyn).	R12
1-10 PHS 43	HANSEN, Kellen rush for 43 yards to the PHSO, 1ST DOWN SVB, TOUCHDOWN, clock 03:03.	R13
1-G PHS 03	HUTCHINSON, N. kick attempt good.	
	Star Valley Braves 21, Powell Panthers 10	
1-G SVB 40	PENALTY PHS personal foul 5 yards to the SVB45.	
	11 plays, 88 yards, 5:15	
	HUTCHINSON, N. kickoff 55 yards to the PHSO, touchback.	
	S drive start at 03:03.	
1-10 PHS 20	PHS ball on PHS20.	
1-10 PHS 20		
2-10 PHS 20	·	
2-10 PHS 20		
3-4 PHS 26		
4-2 PHS 28	MAGILL, Nate punt 30 yards to the SVB42, downed.	
	3 plays, 8 yards, 1:51	
STAR VALLEY BRAV	/ES drive start at 01:12.	
1-10 SVB 42	HANSEN, Kellen rush for 6 yards to the SVB48 (ABRAHAM, T.J.).	
2-4 SVB 48	HANSEN, Kellen rush for no gain to the SVB48 (LEWIS, A.J.).	
	END OF 3rd QUARTER: Star Valley Braves 21, Powell Panthers 10	

		Time		1st D	owns	5	Convers	ions			
Quarter Summary	Score	Poss	R	Р	Χ	Т	3rd	4th	Rushing	Passing	Penalties
Star Valley Braves	7	06:27	5	0	0	5	3-3	0-0	13-94	0-0-0-0	1-15
Powell Panthers	0	05:33	1	0	1	2	0-2	0-0	5-18	2-5-0-18	2-18

Quickie Statistics (3rd quarter) Star Valley Braves vs Powell Panthers (Nov 11, 2016 at Laramie, Wyo.)

Score

FIRST DOWNS

RUSHES-YARDS (NET)

TOTAL OFFENSE PLAYS-YARDS

PASSING YDS (NET)

Passes Att-Comp-Int

Fumble Returns-Yards

Kickoff Returns-Yards

Punt Returns-Yards

SVB

21

13

49

0-0

0-0

3-85

38-266

1-1-0

39-315

PHS

10

11

20-96

18-10-0 38-228

132

0-0

0-0

0-0

Interception Return		0-0	0-0	
Punts (Number-Avg)	1-42.0	3-32.7	
Fumbles-Lost		1-1	0-0	
Penalties-Yards		5-41	5-54	
Possession Time	18:50	17:10		
Third-Down Conver		6 of 9	1 of 6	
Fourth-Down Conve	ersions	1 of 1	1 of 1	
Star Valley Braves		Powell Panther	S	
Rushing No. Gain Loss Net TD	Lg Avg	Rushing	No. Gain Loss Net	
DAWSON, Josh 11 132 0 132 1	76 12.0	OLSEN, Mason	7 62 0 62	
MCGINLEY, C. 18 67 0 67 1	7 3.7	ABRAHAM, T.J.	13 36 2 34	0 14 2.6
HANSEN, Kellen 4 49 0 49 1	43 12.2			
JACOBSON, H. 3 15 1 14 0	10 4.7			
Passing C-A-I Yds TD Lor	ng Sack	Passing		D Long Sack
ERICKSON, P. 1-1-0 49 0	49 0	OLSEN, Mason		0 24 0
		GANN, Paige	1-1-0 26	0 26 0
Receiving No. Yards TD Long		Receiving	No. Yards TD	Long
MCGINLEY, C. 1 49 0 49		ABRAHAM, T.J.	4 29 0	15
		HEINEN, Carson	2 23 0	18
		OLSEN, Mason	1 26 0	26
		GANN, Kanyon	1 24 0	24
Punting No. Yds Avg Long I	n20 TB	Punting	No. Yds Avg Lo	ong In20 TB
HUTCHINSON, N. 1 42 42.0 42	0 1	MAGILL, Nate	3 98 32.7	38 1 0
Punt Returns No. Yards TD Long		Punt Returns	No. Yards TD	Long
Kick Returns No. Yards TD Long		Kick Returns	No. Yards TD	<u>Long</u>
SCHWAB, Dylan 2 68 0 36 HANSEN, Kellen 1 17 0 17				
HANSEN, Kellen 1 17 0 17				
Tackles UA-A Total Sacks	TFL_	Tackles	UA-A Total Sack	ks TFL
MCGINLEY, C. 2-7 9 0.0	1.5	ABRAHAM, T.J.		.0 0.0
SCHWAB, Dylan 5-0 5 0.0	0.0	DDICCC EI:		0 0 0
-		BRIGGS, Eli		.0 0.0
WALKER, Jason 3-2 5 0.0	0.5	BROOKS, Asher	5-3 8 0	.0 0.0
WALKER, Jason 3-2 5 0.0 DAWSON, Josh 3-2 5 0.0			5-3 8 0	
DAWSON, Josh 3-2 5 0.0 Otr Time Scoring Play	0.5 0.5	BROOKS, Asher LEWIS, A.J.	5-3 8 0 2-3 5 0	.0 0.0 .0 0.0 V-H
DAWSON, Josh 3-2 5 0.0 Otr Time Scoring Play 1st 11:42 SVB - DAWSON, Josh 76 yd	0.5 0.5 run (HUTCH	BROOKS, Asher LEWIS, A.J. HINSON, N. kick), 1-	5-3 8 0 2-3 5 0	0.0 0.0 0.0 0.0 V-H 7 - 0
DAWSON, Josh 3-2 5 0.0 Otr Time Scoring Play 1st 11:42 SVB - DAWSON, Josh 76 yd 2nd 09:36 PHS - OLSEN, Mason 1 yd r	0.5 0.5 run (HUTCH un (STUTZM	BROOKS, Asher LEWIS, A.J. HINSON, N. kick), 1- IAN, G. kick), 16-90	5-3 8 0 2-3 5 0	0.0 0.0 0.0 0.0 0.0 0.0 0.0 7 - 0 7 - 7
DAWSON, Josh 3-2 5 0.0 Otr Time Scoring Play 1st 11:42 SVB - DAWSON, Josh 76 yd 2nd 09:36 PHS - OLSEN, Mason 1 yd r 02:36 PHS - STUTZMAN, G. 35 yd	0.5 0.5 run (HUTCH un (STUTZM field goal, 1	BROOKS, Asher LEWIS, A.J. HINSON, N. kick), 1- IAN, G. kick), 16-90 0-62 2:58	5-3 8 0 2-3 5 0 76 0:18 7:44	0.0 0.0 0.0 0.0 0.0 0.0 0.0 0.0 7 - 0 7 - 7 7 - 10
DAWSON, Josh 3-2 5 0.0 Otr Time Scoring Play 1st 11:42 SVB - DAWSON, Josh 76 yd 2nd 09:36 PHS - OLSEN, Mason 1 yd r	0.5 0.5 run (HUTCH un (STUTZM field goal, 1 in (HUTCHIN	BROOKS, Asher LEWIS, A.J. HINSON, N. kick), 1- IAN, G. kick), 16-90 0-62 2:58 ISON, N. kick), 7-56	5-3 8 0 2-3 5 0 76 0:18 7:44	0.0 0.0 0.0 0.0 0.0 0.0 0.0 7 - 0 7 - 7

Play-by-Play Summary (4th quarter) Star Valley Braves vs Powell Panthers (Nov 11, 2016 at Laramie, Wyo.)

3-4	SVB 48	Start of 4th quarter, clock 12:00.	
3-4	SVB 48	PENALTY SVB false start 5 yards to the SVB43.	
3-9	SVB 43	Timeout Star Valley Braves, clock 12:00.	
3-9	SVB 43	ERICKSON, P. pass complete to SMITH, Conner for 29 yards to the PHS28, 1ST DOWN SVB (SWENSON, S.).	P14
1-10	PHS 28	HANSEN, Kellen rush for loss of 6 yards to the PHS34 (SWENSON, S.), PENALTY SVB personal	
1-24	PHS 42	foul 14 yards to the PHS42, NO PLAY. ERICKSON, P. pass complete to SMITH, Conner for 9 yards to the PHS33 (OLSEN, Mason),	X15
1 10	PHS 18	PENALTY PHS personal foul 15 yards to the PHS18, 1ST DOWN SVB. 1st and 10.	
	PHS 18	HANSEN, Kellen rush for 8 yards to the PHS10 (GANN, Paige).	
	PHS 10	JACOBSON, H. rush for loss of 1 yard to the PHS11, out-of-bounds (BROOKS, Asher).	
3-3	PHS 11	MCGINLEY, C. rush for 6 yards to the PHS5, 1ST DOWN SVB (ABRAHAM, T.J.).	R16
	PHS 05	MCGINLEY, C. rush for 3 yards to the PHS2 (BRIGGS, Eli), PENALTY SVB personal foul 15	1110
1 (PHS 17	yards to the PHS17.	
	PHS 17	2nd and 17. Timeout Star Valley Braves, clock 09:23.	
	PHS 17	HANSEN, Kellen rush for 2 yards to the PHS15 (ABRAHAM, T.J.).	
	PHS 15	HANSEN, Kellen rush for 14 yards to the PHS1 (BRIGGS, Eli).	
	PHS 01	MCGINLEY, C. rush for 1 yard to the PHSO, TOUCHDOWN, clock 08:00.	
	PHS 03	HUTCHINSON, N. kick attempt good.	
		Star Valley Braves 28, Powell Panthers 10	
		11 plays, 58 yards, 5:12	
		HUTCHINSON, N. kickoff 58 yards to the PHS2, ABRAHAM, T.J. return 15 yards to the PHS17	
		(WOODWARD, H.).	
POWEL	L PANTHERS	S drive start at 08:00.	
	1-10 PHS 17	OLSEN, Mason pass incomplete to GANN, Kanyon.	
	2-10 PHS 17	OLSEN, Mason sacked for loss of 7 yards to the PHS10 (SMITH, McCabe).	
	3-17 PHS 10	OLSEN, Mason pass complete to ABRAHAM, T.J. for 15 yards to the PHS25 (HANSEN, Kellen).	
	4-2 PHS 25	ABRAHAM, T.J. rush for 10 yards to the PHS35, 1ST DOWN PHS (SMITH, Conner).	R12
	1-10 PHS 35	OLSEN, Mason rush for 9 yards to the PHS44, out-of-bounds.	
	2-1 PHS 44	OLSEN, Mason pass incomplete to GANN, Paige (ERICKSON, Alias).	
	3-1 PHS 44	ABRAHAM, T.J. rush for 4 yards to the PHS48, 1ST DOWN PHS (FLETCHER, Max).	R13
	1-10 PHS 48	OLSEN, Mason pass complete to EASUM, Zach for 9 yards to the SVB43 (SMITH, Conner).	
	2-1 SVB 43	OLSEN, Mason sacked for loss of 3 yards to the SVB46 (SMITH, McCabe).	
	3-4 SVB 46	OLSEN, Mason pass incomplete to ABRAHAM, T.J. (JACOBSON, H.).	
2	4-4 SVB 46	OLSEN, Mason pass incomplete to HERD, Brekyn.	
STAD V	/ALLEV DDAN	11 plays, 37 yards, 3:54	
	SVB 46	/ES drive start at 04:06. BROWN, David rush for 1 yard to the SVB47 (MAGILL, Nate; ABRAHAM, T.J.).	
	SVB 47	HANSEN, Kellen rush for 8 yards to the PHS45 (BROOKS, Asher).	
	PHS 45	ERICKSON, P. rush for 3 yards to the PHS42, 1ST DOWN SVB (BRIGGS, Eli).	R17
	PHS 42	HANSEN, Kellen rush for 5 yards to the PHS37 (SWENSON, S.).	13.17
	PHS 37	HANSEN, Kellen rush for 6 yards to the PHS31, 1ST DOWN SVB (BRIGGS, Eli).	R18
	PHS 31	PENALTY SVB DH 5 yards to the PHS36.	1110
	PHS 36	TEAM rush for loss of 1 yard to the PHS37.	
. 13		End of game, clock 00:00.	
		(plane 17 words 10)	

6 plays, 17 yards, 4:06 FINAL SCORE: Star Valley Braves 28, Powell Panthers 10

		Time		1st D	owns	5	Convers	sions			
Quarter Summary	Score	Poss	R	Р	Χ	Т	3rd	4th	Rushing	Passing	Penalties
Star Valley Braves	7	08:06	3	1	1	5	3-4	1-1	13-55	2-2-0-38	4-39
Powell Panthers	0	03:54	2	0	0	2	1-3	1-2	5-13	2-6-0-24	1-15

Quickie Statistics (4th quarter) Star Valley Braves vs Powell Panthers (Nov 11, 2016 at Laramie, Wyo.)

Score

FIRST DOWNS

RUSHES-YARDS (NET)

SVB

28

18

51-321

PHS

10

13

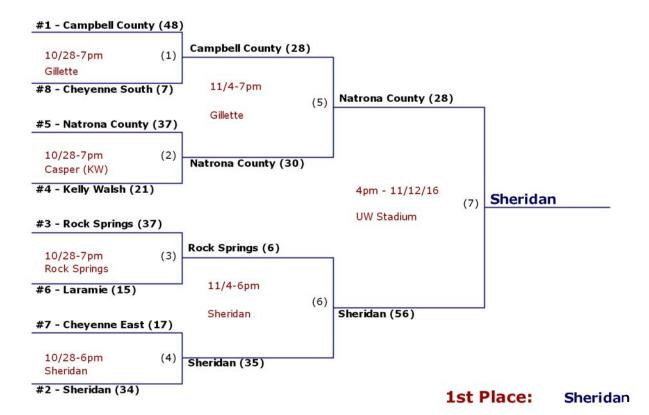
25-109

	RUSHES-TARDS (NET)	31-321	23-109	
	PASSING YDS (NET)	87	156	
	Passes Att-Comp-Int	3-3-0	24-12-0	
	TOTAL OFFENSE PLAYS-YAR	DS 54-408	49-265	
	Fumble Returns-Yards	0-0	0-0	
	Punt Returns-Yards	0-0	0-0	
	Kickoff Returns-Yards	3-85	1-15	
	Interception Returns-Yards	0-0	0-0	
	Punts (Number-Avg)	1-42.0	3-32.7	
	Fumbles-Lost	1-1	0-0	
	Penalties-Yards	9-80	6-69	
	Possession Time	26:56	21:04	
	Third-Down Conversions	9 of 13	2 of 9	
	Fourth-Down Conversions	2 of 2	2 of 3	
Star Valley Bra	aves	Powell Panther	-S	
Rushing		Rushing	No. Gain Loss Net	TD La Ava
DAWSON, Josh	No. Gain Loss Net TD Lg Avg 11 132 0 132 1 76 12.0	OLSEN, Mason	10 71 10 61	TD Lg Avg 1 23 6.1
HANSEN, Kellen	10 92 0 92 1 43 9.2	ABRAHAM, T.J.	15 50 2 48	0 14 3.2
MCGINLEY, C.	21 77 0 77 2 7 3.7	7 (D) () (1) (W), 1.5.	10 00 2 10	0 11 0.2
JACOBSON, H.	4 15 2 13 0 10 3.2			
Passing	C-A-I Yds TD Long Sack	Passing		Long Sack
ERICKSON, P.	3-3-0 87 0 49 0	OLSEN, Mason	11-23-0 130 0	
		GANN, Paige	1-1-0 26 0	26 0
Receiving	No. Yards TD Long	Receiving	No. Yards TD L	_ong
SMITH, Conner	2 38 0 29	ABRAHAM, T.J.	5 44 0	15
MCGINLEY, C.	1 49 0 49	EASUM, Zach	2 25 0	16
WOOTNELT, O.	1 47 0 47	HEINEN, Carson	2 23 0	18
		OLSEN, Mason	1 26 0	26
		,		
Punting	No. Yds Avg Long In20 TB 1 42 42.0 42 0 1	Punting	No. Yds Avg Loi	
HUTCHINSON, N.	1 42 42.0 42 0 1	MAGILL, Nate	3 98 32.7	38 1 0
Punt Returns	No. Yards TD Long	Punt Returns	No. Yards TD L	.ong
Kick Returns	No. Yards TD Long	Kick Returns		.ong
SCHWAB, Dylan	2 68 0 36	ABRAHAM, T.J.	1 15 0	15
HANSEN, Kellen	1 17 0 17			
Tackles	UA-A Total Sacks TFL	Tackles	UA-A Total Sack	s TFL
MCGINLEY, C.	2-7 9 0.0 1.5	ABRAHAM, T.J.	9-4 13 0.0	
SMITH, Conner	2-4 6 0.0 0.5	BRIGGS, Eli	10-2 12 0.0	0.0
SCHWAB, Dylan	5-0 5 0.0 0.0	BROOKS, Asher	7-3 10 0.0	
WALKER, Jason	3-2 5 0.0 0.5	SWENSON, S.	5-0 5 0.0	O 1.0
Otr. Timo	Scoring Play			V-H
<u> </u>	SVB - DAWSON, Josh 76 yd run (HUTC)	HINSON N kick) 1-	·76 0:18	7 - 0
2nd 09:36	PHS - OLSEN, Mason 1 yd run (STUTZM			7 - 7
02:36	PHS - STUTZMAN, G. 35 yd field goal, 1			7 - 10
00:00	SVB - MCGINLEY, C. 1 yd run (HUTCHIN		2:36	14 - 10
3rd 03:03	SVB - HANSEN, Kellen 43 yd run (HUTC	CHINSON, N. kick), 1	1-88 5:15	21 - 10
4th 08:00	SVB - MCGINLEY, C. 1 yd run (HUTCHIN	NSON, N. kick), 11-5	58 5:12	28 - 10



2016 State 4A Football Championship Bracket





2nd Place: Natrona County

Scoring Summary (Final) The Automated ScoreBook Natrona Mustangs vs Sheridan Broncs (Nov 12, 2016 at Laramie, Wyo.)

Natrona Mustangs vs. Sheridan Broncs

Date: Nov 12, 2016 • Site: Laramie, Wyo. • Stadium: War Memorial Stadium

Attendance:

Score by Quarters	1	2	3	4	Total
Natrona Mustangs	0	7	14	7	28
Sheridan Broncs	7	14	7	28	56

Qtr Time	Scoring Play	V-H
1st 01:00	SHS - CHRISTENSEN, P. 20 yd pass from BOEDECKER, Drew (SMART, Sam kick), 8-80 2:53	0 - 7
2nd 08:13	3 NCHS - BRENTON, Brett 2 yd run (SHEPPERSON, R. kick), 13-77 4:47	7 - 7
05:58	B SHS - BOEDECKER, Drew 14 yd run (SMART, Sam kick), 5-36 2:06	7 - 14
01:07	SHS - CUSTIS, Kyle 20 yd run (SMART, Sam kick), 3-68 0:58	7 - 21
3rd 08:08	3 SHS - CHRISTENSEN, P. 1 yd run (SMART, Sam kick), 8-29 3:52	7 - 28
04:59	NCHS - GALLEGOS, M. 47 yd pass from ACRES, Ben (SHEPPERSON, R. kick), 10-80 3:09	14 - 28
01:24	NCHS - ACRES, Ben 25 yd pass from HARSHMAN, Jesse (SHEPPERSON, R. kick), 6-64 2:20	21 - 28
4th 11:36	SHS - CUSTIS, Kyle 16 yd run (SMART, Sam kick), 6-80 1:48	21 - 35
06: 3	S SHS - BOEDECKER, Drew 8 yd run (SMART, Sam kick), 7-57 3:37	21 - 42
06:07	SHS - CUSTIS, Kyle 7 yd run (SMART, Sam kick), 1-7 0:10	21 - 49
02:45	NCHS - BRENTON, Brett 2 yd run (SHEPPERSON, R. kick), 13-77 3:14	28 - 49
01:16	SHS - CUSTIS, Kyle 37 yd run (SMART, Sam kick), 3-53 1:28	28 - 56

Kickoff time: 4 p.m. • End of Game: 6:28 p.m • Total elapsed time: 2:28 Officials: Referee: Terry Pyer; Umpire: Joe White; Linesman: Tracy Norris;

Line judge: Nick Bower; Back judge: Dave Frahm;

Temperature: • Wind: • Weather:

Team Statistics (Final) The Automated ScoreBook

Natrona Mustangs vs Sheridan Broncs (Nov 12, 2016 at Laramie, Wyo.)

	NCHS	SHS
FIRST DOWNS	25	23
Rushing	14	12
Passing	9	11
Penalty	2	0
NET YARDS RUSHING	153	276
Rushing Attempts	45	40
Average Per Rush	3.4	6.9
Rushing Touchdowns	2	7
Yards Gained Rushing	188	277
Yards Lost Rushing	35	1
NET YARDS PASSING	184	215
Completions-Attempts-Int	16-26-1	13-15-0
Average Per Attempt	7.1	14.3
Average Per Completion	11.5	16.5
Passing Touchdowns	2	1
TOTAL OFFENSE YARDS	337	491
Total offense plays	71	55
Average Gain Per Play	4.7	8.9
Fumbles: Number-Lost	1-0	1-1
Penalties: Number-Yards	1-0	3-25
PUNTS-YARDS	3-134	0-0
Average Yards Per Punt	44.7	0.0
Net Yards Per Punt	34.0	0.0
Inside 20	0	0.0
50+ Yards	1	0
Touchbacks	1	0
Fair catch	0	0
KICKOFFS-YARDS	5-237	8-450
Average Yards Per Kickoff Net Yards Per Kickoff	47.4	56.2
	24.6	38.4
Touchbacks	2	1
Punt returns: Number-Yards-TD	0-0-0	2-12-0
Average Per Return	0.0	6.0
Kickoff returns: Number-Yds-TD	7-118-0	3-64-0
Average Per Return	16.9	21.3
Interceptions: Number-Yds-TD	0-0-0	1-28-0
Fumble Returns: Number-Yds-TD	0-0-0	0-0-0
Miscellaneous Yards	0	0
Possession Time	25:23	22:37
1st Quarter	4:56	7:04
2nd Quarter	8:38	3:22
3rd Quarter	5:29	6:31
4th Quarter	6:20	5:40
Third-Down Conversions	7 of 13	4 of 6
Fourth-Down Conversions	2 of 3	1 of 2
Red-Zone Scores-Chances	2-2	7-7
Touchdowns	2-2	7-7
Field goals	0-2	0-7
Sacks By: Number-Yards	0-0	4-28
PAT Kicks	4-4	8-8
Field Goals	0-1	0-0
Points off turnovers	7	7

Individual Statistics (Final) The Automated ScoreBook

Natrona Mustangs vs Sheridan Broncs (Nov 12, 2016 at Laramie, Wyo.)

Natrona Mustangs

Sheridan Broncs

Rushing No. Gain Loss Net TD Lg Avg BRENTON, Brett 30 127 1 126 2 11 4.2 LANCE, William 1 20 0 20 0 20 20 SHEPPERSON, R. 2 18 0 18 0 12 9.0 HARSHMAN, Jesse 12 23 34 -11 0 7 -0.9 Totals 45 188 35 153 2 20 3.4	Rushing No. Gain Loss Net TD Lg Avg CUSTIS, Kyle 25 159 0 159 4 37 6.4 BOEDECKER, Drew 4 41 0 41 2 14 10.2 STEEL, Coy 3 37 0 37 0 23 12.3 CHRISTENSEN, P. 5 20 0 20 1 7 4.0 WOODWARD, Aaron 2 20 0 20 0 15 10.0 TEAM 1 0 1 -1 0 0 -1.0 Totals 40 277 1 276 7 37 6.9
Passing C-A-I Yds TD Long Sack HARSHMAN, Jesse 15-25-1 137 1 25 4 ACRES, Ben 1-1-0 47 1 47 0 Totals 16-26-1 184 2 47 4	Passing C-A-I Yds TD Long Sack BOEDECKER, Drew 13-14-0 215 1 45 0 WOODWARD, Aaron 0-1-0 0 0 0 0 Totals 13-15-0 215 1 45 0
Receiving No. Yards TD Long GALLEGOS, M. 5 70 1 47 ACRES, Ben 5 68 1 25 BRENTON, Brett 2 14 0 9 ROBITAILLE, T. 1 16 0 16 LANCE, William 1 12 0 12 SHEPPERSON, R. 1 8 0 8 UJVARY, Noah 1 -4 0 0 Totals 16 184 2 47	Receiving No. Yards TD Long STEEL, Coy 5 93 0 45 CHRISTENSEN, P. 4 65 1 21 SESSIONS, Aaron 2 48 0 36 WOODWARD, Aaron 1 12 0 12 CUSTIS, Kyle 1 -3 0 0 Totals 13 215 1 45
Punting No. Yds Avg Long In20 TB SHEPPERSON, R. 3 134 44.7 50 0 1 Totals 3 134 44.7 50 0 1	PuntingNo.YdsAvg Long In20TBTotals00000
Returns No Yds Lg	Returns No Yds Lg
Field goals Otr Time Dist Result SHEPPERSON, R. 2nd 00:09 52 yards Missed	Field goals
KickoffsNo. YardsAvgTBOBSHEPPERSON, R.523747.420	KickoffsNo. YardsAvgTBOBSMART, Sam845056.210
All-purpose Run Rcv KR PR IR Total	

FUMBLES: Natrona Mustangs-HARSHMAN, Jesse 1-0. Sheridan Broncs-CUSTIS, Kyle 1-1.

Defensive Statistics (Final) The Automated ScoreBook Natrona Mustangs vs Sheridan Broncs (Nov 12, 2016 at Laramie, Wyo.)

# Natrona Mustangs	Solo	Ast	Total:	Sacks-Yds	TFL-Yds	FF	FR-Yds	Int-Yds	BrUp	Blks	QBH
55 SLACK, Daniel	5	5	10	-	-		-	-	-	-	
13 GALLEGOS, M.	5	2	7	-	-	_	-	-	1	_	_
5 HARBAUGH, Logan	4	3	7	-	-	_	-	-	_	-	_
42 SMITH, Tanner	3	4	7	-	-	-	-	-	-	-	_
15 ROBITAILLE, T.	3	3	6	-	1.0-3	_	-	-	_	-	_
76 SCHALL, David	3	3	6	-	-	_	-	-	-	_	_
9 ACRES, Ben	3	0	3	-	-	-	-	-	-	-	-
88 CIMBUREK, Trey	1	2	3	-	-	-	-	-	-	-	_
41 UJVARY, Noah	2	0	2	-	-	-	-	-	-	-	-
87 SHEPPERSON, R.	1	1	2	-	-	1	-	-	-	-	_
53 WRAY, Colten	1	1	2	-	-	-	-	-	-	-	-
20 VAN NORMAN, B.	1	1	2	_	_	-	-	-	-	-	_
4 BRENTON, Brett	1	1	2	-	-	-	-	-	-	-	-
81 GRAHAM, Eric	1	0	1	_	_	-	-	-	-	-	_
54 TRUE, Cross	1	0	1	-	-	-	-	-	-	-	-
28 YETTER, Wyatt	0	1	1	_	_	-	-	-	-	-	_
14 RIZZI, Aure	0	1	1	-	_	-	-	-	-	-	-
69 MONCUR, Logan	0	0	0	-	-	-	1-0	-	-	-	-
Totals	35	28	63	0.0-0	1.0-3	1	1-0	0-0	1	0	0
# Sheridan Broncs	Solo	Ast	Total:	Sacks-Yds	TFL-Yds	FF	FR-Yds	Int-Yds	BrUp	Blks	QBH
44 VELA, Derek	3	8	11	-	-	-	-	-	-	-	_
57 AKSAMIT, Jacek	4	5	9	-	-	-	-	-	-	-	-
66 MYERS, Max	4	3	7	2.0-17	3.0-18	-	-	-	-	-	-
25 CHRISTENSEN, P.	4	3	7	-	-	-	-	-	-	-	-
60 JORGENSON, C.	2	4	6	-	-	-	-	-	1	-	-
10 BOEDECKER, Drew	5	0	5	-	-	-	-	-	-	-	-
45 HOLLOWAY, Tyler	4	1	5	-	-	-	-	-	-	-	-
63 HALLAM, Jacob	3	2	5	-	-	-	-	-	-	-	-
9 HASTINGS, H.	4	Ο	4	-	1.0-4	-	-	-	-	-	-
2 SESSIONS, Aaron	4	0	4	-	-	-	-	-	-	-	-
50 GALE, Zach	2	2	4	-	-	-	-	-	-	-	-
24 CUSTIS, Kyle	2	0	2	-	-	-	-	1-28	-	-	-
12 STEEL, Coy	1	1	2	-	-	-	-	-	-	-	-
62 BROOKS, Quinton	1	1	2	1.0-5	1.0-5	-	-	-	-	-	-
65 JORGENSON, Will	1	0	1	1.0-6	1.0-6	-	-	-	-	-	-
46 BRASTRUP, M.	1	0	1	-	-	-	-	-	-	-	-
22 ROMA, Matthew	1	0	1	-	-	-	-	-	_	-	-
53 BOINT, Andrew	1	0	1	-	-	-	-	-	-	-	-
53 BOINT, Andrew 5 HEYNEMAN, Quinn	1 0	0	1 1	-	-	-	-	-	-	-	-
53 BOINT, Andrew	1	0	1	- - - 4.0-28	- - - 6.0-33	- - - 0	- - - 0-0	- - - 1-28	- - - 1	- - - 0	- - - 0

Participation Report (Final) The Automated ScoreBook Natrona Mustangs vs Sheridan Broncs (Nov 12, 2016 at Laramie, Wyo.)

Natrona Mustangs: 3-HARSHMAN, Jesse, 4-BRENTON, Brett, 5-HARBAUGH, Logan, 9-ACRES, Ben, 13-GALLEGOS, M., 14-RIZZI, Aure, 15-ROBITAILLE, T., 20-VAN NORMAN, B., 28-YETTER, Wyatt, 33-LANCE, William, 41-UJVARY, Noah, 42-SMITH, Tanner, 53-WRAY, Colten, 54-TRUE, Cross, 55-SLACK, Daniel, 69-MONCUR, Logan, 76-SCHALL, David, 81-GRAHAM, Eric, 87-SHEPPERSON, R., 88-CIMBUREK, Trey.

Sheridan Broncs: 2-SESSIONS, Aaron, 4-WOODWARD, Aaron, 5-HEYNEMAN, Quinn, 9-HASTINGS, H., 10-BOEDECKER, Drew, 12-STEEL, Coy, 15-SMART, Sam, 22-ROMA, Matthew, 24-CUSTIS, Kyle, 25-CHRISTENSEN, P., 44-VELA, Derek, 45-HOLLOWAY, Tyler, 46-BRASTRUP, M., 50-GALE, Zach, 53-BOINT, Andrew, 57-AKSAMIT, Jacek, 60-JORGENSON, C., 62-BROOKS, Quinton, 63-HALLAM, Jacob, 65-JORGENSON, Will, 66-MYERS, Max, 77-BAKER, Blayne, 84-VIGIL, Blake.

Drive Chart (By Team) (Final) The Automated ScoreBook Natrona Mustangs vs Sheridan Broncs (Nov 12, 2016 at Laramie, Wyo.)

Drive Started						Driv	e Ended	Consumed			
Team	Qtr	Spot	Time	Obtained	Spot	Time	How lost	PI - Yds	TOP		
NCHS	1st	N46	07:49	Downs	N50	03:59	Punt	6 - 4	3:50		
NCHS		N23	01:00	Kickoff	S00	08:13	*TOUCHDOWN	13 - 77	4:47.		
NCHS	2nd	N24	05:51	Kickoff	N28	02:05	Punt	7 - 4	3:46		
NCHS		N42	01:00	Kickoff	S34	00:09	Missed FG	5 - 24	0:51		
NCHS	3rd	N20	08:08	Kickoff	S00	04:59	*TOUCHDOWN	10 - 80	3:09		
NCHS		N36	03:44	Fumble	S00	01:24	*TOUCHDOWN	6 - 64	2:20		
NCHS	4th	N19	11:30	Kickoff	N25	10:12	Punt	3 - 6	1:18		
NCHS		N10	06:29	Kickoff	N10	06:17	Interception	1 - 0	0:12		
NCHS		N23	05:59	Kickoff	S00	02:45	*TOUCHDOWN	13 - 77	3:14.		
NCHS		N22	01:09	Kickoff	N48	00:00	Downs	8 - 26	1:09		

	1st	2nd	3rd	4th	1st	2nd	
Natrona Mustangs	Qtr	Qtr	Qtr	Qtr	Half	Half	Total
Time of possession	04:56	08:38	05:29	06:20	13:34	11:49	25:23
3rd down conversions	2-3	2-3	1-2	2-5	4-6	3-7	7-13
Average field position	N34	N33	N28	N18	N33	N21	N26
4th down conversions	0-0	0-0	1-1	1-2	0-0	2-3	2-3

			Drive Started			Drive	Consum	ned	
Team	Qtr	Spot	Time	Obtained	Spot	Time	How lost	PI - Yds	TOP
SHS	1st	S16	12:00	Kickoff	N46	07:49	Downs	9 - 38	4:11
SHS		S20	03:59	Punt	NOO	01:06	*TOUCHDOWN	8 - 80	2:53.
SHS	2nd	N36	08:04	Kickoff	NOO	05:58	*TOUCHDOWN	5 - 36	2:06 .
SHS		S32	02:05	Punt	NOO	01:07	*TOUCHDOWN	3 - 68	0:58.
SHS		S20	00:09	Missed FG	S19	00:00	End of half	1 - (1)	0:09
SHS	3rd	N29	12:00	Kickoff	NOO	08:08	*TOUCHDOWN	8 - 29	3:52.
SHS		S20	04:59	Kickoff	N36	03:44	Fumble	4 - 44	1:15
SHS		S20	01:24	Kickoff	NOO	11:36	*TOUCHDOWN	6 - 80	1:48.
SHS	4th	S43	10:12	Punt	NOO	06:35	*TOUCHDOWN	7 - 57	3:37 .
SHS		NO7	06:17	Interception	NOO	06:07	*TOUCHDOWN	1 - 7	0:10.
SHS		S47	02:44	Kickoff	NOO	01:16	*TOUCHDOWN	3 - 53	1:28
SHS		N48	00:00	Downs	N48	00:00	End of half	0 - 0	0:00

	1st	2nd	3rd	4th	1st	2nd	
Sheridan Broncs	Qtr	Qtr	Qtr	Qtr	Half	Half	Total
Time of possession	07:04	03:22	06:31	05:40	10:26	12:11	22:37
3rd down conversions	2-3	1-1	0-1	1-1	3-4	1-2	4-6
Average field position	S18	S38	S37	N39	S30	S49	S40
4th down conversions	0-1	0-0	1-1	0-0	0-1	1-1	1-2

Drive Chart (By Quarter) (Final) The Automated ScoreBook Natrona Mustangs vs Sheridan Broncs (Nov 12, 2016 at Laramie, Wyo.)

		Drive Started				Drive Ended			ned
Team	Qtr	Spot	Time	Obtained	Spot	Time	How lost	PI - Yds	TOP
SHS	1st	S16	12:00	Kickoff	N46	07:49	Downs	9 - 38	4:11
NCHS		N46	07:49	Downs	N50	03:59	Punt	6 - 4	3:50
SHS		S20	03:59	Punt	NOO	01:06	*TOUCHDOWN	8 - 80	2:53 .
NCHS		N23	01:00	Kickoff	S00	08:13	*TOUCHDOWN	13 - 77	4:47 .
SHS	2nd	N36	08:04	Kickoff	NOO	05:58	*TOUCHDOWN	5 - 36	2:06 .
NCHS		N24	05:51	Kickoff	N28	02:05	Punt	7 - 4	3:46
SHS		S32	02:05	Punt	NOO	01:07	*TOUCHDOWN	3 - 68	0:58 .
NCHS		N42	01:00	Kickoff	S34	00:09	Missed FG	5 - 24	0:51
SHS		S20	00:09	Missed FG	S19	00:00	End of half	1 - (1)	0:09
SHS	3rd	N29	12:00	Kickoff	NOO	08:08	*TOUCHDOWN	8 - 29	3:52.
NCHS		N20	08:08	Kickoff	S00	04:59	*TOUCHDOWN	10 - 80	3:09
SHS		S20	04:59	Kickoff	N36	03:44	Fumble	4 - 44	1:15
NCHS		N36	03:44	Fumble	S00	01:24	*TOUCHDOWN	6 - 64	2:20
SHS		S20	01:24	Kickoff	NOO	11:36	*TOUCHDOWN	6 - 80	1:48 .
NCHS	4th	N19	11:30	Kickoff	N25	10:12	Punt	3 - 6	1:18
SHS		S43	10:12	Punt	NOO	06:35	*TOUCHDOWN	7 - 57	3:37 .
NCHS		N10	06:29	Kickoff	N10	06:17	Interception	1 - 0	0:12
SHS		NO7	06:17	Interception	NOO	06:07	*TOUCHDOWN	1 - 7	0:10 .
NCHS		N23	05:59	Kickoff	S00	02:45	*TOUCHDOWN	13 - 77	3:14.
SHS		S47	02:44	Kickoff	NOO	01:16	*TOUCHDOWN	3 - 53	1:28
NCHS		N22	01:09	Kickoff	N48	00:00	Downs	8 - 26	1:09
SHS		N48	00:00	Downs	N48	00:00	End of half	0 - 0	0:00

Play-by-Play Summary (1st quarter) Natrona Mustangs vs Sheridan Broncs (Nov 12, 2016 at Laramie, Wyo.)

	SHEPPERSON, R. kickoff 53 yards to the SHS7, SESSIONS, Aaron return 9 yards to the SHS16 (RIZZI, Aure; SLACK, Daniel). CUSTIS, Kyle rush for 9 yards to the SHS25 (BRENTON, Brett). WOODWARD, Aaron pass incomplete to SESSIONS, Aaron (GALLEGOS, M.). CUSTIS, Kyle rush for 7 yards to the SHS32, 1ST DOWN SHS (SCHALL, David). CUSTIS, Kyle rush for 6 yards to the SHS38 (GALLEGOS, M.; ROBITAILLE, T.). CHRISTENSEN, P. rush for 7 yards to the SHS45, 1ST DOWN SHS (GALLEGOS, M.). CUSTIS, Kyle rush for 7 yards to the NCHS46 (SLACK, Daniel). CUSTIS, Kyle rush for 2 yards to the NCHS46 (SCHALL, David). CUSTIS, Kyle rush for no gain to the NCHS46 (HARBAUGH, Logan). 9 plays, 38 yards, 4:11
	GS drive start at 07:49.
2-9 Nchs 47	BRENTON, Brett rush for 1 yard to the NCHS47 (VELA, Derek; GALE, Zach). HARSHMAN, Jesse pass complete to SHEPPERSON, R. for 8 yards to the SHS45 (BAKER,
	Blayne; AKSAMIT, Jacek). BRENTON, Brett rush for 1 yard to the SHS44, 1ST DOWN NCHS (VELA, Derek; GALE, Zach). R1
	BRENTON, Brett rush for 3 yards to the SHS41 (VELA, Derek; AKSAMIT, Jacek).
	HARSHMAN, Jesse pass complete to UJVARY, Noah for loss of 4 yards to the SHS45 (HASTINGS,
	Н.).
	Timeout Natrona Mustangs, clock 04:58.
	HARSHMAN, Jesse sacked for loss of 5 yards to the 50 yardline (BROOKS, Quinton).
4-16 Nchs 50	SHEPPERSON, R. punt 50 yards to the SHS0, touchback. 6 plays, 4 yards, 3:50
SHERIDAN BRONGS	drive start at 03:59.
1-10 SHS 20	CUSTIS, Kyle rush for 2 yards to the SHS22 (CIMBUREK, Trey).
2-8 SHS 22	BOEDECKER, Drew pass complete to CHRISTENSEN, P. for 21 yards to the SHS43, 1ST DOWN SHS P3
	(HARBAUGH, Logan).
1-10 SHS 43	CHRISTENSEN, P. rush for 4 yards to the SHS47 (ROBITAILLE, T.; SHEPPERSON, R.).
2-6 SHS 47	BOEDECKER, Drew pass complete to STEEL, Coy for 6 yards to the NCHS47, 1ST DOWN SHS
1-10 Nchs 47	(GALLEGOS, M.). BOEDECKER, Drew pass complete to STEEL, Coy for 22 yards to the NCHS25, 1ST DOWN SHS (VANP5)
1-10 INCIS 47	NORMAN, B.).
1-10 Nchs 25	WOODWARD, Aaron rush for 5 yards to the NCHS20 (CIMBUREK, Trey; BRENTON, Brett).
2-5 Nchs 20	BOEDECKER, Drew pass incomplete to WOODWARD, Aaron.
3-5 Nchs 20	BOEDECKER, Drew pass complete to CHRISTENSEN, P. for 20 yards to the NCHS0, 1ST DOWN SHS,P6
	TOUCHDOWN, clock 01:06.
1-G Nchs 03	SMART, Sam kick attempt good.
	Sheridan Broncs 7, Natrona Mustangs 0 8 plays, 80 yards, 2:59
	SMART, Sam kickoff 56 yards to the NCHS4, GALLEGOS, M. return 19 yards to the NCHS23
	(CHRISTENSEN, P.).
NATRONA MUSTANO	GS drive start at 01:00.
	BRENTON, Brett rush for no gain to the NCHS23 (HALLAM, Jacob).
	HARSHMAN, Jesse pass complete to GALLEGOS, M. for 8 yards to the NCHS31 (SESSIONS, Aaron).
	HARSHMAN, Jesse pass complete to BRENTON, Brett for 5 yards to the NCHS36, 1ST DOWN NCHS P2
	(HASTINGS, H.). END OF 1st QUARTER: Sheridan Broncs 7, Natrona Mustangs 0
	END OF 15t CONTINUE SHOULDED TO HES T, National Mustaings o

		Time		1st D	owns		Conver	sions			
Quarter Summary	Score	Poss	R	Р	Χ	Т	3rd	4th	Rushing	Passing	Penalties
Natrona Mustangs	0	04:50	1	1	0	2	1-2	0-0	5-0	4-4-0-17	0-0
Sheridan Broncs	7	07:10	2	4	0	6	2-3	0-1	11-49	4-6-0-69	0-0

Quickie Statistics (1st quarter) Natrona Mustangs vs Sheridan Broncs (Nov 12, 2016 at Laramie, Wyo.)

	NCHS	SHS
Score	0	7
FIRST DOWNS	2	6
RUSHES-YARDS (NET)	5-0	11-49
PASSING YDS (NET)	17	69
Passes Att-Comp-Int	4-4-0	6-4-0
TOTAL OFFENSE PLAYS-YARDS	9-17	17-118
Fumble Returns-Yards	0-0	0-0
Punt Returns-Yards	0-0	0-0
Kickoff Returns-Yards	1-19	1-9
Interception Returns-Yards	0-0	0-0
Punts (Number-Avg)	1-50.0	0-0.0
Fumbles-Lost	0-0	0-0
Penalties-Yards	0-0	0-0
Possession Time	04:50	07:10
Third-Down Conversions	2 of 3	2 of 3
Fourth-Down Conversions	0 of 0	0 of 1
She	eridan Broncs	;

Natrona Mustangs	Sheridan Broncs
Rushing No. Gain Loss Net TD Lg Avg BRENTON, Brett 4 5 0 5 0 3 1.2 HARSHMAN, Jesse 1 0 5 -5 0 0 -5.0	Rushing No. Gain Loss Net TD Lg Avg CUSTIS, Kyle 7 33 0 33 0 9 4.7 CHRISTENSEN, P. 2 11 0 11 0 7 5.5 WOODWARD, Aaron 1 5 0 5 0 5 5.0 STEEL, Coy 1 0 0 0 0 0 0 0
PassingC-A-IYdsTDLongSackHARSHMAN, Jesse4-4-017081	Passing C-A-I Yds TD Long Sack BOEDECKER, Drew 4-5-0 69 1 22 0 WOODWARD, Aaron 0-1-0 0 0 0 0
Receiving No. Yards TD Long SHEPPERSON, R. 1 8 0 8 GALLEGOS, M. 1 8 0 8 BRENTON, Brett 1 5 0 5 UJVARY, Noah 1 -4 0 0	Receiving No. Yards TD Long CHRISTENSEN, P. 2 41 1 21 STEEL, Coy 2 28 0 22
03 V/ICT, 100am	
Punting No. Yds Avg Long In20 TB SHEPPERSON, R. 1 50 50.0 50 0 1	Punting No. Yds Avg Long In20 TB
Punting No. Yds Avg Long In20 TB	Punting No. Yds Avg Long In20 TB Punt Returns No. Yards TD Long
Punting No. Yds Avg Long In20 TB SHEPPERSON, R. 1 50 50.0 50 0 1	
Punting No. Yds Avg Long In20 TB SHEPPERSON, R. 1 50 50.0 50 0 1 Punt Returns No. Yards TD Long Kick Returns No. Yards TD Long GALLEGOS, M. 1 19 0 19	Punt Returns No. Yards TD Long Kick Returns No. Yards TD Long SESSIONS, Aaron 1 9 0 9
Punting No. Yds Avg Long In20 TB SHEPPERSON, R. 1 50 50.0 50 0 1 Punt Returns No. Yards TD Long Kick Returns No. Yards TD Long	Punt Returns No. Yards TD Long Kick Returns No. Yards TD Long SESSIONS, Aaron 1 9 0 9
Punting No. Yds Avg Long In20 TB SHEPPERSON, R. 1 50 50.0 50 0 1 Punt Returns No. Yards TD Long Kick Returns No. Yards TD Long GALLEGOS, M. 1 19 0 19 Tackles UA-A Total Sacks TFL GALLEGOS, M. 2-1 3 0.0 0.0 SCHALL, David 2-1 3 0.0 0.0	Punt Returns No. Yards TD Long Kick Returns No. Yards TD Long SESSIONS, Aaron 1 9 0 9 Tackles UA-A Total Sacks TFL VELA, Derek 0-3 3 0.0 0.0 HASTINGS, H. 2-0 2 0.0 1.0
Punting No. Yds Avg Long In20 TB SHEPPERSON, R. 1 50 50.0 50 0 1 Punt Returns No. Yards TD Long Kick Returns No. Yards TD Long GALLEGOS, M. 1 19 0 19 Tackles UA-A Total Sacks TFL GALLEGOS, M. 2-1 3 0.0 0.0 SCHALL, David 2-1 3 0.0 0.0 ROBITAILLE, T. 0-3 3 0.0 0.0	Punt Returns No. Yards TD Long Kick Returns No. Yards TD Long SESSIONS, Aaron 1 9 0 9 Tackles UA-A Total Sacks TFL VELA, Derek 0-3 3 0.0 0.0 HASTINGS, H. 2-0 2 0.0 1.0 GALE, Zach 0-2 2 0.0 0.0
Punting No. Yds Avg Long In20 TB SHEPPERSON, R. 1 50 50.0 50 0 1 Punt Returns No. Yards TD Long Kick Returns No. Yards TD Long GALLEGOS, M. 1 19 0 19 Tackles UA-A Total Sacks TFL GALLEGOS, M. 2-1 3 0.0 0.0 SCHALL, David 2-1 3 0.0 0.0	Punt Returns No. Yards TD Long Kick Returns No. Yards TD Long SESSIONS, Aaron 1 9 0 9 Tackles UA-A Total Sacks TFL VELA, Derek 0-3 3 0.0 0.0 HASTINGS, H. 2-0 2 0.0 1.0
Punting No. Yds Avg Long In20 TB SHEPPERSON, R. 1 50 50.0 50 0 1 Punt Returns No. Yards TD Long Kick Returns No. Yards TD Long GALLEGOS, M. 1 19 0 19 Tackles UA-A Total Sacks TFL GALLEGOS, M. 2-1 3 0.0 0.0 SCHALL, David 2-1 3 0.0 0.0 ROBITAILLE, T. 0-3 3 0.0 0.0	Punt Returns No. Yards TD Long Kick Returns No. Yards TD Long SESSIONS, Aaron 1 9 0 9 Tackles UA-A Total Sacks TFL VELA, Derek 0-3 3 0.0 0.0 HASTINGS, H. 2-0 2 0.0 1.0 2 0.0 1.0 GALE, Zach 0-2 2 0.0 0.0 0.0 AKSAMIT, Jacek 0-2 2 0.0 0.0

Play-by-Play Summary (2nd quarter) Natrona Mustangs vs Sheridan Broncs (Nov 12, 2016 at Laramie, Wyo.)

1-10			Start of 2nd quarter, clock 12:00.									
1-10			BRENTON, Brett rush for 2 yards to the NCHS38 (VELA, Derek; MYERS, Max).									
2-8	Nch:	s 38	HARSHMAN, Jesse pass complete to ACRES, Ben for 11 yards to the NCHS49, 1ST DOWN NCHS	P3								
1-10	Nichs	- 10	(BOEDECKER, Drew). HARSHMAN, Jesse rush for 7 yards to the SHS44 (BOEDECKER, Drew).									
2-3			BRENTON, Brett rush for 4 yards to the SHS40, 1ST DOWN NCHS (AKSAMIT, Jacek).	R4								
1-10			BRENTON, Brett rush for 11 yards to the SHS29, 1ST DOWN NCHS (CHRISTENSEN, P.).	R5								
1-10			BRENTON, Brett rush for 11 yards to the SHS18, 1ST DOWN NCHS (BOEDECKER, Drew).	R6								
1-10			RENTON, Brett rush for 1 yard to the SHS17 (GALE, Zach).									
2-9	SHS	17	RSHMAN, Jesse pass incomplete to GALLEGOS, M. (BOEDECKER, Drew), PENALTY SHS pass X7									
			erference 11 yards to the SHS6, 1ST DOWN NCHS, NO PLAY.									
1-G	SHS		RENTON, Brett rush for no gain to the SHS6 (HALLAM, Jacob; MYERS, Max).									
2-G			BRENTON, Brett rush for 4 yards to the SHS2 (MYERS, Max; JORGENSON, C.).									
3-G			Timeout Sheridan Broncs, clock 08:17.									
3-G			BRENTON, Brett rush for 2 yards to the SHS0, TOUCHDOWN, clock 08:13.									
1-G	5H5	03	SHEPPERSON, R. kick attempt good.									
			Sheridan Broncs 7, Natrona Mustangs 7 13 plays, 77 yards, 4:56									
			SHEPPERSON, R. kickoff 51 yards to the SHS9, SESSIONS, Aaron return 55 yards to the									
			NCHS36 (VAN NORMAN, B.; YETTER, Wyatt).									
SHERIE	DAN I	BRONCS	S drive start at 08:04.									
		Nchs 36										
2	2-7	Nchs 33										
3	3-6	Nchs 32	BOEDECKER, Drew pass complete to WOODWARD, Aaron for 12 yards to the NCHS20, 1ST DOWN !	SPH7S								
			(HARBAUGH, Logan).									
		Nchs 20										
		Nchs 14		R8								
	I-G	Nchs 03	SMART, Sam kick attempt good.									
			Sheridan Broncs 14, Natrona Mustangs 7 5 plays, 36 yards, 2:13									
			SMART, Sam kickoff 56 yards to the NCHS4, BRENTON, Brett return 20 yards to the NCHS24									
			(BRASTRUP, M.).									
NATRO	NA N	IUSTAN	GS drive start at 05:51.									
	Nch		BRENTON, Brett rush for no gain to the NCHS24 (BOINT, Andrew).									
2-10	Nch	s 24	HARSHMAN, Jesse pass complete to GALLEGOS, M. for 6 yards to the NCHS30 (BOEDECKER, Drew).									
3-4	Nch:	s 30	HARSHMAN, Jesse rush for 4 yards to the NCHS34, 1ST DOWN NCHS (VELA, Derek).	R8								
1-10			PENALTY SHS offside 5 yards to the NCHS39.									
1-5			BRENTON, Brett rush for 7 yards to the NCHS46, 1ST DOWN NCHS (JORGENSON, C.).	R9								
1-10			HARSHMAN, Jesse sacked for loss of 9 yards to the NCHS37 (MYERS, Max).									
2-19			BRENTON, Brett rush for loss of 1 yard to the NCHS36 (MYERS, Max).									
3-20			HARSHMAN, Jesse sacked for loss of 8 yards to the NCHS28 (MYERS, Max).									
4-28	INCLE	5 20	SHEPPERSON, R. punt 38 yards to the SHS34, STEEL, Coy return -2 yards to the SHS32 (SMITH, Tanner).									
			7 plays, 4 yards, 3:46									
SHERIE	DAN I	BRONCS	S drive start at 02:05.									
			CUSTIS, Kyle rush for 3 yards to the SHS35 (SLACK, Daniel).									
		SHS 35	BOEDECKER, Drew pass complete to STEEL, Coy for 45 yards to the NCHS20, 1ST DOWN SHS	P9								
			(GALLEGOS, M.).									
1		Nchs 20		R10								
	1-G	Nchs 03										
		0110 40	Sheridan Broncs 21, Natrona Mustangs 7									
٦	I-G	SHS 40	SHS ball on SHS25.									
			3 plays, 68 yards, 1:05 SMART, Sam kickoff 54 yards to the NCHS21, BRENTON, Brett return 21 yards to the NCHS42									
			(CHRISTENSEN, P.).									
NATRO	NA N	ILISTANI	GS drive start at 01:00.									
1-10			HARSHMAN, Jesse pass complete to GALLEGOS, M. for 6 yards to the NCHS48 (SESSIONS, Aaron).									
2-4	Nch		HARSHMAN, Jesse pass complete to BRENTON, Brett for 9 yards to the SHS43, 1ST DOWN NCHS	P10								
			(HASTINGS, H.).									
1-10			HARSHMAN, Jesse pass complete to GALLEGOS, M. for 3 yards to the SHS40 (SESSIONS, Aaron).									
2-7	SHS		Timeout Natrona Mustangs, clock 00:27.									
2-7	SHS		SHEPPERSON, R. rush for 6 yards to the SHS34 (HALLAM, Jacob; JORGENSON, C.).									
3-1	SHS		Timeout Natrona Mustangs, clock 00:16.									
3-1	SHS	34	SHEPPERSON, R. field goal attempt from 52 MISSED - short, spot at SHS20, clock 00:09.									
SHEDIF	י וא א כ	SDUNCS	<i>5 plays, 24 yards, 0:51</i> S drive start at 00:09.									
JIILKIL		71/01/1/03	ALIVE Start at OU.U7.									

SHERI DAN BRONCS drive start at 00:09. 1-10 SHS 20 TEAM rush for loss of 1 yard to the SHS19.

End of half, clock 00:00.

Play-by-Play Summary (2nd quarter) Natrona Mustangs vs Sheridan Broncs (Nov 12, 2016 at Laramie, Wyo.)

END OF 25 A OLIADTED.	Classislas Dagas 21	Notes Advistages 7
END OF 2nd QUARTER:	Sheridan Broncs 21	, Natrona Mustands /

		Time		1st D	owns	6	Conver	sions			
Quarter Summary	Score	Poss	R	Р	Χ	Т	3rd	4th	Rushing	Passing	Penalties
Natrona Mustangs	7	08:33	5	2	1	8	2-3	0-0	16-41	5-5-0-35	0-0
Sheridan Broncs	14	03:27	2	2	0	4	1-1	0-0	7-46	2-2-0-57	2-16

Quickie Statistics (Halftime) Natrona Mustangs vs Sheridan Broncs (Nov 12, 2016 at Laramie, Wyo.)

Score

FIRST DOWNS

RUSHES-YARDS (NET)

TOTAL OFFENSE PLAYS-YARDS

PASSING YDS (NET)

Fumble Returns-Yards

Kickoff Returns-Yards

Interception Returns-Yards

Punt Returns-Yards

Passes Att-Comp-Int

NCHS

21-41

9-9-0

30-93

0-0

0-0

0-0

3-60

7

10

52

SHS

21

10

18-95

8-6-0

26-221

126

0-0

1--2

2-64

0-0

Punts (Number-Avg)	2-44.0 0-0.0	
Fumbles-Lost	0-0 0-0	
Penalties-Yards	0-0 2-16	
Possession Time	13:23 10:37	
Third-Down Conversions	4 of 6 3 of 4	
Fourth-Down Conversions	0 of 0 0 of 1	
Tourth Bown Conversions	0 01 0 0 01 1	
Natrona Mustangs	Sheridan Broncs	
Rushing No. Gain Loss Net TD Lg Avg	Rushing No. Gain Loss Net TD Lg Avg	
BRENTON, Brett 15 47 1 46 1 11 3.1	CUSTIS, Kyle 12 66 0 66 1 20 5.5	
SHEPPERSON, R. 1 6 0 6 0 6 6.0	BOEDECKER, Drew 1 14 0 14 1 14 14.0	
HARSHMAN, Jesse 5 11 22 -11 0 7 -2.2	CHRISTENSEN, P. 2 11 0 11 0 7 5.5	
	WOODWARD, Aaron 1 5 0 5 0 5 5.0	
Passing C-A-I Yds TD Long Sack	Passing C-A-I Yds TD Long Sack	
HARSHMAN, Jesse 9-9-0 52 0 11 3	BOEDECKER, Drew 6-7-0 126 1 45 0	
	WOODWARD, Aaron O-1-O O O O	
D	D. I.I. W. I. TD. I	
Receiving No. Yards TD Long	Receiving No. Yards TD Long	
GALLEGOS, M. 4 23 0 8 BRENTON, Brett 2 14 0 9	STEEL, Coy 3 73 0 45 CHRISTENSEN, P. 2 41 1 21	
BRENTON, Brett 2 14 0 9 ACRES, Ben 1 11 0 11		
SHEPPERSON, R. 1 8 0 8	WOODWARD, Aaron 1 12 0 12	
SHEPPERSON, R. I O U O		
Punting No. Yds Avg Long In20 TB	Punting No. Yds Avg Long In20 TE	3
SHEPPERSON, R. 2 88 44.0 50 0 1	Turning No. 143 /Wg Long 11120 11	=
Punt Returns No. Yards TD Long	Punt Returns No. Yards TD Long	
	CTEEL O 4 0 0	
	STEEL, Coy 1 -2 0 0	
Vick Poturns No. Vards TD Long	•	
Kick Returns No. Yards TD Long	Kick Returns No. Yards TD Long	
BRENTON, Brett 2 41 0 21	•	
	Kick Returns No. Yards TD Long	
BRENTON, Brett 2 41 0 21	Kick Returns No. Yards TD Long SESSIONS, Aaron 2 64 0 55 Tackles UA-A Total Sacks TFL	
BRENTON, Brett GALLEGOS, M. 2 41 0 21 Tackles UA-A Total Sacks TFL GALLEGOS, M. 3-1 4 0.0 0.0	Kick Returns No. Yards TD Long SESSIONS, Aaron 2 64 0 55 Tackles UA-A Total Sacks TFL MYERS, Max 3-3 6 2.0 3.0	
BRENTON, Brett GALLEGOS, M. 2 41 0 21 Tackles UA-A Total Sacks TFL GALLEGOS, M. 3-1 4 0.0 0.0 SLACK, Daniel 2-2 4 0.0 0.0	Kick Returns No. Yards TD Long SESSIONS, Aaron 2 64 0 55 Tackles UA-A Total Sacks TFL MYERS, Max 3-3 6 2.0 3.0 VELA, Derek 1-4 5 0.0 0.0	
BRENTON, Brett GALLEGOS, M. 2 41 0 21 Tackles UA-A Total Sacks TFL GALLEGOS, M. 3-1 4 0.0 0.0 SLACK, Daniel 2-2 4 0.0 0.0 SCHALL, David 2-2 4 0.0 0.0	Kick Returns No. Yards TD Long SESSIONS, Aaron 2 64 0 55 Tackles UA-A Total Sacks TFL MYERS, Max 3-3 6 2.0 3.0 VELA, Derek 1-4 5 0.0 0.0 BOEDECKER, Dre 4-0 4 0.0 0.0	
BRENTON, Brett GALLEGOS, M. 2 41 0 21 Tackles UA-A Total Sacks TFL GALLEGOS, M. 3-1 4 0.0 0.0 SLACK, Daniel 2-2 4 0.0 0.0	Kick Returns No. Yards TD Long SESSIONS, Aaron 2 64 0 55 Tackles UA-A Total Sacks TFL MYERS, Max 3-3 6 2.0 3.0 VELA, Derek 1-4 5 0.0 0.0	
BRENTON, Brett GALLEGOS, M. 2 41 0 21 Tackles UA-A Total Sacks TFL GALLEGOS, M. 3-1 4 0.0 0.0 SLACK, Daniel 2-2 4 0.0 0.0 SCHALL, David 2-2 4 0.0 0.0 HARBAUGH, Loga 3-0 3 0.0 0.0	Kick Returns No. Yards TD Long SESSIONS, Aaron 2 64 0 55 Tackles UA-A Total Sacks TFL MYERS, Max 3-3 6 2.0 3.0 VELA, Derek 1-4 5 0.0 0.0 BOEDECKER, Dre 4-0 4 0.0 0.0 HASTINGS, H. 3-0 3 0.0 1.0	
BRENTON, Brett GALLEGOS, M. 2 41 0 21 Tackles UA-A Total Sacks TFL GALLEGOS, M. 3-1 4 0.0 0.0 SLACK, Daniel 2-2 4 0.0 0.0 SCHALL, David 2-2 4 0.0 0.0 HARBAUGH, Loga 3-0 3 0.0 0.0 Qtr Time Scoring Play 1st 01:06 SHS - CHRISTENSEN, P. 20 yd pass from BOEDECKE	Kick Returns No. Yards TD Long SESSIONS, Aaron 2 64 0 55 Tackles UA-A Total Sacks TFL MYERS, Max 3-3 6 2.0 3.0 VELA, Derek 1-4 5 0.0 0.0 BOEDECKER, Dre 4-0 4 0.0 0.0 HASTINGS, H. 3-0 3 0.0 1.0 ER, Drew (SMART, Sam kick), 8-80 2:59 0 - 7	
BRENTON, Brett GALLEGOS, M. 2 41 0 21 Tackles UA-A Total Sacks TFL GALLEGOS, M. 3-1 4 0.0 0.0 SLACK, Daniel 2-2 4 0.0 0.0 SCHALL, David 2-2 4 0.0 0.0 HARBAUGH, Loga 3-0 3 0.0 0.0 Otr Time Scoring Play 1st 01:06 SHS - CHRISTENSEN, P. 20 yd pass from BOEDECKE 2nd 2nd 08:13 NCHS - BRENTON, Brett 2 yd run (SHER	Kick Returns No. Yards TD Long SESSIONS, Aaron 2 64 0 55 Tackles UA-A Total Sacks TFL MYERS, Max 3-3 6 2.0 3.0 VELA, Derek 1-4 5 0.0 0.0 BOEDECKER, Dre 4-0 4 0.0 0.0 HASTINGS, H. 3-0 3 0.0 1.0 ER, Drew (SMART, Sam kick), 8-80 2:59 0 - 7 7 PERSON, R. kick), 13-77 4:56 7 - 7	
BRENTON, Brett GALLEGOS, M. 2 41 0 21 Tackles UA-A Total Sacks TFL GALLEGOS, M. 3-1 4 0.0 0.0 SLACK, Daniel 2-2 4 0.0 0.0 SCHALL, David 2-2 4 0.0 0.0 HARBAUGH, Loga 3-0 3 0.0 0.0 Otr Time Scoring Play 1st 01:06 SHS - CHRISTENSEN, P. 20 yd pass from BOEDECKE 2nd 08:13 NCHS - BRENTON, Brett 2 yd run (SHER 05:58 SHS - BOEDECKER, Drew 14 yd run (SN	Kick Returns No. Yards TD Long SESSIONS, Aaron 2 64 0 55 Tackles UA-A Total Sacks TFL MYERS, Max 3-3 6 2.0 3.0 VELA, Derek 1-4 5 0.0 0.0 BOEDECKER, Dre 4-0 4 0.0 0.0 HASTINGS, H. 3-0 3 0.0 1.0 ER, Drew (SMART, Sam kick), 8-80 2:59 0 - 7 7 PERSON, R. kick), 13-77 4:56 7 - 7 7 MART, Sam kick), 5-36 2:13 7 - 14	
BRENTON, Brett GALLEGOS, M. 2 41 0 21 Tackles UA-A Total Sacks TFL GALLEGOS, M. 3-1 4 0.0 0.0 SLACK, Daniel 2-2 4 0.0 0.0 SCHALL, David 2-2 4 0.0 0.0 HARBAUGH, Loga 3-0 3 0.0 0.0 Otr Time Scoring Play 1st 01:06 SHS - CHRISTENSEN, P. 20 yd pass from BOEDECKE 2nd 2nd 08:13 NCHS - BRENTON, Brett 2 yd run (SHER	Kick Returns No. Yards TD Long SESSIONS, Aaron 2 64 0 55 Tackles UA-A Total Sacks TFL MYERS, Max 3-3 6 2.0 3.0 VELA, Derek 1-4 5 0.0 0.0 BOEDECKER, Dre 4-0 4 0.0 0.0 HASTINGS, H. 3-0 3 0.0 1.0 ER, Drew (SMART, Sam kick), 8-80 2:59 0 - 7 7 PERSON, R. kick), 13-77 4:56 7 - 7 7 MART, Sam kick), 5-36 2:13 7 - 14	

Play-by-Play Summary (3rd quarter) Natrona Mustangs vs Sheridan Broncs (Nov 12, 2016 at Laramie, Wyo.)

Start of 3rd quarter, clock 12:00. SMART, Sam kickoff 52 yards to the NCHS29, on-side kick, recovered by SHS BROOKS, Quinton SHERIDAN BRONCS drive start at 12:00. 1-10 Nchs 29 BOEDECKER, Drew rush for 7 yards to the NCHS22 (HARBAUGH, Logan; SLACK, Daniel). 2-3 Nchs 22 BOEDECKER, Drew pass complete to CUSTIS, Kyle for loss of 3 yards to the NCHS25 (ROBITAILLE, T.). 3-6 Nchs 25 CUSTIS, Kyle rush for 1 yard to the NCHS24 (SCHALL, David). 4-5 Nchs 24 Timeout Sheridan Broncs, clock 09:58. 4-5 Nchs 24 BOEDECKER, Drew pass complete to SESSIONS, Aaron for 12 yards to the NCHS12, 1ST DOWN SH\$11 (SMITH, Tanner). 1-10 Nchs 12 CUSTIS, Kyle rush for 2 yards to the NCHS10 (SMITH, Tanner; SLACK, Daniel). 2-8 Nchs 10 BOEDECKER, Drew pass complete to CHRISTENSEN, P. for 9 yards to the NCHS1, 1ST DOWN SHS P12 (SLACK, Daniel; SMITH, Tanner). 1-G Nchs 01 CUSTIS, Kyle rush for no gain to the NCHS1 (TRUE, Cross). 2-G Nchs 01 PENALTY NCHS offside 0 yards to the NCHS1. 2-G Nchs 01 CHRISTENSEN, P. rush for 1 yard to the NCHSO, TOUCHDOWN, clock 08:08. 1-G Nchs 03 SMART, Sam kick attempt good. Sheridan Broncs 28, Natrona Mustangs 7 8 plays, 29 yards, 3:52 SMART, Sam kickoff 60 yards to the NCHSO, touchback. NATRONA MUSTANGS drive start at 08:08. NCHS ball on NCHS20. 1-10 Nchs 25 1-10 Nchs 20 BRENTON, Brett rush for 5 yards to the NCHS25 (GALE, Zach). 2-5 Nchs 25 BRENTON, Brett rush for 7 yards to the NCHS32, 1ST DOWN NCHS (AKSAMIT, Jacek; VELA, Derek). R11 1-10 Nchs 32 BRENTON, Brett rush for 11 yards to the NCHS43, 1ST DOWN NCHS (STEEL, Coy). R12 BRENTON, Brett rush for 2 yards to the NCHS45 (CUSTIS, Kyle). 1-10 Nchs 43 2-8 Nchs 45 HARSHMAN, Jesse rush for no gain to the NCHS45 (JORGENSON, C.). Nchs 45 HARSHMAN, Jesse pass incomplete to ROBITAILLE, T., 3-8 4-8 Nchs 45 SHEPPERSON, R. rush for 12 yards to the SHS43, 1ST DOWN NCHS (AKSAMIT, Jacek). R13 HARSHMAN, Jesse rush for 2 yards to the SHS41 (HASTINGS, H.). 1-10 SHS 43 2-8 **SHS 41** HARSHMAN, Jesse rush for loss of 7 yards to the SHS48, fumble by HARSHMAN, Jesse recovered by NCHS HARSHMAN, Jesse at SHS47. 3-14 SHS 47 ACRES, Ben pass complete to GALLEGOS, M. for 47 yards to the SHSO, 1ST DOWN NCHS, P14 TOUCHDOWN, clock 04:59. SHEPPERSON, R. kick attempt good. SHS 03 1-G Sheridan Broncs 28, Natrona Mustangs 14 10 plays, 80 yards, 3:09 SHEPPERSON, R. kickoff 60 yards to the SHSO, touchback. SHERIDAN BRONCS drive start at 04:59. 1-10 SHS 25 SHS ball on SHS20. BOEDECKER, Drew pass complete to STEEL, Coy for 8 yards to the SHS28 (GALLEGOS, M.). 1-10 SHS 20 SHS 28 BOEDECKER, Drew pass complete to STEEL, Coy for 12 yards to the SHS40, 1ST DOWN SHS 2-2 P13 (HARBAUGH, Logan; GALLEGOS, M.). STEEL, Coy rush for 23 yards to the NCHS37, 1ST DOWN SHS (WRAY, Colten; HARBAUGH, Logan). R14 1-10 SHS 40 1-10 Nchs 37 CUSTIS, Kyle rush for 1 yard to the NCHS36, fumble forced by SHEPPERSON, R., fumble by CUSTIS, Kyle recovered by NCHS MONCUR, Logan at NCHS36. 4 plays, 44 yards, 1:15 NATRONA MUSTANGS drive start at 03:44. BRENTON, Brett rush for 7 yards to the NCHS43 (JORGENSON, C.; VELA, Derek). 1-10 Nchs 36 2-3 Nchs 43 BRENTON, Brett rush for 6 yards to the NCHS49, 1ST DOWN NCHS (AKSAMIT, Jacek). R15 1-10 Nchs 49 BRENTON, Brett rush for 11 yards to the SHS40, 1ST DOWN NCHS (SESSIONS, Aaron). R16 1-10 SHS 40 BRENTON, Brett rush for 6 yards to the SHS34 (STEEL, Coy; CHRISTENSEN, P.). 2-4 SHS 34 HARSHMAN, Jesse sacked for loss of 1 yard to the SHS35 (BROOKS, Quinton), PENALTY SHS X17 holding 9 yards to the SHS25, 1ST DOWN NCHS, NO PLAY. 1-10 SHS 25 BRENTON, Brett rush for no gain to the SHS25 (HALLAM, Jacob). 2-10 SHS 25 HARSHMAN, Jesse pass complete to ACRES, Ben for 25 yards to the SHSO, 1ST DOWN NCHS, P18 TOUCHDOWN, clock 01:24. SHS 03 SHEPPERSON, R. kick attempt good 1-G Sheridan Broncs 28, Natrona Mustangs 21 6 plays, 64 yards, 2:20 SHEPPERSON, R. kickoff 60 yards to the SHSO, touchback. SHERIDAN BRONCS drive start at 01:24. 1-10 SHS 25 SHS ball on SHS20. 1-10 SHS 20 CUSTIS, Kyle rush for 6 yards to the SHS26 (SLACK, Daniel). 2-4 SHS 26 CHRISTENSEN, P. rush for 5 yards to the SHS31, 1ST DOWN SHS (CIMBUREK, Trey; SMITH, R15

STEEL, Coy rush for 14 yards to the SHS45, 1ST DOWN SHS (GALLEGOS, M.).

CHRISTENSEN, P. rush for 3 yards to the SHS48 (SMITH, Tanner; SCHALL, David).

R16

Tanner)

1-10 SHS 31

1-10 SHS 45

Play-by-Play Summary (3rd quarter) Natrona Mustangs vs Sheridan Broncs (Nov 12, 2016 at Laramie, Wyo.)

END OF 3rd QUARTER: Sheridan Broncs 28, Natrona Mustangs 21

		Time		1st D	owns	;	Conver	sions			
Quarter Summary	Score	Poss	R	Р	Χ	Т	3rd	4th	Rushing	Passing	Penalties
Natrona Mustangs	14	05:29	5	2	1	8	1-2	1-1	13-63	2-3-0-72	1-0
Sheridan Broncs	7	06:31	3	3	0	6	0-1	1-1	11-63	5-5-0-38	1-9

Quickie Statistics (3rd quarter) Natrona Mustangs vs Sheridan Broncs (Nov 12, 2016 at Laramie, Wyo.)

Score

FIRST DOWNS

RUSHES-YARDS (NET)

TOTAL OFFENSE PLAYS-YARDS

PASSING YDS (NET)

Passes Att-Comp-Int

Fumble Returns-Yards

Kickoff Returns-Yards

Punt Returns-Yards

NCHS

34-104

12-11-0

46-228

21

18

124

0-0

0-0

3-60

SHS

28

16 29-158

164

0-0

1--2

2-64

13-11-0

42-322

Interception Returns-Yards	0.0
	0-0 0-0
Punts (Number-Avg)	2-44.0 0-0.0
Fumbles-Lost	1-0 1-1 1-0 3-25
Penalties-Yards	
Possession Time Third-Down Conversions	18:52 17:08 5 of 8 3 of 5
Fourth-Down Conversions	1 of 1 1 of 2
Four the Down Conversions	1011 1012
Natrona Mustangs	Sheridan Broncs
Rushing No. Gain Loss Net TD Lg Avg	Rushing No. Gain Loss Net TD Lg Avg
BRENTON, Brett 24 102 1 101 1 11 4.2	CUSTIS, Kyle 17 76 0 76 1 20 4.5
SHEPPERSON, R. 2 18 0 18 0 12 9.0	STEEL, Coy 3 37 0 37 0 23 12.3
HARSHMAN, Jesse 8 13 28 -15 0 7 -1.9	BOEDECKÉR, Drew 2 21 0 21 1 14 10.5
	CHRISTENSEN, P. 5 20 0 20 1 7 4.0
Passing C-A-I Yds TD Long Sack	Passing C-A-I Yds TD Long Sack
HARSHMAN, Jesse 10-11-0 77 1 25 3	BOEDECKER, Drew 11-12-0 164 1 45 0
ACRES, Ben 1-1-0 47 1 47 0	WOODWARD, Aaron 0-1-0 0 0 0
Receiving No. Yards TD Long	Receiving No. Yards TD Long
GALLEGOS, M. 5 70 1 47	STEEL, Coy 5 93 0 45
ACRES, Ben 2 36 1 25	CHRISTENSEN, P. 3 50 1 21
BRENTON, Brett 2 14 0 9	SESSIONS, Aaron 1 12 0 12
SHEPPERSON, R. 1 8 0 8	WOODWARD, Aaron 1 12 0 12
Punting No. Yds Avg Long In20 TB	Punting No. Yds Avg Long In20 TB
SHEPPERSON, R. 2 88 44.0 50 0 1	
Donat Datuma - Na Vanda - TD - Laura	Durch Deturned New Yeards TD 1 area
Punt Returns No. Yards TD Long	Punt Returns No. Yards TD Long STEEL, Coy 1 -2 0 0
	31EEL, COV 1 -2 U U
	· , · · · · · ·
Kick Returns No. Yards TD Long	
Kick Returns No. Yards TD Long BRENTON, Brett 2 41 0 21	Kick Returns No. Yards TD Long SESSIONS, Aaron 2 64 0 55
	Kick Returns No. Yards TD Long
BRENTON, Brett 2 41 0 21 GALLEGOS, M. 1 19 0 19	Kick Returns No. Yards TD Long SESSIONS, Aaron 2 64 0 55
BRENTON, Brett 2 41 0 21 GALLEGOS, M. 1 19 0 19	Kick Returns No. Yards TD Long SESSIONS, Aaron 2 64 0 55
BRENTON, Brett 2 41 0 21 GALLEGOS, M. 1 19 0 19 Tackles UA-A Total Sacks TFL	Kick ReturnsNo. YardsTDLongSESSIONS, Aaron264055TacklesUA-ATotalSacksTFL
BRENTON, Brett GALLEGOS, M. 2 41 0 21 Tackles UA-A Total Sacks TFL SLACK, Daniel 3-5 8 0.0 0.0 GALLEGOS, M. 5-2 7 0.0 0.0 SCHALL, David 3-3 6 0.0 0.0	Kick Returns No. Yards TD Long SESSIONS, Aaron 2 64 0 55 Tackles UA-A Total Sacks TFL VELA, Derek 1-6 7 0.0 0.0 AKSAMIT, Jacek 3-3 6 0.0 0.0 MYERS, Max 3-3 6 2.0 3.0
BRENTON, Brett GALLEGOS, M. 2 41 0 21 Tackles UA-A Total Sacks TFL SLACK, Daniel GALLEGOS, M. 3-5 8 0.0 0.0 GALLEGOS, M. 5-2 7 0.0 0.0	Kick ReturnsNo. YardsTD LongSESSIONS, Aaron264055TacklesUA-A Total SacksTFLVELA, Derek1-670.00.0AKSAMIT, Jacek3-360.00.0
BRENTON, Brett 2 41 0 21 GALLEGOS, M. 1 19 0 19 Tackles UA-A Total Sacks TFL SLACK, Daniel 3-5 8 0.0 0.0 GALLEGOS, M. 5-2 7 0.0 0.0 SCHALL, David 3-3 6 0.0 0.0 HARBAUGH, Loga 3-3 6 0.0 0.0	Kick Returns No. Yards TD Long SESSIONS, Aaron 2 64 0 55 Tackles UA-A Total Sacks TFL VELA, Derek 1-6 7 0.0 0.0 AKSAMIT, Jacek 3-3 6 0.0 0.0 MYERS, Max 3-3 6 2.0 3.0 JORGENSON, C. 2-3 5 0.0 0.0
BRENTON, Brett 2 41 0 21 GALLEGOS, M. 1 19 0 19 Tackles UA-A Total Sacks TFL SLACK, Daniel 3-5 8 0.0 0.0 GALLEGOS, M. 5-2 7 0.0 0.0 SCHALL, David 3-3 6 0.0 0.0 HARBAUGH, Loga 3-3 6 0.0 0.0	Kick Returns No. Yards TD Long SESSIONS, Aaron 2 64 0 55 Tackles UA-A Total Sacks TFL VELA, Derek 1-6 7 0.0 0.0 AKSAMIT, Jacek 3-3 6 0.0 0.0 MYERS, Max 3-3 6 2.0 3.0 JORGENSON, C. 2-3 5 0.0 0.0
BRENTON, Brett GALLEGOS, M. 2 41 0 21 GALLEGOS, M. 1 19 0 19 Tackles UA-A Total Sacks TFL SLACK, Daniel 3-5 8 0.0 0.0 GALLEGOS, M. 5-2 7 0.0 0.0 SCHALL, David 3-3 6 0.0 0.0 HARBAUGH, Loga 3-3 6 0.0 0.0 Otr Time Scoring Play 1st 01:06 SHS - CHRISTENSEN, P. 20 yd pass from BOEDECKE	Kick Returns No. Yards TD Long SESSIONS, Aaron 2 64 0 55 Tackles UA-A Total Sacks TFL VELA, Derek 1-6 7 0.0 0.0 AKSAMIT, Jacek 3-3 6 0.0 0.0 MYERS, Max 3-3 6 2.0 3.0 JORGENSON, C. 2-3 5 0.0 0.0 ER, Drew (SMART, Sam kick), 8-80 2:59 0 - 7
BRENTON, Brett GALLEGOS, M. 2 41 0 21 GALLEGOS, M. 1 19 0 19 Tackles UA-A Total Sacks TFL SLACK, Daniel 3-5 8 0.0 0.0 GALLEGOS, M. 5-2 7 0.0 0.0 SCHALL, David 3-3 6 0.0 0.0 HARBAUGH, Loga 3-3 6 0.0 0.0 Otr Time Scoring Play 1st 01:06 SHS - CHRISTENSEN, P. 20 yd pass from BOEDECKE 2nd 08:13 NCHS - BRENTON, Brett 2 yd run (SHER	Kick Returns No. Yards TD Long SESSIONS, Aaron 2 64 0 55 Tackles UA-A Total Sacks TFL VELA, Derek 1-6 7 0.0 0.0 AKSAMIT, Jacek 3-3 6 0.0 0.0 MYERS, Max 3-3 6 2.0 3.0 JORGENSON, C. 2-3 5 0.0 0.0 ER, Drew (SMART, Sam kick), 8-80 2:59 0 - 7 0 - 7 PPERSON, R. kick), 13-77 4:56 7 - 7
BRENTON, Brett GALLEGOS, M. 2 41 0 21 GALLEGOS, M. 1 19 0 19 Tackles UA-A Total Sacks TFL SLACK, Daniel 3-5 8 0.0 0.0 GALLEGOS, M. 5-2 7 0.0 0.0 SCHALL, David 3-3 6 0.0 0.0 HARBAUGH, Loga 3-3 6 0.0 0.0 Otral SHS - CHRISTENSEN, P. 20 yd pass from BOEDECKE 2nd 08: 13 NCHS - BRENTON, Brett 2 yd run (SHEP 2nd) 2nd 08: 13 NCHS - BRENTON, Brett 2 yd run (SHEP 2nd) NCHS - BOEDECKER, Drew 14 yd run (SMEP 2nd)	Kick Returns No. Yards TD Long SESSIONS, Aaron 2 64 0 55 Tackles UA-A Total Sacks TFL VELA, Derek 1-6 7 0.0 0.0 AKSAMIT, Jacek 3-3 6 0.0 0.0 MYERS, Max 3-3 6 2.0 3.0 JORGENSON, C. 2-3 5 0.0 0.0 ER, Drew (SMART, Sam kick), 8-80 2:59 0 - 7 0 - 7 PPERSON, R. kick), 13-77 4:56 7 - 7 MART, Sam kick), 5-36 2:13 7 - 14
BRENTON, Brett GALLEGOS, M. 2 41 0 21 GALLEGOS, M. 1 19 0 19 Tackles UA-A Total Sacks TFL SLACK, Daniel 3-5 8 0.0 0.0 GALLEGOS, M. 5-2 7 0.0 0.0 SCHALL, David 3-3 6 0.0 0.0 HARBAUGH, Loga 3-3 6 0.0 0.0 Otr Time Scoring Play 1st 01:06 SHS - CHRISTENSEN, P. 20 yd pass from BOEDECKE 2nd 08:13 NCHS - BRENTON, Brett 2 yd run (SHEP 05:58 SHS - BOEDECKER, Drew 14 yd run (SM 01:07 SHS - CUSTIS, Kyle 20 yd run (SMART, 3rd 08:08 SHS - CHRISTENSEN, P. 1 yd run (SMART)	Kick Returns No. Yards TD Long SESSIONS, Aaron 2 64 0 55 Tackles UA-A Total Sacks TFL VELA, Derek 1-6 7 0.0 0.0 AKSAMIT, Jacek 3-3 6 0.0 0.0 MYERS, Max 3-3 6 2.0 3.0 JORGENSON, C. 2-3 5 0.0 0.0 ER, Drew (SMART, Sam kick), 8-80 2:59 0 - 7 0 - 7 PPERSON, R. kick), 13-77 4:56 7 - 7 7 MART, Sam kick), 5-36 2:13 7 - 14 Sam kick), 3-68 1:05 7 - 21 RT, Sam kick), 8-29 3:52 7 - 28
BRENTON, Brett GALLEGOS, M. 2 41 0 21 GALLEGOS, M. 1 19 0 19 Tackles UA-A Total Sacks TFL SLACK, Daniel 3-5 8 0.0 0.0 GALLEGOS, M. 5-2 7 0.0 0.0 SCHALL, David 3-3 6 0.0 0.0 HARBAUGH, Loga 3-3 6 0.0 0.0 Otral Sths - CHRISTENSEN, P. 20 yd pass from BOEDECKE 2nd 08: 13 NCHS - BRENTON, Brett 2 yd run (SHEP 2nd) 2nd 08: 13 NCHS - BRENTON, Brett 2 yd run (SMART, 2nd) NCHS - CUSTIS, Kyle 20 yd run (SMART, 2nd)	Kick Returns No. Yards TD Long SESSIONS, Aaron 2 64 0 55 Tackles UA-A Total Sacks TFL VELA, Derek 1-6 7 0.0 0.0 AKSAMIT, Jacek 3-3 6 0.0 0.0 MYERS, Max 3-3 6 2.0 3.0 JORGENSON, C. 2-3 5 0.0 0.0 ER, Drew (SMART, Sam kick), 8-80 2:59 0 - 7 0 - 7 PPERSON, R. kick), 13-77 4:56 7 - 7 7 MART, Sam kick), 5-36 2:13 7 - 14 Sam kick), 3-68 1:05 7 - 21 RT, Sam kick), 8-29 3:52 7 - 28 (SHEPPERSON, R. kick), 10-80 3:09 14 - 28

Play-by-Play Summary (4th quarter) Natrona Mustangs vs Sheridan Broncs (Nov 12, 2016 at Laramie, Wyo.)

2-7 SHS 48 2-7 SHS 48	Start of 4th quarter, clock 12:00. BOEDECKER, Drew pass complete to SESSIONS, Aaron for 36 yards to the NCHS16, 1ST DOWN	SH\$17
1-10 Nchs 16	(UJVARY, Noah).	R18
1-G Nchs 03	SMART, Sam kick attempt good.	
	Sheridan Broncs 35, Natrona Mustangs 21 6 plays, 80 yards, 1:54	
	SMART, Sam kickoff 57 yards to the NCHS3, GALLEGOS, M. return 16 yards to the NCHS19	
NATDONA MUSTAN	(HOLLOWAY, Tyler). GS drive start at 11:30.	
1-10 Nchs 19	BRENTON, Brett rush for 4 yards to the NCHS23 (CUSTIS, Kyle).	
2-6 Nchs 23	HARSHMAN, Jesse pass incomplete to SHEPPERSON, R	
3-6 Nchs 23 4-4 Nchs 25	HARSHMAN, Jesse rush for 2 yards to the NCHS25 (JORGENSON, C.; AKSAMIT, Jacek). SHEPPERSON, R. punt 46 yards to the SHS29, STEEL, Coy return 14 yards to the SHS43	
4 4 NOTS 25	(GRAHAM, Eric).	
CLIEDI DANI DDONICO	3 plays, 6 yards, 1:18	
1-10 SHS 43	S drive start at 10:12. CUSTIS, Kyle rush for 8 yards to the NCHS49 (SMITH, Tanner).	
2-2 Nchs 49		R19
1-10 Nchs 42	, ,	
2-5 Nchs 37 3-3 Nchs 35		SHP20
0 0 110110 00	(UJVARY, Noah).	0.1020
1-10 Nchs 20	, , , , , , , , , , , , , , , , , , , ,	R21
1-G Nchs 08 1-G Nchs 03		
	Sheridan Broncs 42, Natrona Mustangs 21	
	7 plays, 57 yards, 3:43	
	SMART, Sam kickoff 57 yards to the NCHS3, GALLEGOS, M. return 7 yards to the NCHS10 (HOLLOWAY, Tyler).	
	GS drive start at 06:29.	
1-10 Nchs 10	HARSHMAN, Jesse pass intercepted by CUSTIS, Kyle at the NCHS35, CUSTIS, Kyle return 28 yards to the NCHS7 (ROBITAILLE, T.).	
	1 play, 0 yards, 0:12	
	Sidrive start at 06:17.	
1-G Nchs 07		
1-G Nchs 07 1-G Nchs 07 1-G Nchs 03	CUSTIS, Kyle rush for 7 yards to the NCHSO, TOUCHDOWN, clock 06:07.	
1-G Nchs 07	CUSTIS, Kyle rush for 7 yards to the NCHS0, TOUCHDOWN, clock 06:07. SMART, Sam kick attempt good. Sheridan Broncs 49, Natrona Mustangs 21	
1-G Nchs 07	CUSTIS, Kyle rush for 7 yards to the NCHS0, TOUCHDOWN, clock 06:07. SMART, Sam kick attempt good. Sheridan Broncs 49, Natrona Mustangs 21 1 play, 7 yards, 0:18	
1-G Nchs 07 1-G Nchs 03	CUSTIS, Kyle rush for 7 yards to the NCHS0, TOUCHDOWN, clock 06:07. SMART, Sam kick attempt good. Sheridan Broncs 49, Natrona Mustangs 21 1 play, 7 yards, 0:18 SMART, Sam kickoff 53 yards to the NCHS7, BRENTON, Brett return 16 yards to the NCHS23 (CHRISTENSEN, P.; VELA, Derek).	
1-G Nchs 07 1-G Nchs 03 NATRONA MUSTAN	CUSTIS, Kyle rush for 7 yards to the NCHS0, TOUCHDOWN, clock 06:07. SMART, Sam kick attempt good. Sheridan Broncs 49, Natrona Mustangs 21 1 play, 7 yards, 0:18 SMART, Sam kickoff 53 yards to the NCHS7, BRENTON, Brett return 16 yards to the NCHS23 (CHRISTENSEN, P.; VELA, Derek). GS drive start at 05:59.	
1-G Nchs 07 1-G Nchs 03	CUSTIS, Kyle rush for 7 yards to the NCHS0, TOUCHDOWN, clock 06:07. SMART, Sam kick attempt good. Sheridan Broncs 49, Natrona Mustangs 21 1 play, 7 yards, 0:18 SMART, Sam kickoff 53 yards to the NCHS7, BRENTON, Brett return 16 yards to the NCHS23 (CHRISTENSEN, P.; VELA, Derek). GS drive start at 05:59. HARSHMAN, Jesse pass complete to ACRES, Ben for 8 yards to the NCHS31 (AKSAMIT,	
1-G Nchs 07 1-G Nchs 03 NATRONA MUSTAN	CUSTIS, Kyle rush for 7 yards to the NCHS0, TOUCHDOWN, clock 06:07. SMART, Sam kick attempt good. Sheridan Broncs 49, Natrona Mustangs 21 1 play, 7 yards, 0:18 SMART, Sam kickoff 53 yards to the NCHS7, BRENTON, Brett return 16 yards to the NCHS23 (CHRISTENSEN, P.; VELA, Derek). GS drive start at 05:59. HARSHMAN, Jesse pass complete to ACRES, Ben for 8 yards to the NCHS31 (AKSAMIT, Jacek; VELA, Derek). HARSHMAN, Jesse pass complete to ROBITAILLE, T. for 16 yards to the NCHS47, 1ST DOWN NCHS	P19
1-G Nchs 07 1-G Nchs 03 NATRONA MUSTAN 1-10 Nchs 23 2-2 Nchs 31	CUSTIS, Kyle rush for 7 yards to the NCHS0, TOUCHDOWN, clock 06:07. SMART, Sam kick attempt good. Sheridan Broncs 49, Natrona Mustangs 21 1 play, 7 yards, 0:18 SMART, Sam kickoff 53 yards to the NCHS7, BRENTON, Brett return 16 yards to the NCHS23 (CHRISTENSEN, P.; VELA, Derek). GS drive start at 05:59. HARSHMAN, Jesse pass complete to ACRES, Ben for 8 yards to the NCHS31 (AKSAMIT, Jacek; VELA, Derek). HARSHMAN, Jesse pass complete to ROBITAILLE, T. for 16 yards to the NCHS47, 1ST DOWN NCHS (AKSAMIT, Jacek).	
1-G Nchs 07 1-G Nchs 03 NATRONA MUSTAN 1-10 Nchs 23	CUSTIS, Kyle rush for 7 yards to the NCHS0, TOUCHDOWN, clock 06:07. SMART, Sam kick attempt good. Sheridan Broncs 49, Natrona Mustangs 21 1 play, 7 yards, 0:18 SMART, Sam kickoff 53 yards to the NCHS7, BRENTON, Brett return 16 yards to the NCHS23 (CHRISTENSEN, P.; VELA, Derek). GS drive start at 05:59. HARSHMAN, Jesse pass complete to ACRES, Ben for 8 yards to the NCHS31 (AKSAMIT, Jacek; VELA, Derek). HARSHMAN, Jesse pass complete to ROBITAILLE, T. for 16 yards to the NCHS47, 1ST DOWN NCHS	P19 P20
1-G Nchs 07 1-G Nchs 03 NATRONA MUSTAN 1-10 Nchs 23 2-2 Nchs 31 1-10 Nchs 47 1-10 SHS 43	CUSTIS, Kyle rush for 7 yards to the NCHS0, TOUCHDOWN, clock 06:07. SMART, Sam kick attempt good. Sheridan Broncs 49, Natrona Mustangs 21 1 play, 7 yards, 0:18 SMART, Sam kickoff 53 yards to the NCHS7, BRENTON, Brett return 16 yards to the NCHS23 (CHRISTENSEN, P.; VELA, Derek). GS drive start at 05:59. HARSHMAN, Jesse pass complete to ACRES, Ben for 8 yards to the NCHS31 (AKSAMIT, Jacek; VELA, Derek). HARSHMAN, Jesse pass complete to ROBITAILLE, T. for 16 yards to the NCHS47, 1ST DOWN NCHS (AKSAMIT, Jacek). HARSHMAN, Jesse pass complete to ACRES, Ben for 10 yards to the SHS43, 1ST DOWN NCHS (BOEDECKER, Drew). BRENTON, Brett rush for 9 yards to the SHS34 (VELA, Derek).	P20
1-G Nchs 07 1-G Nchs 03 NATRONA MUSTAN 1-10 Nchs 23 2-2 Nchs 31 1-10 Nchs 47	CUSTIS, Kyle rush for 7 yards to the NCHS0, TOUCHDOWN, clock 06:07. SMART, Sam kick attempt good. Sheridan Broncs 49, Natrona Mustangs 21 1 play, 7 yards, 0:18 SMART, Sam kickoff 53 yards to the NCHS7, BRENTON, Brett return 16 yards to the NCHS23 (CHRISTENSEN, P.; VELA, Derek). GS drive start at 05:59. HARSHMAN, Jesse pass complete to ACRES, Ben for 8 yards to the NCHS31 (AKSAMIT, Jacek; VELA, Derek). HARSHMAN, Jesse pass complete to ROBITAILLE, T. for 16 yards to the NCHS47, 1ST DOWN NCHS (AKSAMIT, Jacek). HARSHMAN, Jesse pass complete to ACRES, Ben for 10 yards to the SHS43, 1ST DOWN NCHS (BOEDECKER, Drew). BRENTON, Brett rush for 9 yards to the SHS34 (VELA, Derek). BRENTON, Brett rush for 1 yard to the SHS33, 1ST DOWN NCHS (HOLLOWAY, Tyler; BROOKS,	
1-G Nchs 07 1-G Nchs 03 NATRONA MUSTAN 1-10 Nchs 23 2-2 Nchs 31 1-10 Nchs 47 1-10 SHS 43	CUSTIS, Kyle rush for 7 yards to the NCHS0, TOUCHDOWN, clock 06:07. SMART, Sam kick attempt good. Sheridan Broncs 49, Natrona Mustangs 21 1 play, 7 yards, 0:18 SMART, Sam kickoff 53 yards to the NCHS7, BRENTON, Brett return 16 yards to the NCHS23 (CHRISTENSEN, P.; VELA, Derek). GS drive start at 05:59. HARSHMAN, Jesse pass complete to ACRES, Ben for 8 yards to the NCHS31 (AKSAMIT, Jacek; VELA, Derek). HARSHMAN, Jesse pass complete to ROBITAILLE, T. for 16 yards to the NCHS47, 1ST DOWN NCHS (AKSAMIT, Jacek). HARSHMAN, Jesse pass complete to ACRES, Ben for 10 yards to the SHS43, 1ST DOWN NCHS (BOEDECKER, Drew). BRENTON, Brett rush for 9 yards to the SHS34 (VELA, Derek).	P20
1-G Nchs 07 1-G Nchs 03 NATRONA MUSTAN 1-10 Nchs 23 2-2 Nchs 31 1-10 Nchs 47 1-10 SHS 43 2-1 SHS 34 1-10 SHS 33 2-10 SHS 33	CUSTIS, Kyle rush for 7 yards to the NCHS0, TOUCHDOWN, clock 06:07. SMART, Sam kick attempt good. Sheridan Broncs 49, Natrona Mustangs 21 1 play, 7 yards, 0:18 SMART, Sam kickoff 53 yards to the NCHS7, BRENTON, Brett return 16 yards to the NCHS23 (CHRISTENSEN, P.; VELA, Derek). GS drive start at 05:59. HARSHMAN, Jesse pass complete to ACRES, Ben for 8 yards to the NCHS31 (AKSAMIT, Jacek; VELA, Derek). HARSHMAN, Jesse pass complete to ROBITAILLE, T. for 16 yards to the NCHS47, 1ST DOWN NCHS (AKSAMIT, Jacek). HARSHMAN, Jesse pass complete to ACRES, Ben for 10 yards to the SHS43, 1ST DOWN NCHS (BOEDECKER, Drew). BRENTON, Brett rush for 9 yards to the SHS34 (VELA, Derek). BRENTON, Brett rush for 1 yard to the SHS33, 1ST DOWN NCHS (HOLLOWAY, Tyler; BROOKS, Quinton). HARSHMAN, Jesse pass incomplete to ROBITAILLE, T HARSHMAN, Jesse rush for 6 yards to the SHS27 (HALLAM, Jacob).	P20 R21
1-G Nchs 07 1-G Nchs 03 NATRONA MUSTAN 1-10 Nchs 23 2-2 Nchs 31 1-10 Nchs 47 1-10 SHS 43 2-1 SHS 34 1-10 SHS 33	CUSTIS, Kyle rush for 7 yards to the NCHS0, TOUCHDOWN, clock 06:07. SMART, Sam kick attempt good. Sheridan Broncs 49, Natrona Mustangs 21 1 play, 7 yards, 0:18 SMART, Sam kickoff 53 yards to the NCHS7, BRENTON, Brett return 16 yards to the NCHS23 (CHRISTENSEN, P.; VELA, Derek). GS drive start at 05:59. HARSHMAN, Jesse pass complete to ACRES, Ben for 8 yards to the NCHS31 (AKSAMIT, Jacek; VELA, Derek). HARSHMAN, Jesse pass complete to ROBITAILLE, T. for 16 yards to the NCHS47, 1ST DOWN NCHS (AKSAMIT, Jacek). HARSHMAN, Jesse pass complete to ACRES, Ben for 10 yards to the SHS43, 1ST DOWN NCHS (BOEDECKER, Drew). BRENTON, Brett rush for 9 yards to the SHS34 (VELA, Derek). BRENTON, Brett rush for 1 yard to the SHS33, 1ST DOWN NCHS (HOLLOWAY, Tyler; BROOKS, Quinton). HARSHMAN, Jesse pass incomplete to ROBITAILLE, T HARSHMAN, Jesse pass complete to ACRES, Ben for 14 yards to the SHS13, 1ST DOWN NCHS	P20
1-G Nchs 07 1-G Nchs 03 NATRONA MUSTAN 1-10 Nchs 23 2-2 Nchs 31 1-10 Nchs 47 1-10 SHS 43 2-1 SHS 34 1-10 SHS 33 2-10 SHS 33	CUSTIS, Kyle rush for 7 yards to the NCHS0, TOUCHDOWN, clock 06:07. SMART, Sam kick attempt good. Sheridan Broncs 49, Natrona Mustangs 21 1 play, 7 yards, 0:18 SMART, Sam kickoff 53 yards to the NCHS7, BRENTON, Brett return 16 yards to the NCHS23 (CHRISTENSEN, P.; VELA, Derek). GS drive start at 05:59. HARSHMAN, Jesse pass complete to ACRES, Ben for 8 yards to the NCHS31 (AKSAMIT, Jacek; VELA, Derek). HARSHMAN, Jesse pass complete to ROBITAILLE, T. for 16 yards to the NCHS47, 1ST DOWN NCHS (AKSAMIT, Jacek). HARSHMAN, Jesse pass complete to ACRES, Ben for 10 yards to the SHS43, 1ST DOWN NCHS (BOEDECKER, Drew). BRENTON, Brett rush for 9 yards to the SHS34 (VELA, Derek). BRENTON, Brett rush for 1 yard to the SHS33, 1ST DOWN NCHS (HOLLOWAY, Tyler; BROOKS, Quinton). HARSHMAN, Jesse pass incomplete to ROBITAILLE, T HARSHMAN, Jesse rush for 6 yards to the SHS27 (HALLAM, Jacob).	P20 R21
1-G Nchs 07 1-G Nchs 03 NATRONA MUSTAN 1-10 Nchs 23 2-2 Nchs 31 1-10 Nchs 47 1-10 SHS 43 2-1 SHS 34 1-10 SHS 33 2-10 SHS 33 3-4 SHS 27 1-10 SHS 13 2-2 SHS 05	CUSTIS, Kyle rush for 7 yards to the NCHS0, TOUCHDOWN, clock 06:07. SMART, Sam kick attempt good. Sheridan Broncs 49, Natrona Mustangs 21 1 play, 7 yards, 0:18 SMART, Sam kickoff 53 yards to the NCHS7, BRENTON, Brett return 16 yards to the NCHS23 (CHRISTENSEN, P.; VELA, Derek). GS drive start at 05:59. HARSHMAN, Jesse pass complete to ACRES, Ben for 8 yards to the NCHS31 (AKSAMIT, Jacek; VELA, Derek). HARSHMAN, Jesse pass complete to ROBITAILLE, T. for 16 yards to the NCHS47, 1ST DOWN NCHS (AKSAMIT, Jacek). HARSHMAN, Jesse pass complete to ACRES, Ben for 10 yards to the SHS43, 1ST DOWN NCHS (BOEDECKER, Drew). BRENTON, Brett rush for 9 yards to the SHS34 (VELA, Derek). BRENTON, Brett rush for 1 yard to the SHS33, 1ST DOWN NCHS (HOLLOWAY, Tyler; BROOKS, Quinton). HARSHMAN, Jesse pass incomplete to ROBITAILLE, T HARSHMAN, Jesse pass complete to ACRES, Ben for 14 yards to the SHS13, 1ST DOWN NCHS (VELA, Derek). BRENTON, Brett rush for 8 yards to the SHS5 (CHRISTENSEN, P.). BRENTON, Brett rush for 1 yard to the SHS4 (HOLLOWAY, Tyler).	P20 R21
1-G Nchs 07 1-G Nchs 03 NATRONA MUSTAN 1-10 Nchs 23 2-2 Nchs 31 1-10 Nchs 47 1-10 SHS 43 2-1 SHS 34 1-10 SHS 33 2-10 SHS 33 3-4 SHS 27 1-10 SHS 13 2-2 SHS 05 3-1 SHS 04	CUSTIS, Kyle rush for 7 yards to the NCHS0, TOUCHDOWN, clock 06:07. SMART, Sam kick attempt good. Sheridan Broncs 49, Natrona Mustangs 21 1 play, 7 yards, 0:18 SMART, Sam kickoff 53 yards to the NCHS7, BRENTON, Brett return 16 yards to the NCHS23 (CHRISTENSEN, P.; VELA, Derek). GS drive start at 05:59. HARSHMAN, Jesse pass complete to ACRES, Ben for 8 yards to the NCHS31 (AKSAMIT, Jacek; VELA, Derek). HARSHMAN, Jesse pass complete to ROBITAILLE, T. for 16 yards to the NCHS47, 1ST DOWN NCHS (AKSAMIT, Jacek). HARSHMAN, Jesse pass complete to ACRES, Ben for 10 yards to the SHS43, 1ST DOWN NCHS (BOEDECKER, Drew). BRENTON, Brett rush for 9 yards to the SHS34 (VELA, Derek). BRENTON, Brett rush for 1 yard to the SHS33, 1ST DOWN NCHS (HOLLOWAY, Tyler; BROOKS, Quinton). HARSHMAN, Jesse pass incomplete to ROBITAILLE, T HARSHMAN, Jesse pass complete to ACRES, Ben for 14 yards to the SHS13, 1ST DOWN NCHS (VELA, Derek). BRENTON, Brett rush for 8 yards to the SHS27 (HALLAM, Jacob). HARSHMAN, Jesse pass complete to ACRES, Ben for 14 yards to the SHS13, 1ST DOWN NCHS (VELA, Derek). BRENTON, Brett rush for 8 yards to the SHS5 (CHRISTENSEN, P.). BRENTON, Brett rush for 1 yard to the SHS4 (HOLLOWAY, Tyler). HARSHMAN, Jesse pass incomplete to ACRES, Ben (JORGENSON, C.).	P20 R21 P22
1-G Nchs 07 1-G Nchs 03 NATRONA MUSTAN 1-10 Nchs 23 2-2 Nchs 31 1-10 Nchs 47 1-10 SHS 43 2-1 SHS 34 1-10 SHS 33 2-10 SHS 33 3-4 SHS 27 1-10 SHS 13 2-2 SHS 05	CUSTIS, Kyle rush for 7 yards to the NCHS0, TOUCHDOWN, clock 06:07. SMART, Sam kick attempt good. Sheridan Broncs 49, Natrona Mustangs 21 1 play, 7 yards, 0:18 SMART, Sam kickoff 53 yards to the NCHS7, BRENTON, Brett return 16 yards to the NCHS23 (CHRISTENSEN, P.; VELA, Derek). GS drive start at 05:59. HARSHMAN, Jesse pass complete to ACRES, Ben for 8 yards to the NCHS31 (AKSAMIT, Jacek; VELA, Derek). HARSHMAN, Jesse pass complete to ROBITAILLE, T. for 16 yards to the NCHS47, 1ST DOWN NCHS (AKSAMIT, Jacek). HARSHMAN, Jesse pass complete to ACRES, Ben for 10 yards to the SHS43, 1ST DOWN NCHS (BOEDECKER, Drew). BRENTON, Brett rush for 9 yards to the SHS34 (VELA, Derek). BRENTON, Brett rush for 1 yard to the SHS33, 1ST DOWN NCHS (HOLLOWAY, Tyler; BROOKS, Quinton). HARSHMAN, Jesse pass incomplete to ROBITAILLE, T HARSHMAN, Jesse pass complete to ACRES, Ben for 14 yards to the SHS13, 1ST DOWN NCHS (VELA, Derek). BRENTON, Brett rush for 8 yards to the SHS5 (CHRISTENSEN, P.). BRENTON, Brett rush for 1 yard to the SHS4 (HOLLOWAY, Tyler).	P20 R21
1-G Nchs 07 1-G Nchs 03 NATRONA MUSTAN 1-10 Nchs 23 2-2 Nchs 31 1-10 Nchs 47 1-10 SHS 43 2-1 SHS 34 1-10 SHS 33 2-10 SHS 33 3-4 SHS 27 1-10 SHS 13 2-2 SHS 05 3-1 SHS 04 4-1 SHS 04	CUSTIS, Kyle rush for 7 yards to the NCHS0, TOUCHDOWN, clock 06:07. SMART, Sam kick attempt good. Sheridan Broncs 49, Natrona Mustangs 21 1 play, 7 yards, 0:18 SMART, Sam kickoff 53 yards to the NCHS7, BRENTON, Brett return 16 yards to the NCHS23 (CHRISTENSEN, P.; VELA, Derek). GS drive start at 05:59. HARSHMAN, Jesse pass complete to ACRES, Ben for 8 yards to the NCHS31 (AKSAMIT, Jacek; VELA, Derek). HARSHMAN, Jesse pass complete to ROBITAILLE, T. for 16 yards to the NCHS47, 1ST DOWN NCHS (AKSAMIT, Jacek). HARSHMAN, Jesse pass complete to ACRES, Ben for 10 yards to the SHS43, 1ST DOWN NCHS (BOEDECKER, Drew). BRENTON, Brett rush for 9 yards to the SHS34 (VELA, Derek). BRENTON, Brett rush for 1 yard to the SHS33, 1ST DOWN NCHS (HOLLOWAY, Tyler; BROOKS, Quinton). HARSHMAN, Jesse pass incomplete to ROBITAILLE, T HARSHMAN, Jesse pass complete to ACRES, Ben for 14 yards to the SHS13, 1ST DOWN NCHS (VELA, Derek). BRENTON, Brett rush for 6 yards to the SHS27 (HALLAM, Jacob). HARSHMAN, Jesse pass complete to ACRES, Ben for 14 yards to the SHS13, 1ST DOWN NCHS (VELA, Derek). BRENTON, Brett rush for 8 yards to the SHS5 (CHRISTENSEN, P.). BRENTON, Brett rush for 1 yard to the SHS4 (HOLLOWAY, Tyler). HARSHMAN, Jesse pass incomplete to ACRES, Ben (JORGENSON, C.). HARSHMAN, Jesse rush for 2 yards to the SHS2, 1ST DOWN NCHS (MYERS, Max). BRENTON, Brett rush for 2 yards to the SHS0, TOUCHDOWN, clock 02:45. SHEPPERSON, R. kick attempt good.	P20 R21 P22
1-G Nchs 07 1-G Nchs 03 NATRONA MUSTAN 1-10 Nchs 23 2-2 Nchs 31 1-10 Nchs 47 1-10 SHS 43 2-1 SHS 34 1-10 SHS 33 2-10 SHS 33 3-4 SHS 27 1-10 SHS 13 2-2 SHS 05 3-1 SHS 04 4-1 SHS 04 1-G SHS 02	CUSTIS, Kyle rush for 7 yards to the NCHS0, TOUCHDOWN, clock 06:07. SMART, Sam kick attempt good. Sheridan Broncs 49, Natrona Mustangs 21 1 play, 7 yards, 0:18 SMART, Sam kickoff 53 yards to the NCHS7, BRENTON, Brett return 16 yards to the NCHS23 (CHRISTENSEN, P.; VELA, Derek). GS drive start at 05:59. HARSHMAN, Jesse pass complete to ACRES, Ben for 8 yards to the NCHS31 (AKSAMIT, Jacek; VELA, Derek). HARSHMAN, Jesse pass complete to ROBITAILLE, T. for 16 yards to the NCHS47, 1ST DOWN NCHS (AKSAMIT, Jacek). HARSHMAN, Jesse pass complete to ACRES, Ben for 10 yards to the SHS43, 1ST DOWN NCHS (BOEDECKER, Drew). BRENTON, Brett rush for 9 yards to the SHS34 (VELA, Derek). BRENTON, Brett rush for 1 yard to the SHS33, 1ST DOWN NCHS (HOLLOWAY, Tyler; BROOKS, Quinton). HARSHMAN, Jesse pass incomplete to ROBITAILLE, T HARSHMAN, Jesse pass complete to ACRES, Ben for 14 yards to the SHS13, 1ST DOWN NCHS (VELA, Derek). BRENTON, Brett rush for 8 yards to the SHS27 (HALLAM, Jacob). HARSHMAN, Jesse pass complete to ACRES, Ben for 14 yards to the SHS13, 1ST DOWN NCHS (VELA, Derek). BRENTON, Brett rush for 8 yards to the SHS5 (CHRISTENSEN, P.). BRENTON, Brett rush for 1 yard to the SHS4 (HOLLOWAY, Tyler). HARSHMAN, Jesse pass incomplete to ACRES, Ben (JORGENSON, C.). HARSHMAN, Jesse rush for 2 yards to the SHS2, 1ST DOWN NCHS (MYERS, Max). BRENTON, Brett rush for 2 yards to the SHS0, TOUCHDOWN, clock 02:45.	P20 R21 P22
1-G Nchs 07 1-G Nchs 03 NATRONA MUSTAN 1-10 Nchs 23 2-2 Nchs 31 1-10 Nchs 47 1-10 SHS 43 2-1 SHS 34 1-10 SHS 33 2-10 SHS 33 3-4 SHS 27 1-10 SHS 13 2-2 SHS 05 3-1 SHS 04 4-1 SHS 04 1-G SHS 02 1-G SHS 03	CUSTIS, Kyle rush for 7 yards to the NCHSO, TOUCHDOWN, clock 06:07. SMART, Sam kick attempt good. Sheridan Broncs 49, Natrona Mustangs 21 1 play, 7 yards, 0:18 SMART, Sam kickoff 53 yards to the NCHS7, BRENTON, Brett return 16 yards to the NCHS23 (CHRISTENSEN, P.; VELA, Derek). GS drive start at 05:59. HARSHMAN, Jesse pass complete to ACRES, Ben for 8 yards to the NCHS47, 1ST DOWN NCHS (AKSAMIT, Jacek; VELA, Derek). HARSHMAN, Jesse pass complete to ROBITAILLE, T. for 16 yards to the NCHS47, 1ST DOWN NCHS (AKSAMIT, Jacek). HARSHMAN, Jesse pass complete to ACRES, Ben for 10 yards to the SHS43, 1ST DOWN NCHS (BOEDECKER, Drew). BRENTON, Brett rush for 9 yards to the SHS34 (VELA, Derek). BRENTON, Brett rush for 1 yard to the SHS33, 1ST DOWN NCHS (HOLLOWAY, Tyler; BROOKS, Quinton). HARSHMAN, Jesse pass incomplete to ROBITAILLE, T HARSHMAN, Jesse pass complete to ACRES, Ben for 14 yards to the SHS13, 1ST DOWN NCHS (VELA, Derek). BRENTON, Brett rush for 8 yards to the SHS27 (HALLAM, Jacob). HARSHMAN, Jesse pass complete to ACRES, Ben for 14 yards to the SHS13, 1ST DOWN NCHS (VELA, Derek). BRENTON, Brett rush for 8 yards to the SHS5 (CHRISTENSEN, P.). BRENTON, Brett rush for 1 yard to the SHS4 (HOLLOWAY, Tyler). HARSHMAN, Jesse pass incomplete to ACRES, Ben for 14 yards to the SHS13, 1ST DOWN NCHS (MYERS, Max). BRENTON, Brett rush for 2 yards to the SHS2, 1ST DOWN NCHS (MYERS, Max). BRENTON, Brett rush for 2 yards to the SHS2, 1ST DOWN NCHS (MYERS, Max). BRENTON, Brett rush for 2 yards to the SHS2, 1ST DOWN NCHS (MYERS, Max). BRENTON, Brett rush for 2 yards to the SHS0, TOUCHDOWN, clock 02:45. SHEPPERSON, R. kick attempt good. Sheridan Broncs 49, Natrona Mustangs 28 13 plays, 77 yards, 3:15 SHEPPERSON, R. kickoff 13 yards to the SHS47, VIGIL, Blake return 0 yards to the SHS47.	P20 R21 P22
1-G Nchs 07 1-G Nchs 03 NATRONA MUSTAN 1-10 Nchs 23 2-2 Nchs 31 1-10 Nchs 47 1-10 SHS 43 2-1 SHS 34 1-10 SHS 33 2-10 SHS 33 3-4 SHS 27 1-10 SHS 13 2-2 SHS 05 3-1 SHS 04 4-1 SHS 04 1-G SHS 02 1-G SHS 03 SHERI DAN BRONCS	CUSTIS, Kyle rush for 7 yards to the NCHSO, TOUCHDOWN, clock 06:07. SMART, Sam kick attempt good. Sheridan Broncs 49, Natrona Mustangs 21 1 play, 7 yards, 0:18 SMART, Sam kickoff 53 yards to the NCHS7, BRENTON, Brett return 16 yards to the NCHS23 (CHRISTENSEN, P.; VELA, Derek). GS drive start at 05:59. HARSHMAN, Jesse pass complete to ACRES, Ben for 8 yards to the NCHS31 (AKSAMIT, Jacek; VELA, Derek). HARSHMAN, Jesse pass complete to ROBITAILLE, T. for 16 yards to the NCHS47, 1ST DOWN NCHS (AKSAMIT, Jacek). HARSHMAN, Jesse pass complete to ACRES, Ben for 10 yards to the SHS43, 1ST DOWN NCHS (BOEDECKER, Drew). BRENTON, Brett rush for 9 yards to the SHS34 (VELA, Derek). BRENTON, Brett rush for 1 yard to the SHS33, 1ST DOWN NCHS (HOLLOWAY, Tyler; BROOKS, Quinton). HARSHMAN, Jesse pass incomplete to ROBITAILLE, T HARSHMAN, Jesse pass incomplete to ROBITAILLE, T HARSHMAN, Jesse pass complete to ACRES, Ben for 14 yards to the SHS13, 1ST DOWN NCHS (VELA, Derek). BRENTON, Brett rush for 6 yards to the SHS27 (HALLAM, Jacob). HARSHMAN, Jesse pass incomplete to ACRES, Ben for 14 yards to the SHS13, 1ST DOWN NCHS (VELA, Derek). BRENTON, Brett rush for 8 yards to the SHS4 (HOLLOWAY, Tyler). HARSHMAN, Jesse pass incomplete to ACRES, Ben (JORGENSON, C.). HARSHMAN, Jesse rush for 2 yards to the SHS4 (HOLLOWAY, Tyler). HARSHMAN, Jesse rush for 2 yards to the SHS4, 1ST DOWN NCHS (MYERS, Max). BRENTON, Brett rush for 2 yards to the SHS2, 1ST DOWN NCHS (MYERS, Max). BRENTON, Brett rush for 2 yards to the SHS2, 1ST DOWN NCHS (MYERS, Max). BRENTON, Brett rush for 2 yards to the SHS0, TOUCHDOWN, clock 02:45. SHEPPERSON, R. kick attempt good. Sheridan Broncs 49, Natrona Mustangs 28 13 plays, 77 yards, 3:15 SHEPPERSON, R. kickoff 13 yards to the SHS47, VIGIL, Blake return 0 yards to the SHS47.	P20 R21 P22 R23
1-G Nchs 07 1-G Nchs 03 NATRONA MUSTAN 1-10 Nchs 23 2-2 Nchs 31 1-10 Nchs 47 1-10 SHS 43 2-1 SHS 34 1-10 SHS 33 2-10 SHS 33 3-4 SHS 27 1-10 SHS 13 2-2 SHS 05 3-1 SHS 04 4-1 SHS 04 1-G SHS 02 1-G SHS 03	CUSTIS, Kyle rush for 7 yards to the NCHSO, TOUCHDOWN, clock 06:07. SMART, Sam kick attempt good. Sheridan Broncs 49, Natrona Mustangs 21 1 play, 7 yards, 0:18 SMART, Sam kickoff 53 yards to the NCHS7, BRENTON, Brett return 16 yards to the NCHS23 (CHRISTENSEN, P.; VELA, Derek). GS drive start at 05:59. HARSHMAN, Jesse pass complete to ACRES, Ben for 8 yards to the NCHS31 (AKSAMIT, Jacek; VELA, Derek). HARSHMAN, Jesse pass complete to ROBITAILLE, T. for 16 yards to the NCHS47, 1ST DOWN NCHS (AKSAMIT, Jacek). HARSHMAN, Jesse pass complete to ACRES, Ben for 10 yards to the SHS43, 1ST DOWN NCHS (BOEDECKER, Drew). BRENTON, Brett rush for 9 yards to the SHS34 (VELA, Derek). BRENTON, Brett rush for 1 yard to the SHS33, 1ST DOWN NCHS (HOLLOWAY, Tyler; BROOKS, Quinton). HARSHMAN, Jesse pass incomplete to ROBITAILLE, T. HARSHMAN, Jesse pass complete to ACRES, Ben for 14 yards to the SHS13, 1ST DOWN NCHS (VELA, Derek). BRENTON, Brett rush for 6 yards to the SHS27 (HALLAM, Jacob). HARSHMAN, Jesse pass incomplete to ACRES, Ben for 14 yards to the SHS13, 1ST DOWN NCHS (VELA, Derek). BRENTON, Brett rush for 8 yards to the SHS5 (CHRISTENSEN, P.). BRENTON, Brett rush for 1 yard to the SHS4 (HOLLOWAY, Tyler). HARSHMAN, Jesse pass incomplete to ACRES, Ben (JORGENSON, C.). HARSHMAN, Jesse pass incomplete to ACRES, Ben (JORGENSON, C.). HARSHMAN, Jesse pass incomplete to ACRES, Ben (JORGENSON, C.). HARSHMAN, Jesse pass incomplete to ACRES, Ben (JORGENSON, C.). HARSHMAN, Jesse pass incomplete to ACRES, Ben (JORGENSON, C.). HARSHMAN, Jesse pass incomplete to ACRES, Ben (JORGENSON, C.). HARSHMAN, Jesse pass incomplete to ACRES, Ben (JORGENSON, C.). HARSHMAN, Jesse pass incomplete to ACRES, Ben (JORGENSON, C.). HARSHMAN, Jesse pass incomplete to ACRES, Ben (JORGENSON, C.). HARSHMAN, Jesse pass to the SHS4, 1ST DOWN NCHS (MYERS, Max). BRENTON, Brett rush for 2 yards to the SHS4, 1ST DOWN SHS (SLACK, Daniel). CUSTIS, Kyle rush for 1 yard to the NCHS37 (SLACK, Daniel).	P20 R21 P22

Play-by-Play Summary (4th quarter) Natrona Mustangs vs Sheridan Broncs (Nov 12, 2016 at Laramie, Wyo.)

1-G Nchs 0	3 SMART, Sam kick attempt good.										
	Sheridan Broncs 56, Natrona Mustangs 28										
	3 plays, 53 yards, 1:35										
	SMART, Sam kickoff 57 yards to the NCHS3, LANCE, William return 19 yards to the NCHS22										
(HEYNEMAN, Quinn; CHRISTENSEN, P.).											
NATRONA MUSTAN	NGS drive start at 01:09.										
1-10 Nchs 22	HARSHMAN, Jesse pass complete to LANCE, William for 12 yards to the NCHS34, 1ST DOWN NCHS	P24									
	(HOLLOWAY, Tyler).										
1-10 Nchs 34	HARSHMAN, Jesse pass incomplete to HARBAUGH, Logan.										
2-10 Nchs 34	HARSHMAN, Jesse sacked for loss of 6 yards to the NCHS28 (JORGENSON, Will).										
3-16 Nchs 28	LANCE, William rush for 20 yards to the NCHS48, 1ST DOWN NCHS (ROMA, Matthew).	R25									
1-10 Nchs 48	HARSHMAN, Jesse pass incomplete to HARBAUGH, Logan.										
2-10 Nchs 48	HARSHMAN, Jesse pass incomplete to GALLEGOS, M										
3-10 Nchs 48	HARSHMAN, Jesse pass incomplete to GALLEGOS, M										
4-10 Nchs 48	HARSHMAN, Jesse pass incomplete to ACRES, Ben.										
	8 plays, 26 yards, 1:09										

SHERI DAN BRONCS drive start at 00:00.

End of game, clock 00:00. FINAL SCORE: Sheridan Broncs 56, Natrona Mustangs 28

		Time		1st D	owns	5	Conver	rsions			
Quarter Summary	Score	Poss	R	Р	X	Т	3rd	4th	Rushing	Passing	Penalties
Natrona Mustangs	7	05:54	3	4	0	7	2-5	1-2	11-49	5-14-1-60	0-0
Sheridan Broncs	28	06:06	5	2	0	7	1-1	0-0	11-118	2-2-0-51	0-0

Quickie Statistics (4th quarter) Natrona Mustangs vs Sheridan Broncs (Nov 12, 2016 at Laramie, Wyo.)

NCHS

28

56

	30010	20	00				
	FIRST DOWNS	25	23				
	RUSHES-YARDS (NET)	45-153	40-276				
	PASSING YDS (NET)	184	215				
	Passes Att-Comp-Int	26-16-1	15-13-0				
	TOTAL OFFENSE PLAYS-YARD	OS 71-337	55-491				
	Fumble Returns-Yards	0-0	0-0				
	Punt Returns-Yards	0-0	2-12				
	Kickoff Returns-Yards	7-118	3-64				
	Interception Returns-Yards	0-0	1-28				
	Punts (Number-Avg)	3-44.7	0-0.0				
	Fumbles-Lost	1-0	1-1				
	Penalties-Yards	1-0	3-25				
	Possession Time	24:46	23:14				
	Third-Down Conversions	7 of 13	4 of 6				
	Fourth-Down Conversions	2 of 3	1 of 2				
gs		Sheridan Broncs	6				
_	ain Loss Net TD Lg Avg	Rushing	No. Gain L	oss Ne	4 TD	La	Δνα
	27 1 126 2 11 4.2	CUSTIS, Kyle	25 159				6.4
	20 0 20 0 20 20.0	BOEDECKER, Drew			1 2		10.2
	18 0 18 0 12 9.0	STEEL, Coy	3 37				12.3
12	23 34 -11 0 7 -0.9	CHRISTENSEN, P.	5 20	0 2	0 1	7	4.0
C-A-	-I Yds TD Long Sack	Passing	C-A-I	Yds 7	ΓD Lo	ng	Sack
15-25		BOEDECKER, Drew	13-14-0	215	1	45	0
1-1-	0 47 1 47 0	WOODWARD, Aaron	0-1-0	0	0	0	0
	Yards TD Long	Receiving	No. Yard	ls TD	Long	1	
5	70 1 47	STEEL, Coy		93 0	45		
5	68 1 25	CHRISTENSEN, P.	4 6	5 1	21	ĺ	

ACRES, Ben	5	68	1	25		CHRISTENSEN, P.
BRENTON, Brett	2	14	0	9		SESSIONS, Aaron
ROBITAILLE, T.	1	16	0	16		WOODWARD, Aaron
•						,
Punting	No.	Yds A	Avg Lo	ng In2	0 TB	Punting
SHEPPERSON, R.	3	134 4	4.7	50	0 1	

Score

Natrona Mustangs

Rushing

<u>Passing</u>

ACRES, Ben

Receiving

GALLEGOS, M. ACRES, Ben

BRENTON, Brett

LANCE, William

SHEPPERSON, R.

HARSHMAN, Jesse

HARSHMAN, Jesse

			_	_		
Punting	No.	Yds	Avg	Long	In20	TB

48

12

0

0

36

12

2

1

Punt Returns	No. Y	'ards	TD	Long		Punt Returns STEEL, Coy	No.	Yards 12	TD 0	Long 14	
Kick Returns GALLEGOS, M. BRENTON, Brett	No. Y	<u>'ards</u> 42 57	TD 0 0	Long 19 21		Kick Returns SESSIONS, Aaron VIGIL, Blake	No. 2 1	Yards 64 0	TD 0 0	Long 55 0	
Tackles SLACK, Daniel GALLEGOS, M.	UA-A 5-5 5-2	Total 10 7		0.0 0.0	TFL 0.0 0.0	Tackles VELA, Derek AKSAMIT, Jacek	UA-A 3-8 4-5	Total 11 9		0.0 0.0	TFL 0.0 0.0

Qtr	Time	Scoring Play	V-H
1st	01:06	SHS - CHRISTENSEN, P. 20 yd pass from BOEDECKER, Drew (SMART, Sam kick), 8-80 2:59	0 - 7
2nd	08:13	NCHS - BRENTON, Brett 2 yd run (SHEPPERSON, R. kick), 13-77 4:56	7 - 7
	05:58	SHS - BOEDECKER, Drew 14 yd run (SMART, Sam kick), 5-36 2:13	7 - 14
	01:07	SHS - CUSTIS, Kyle 20 yd run (SMART, Sam kick), 3-68 1:05	7 - 21
3rd	08:08	SHS - CHRISTENSEN, P. 1 yd run (SMART, Sam kick), 8-29 3:52	7 - 28
	04:59	NCHS - GALLEGOS, M. 47 yd pass from ACRES, Ben (SHEPPERSON, R. kick), 10-80 3:09	14 - 28
	01:24	NCHS - ACRES, Ben 25 yd pass from HARSHMAN, Jesse (SHEPPERSON, R. kick), 6-64 2:20	21 - 28
4th	11:36	SHS - CUSTIS, Kyle 16 yd run (SMART, Sam kick), 6-80 1:54	21 - 35
	06:35	SHS - BOEDECKER, Drew 8 yd run (SMART, Sam kick), 7-57 3:43	21 - 42
	06:07	SHS - CUSTIS, Kyle 7 yd run (SMART, Sam kick), 1-7 0:18	21 - 49
	02:45	NCHS - BRENTON, Brett 2 yd run (SHEPPERSON, R. kick), 13-77 3:15	28 - 49
	01:16	SHS - CUSTIS, Kyle 37 yd run (SMART, Sam kick), 3-53 1:35	28 - 56