2024 WHSAA 1A-6 Man State Football Championships





Box Score (Final) The Automated ScoreBook Burlington HS vs Little Snake River (Nov 16, 2024 at Laramie, Wyo.)

| Score by Quarters | 1 | 2 | 3 | 4 | Total |
|--------------------|----|----|----|----|-------|
| Burlington HS | 14 | 20 | 16 | 0 | 50 |
| Little Snake River | 28 | 20 | 27 | 12 | 87 |

| Qtr | Time | Scoring play |
|-----|-------|--|
| 1st | 07:03 | BUHS - Rykael Andrew 9 yd pass from J. Broederlow (B. Wardell kick), 8-44 2:57 |
| | 05:38 | LSRHS - Bridger Cozzens 43 yd run (A. Kunsman pass from Mason Jones), 3-46 1:25 |
| | | LSRHS - Bridger Cozzens 52 yd run (Tymber Cozzens kick), 2-52 0:19 |
| | 01:57 | LSRHS - Granit Ready 4 yd pass from Mason Jones (Tymber Cozzens kick blockd), 5-40 2:02 |
| | 00:49 | |
| | 00:28 | |
| 2nd | 09:20 | LSRHS - Bridger Cozzens 70 yd run (Tymber Cozzens kick blockd), 1-55 0:23 |
| | 07:01 | |
| | 04:27 | LSRHS - A. Kunsman 25 yd pass from Mason Jones (Hunter Jones pass from Mason Jones), 5-41 2:3 |
| | 03:55 | |
| | 01:15 | |
| | | LSRHS - Granit Ready 26 yd pass from Mason Jones (Hunter Jones pass from Mason Jones), 5-59 1:0 |
| 3rd | 07:32 | LSRHS - Granit Ready 0 yd fumble recovery (Mason Jones pass failed) |
| | 06:45 | J. P |
| | | LSRHS - Bridger Cozzens 36 yd pass from Mason Jones (Granit Ready pass from Mason Jones), 6-65 |
| | 03:53 | LSRHS - A. Kunsman 38 yd pass from Mason Jones (Tymber Cozzens kick), 2-62 0:35 |
| | 01:49 | The state of the s |
| | | LSRHS - Bridger Cozzens 22 yd run (Tymber Cozzens kick failed), 2-60 0:59 |
| 4th | | LSRHS - Bridger Cozzens 8 yd run (Mason Jones pass failed), 1-8 0:06 |
| | 09:22 | LSRHS - Bridger Cozzens 40 yd run (Mason Jones pass failed), 1-40 0:18 |

| | BUHS | LSRHS |
|----------------------------|---------|--------|
| FIRST DOWNS | 17 | 21 |
| RUSHES-YARDS (NET) | 29-125 | 31-556 |
| PASSING YDS (NET) | 272 | 153 |
| Passes Att-Comp-Int | 38-27-3 | 15-7-1 |
| TOTAL OFFENSE PLAYS-YARDS | 67-397 | 46-709 |
| Fumble Returns-Yards | 0-0 | 0-0 |
| Punt Returns-Yards | 0-0 | 0-0 |
| Kickoff Returns-Yards | 6-34 | 3-3 |
| Interception Returns-Yards | 1-0 | 3-22 |
| Punts (Number-Avg) | 0-0.0 | 0-0.0 |
| Fumbles-Lost | 2-2 | 1-0 |
| Penalties-Yards | 6-55 | 8-69 |
| Possession Time | 21:21 | 18:39 |
| Third-Down Conversions | 5 of 11 | 4 of 6 |
| Fourth-Down Conversions | 3 of 5 | 1 of 2 |
| Red-Zone Scores-Chances | 5-6 | 5-7 |
| Sacks By: Number-Yards | 1-2 | 1-9 |

RUSHING: Burlington HS-J. Broederlow 8-45; B. Wardell 4-35; Joe Bassett 12-30; Jordan Casey 2-24; Kyler Winters 1-minus 1; Kole Walker 2-minus 8. Little Snake River-Bridger Cozzens 25-482; Granit Ready 1-58; Mason Jones 2-17; Deke Latham 1-1; TEAM 2-minus 2.

PASSING: Burlington HS-Kole Walker 7-12-3-103; J. Broederlow 9-12-0-76; Joe Bassett 6-7-0-49; Jordan Casey 4-5-0-39; Rykael Andrew 1-2-0-5. Little Snake River-Mason Jones 7-15-1-153.

RECEIVING: Burlington HS-Joe Bassett 8-58; W. Gotfredson 6-63; Jordan Casey 6-53; Kyler Winters 4-45; Rykael Andrew 2-33; B. Wardell 1-20. Little Snake River-Granit Ready 4-54; A. Kunsman 2-63; Bridger Cozzens 1-36.

INTERCEPTIONS: Burlington HS-W. Gotfredson 1-0. Little Snake River-Bridger Cozzens 2-22; A. Kunsman 1-0.

FUMBLES: Burlington HS-Kyler Winters 1-1; Joe Bassett 1-1. Little Snake River-Mason Jones 1-0.

Burlington HS (8-2) vs. Little Snake River (10-0)

Date: Nov 16, 2024 • Site: Laramie, Wyo. • Stadium: War Memorial Stadium Attendance:

THETIGATICE

Kickoff time: 10 am • End of Game: 12:32 • Total elapsed time: 2:32

SACKS (UA-A): Burlington HS-W. Gotfredson 1-0. Little Snake River-Tymber Cozzens 1-0.

TACKLES (UA-A): Burlington HS-Joe Bassett 6-0; W. Gotfredson 5-1; B. Wardell 4-0; Jordan Casey 4-0; Kyler Winters 4-0; Rykael Andrew 2-2; William Aagard 1-1. Little Snake River-Granit Ready 7-7; Bridger Cozzens 7-4; Ervey Marquez 5-5; Deke Latham 3-6; Tymber Cozzens 3-4; A. Kunsman 3-3; Hunter Jones 5-0; Haydin Davis 1-3.

Burlington HS: 6-Jordan Casey, 8-Kole Walker, 20-B. Wardell, 26-Rykael Andrew, 44-W. Gotfredson, 47-J. Broederlow, 55-William Aagard, 88-Kyler Winters, 89-Joe Bassett.

Little Snake River: 2-Hunter Jones, 3-Quin Sheaman, 4-Bridger Cozzens, 6-Ervey Marquez, 7-Tymber Cozzens, 8-Mason Jones, 10-A. Kunsman, 11-Deke Latham, 14-Haydin Davis, 17-Granit Ready.

Scoring Summary (Final) The Automated ScoreBook

Burlington HS vs Little Snake River (Nov 16, 2024 at Laramie, Wyo.)

Burlington HS (8-2) vs. Little Snake River (10-0)

Date: Nov 16, 2024 • Site: Laramie, Wyo. • Stadium: War Memorial Stadium

Attendance:

| Score by Quarters | 1 | 2 | 3 | 4 | Total |
|--------------------|----|----|----|----|-------|
| Burlington HS | 14 | 20 | 16 | 0 | 50 |
| Little Snake River | 28 | 20 | 27 | 12 | 87 |

| Qt | r Time | Scoring Play | V-H |
|-----|--------|---|---------|
| 1st | 07:03 | BUHS - Rykael Andrew 9 yd pass from J. Broederlow (B. Wardell kick), 8-44 2:57 | 8 - 0 |
| | 05:38 | LSRHS - Bridger Cozzens 43 yd run (A. Kunsman pass from Mason Jones), 3-46 1:25 | 8 - 7 |
| | 03:59 | LSRHS - Bridger Cozzens 52 yd run (Tymber Cozzens kick), 2-52 0:19 | 8 - 15 |
| | 01:57 | LSRHS - Granit Ready 4 yd pass from Mason Jones (Tymber Cozzens kick blockd), 5-40 2:02 | 8 - 21 |
| | 00:49 | BUHS - Joe Bassett 3 yd run (B. Wardell kick failed), 5-38 1:08 | 14 - 21 |
| | 00:28 | LSRHS - Bridger Cozzens 19 yd run (Hunter Jones pass from Mason Jones), 2-33 0:21 | 14 - 28 |
| 2nd | 09:20 | LSRHS - Bridger Cozzens 70 yd run (Tymber Cozzens kick blockd), 1-55 0:23 | 14 - 34 |
| | 07:01 | BUHS - Rykael Andrew 24 yd pass from Kole Walker (Kyler Winters kick failed), 6-39 2:19 | 20 - 34 |
| | 04:27 | LSRHS - A. Kunsman 25 yd pass from Mason Jones (Hunter Jones pass from Mason Jones), 5-41 2:34 | 20 - 41 |
| | 03:55 | BUHS - Kyler Winters 40 yd pass from Jordan Casey (Kyler Winters kick failed), 3-40 0:32 | 26 - 41 |
| | 01:15 | BUHS - Kyler Winters 7 yd pass from Joe Bassett (Kyler Winters kick), 6-36 2:40 | 34 - 41 |
| | 00:15 | LSRHS - Granit Ready 26 yd pass from Mason Jones (Hunter Jones pass from Mason Jones), 5-59 1:00 | 34 - 48 |
| 3rd | 07:32 | LSRHS - Granit Ready 0 yd fumble recovery (Mason Jones pass failed) | 34 - 54 |
| | 06:45 | BUHS - W. Gotfredson 17 yd pass from Kole Walker (B. Wardell kick), 3-42 0:47 | 42 - 54 |
| | 05:06 | LSRHS - Bridger Cozzens 36 yd pass from Mason Jones (Granit Ready pass from Mason Jones), 6-65 1:39 | 42 - 61 |
| | 03:53 | LSRHS - A. Kunsman 38 yd pass from Mason Jones (Tymber Cozzens kick), 2-62 0:35 | 42 - 69 |
| | 01:49 | BUHS - Joe Bassett 1 yd run (B. Wardell kick), 8-58 2:04 | 50 - 69 |
| | 00:50 | LSRHS - Bridger Cozzens 22 yd run (Tymber Cozzens kick failed), 2-60 0:59 | 50 - 75 |
| 4th | 09:54 | LSRHS - Bridger Cozzens 8 yd run (Mason Jones pass failed), 1-8 0:06 | 50 - 81 |
| | 09:22 | LSRHS - Bridger Cozzens 40 yd run (Mason Jones pass failed), 1-40 0:18 | 50 - 87 |

Kickoff time: 10 am • End of Game: 12:32 • Total elapsed time: 2:32

Officials:

Temperature: • Wind: • Weather:

Team Statistics (Final) The Automated ScoreBook

Burlington HS vs Little Snake River (Nov 16, 2024 at Laramie, Wyo.)

| | BUHS | LSRHS |
|--------------------------------|---------|--------|
| FIRST DOWNS | 17 | 21 |
| Rushing | 6 | 14 |
| Passing | 11 | 5 |
| Penalty | 0 | 2 |
| NET YARDS RUSHING | 125 | 556 |
| Rushing Attempts | 29 | 31 |
| Average Per Rush | 4.3 | 17.9 |
| Rushing Touchdowns | 2 | 7 |
| Yards Gained Rushing | 141 | 560 |
| Yards Lost Rushing | 16 | 4 |
| NET YARDS PASSING | 272 | 153 |
| Completions-Attempts-Int | 27-38-3 | 7-15-1 |
| Average Per Attempt | 7.2 | 10.2 |
| Average Per Completion | 10.1 | 21.9 |
| Passing Touchdowns | 5 | 5 |
| TOTAL OFFENSE YARDS | 397 | 709 |
| Total offense plays | 67 | 46 |
| Average Gain Per Play | 5.9 | 15.4 |
| Fumbles: Number-Lost | 2-2 | 1-0 |
| Penalties: Number-Yards | 6-55 | 8-69 |
| PUNTS-YARDS | 0-0 | 0-0 |
| Average Yards Per Punt | 0.0 | 0.0 |
| Net Yards Per Punt | 0.0 | 0.0 |
| Inside 20 | 0 | 0 |
| 50+ Yards | 0 | 0 |
| Touchbacks | 0 | 0 |
| Fair catch | 0 | 0 |
| KICKOFFS-YARDS | 7-121 | 13-176 |
| Average Yards Per Kickoff | 17.3 | 13.5 |
| Net Yards Per Kickoff | 16.9 | 10.9 |
| Touchbacks | 0 | 0 |
| Fair Catch Yards | 0 | 0 |
| Punt returns: Number-Yards-TD | 0-0-0 | 0-0-0 |
| Average Per Return | 0.0 | 0.0 |
| Kickoff returns: Number-Yds-TD | 6-34-0 | 3-3-0 |
| Average Per Return | 5.7 | 1.0 |
| Interceptions: Number-Yds-TD | 1-0-0 | 3-22-0 |
| Fumble Returns: Number-Yds-TD | 0-0-0 | 0-0-1 |
| Miscellaneous Yards | 0 | 0 |
| Possession Time | 21:21 | 18:39 |
| 1st Quarter | 5:53 | 4:07 |
| 2nd Quarter | 6:03 | 3:57 |
| 3rd Quarter | 5:21 | 4:39 |
| 4th Quarter | 4:04 | 5:56 |
| Third-Down Conversions | 5 of 11 | 4 of 6 |
| Fourth-Down Conversions | 3 of 5 | 1 of 2 |
| Red-Zone Scores-Chances | 5-6 | 5-7 |
| Touchdowns | 5-6 | 5-7 |
| Field goals | 0-6 | 0-7 |
| Sacks By: Number-Yards | 1-2 | 1-9 |
| PAT Kicks | 4-7 | 2-5 |
| Field Goals | 0-0 | 0-0 |
| Points off turnovers | 0 | 34 |

Individual Statistics (Final) The Automated ScoreBook

Burlington HS vs Little Snake River (Nov 16, 2024 at Laramie, Wyo.)

Burlington HS

Little Snake River

| Rushing J. Broederlow B. Wardell Joe Bassett Jordan Casey Kyler Winters Kole Walker Totals | No. Gain Loss Net TD Lg Avg 8 50 5 45 0 18 5.6 4 35 0 35 0 12 8.8 12 31 1 30 2 12 2.5 2 24 0 24 0 24 12.0 1 0 1 -1 0 0 -1.0 2 1 9 -8 0 1 -4.0 29 141 16 125 2 24 4.3 | Rushing No. Gain Loss Net TD Lg Avg Bridger Cozzens 25 482 0 482 7 70 19.3 Granit Ready 1 58 0 58 0 58 58.0 Mason Jones 2 19 2 17 0 0 8.5 Deke Latham 1 1 0 1 0 1 1.0 TEAM 2 0 2 -2 0 0 -1.0 Totals 31 560 4 556 7 70 17.9 |
|--|--|---|
| Passing J. Broederlow Kole Walker Joe Bassett Jordan Casey Rykael Andrew Totals | C-A-I Yds TD Long Sack 9-12-0 76 1 12 0 7-12-3 103 2 24 1 6-7-0 49 1 11 0 4-5-0 39 1 40 0 1-2-0 5 0 5 0 27-38-3 272 5 40 1 | Passing C-A-I Yds TD Long Sack Mason Jones 7-15-1 153 5 38 1 Totals 7-15-1 153 5 38 1 |
| Receiving Joe Bassett W. Gotfredson Jordan Casey Kyler Winters Rykael Andrew B. Wardell Totals | No. Yards TD Long 8 58 0 17 6 63 1 17 6 53 0 14 4 45 2 40 2 33 2 24 1 20 0 20 27 272 5 40 | Receiving No. Yards TD Long Granit Ready 4 54 2 26 A. Kunsman 2 63 2 38 Bridger Cozzens 1 36 1 36 Totals 7 153 5 38 |
| <u>Punting</u> Totals | No. Yds Avg Long In20 TB 0 0 0.0 0 0 0 | PuntingNo.YdsAvg Long In20TBTotals00000 |
| Returns W. Gotfredson Kyler Winters Rykael Andrew B. Wardell Totals | Punt Kickoff Intercept No Yds Lg No Yds Lg No Yds Lg 0 0 0 0 1 0 0 0 0 0 1 6 6 0 0 0 0 0 0 4 24 10 0 0 0 0 0 0 1 4 4 0 0 0 0 0 0 6 34 10 1 0 0 | Returns No Yds Lg |
| Field goals | Qtr Time Dist Result | Field goals |
| Kickoffs Kyler Winters | No. Yards Avg TB OB 7 121 17.3 0 3 | KickoffsNo. YardsAvgTBOBQuin Sheaman1317613.500 |
| All-purpose Joe Bassett Jordan Casey W. Gotfredson B. Wardell | Run Rcv KR PR IR Total 30 58 0 0 0 88 24 53 0 0 0 77 0 63 0 0 0 63 35 20 4 0 0 59 | All-purpose Run Rcv KR PR IR Total Bridger Cozzens 482 36 0 0 22 540 Granit Ready 58 54 0 0 0 112 A. Kunsman 0 63 0 0 0 63 Mason Jones 17 0 0 0 0 17 |

FUMBLES: Burlington HS-Kyler Winters 1-1; Joe Bassett 1-1. Little Snake River-Mason Jones 1-0.

Defensive Statistics (Final) The Automated ScoreBook Burlington HS vs Little Snake River (Nov 16, 2024 at Laramie, Wyo.)

| # Burlington HS | Solo | Ast | Total | Sacks-Yds | TFL-Yds | FF | FR-Yds | Int-Yds | BrUp | Blks | QBH |
|---|-----------------------|----------------------------|-------------------------------|-------------------------------|--|-----------------------|---------------|--------------------------|------------------------------------|--------------------------|-----------------------------------|
| 89 Joe Bassett | 6 | 0 | 6 | - | - | - | - | - | - | - | - |
| 44 W. Gotfredson | 5 | 1 | 6 | 1.0-2 | 1.0-2 | - | - | 1-0 | - | - | - |
| 88 Kyler Winters | 4 | Ο | 4 | - | - | - | - | - | 1 | - | - |
| 20 B. Wardell | 4 | 0 | 4 | - | - | 1 | - | - | - | - | - |
| 6 Jordan Casey | 4 | Ο | 4 | - | - | - | - | - | - | - | - |
| 26 Rykael Andrew | 2 | 2 | 4 | - | - | - | - | - | - | - | - |
| 55 William Aagard | 1 | 1 | 2 | - | - | - | - | - | - | - | - |
| 47 J. Broederlow | 0 | 0 | 0 | - | - | - | - | - | 1 | 2 | - |
| Totals | 26 | 4 | 30 | 1.0-2 | 1.0-2 | 1 | 0-0 | 1-0 | 2 | 2 | 0 |
| | | | | | | | | | | | |
| | | | | | | | | | | | |
| # Little Snake River | Solo | Ast | Total | Sacks-Yds | TFL-Yds | FF | FR-Yds | Int-Yds | BrUp | Blks | QBH |
| # Little Snake River 17 Granit Ready | Solo 7 | Ast 7 | Total : | Sacks-Yds - | TFL-Yds 1.0-4 | FF - | FR-Yds 1-0 | Int-Yds - | BrUp 1 | Blks - | QBH - |
| | Solo 7 7 | Ast 7 4 | | Sacks-Yds - - | | | | Int-Yds - 2-22 | BrUp 1 1 | Blks - - | QBH - - |
| 17 Granit Ready | 7 | 7 | 14 | Sacks-Yds - - - | 1.0-4 | - | | - | BrUp 1 1 - | Blks - - | <u>QBH</u> - - - |
| 17 Granit Ready4 Bridger Cozzens | 7 | 7 4 | 14 11 | Sacks-Yds - - - - | 1.0-4 | - | 1-0 - | - | BrUp 1 1 - | Blks - - - - | QBH - - - |
| 17 Granit Ready4 Bridger Cozzens6 Ervey Marquez | 7 7 5 | 7 4 5 | 14 11 10 | - - - | 1.0-4 0.5-0 | - | 1-0 - | - | BrUp 1 1 - - | Blks - - - - | QBH - - - - |
| 17 Granit Ready4 Bridger Cozzens6 Ervey Marquez11 Deke Latham | 7 7 5 3 | 7 4 5 6 | 14 11 10 9 | - - - | 1.0-4 0.5-0 - 1.0-1 | - | 1-0 - | - | BrUp 1 1 - - - | Blks | QBH - - - - - |
| 17 Granit Ready4 Bridger Cozzens6 Ervey Marquez11 Deke Latham7 Tymber Cozzens | 7 7 5 3 3 | 7 4 5 6 4 | 14 11 10 9 7 | - - - | 1.0-4 0.5-0 - 1.0-1 2.5-22 | - - - - 1 | 1-0 - | - 2-22 - - - | BrUp 1 1 - - - - | Blks | QBH - - - - - - |
| 17 Granit Ready4 Bridger Cozzens6 Ervey Marquez11 Deke Latham7 Tymber Cozzens10 A. Kunsman | 7 7 5 3 3 | 7 4 5 6 4 3 | 14 11 10 9 7 6 | - - - | 1.0-4 0.5-0 - 1.0-1 2.5-22 | - - - - 1 | 1-0 - | - 2-22 - - - | BrUp 1 1 - - - - | Blks | QBH - - - - - - |

Drive Chart (By Team) (Final) The Automated ScoreBook

Burlington HS vs Little Snake River (Nov 16, 2024 at Laramie, Wyo.)

| | Drive Started | | | | | Drive | Consumed | | |
|------|---------------|------|-------|--------------|------|-------|--------------|----------|--------|
| Team | Qtr | Spot | Time | Obtained | Spot | Time | How lost | PI - Yds | TOP |
| BUHS | 1st | B36 | 10:00 | Kickoff | L00 | 07:03 | *TOUCHDOWN | 8 - 44 | 2:57 . |
| BUHS | | B36 | 05:38 | Kickoff | L25 | 04:18 | Interception | 4 - 19 | 1:20 |
| BUHS | | L38 | 01:57 | Kickoff | L00 | 00:49 | *TOUCHDOWN | 5 - 38 | 1:08 . |
| BUHS | | L34 | 00:28 | Kickoff | L25 | 09:43 | Downs | 4 - 9 | 0:45 |
| BUHS | 2nd | L39 | 09:20 | Kickoff | L00 | 07:01 | *TOUCHDOWN | 6 - 39 | 2:19 |
| BUHS | | B40 | 04:27 | Kickoff | L00 | 03:55 | *TOUCHDOWN | 3 - 40 | 0:32 |
| BUHS | | L36 | 03:55 | Kickoff | LOO | 01:15 | *TOUCHDOWN | 6 - 36 | 2:40 . |
| BUHS | | B37 | 00:15 | Kickoff | L36 | 00:00 | End of half | 1 - 7 | 0:15 |
| BUHS | 3rd | B03 | 08:34 | Interception | B00 | 07:32 | Fumble | 3 - (3) | 1:02 |
| BUHS | | B38 | 07:32 | Kickoff | LOO | 06:45 | *TOUCHDOWN | 3 - 42 | 0:47 . |
| BUHS | | L34 | 05:06 | Kickoff | L24 | 04:28 | Interception | 3 - 10 | 0:38 |
| BUHS | | B22 | 03:53 | Kickoff | L00 | 01:49 | *TOUCHDOWN | 8 - 58 | 2:04 . |
| BUHS | | B38 | 00:50 | Kickoff | B29 | 00:00 | Interception | 2 - (9) | 0:50 |
| BUHS | 4th | B39 | 09:54 | Kickoff | B40 | 09:40 | Fumble | 1 - 1 | 0:14 |
| BUHS | | B32 | 09:22 | Kickoff | L01 | 05:32 | Downs | 10 - 47 | 3:50 . |

| | 1st | 2nd | 3rd | 4th | 1st | 2nd | | |
|------------------------|-------|-------|-------|-------|-------|-------|-------|--|
| Burlington HS | Qtr | Qtr | Qtr | Qtr | Half | Half | Total | |
| Time of possession | 05:53 | 06:03 | 05:21 | 04:04 | 11:56 | 09:25 | 21:21 | |
| 3rd down conversions | 2-2 | 1-4 | 0-2 | 2-3 | 3-6 | 2-5 | 5-11 | |
| Average field position | B40 | B40 | B29 | B35 | B40 | B31 | B36 | |
| 4th down conversions | 0-0 | 2-3 | 1-1 | 0-1 | 2-3 | 1-2 | 3-5 | |

| | | | Drive St | tarted | | Drive | Consum | ned | |
|-------|-----|------|----------|--------------|------|-------|--------------|----------|--------|
| Team | Qtr | Spot | Time | Obtained | Spot | Time | How lost | PI - Yds | TOP |
| LSRHS | 1st | L34 | 07:03 | Kickoff | B00 | 05:38 | *TOUCHDOWN | 3 - 46 | 1:25 |
| LSRHS | | L28 | 04:18 | Interception | B00 | 03:59 | *TOUCHDOWN | 2 - 52 | 0:19 |
| LSRHS | | L40 | 03:59 | Kickoff | B00 | 01:57 | *TOUCHDOWN | 5 - 40 | 2:02 . |
| LSRHS | | B33 | 00:49 | Kickoff | B00 | 00:28 | *TOUCHDOWN | 2 - 33 | 0:21. |
| LSRHS | 2nd | L25 | 09:43 | Downs | B00 | 09:20 | *TOUCHDOWN | 1 - 55 | 0:23 |
| LSRHS | | L39 | 07:01 | Kickoff | B00 | 04:27 | *TOUCHDOWN | 5 - 41 | 2:34. |
| LSRHS | | L21 | 01:15 | Kickoff | B00 | 00:15 | *TOUCHDOWN | 5 - 59 | 1:00 |
| LSRHS | 3rd | L37 | 10:00 | Kickoff | B14 | 08:34 | Interception | 5 - 29 | 1:26. |
| LSRHS | | B00 | 07:32 | Fumble | B00 | 07:32 | *TOUCHDOWN | 0 - 0 | 0:00 |
| LSRHS | | L15 | 06:45 | Kickoff | B00 | 05:06 | *TOUCHDOWN | 6 - 65 | 1:39 |
| LSRHS | | L18 | 04:28 | Interception | B00 | 03:53 | *TOUCHDOWN | 2 - 62 | 0:35 |
| LSRHS | | L20 | 01:49 | Kickoff | B00 | 00:50 | *TOUCHDOWN | 2 - 60 | 0:59. |
| LSRHS | 4th | B08 | 10:00 | Interception | B00 | 09:54 | *TOUCHDOWN | 1 - 8 | 0:06 . |
| LSRHS | | L40 | 09:40 | Fumble | B00 | 09:22 | *TOUCHDOWN | 1 - 40 | 0:18 |
| LSRHS | | L01 | 05:32 | Downs | B03 | 00:00 | End of half | 6 - 76 | 5:32 . |

| | 1st | 2nd | 3rd | 4th | 1st | 2nd | |
|------------------------|-------|-------|-------|-------|-------|-------|-------|
| Little Snake River | Qtr | Qtr | Qtr | Qtr | Half | Half | Total |
| Time of possession | 04:07 | 03:57 | 04:39 | 05:56 | 08:04 | 10:35 | 18:39 |
| 3rd down conversions | 2-2 | 1-1 | 0-2 | 1-1 | 3-3 | 1-3 | 4-6 |
| Average field position | L37 | L28 | L22 | L37 | L33 | L29 | L31 |
| 4th down conversions | 0-0 | 0-0 | 1-2 | 0-0 | 0-0 | 1-2 | 1-2 |

Drive Chart (By Quarter) (Final) The Automated ScoreBook Burlington HS vs Little Snake River (Nov 16, 2024 at Laramie, Wyo.)

| | | Drive Started | | | | Drive | Consum | ned | |
|-------|-----|---------------|-------|--------------|------|-------|--------------|----------|--------|
| Team | Qtr | Spot | Time | Obtained | Spot | Time | How lost | PI - Yds | TOP |
| BUHS | 1st | B36 | 10:00 | Kickoff | L00 | 07:03 | *TOUCHDOWN | 8 - 44 | 2:57 . |
| LSRHS | | L34 | 07:03 | Kickoff | B00 | 05:38 | *TOUCHDOWN | 3 - 46 | 1:25 |
| BUHS | | B36 | 05:38 | Kickoff | L25 | 04:18 | Interception | 4 - 19 | 1:20 |
| LSRHS | | L28 | 04:18 | Interception | B00 | 03:59 | *TOUCHDOWN | 2 - 52 | 0:19 |
| LSRHS | | L40 | 03:59 | Kickoff | B00 | 01:57 | *TOUCHDOWN | 5 - 40 | 2:02 . |
| BUHS | | L38 | 01:57 | Kickoff | LOO | 00:49 | *TOUCHDOWN | 5 - 38 | 1:08. |
| LSRHS | | B33 | 00:49 | Kickoff | B00 | 00:28 | *TOUCHDOWN | 2 - 33 | 0:21 . |
| BUHS | | L34 | 00:28 | Kickoff | L25 | 09:43 | Downs | 4 - 9 | 0:45 |
| LSRHS | 2nd | L25 | 09:43 | Downs | B00 | 09:20 | *TOUCHDOWN | 1 - 55 | 0:23 |
| BUHS | | L39 | 09:20 | Kickoff | LOO | 07:01 | *TOUCHDOWN | 6 - 39 | 2:19 |
| LSRHS | | L39 | 07:01 | Kickoff | B00 | 04:27 | *TOUCHDOWN | 5 - 41 | 2:34 . |
| BUHS | | B40 | 04:27 | Kickoff | LOO | 03:55 | *TOUCHDOWN | 3 - 40 | 0:32 |
| BUHS | | L36 | 03:55 | Kickoff | LOO | 01:15 | *TOUCHDOWN | 6 - 36 | 2:40 . |
| LSRHS | | L21 | 01:15 | Kickoff | B00 | 00:15 | *TOUCHDOWN | 5 - 59 | 1:00 |
| BUHS | | B37 | 00:15 | Kickoff | L36 | 00:00 | End of half | 1 - 7 | 0:15 |
| LSRHS | 3rd | L37 | 10:00 | Kickoff | B14 | 08:34 | Interception | 5 - 29 | 1:26. |
| BUHS | | B03 | 08:34 | Interception | B00 | 07:32 | Fumble | 3 - (3) | 1:02 |
| LSRHS | | B00 | 07:32 | Fumble | B00 | 07:32 | *TOUCHDOWN | 0 - 0 | 0:00 |
| BUHS | | B38 | 07:32 | Kickoff | LOO | 06:45 | *TOUCHDOWN | 3 - 42 | 0:47 . |
| LSRHS | | L15 | 06:45 | Kickoff | B00 | 05:06 | *TOUCHDOWN | 6 - 65 | 1:39 |
| BUHS | | L34 | 05:06 | Kickoff | L24 | 04:28 | Interception | 3 - 10 | 0:38 |
| LSRHS | | L18 | 04:28 | Interception | B00 | 03:53 | *TOUCHDOWN | 2 - 62 | 0:35 |
| BUHS | | B22 | 03:53 | Kickoff | L00 | 01:49 | *TOUCHDOWN | 8 - 58 | 2:04 . |
| LSRHS | | L20 | 01:49 | Kickoff | B00 | 00:50 | *TOUCHDOWN | 2 - 60 | 0:59. |
| BUHS | | B38 | 00:50 | Kickoff | B29 | 00:00 | Interception | 2 - (9) | 0:50 |
| LSRHS | 4th | B08 | 10:00 | Interception | B00 | 09:54 | *TOUCHDOWN | 1 - 8 | 0:06. |
| BUHS | | B39 | 09:54 | Kickoff | B40 | 09:40 | Fumble | 1 - 1 | 0:14 |
| LSRHS | | L40 | 09:40 | Fumble | B00 | 09:22 | *TOUCHDOWN | 1 - 40 | 0:18 |
| BUHS | | B32 | 09:22 | Kickoff | L01 | 05:32 | Downs | 10 - 47 | 3:50 . |
| LSRHS | | L01 | 05:32 | Downs | B03 | 00:00 | End of half | 6 - 76 | 5:32. |

Quickie Statistics (Final) Burlington HS vs Little Snake River (Nov 16, 2024 at Laramie, Wyo.)

| | BUHS | LSRHS |
|----------------------------|----------|--------|
| Score | 50 | 87 |
| FIRST DOWNS | 17 | 21 |
| RUSHES-YARDS (NET) | 29-125 | 31-556 |
| PASSING YDS (NET) | 272 | 153 |
| Passes Att-Comp-Int | 38-27-3 | 15-7-1 |
| TOTAL OFFENSE PLAYS-YARD | S 67-397 | 46-709 |
| Fumble Returns-Yards | 0-0 | 0-0 |
| Punt Returns-Yards | 0-0 | 0-0 |
| Kickoff Returns-Yards | 6-34 | 3-3 |
| Interception Returns-Yards | 1-0 | 3-22 |
| Punts (Number-Avg) | 0-0.0 | 0-0.0 |
| Fumbles-Lost | 2-2 | 1-0 |
| Penalties-Yards | 6-55 | 8-69 |
| Possession Time | 21:21 | 18:39 |
| Third-Down Conversions | 5 of 11 | 4 of 6 |
| Fourth-Down Conversions | 3 of 5 | 1 of 2 |
| Red-Zone Scores-Chances | 5-6 | 5-7 |
| | | |

| | Red-Zone Scores-Chances | 5-6 5-7 | |
|------------------|---|---|--------------------|
| | Red Zerie George Gridness | 0 0 | |
| Burlington HS | 5 | Little Snake River | |
| Rushing | No. Gain Loss Net TD Lg Avg | Rushing No. Gain Loss Net TD | Lg Avg |
| J. Broederlow | 8 50 5 45 0 18 5.6 | Bridger Cozzens 25 482 0 482 7 | 70 19.3 |
| B. Wardell | 4 35 0 35 0 12 8.8 | Granit Ready 1 58 0 58 0 | 58 58.0 |
| Joe Bassett | 12 31 1 30 2 12 2.5 | Mason Jones 2 19 2 17 0 | 0 8.5 |
| Jordan Casey | 2 24 0 24 0 24 12.0 | Deke Latham 1 1 0 1 0 | 1 1.0 |
| Passing | C-A-I Yds TD Long Sack | Passing C-A-I Yds TD Lor | ng Sack |
| Kole Walker | 7-12-3 103 2 24 1 | | 38 1 |
| J. Broederlow | 9-12-0 76 1 12 0 | | |
| Receiving | No. Yards TD Long | Receiving No. Yards TD Long | |
| Joe Bassett | 8 58 0 17 | Granit Ready 4 54 2 26 | |
| W. Gotfredson | 6 63 1 17 | A. Kunsman 2 63 2 38 | |
| Jordan Casey | 6 53 0 14 | Bridger Cozzens 1 36 1 36 | |
| Kyler Winters | 4 45 2 40 | • | |
| Punting | No. Yds Avg Long In20 TB | Punting No. Yds Avg Long I | n20 TB |
| Punt Returns | No. Yards TD Long | Punt Returns No. Yards TD Long | |
| 1 diff Rotains | | | |
| Kick Returns | No. Yards TD Long | Kick Returns No. Yards TD Long | |
| Rykael Andrew | 4 24 0 10 | Quin Sheaman 1 6 0 6 | |
| B. Wardell | 1 4 0 4 | Tymber Cozzens 1 8 0 8 | |
| Tackles | UA-A Total Sacks TFL | Tackles UA-A Total Sacks | TFL |
| Joe Bassett | 6-0 6 0.0 0.0 | Granit Ready 7-7 14 0.0 | 1.0 |
| W. Gotfredson | 5-1 6 1.0 1.0 | Bridger Cozzens 7-4 11 0.0 | 0.5 |
| Qtr Time | Scoring Play | | V-H |
| 1st 07:03 | BUHS - Rykael Andrew 9 yd pass from J. Broederlow (| B. Wardell kick), 8-44 2:57 | 8 - 0 |
| 05:38 | LSRHS - Bridger Cozzens 43 yd run (A. Kunsman pass | | 8 - 7 |
| 03:59 | LSRHS - Bridger Cozzens 52 yd run (Ty | | 8 - 15 |
| 01:57 | LSRHS - Granit Ready 4 yd pass from Mason Jones (T | | 8 - 21 |
| 00:49 | BUHS - Joe Bassett 3 yd run (B. Warde | | 14 - 21 |
| 00:28 | LSRHS - Bridger Cozzens 19 yd run (Hunter Jones pas | is from Mason Jones), 2-33 0:21 | 14 - 28 |
| 2nd 09:20 | LSRHS - Bridger Cozzens 70 yd run (Ty | mber Cozzens Kick blocka), 1-55 U: 23 | 14 - 34 |
| 07:01 | BUHS - Rykael Andrew 24 yd pass from Kole Walker (I | | 20 - 34 |
| 04: 27 03: 55 | LSRHS - A. Kunsman 25 yd pass from Mason Jones (F BUHS - Kyler Winters 40 yd pass from Jordan Casey (I | | 20 - 41 26 - 41 |
| 03.33 | BUHS - Kyler Winters 7 yd pass from Joe Bassett (Kyle | | 34 - 41 |
| 00:15 | LSRHS - Granit Ready 26 yd pass from Mason Jones (| | 34 - 41 |
| 3rd 07:32 | LSRHS - Granit Ready 0 yd fumble reco | | 34 - 46 |
| 06:45 | | | 42 - 54 |
| 05:06 | LSRHS - Bridger Cozzens 36 yd pass from Mason Jone | | 42 - 61 |
| 03:53 | LSRHS - A. Kunsman 38 yd pass from Mason Jones (T | - · · · · · · · · · · · · · · · · · · · | 42 - 69 |
| 01:49 | BUHS - Joe Bassett 1 yd run (B. Warde | | 50 - 69 |
| 00:50 | LSRHS - Bridger Cozzens 22 yd run (Ty | | 50 - 75 |
| 4th 09:54 | LSRHS - Bridger Cozzens 8 yd run (Mas | | 50 - 81 |
| 09.22 | | | 50 - 87 |

Play-by-Play Summary (1st quarter) Burlington HS vs Little Snake River (Nov 16, 2024 at Laramie, Wyo.)

| *Burlington will receive | |
|---|------|
| 1-15 Buhs 30 LSRHS ball on LSRHS30. Quin Sheaman kickoff 14 yards to the BUHS36, downed. | |
| 1-15 Buhs 36 Joe Bassett rush for 2 yards to the BUHS38 (Bridger Cozzens; A. Kunsman). | |
| 2-13 Buhs 38 J. Broederlow rush for 8 yards to the LSRHS34 (Bridger Cozzens). | |
| 3-5 Lsrhs 34 Joe Bassett pass complete to Jordan Casey for 9 yards to the LSRHS25, 1ST DOWN BUHS | P1 |
| (Ervey Marquez). 1-15 Lsrhs 25 J. Broederlow rush for 3 yards to the LSRHS22 (Bridger Cozzens). | |
| 2-12 Lsrhs 22 Joe Bassett rush for 12 yards to the LSRHS10, 1ST DOWN BUHS (Hunter Jones). | R2 |
| 1-G Lsrhs 10 B. Wardell rush for 5 yards to the LSRHS5 (A. Kunsman; Granit Ready). | |
| 2-G Lsrhs 05 J. Broederlow rush for loss of 4 yards to the LSRHS9 (Granit Ready). | |
| 3-G Lsrhs 09 J. Broederlow pass complete to Rykael Andrew for 9 yards to the LSRHS0, TOUCHDOWN, clock | |
| 07:03. 1-G Lsrhs 03 PENALTY LSRHS encroachment declined. | |
| 1-G Lsrhs 03 B. Wardell kick attempt good. | |
| Burlington HS 8, Little Snake River 0 | |
| 8 plays, 44 yards, 2:57 | |
| Kyler Winters kickoff 5 yards to the BUHS35, Ervey Marquez return -11 yards to the | |
| LSRHS34 (Joe Bassett). LITTLE SNAKE RIVER drive start at 07:03. | |
| 1-15 Lsrhs 34 Bridger Cozzens rush for 3 yards to the LSRHS37 (Joe Bassett). | |
| 2-12 Lsrhs 37 Mason Jones pass complete to Granit Ready for 10 yards to the BUHS33 (Jordan Casey). | |
| 3-2 Buhs 33 Bridger Cozzens rush for loss of 1 yard to the BUHS34 (Joe Bassett), PENALTY LSRHS | |
| holding 10 yards to the LSRHS37, NO PLAY. | D4 |
| 3-12 Lsrhs 37 Bridger Cozzens rush for 43 yards to the BUHSO, 1ST DOWN LSRHS, TOUCHDOWN, clock 05:38 1-G Buhs 03 Mason Jones pass attempt to A. Kunsman good. | . R1 |
| 1-G Buhs 03 Mason Jones pass attempt to A. Kunsman good. Burlington HS 8, Little Snake River 7 | |
| 3 plays, 46 yards, 1:25 | |
| Quin Sheaman kickoff 14 yards to the BUHS36, downed. | |
| BURLINGTON HS drive start at 05:38. | |
| 1-15 Buhs 36 Kyler Winters rush for loss of 1 yard to the BUHS35 (A. Kunsman). | DO |
| 2-16 Buhs 35 J. Broederlow rush for 18 yards to the LSRHS27, 1ST DOWN BUHS, out-of-bounds (Granit Ready). | R3 |
| 1-15 Lsrhs 27 Joe Bassett rush for 2 yards to the LSRHS25 (Ervey Marquez). | |
| 2-13 Lsrhs 25 Kole Walker pass intercepted by A. Kunsman at the LSRHS28, A. Kunsman return 0 yards to | |
| the LSRHS28, out-of-bounds. | |
| 4 plays, 19 yards, 1:20 | |
| LITTLE SNAKE RIVER drive start at 04:18. 1-15 Lsrhs 28 Mason Jones pass incomplete to Ervey Marquez (J. Broederlow). | |
| 2-15 Lsrhs 28 Bridger Cozzens rush for 52 yards to the BUHSO, 1ST DOWN LSRHS, TOUCHDOWN, clock 03:59 | . R2 |
| 1-G Buhs 03 Tymber Cozzens kick attempt good. | 112 |
| Little Snake River 15, Burlington HS 8 | |
| 2 plays, 52 yards, 0:19 | |
| Quin Sheaman kickoff 10 yards to the 40 yardline, on-side kick, recovered by LSRHS TEAM | |
| on 40 yardline. LITTLE SNAKE RIVER drive start at 03:59. | |
| 1-15 Lsrhs 40 Mason Jones sacked for loss of 2 yards to the LSRHS38 (W. Gotfredson). | |
| 2-17 Lsrhs 38 Bridger Cozzens rush for 31 yards to the BUHS11, 1ST DOWN LSRHS (Joe Bassett), PENALTY | X4 |
| BUHS face mask 6 yards to the BUHS5, 1ST DOWN LSRHS. | |
| 1-G Buhs 05 1st and 5. | |
| 1-G Buhs 05 Mason Jones pass incomplete to A. Kunsman, dropped pass. | |
| 2-G Buhs 05 Bridger Cozzens rush for 1 yard to the BUHS4 (Joe Bassett). 3-G Buhs 04 Mason Jones pass complete to Granit Ready for 4 yards to the BUHS0, TOUCHDOWN, clock | |
| 01:57. | |
| 1-G Buhs 03 Tymber Cozzens kick attempt failed (blocked) (blocked by J. Broederlow). | |
| Little Snake River 21, Burlington HS 8 | |
| 5 plays, 40 yards, 2:02 | |
| Quin Sheaman kickoff 8 yards to the LSRHS38, downed. BURLINGTON HS drive start at 01:57. | |
| 1-15 Lsrhs 38 J. Broederlow pass complete to Joe Bassett for 9 yards to the LSRHS29, out-of-bounds | |
| (Deke Latham). | |
| 2-6 Lsrhs 29 J. Broederlow pass complete to Jordan Casey for 8 yards to the LSRHS21, 1ST DOWN BUHS | P4 |
| (Granit Ready). | |
| | |
| 1-15 Lsrhs 21 J. Broederlow rush for 8 yards to the LSRHS13 (A. Kunsman). | D.E. |
| 2-7 Lsrhs 13 Joe Bassett pass complete to Jordan Casey for 10 yards to the LSRHS3, 1ST DOWN BUHS | P5 |
| | P5 |

Little Snake River 21, Burlington HS 14

Play-by-Play Summary (1st quarter) Burlington HS vs Little Snake River (Nov 16, 2024 at Laramie, Wyo.)

5 plays, 38 yards, 1:08

Kyler Winters kickoff 11 yards to the LSRHS39, Tymber Cozzens return 8 yards to the BUHS33 (William Aagard).

LITTLE SNAKE RIVER drive start at 00:49.

1-15 Buhs 33 Bridger Cozzens rush for 14 yards to the BUHS19, out-of-bounds (Joe Bassett).

2-1 Buhs 19 Bridger Cozzens rush for 19 yards to the BUHS0, 1ST DOWN LSRHS, TOUCHDOWN, clock 00:28. R5

1-G Buhs 03 Mason Jones pass attempt to Hunter Jones good.

Little Snake River 28, Burlington HS 14

2 plays, 33 yards, 0:21

Quin Sheaman kickoff 14 yards to the BUHS36, Rykael Andrew return 10 yards to the LSRHS34 (Ervey Marquez).

BURLINGTON HS drive start at 00:28.

1-15 Lsrhs 34 J. Broederlow pass incomplete to Joe Bassett.

2-15 Lsrhs 34 J. Broederlow rush for 1 yard to the LSRHS33 (Deke Latham; Ervey Marquez).

END OF 1st QUARTER: Little Snake River 28, Burlington HS 14

| | | Time | | 1st D | owns | ; | Conversi | ons | | | |
|--------------------|-------|-------|---|-------|------|---|----------|-----|---------|----------|-----------|
| Quarter Summary | Score | Poss | R | Р | Χ | Т | 3rd 4 | 4th | Rushing | Passing | Penalties |
| Burlington HS | 14 | 05:53 | 2 | 3 | 0 | 5 | 2-2 | 0-0 | 12-57 | 5-7-1-45 | 1-6 |
| Little Snake River | 28 | 04:07 | 4 | 0 | 1 | 5 | 2-2 | 0-0 | 8-161 | 2-4-0-14 | 1-10 |

Play-by-Play Summary (2nd quarter) Burlington HS vs Little Snake River (Nov 16, 2024 at Laramie, Wyo.)

| 3-14 Lsrhs 33 Start of 2nd quarter, clock 10:00. 3-14 Lsrhs 33 Jordan Casey pass incomplete to J. Broederlow. | |
|---|-----------|
| 4-14 Lsrhs 33 Jordan Casey pass incomplete to V. Gotfredson for 8 yards to the LSRHS25. | |
| 4 plays, 9 yards, 0:45 | |
| LITTLE SNAKE RIVER drive start at 09:43. | |
| 1-15 Lsrhs 25 Mason Jones pass complete to A. Kunsman for 55 yards to the BUHSO, clock 09:32, PENALTY LSRHS pass interference 15 yards to the LSRHS10, NO PLAY. | |
| 1-30 Lsrhs 10 Bridger Cozzens rush for 70 yards to the BUHSO, 1ST DOWN LSRHS, TOUCHDOWN, clock 09:20. | R6 |
| 1-G Buhs 03 Tymber Cozzens kick attempt failed (blocked) (blocked by J. Broederlow). | 110 |
| Little Snake River 34, Burlington HS 14 | |
| 1 play, 55 yards, 0:23 | |
| Quin Sheaman kickoff 9 yards to the LSRHS39, downed. BURLINGTON HS drive start at 09:20. | |
| 1-15 Lsrhs 39 J. Broederlow rush for 4 yards to the LSRHS35, out-of-bounds (Hunter Jones), PENALTY BUHS | |
| holding 9 yards to the BUHS32, NO PLAY. | |
| 1-24 Buhs 32 J. Broederlow pass complete to W. Gotfredson for 11 yards to the LSRHS37. | |
| 2-13 Lsrhs 37 J. Broederlow pass complete to Joe Bassett for 4 yards to the LSRHS33 (Ervey Marquez). 3-9 Lsrhs 33 J. Broederlow pass complete to Joe Bassett for 8 yards to the LSRHS25 (Bridger Cozzens). | |
| 4-1 Lsrhs 25 Joe Bassett rush for 1 yard to the LSRHS24, 1ST DOWN BUHS (Granit Ready; A. Kunsman). | R6 |
| 1-15 Lsrhs 24 Kole Walker pass incomplete to W. Gotfredson. | |
| 2-15 Lsrhs 24 Kole Walker pass complete to Rykael Andrew for 24 yards to the LSRHSO, 1ST DOWN BUHS, | P7 |
| TOUCHDOWN, clock 07:01. | |
| 1-G Lsrhs 03 Kyler Winters kick attempt failed. Little Snake River 34, Burlington HS 20 | |
| 6 plays, 39 yards, 2:19 | |
| Kyler Winters kickoff 11 yards to the LSRHS39, out-of-bounds. | |
| LITTLE SNAKE RIVER drive start at 07:01. | |
| 1-15 Lsrhs 39 Bridger Cozzens rush for 1 yard to the 40 yardline (W. Gotfredson).2-14 Lsrhs 40 Bridger Cozzens rush for 10 yards to the BUHS30 (W. Gotfredson). | |
| 2-14 Lsrhs 40 Bridger Cozzens rush for 10 yards to the BUHS30 (W. Gotfredson). 3-4 Buhs 30 Bridger Cozzens rush for 14 yards to the BUHS16, 1ST DOWN LSRHS (William Aagard; Rykael | R7 |
| Andrew). | 107 |
| 1-15 Buhs 16 Mason Jones pass incomplete to A. Kunsman, dropped pass. | |
| 2-15 Buhs 16 Bridger Cozzens rush for 16 yards to the BUHSO, clock 04:34, PENALTY LSRHS holding 9 | |
| yards to the BUHS25, NO PLAY. 2-24 Buhs 25 Mason Jones pass complete to A. Kunsman for 25 yards to the BUHS0, 1ST DOWN LSRHS, | P8 |
| TOUCHDOWN, clock 04:27. | го |
| 1-G Buhs 03 Mason Jones pass attempt to Hunter Jones good. | |
| Little Snake River 41, Burlington HS 20 | |
| 5 plays, 41 yards, 2:34 | |
| Quin Sheaman kickoff 17 yards to the BUHS33, Rykael Andrew return 7 yards to the 40 yardline (Tymber Cozzens). | |
| BURLINGTON HS drive start at 04:27. | |
| 1-15 Buhs 40 Kole Walker pass incomplete to Rykael Andrew. | |
| 2-15 Buhs 40 J. Broederlow pass incomplete to Joe Bassett (Bridger Cozzens). | 5.0 |
| 3-15 Buhs 40 Jordan Casey pass complete to Kyler Winters for 40 yards to the LSRHS0, 1ST DOWN BUHS, TOUCHDOWN, clock 03:55. | P8 |
| 1-G Lsrhs 03 Kyler Winters kick attempt failed. | |
| Little Snake River 41, Burlington HS 26 | |
| 3 plays, 40 yards, 0:32 | |
| Kyler Winters kickoff 14 yards to the LSRHS36, on-side kick, recovered by BUHS Joe | |
| Bassett on LSRHS36. BURLINGTON HS drive start at 03:55. | |
| 1-15 Lsrhs 36 Rykael Andrew pass incomplete to Joe Bassett. | |
| 2-15 Lsrhs 36 Joe Bassett rush for 6 yards to the LSRHS30 (Deke Latham; Ervey Marquez). | |
| 3-9 Lsrhs 30 Kole Walker pass complete to Joe Bassett for 3 yards to the LSRHS27 (Deke Latham Bridger | |
| Cozzens). | DO |
| 4-6 Lsrhs 27 Kole Walker pass complete to Joe Bassett for 17 yards to the LSRHS10, 1ST DOWN BUHS (Bridger Cozzens). | Р9 |
| 1-G Lsrhs 10 PENALTY BUHS false start 5 yards to the LSRHS15. | |
| 1-G Lsrhs 15 Kole Walker pass complete to Joe Bassett for 8 yards to the LSRHS7 (A. Kunsman). | |
| 2-G Lsrhs 07 Joe Bassett pass complete to Kyler Winters for 7 yards to the LSRHSO, TOUCHDOWN, clock | |
| 01:15. | |
| 1-G Lsrhs 03 Kyler Winters kick attempt good. | |
| Little Snake River 41, Burlington HS 34 6 plays, 36 yards, 2:40 | |
| Kyler Winters kickoff 35 yards to the LSRHS15, Quin Sheaman return 6 yards to the LSRHS21. | |
| LITTLE SNAKE RIVER drive start at 01:15. | |
| 1-15 Lsrhs 21 Bridger Cozzens rush for 5 yards to the LSRHS26 (Rykael Andrew). | |

1-15 Lsrhs 21 Bridger Cozzens rush for 5 yards to the LSRHS26 (Rykael Andrew).

2-10 Lsrhs 26 Timeout Little Snake River, clock 01:00.

Play-by-Play Summary (2nd quarter) Burlington HS vs Little Snake River (Nov 16, 2024 at Laramie, Wyo.)

| 2-10 Lsrhs 26 | Mason Jones pass complete to Granit Ready for 14 yards to the 40 yardline, 1ST DOWN LSRHS | Р9 |
|---------------|---|-----|
| 1-15 Lsrhs 40 | (W. Gotfredson). Mason Jones rush for no gain to the 40 yardline, fumble forced by B. Wardell, fumble by Mason Jones recovered by LSRHS Mason Jones at 40 yardline, Mason Jones for 19 yards to | R10 |
| | the BUHS21, 1ST DOWN LSRHS (Jordan Casey). | |
| 1-15 Buhs 21 | Timeout Little Snake River, clock 00:32. | |
| 1-15 Buhs 21 | Mason Jones pass incomplete to Bridger Cozzens (Kyler Winters). | |
| 2-15 Buhs 21 | PENALTY LSRHS false start 5 yards to the BUHS26. | |
| 2-20 Buhs 26 | Mason Jones pass complete to Granit Ready for 26 yards to the BUHSO, 1ST DOWN LSRHS, | P11 |
| | TOUCHDOWN, clock 00:15. | |
| 1-G Buhs 03 | Mason Jones pass attempt to Hunter Jones good. | |
| | | |

Little Snake River 48, Burlington HS 34

5 plays, 59 yards, 1:00

Quin Sheaman kickoff 15 yards to the BUHS35, Rykael Andrew return 2 yards to the BUHS37 (Haydin Davis; Ervey Marquez).

BURLINGTON HS drive start at 00:15.

1-15 Buhs 37 Joe Bassett pass complete to Jordan Casey for 7 yards to the LSRHS36 (Deke Latham). End of half, clock 00:00.

1 play, 7 yards, 0:15 END OF 2nd QUARTER: Little Snake River 48, Burlington HS 34

| | | Time | | 1st D | owns | 3 | Conver | sions | | | | |
|--------------------|-------|-------|---|-------|------|---|--------|-------|---------|-------------|-----------|---|
| Quarter Summary | Score | Poss | R | Р | Χ | Т | 3rd | 4th | Rushing | Passing | Penalties | _ |
| Burlington HS | 20 | 06:03 | 1 | 3 | 0 | 4 | 1-4 | 2-3 | 2-7 | 11-16-0-137 | 2-14 | |
| Little Snake River | 20 | 03:57 | 3 | 3 | 0 | 6 | 1-1 | 0-0 | 6-119 | 3-5-0-65 | 3-29 | |

Play-by-Play Summary (3rd quarter) Burlington HS vs Little Snake River (Nov 16, 2024 at Laramie, Wyo.)

| Start of 3rd quarter, clock 10:00. Kyler Winters kickoff -1 yards to the LSRHS37, out-of-bounds, LSRHS ball on LSRHS37. LITTLE SNAKE RIVER drive start at 10:00. | |
|---|------------|
| 1-15 Lsrhs 37 Bridger Cozzens rush for 38 yards to the BUHS5, 1ST DOWN LSRHS (Jordan Casey). 1-G Buhs 05 Bridger Cozzens rush for 1 yard to the BUHS4 (Rykael Andrew). | R12 |
| 2-G Buhs 04 Bridger Cozzens rush for 4 yards to the BUHSO, clock 08:56, PENALTY LSRHS holding 10 yards to the BUHS14, NO PLAY. | |
| 2-G Buhs 14 Mason Jones pass incomplete to Deke Latham. | |
| 3-G Buhs 14 Mason Jones pass incomplete to Granit Ready. 4-G Buhs 14 Timeout Little Snake River, clock 08:42. | |
| 4-G Buhs 14 Mason Jones pass intercepted by W. Gotfredson at the BUHS3, W. Gotfredson return 0 yards | |
| to the BUHS3, out-of-bounds. 5 plays, 29 yards, 1:26 | |
| BURLINGTON HS drive start at 08:34. 1-15 Buhs 03 Joe Bassett rush for loss of 1 yard to the BUHS2 (Tymber Cozzens; Bridger Cozzens). | |
| 2-16 Buhs 02 Joe Bassett pass complete to Kyler Winters for 11 yards to the BUHS13 (Hunter Jones). | |
| 3-5 Buhs 13 Jordan Casey pass complete to Kyler Winters for loss of 12 yards to the BUHS1, fumble forced by Tymber Cozzens, fumble by Kyler Winters recovered by LSRHS Granit Ready at | |
| BUHSO, TOUCHDOWN, clock 07:32. | |
| <i>3 plays, minus 3 yards, 1:02</i> 1-G Buhs 03 Mason Jones pass attempt failed. | |
| Little Snake River 54, Burlington HS 34 | |
| Quin Sheaman kickoff 12 yards to the BUHS38, downed. BURLINGTON HS drive start at 07:32. | |
| 1-15 Buhs 38 Kole Walker pass complete to B. Wardell for 20 yards to the LSRHS22, 1ST DOWN BUHS. | P10 |
| 1-15 Lsrhs 22 Joe Bassett pass complete to Jordan Casey for 5 yards to the LSRHS17 (Granit Ready; Deke Latham). | |
| 2-10 Lsrhs 17 Kole Walker pass complete to W. Gotfredson for 17 yards to the LSRHS0, 1ST DOWN BUHS, TOUCHDOWN, clock 06:45. | P11 |
| 1-G Lsrhs 03 B. Wardell kick attempt good. Little Snake River 54, Burlington HS 42 | |
| 3 plays, 42 yards, 0:47 | |
| Kyler Winters kickoff 35 yards to the LSRHS15, downed. LITTLE SNAKE RIVER drive start at 06:45. | |
| 1-15 Lsrhs 15 Bridger Cozzens rush for 1 yard to the LSRHS16 (W. Gotfredson). | |
| 2-14 Lsrhs 16 Bridger Cozzens rush for 24 yards to the 40 yardline, 1ST DOWN LSRHS (Kyler Winters). 1-15 Lsrhs 40 Bridger Cozzens rush for 3 yards to the BUHS37 (Joe Bassett). | R13 |
| 2-12 Buhs 37 Deke Latham rush for 1 yard to the BUHS36 (Rykael Andrew; W. Gotfredson). | |
| 3-11 Buhs 36 Mason Jones pass incomplete to Hunter Jones. 4.11 Pubs 36 Mason Jones pass complete to Pridger Correspondence to the PULISO 1ST DOWN LSPUS | D1.4 |
| 4-11 Buhs 36 Mason Jones pass complete to Bridger Cozzens for 36 yards to the BUHSO, 1ST DOWN LSRHS, TOUCHDOWN, clock 05:06. | P14 |
| 1-G Buhs 03 Mason Jones pass attempt to Granit Ready good. | |
| Little Snake River 61, Burlington HS 42 6 plays, 65 yards, 1:39 | |
| Quin Sheaman kickoff 10 yards to the 40 yardline, Kyler Winters return 6 yards to the | |
| LSRHS34 (Haydin Davis). BURLI NGTON HS drive start at 05:06. | |
| 1-15 Lsrhs 34 Kole Walker rush for 1 yard to the LSRHS33, out-of-bounds (Bridger Cozzens). | |
| 2-14 Lsrhs 33 Kole Walker pass complete to Jordan Casey for 14 yards to the LSRHS19, 1ST DOWN BUHS (Hunter Jones). | P12 |
| 1-15 Lsrhs 19 PENALTY BUHS false start 5 yards to the LSRHS24. | |
| 1-20 Lsrhs 24 Kole Walker pass intercepted by Bridger Cozzens at the LSRHS18, Bridger Cozzens return 0 yards to the LSRHS18, out-of-bounds. | |
| yards to the ESKris 18, out-of-bounds. 3 plays, 10 yards, 0:38 | |
| LITTLE SNAKE RIVER drive start at 04:28. | D1E |
| 1-15 Lsrhs 18 Bridger Cozzens rush for 24 yards to the BUHS38, 1ST DOWN LSRHS, out-of-bounds (B. Wardell). | R15 |
| 1-15 Buhs 38 Mason Jones pass complete to A. Kunsman for 38 yards to the BUHSO, 1ST DOWN LSRHS, TOUCHDOWN, clock 03:53. | P16 |
| 1-G Buhs 03 Tymber Cozzens kick attempt good. Little Snake River 69, Burlington HS 42 | |
| 1-G Lsrhs 30 PENALTY BUHS personal foul 15 yards to the BUHS35. 2 plays, 62 yards, 0:35 | |
| Quin Sheaman kickoff 18 yards to the BUHS17, Rykael Andrew return 5 yards to the BUHS22 | |
| (Tymber Cozzens; Haydin Davis). BURLINGTON HS drive start at 03:53. | |
| 1-15 Buhs 22 B. Wardell rush for 9 yards to the BUHS31 (Granit Ready). | D10 |
| 2-6 Buhs 31 B. Wardell rush for 9 yards to the 40 yardline, 1ST DOWN BUHS (Granit Ready). 1-15 Buhs 40 Jordan Casey rush for 24 yards to the LSRHS16, 1ST DOWN BUHS (Tymber Cozzens; Granit | R13 R14 |

Play-by-Play Summary (3rd quarter) Burlington HS vs Little Snake River (Nov 16, 2024 at Laramie, Wyo.)

| | | Ready). | |
|----------|-------------|---|-----|
| 1-15 | Lsrhs 16 | B. Wardell rush for 12 yards to the LSRHS4, out-of-bounds (Deke Latham; Granit Ready). | |
| 2-3 | Lsrhs 04 | Joe Bassett rush for 1 yard to the LSRHS3 (Bridger Cozzens; Tymber Cozzens). | |
| 3-2 | Lsrhs 03 | Jordan Casey rush for no gain to the LSRHS3 (Hunter Jones). | |
| 4-2 | Lsrhs 03 | Timeout Burlington HS, clock 02:28. | |
| 4-2 | Lsrhs 03 | Joe Bassett rush for 2 yards to the LSRHS1, 1ST DOWN BUHS (Granit Ready; Deke Latham). | R15 |
| 1-G | Lsrhs 01 | Joe Bassett rush for 1 yard to the LSRHS0, TOUCHDOWN, clock 01:49. | |
| 1-G | Lsrhs 03 | B. Wardell kick attempt good. | |
| | | Little Snake River 69, Burlington HS 50 | |
| 1-G | Buhs 30 | PENALTY LSRHS roughing the kicker 5 yards to the BUHS35. | |
| | | 8 plays, 58 yards, 2:04 | |
| | | Kyler Winters kickoff 25 yards to the LSRHS20, out-of-bounds, LSRHS ball on LSRHS20. | |
| LITTLE S | SNAKE RIV | ER drive start at 01:49. | |
| 1- | -15 Lsrhs 2 | 0 Bridger Cozzens rush for 30 yards to the BUHS30, 1ST DOWN LSRHS (B. Wardell). | R17 |
| 1. | -15 Buhs 30 | Mason Jones pass incomplete to Bridger Cozzens, PENALTY BUHS pass interference 15 yards | X18 |
| | | to the BUHS15, 1ST DOWN LSRHS, NO PLAY. | |
| 1- | -G Buhs 15 | Bridger Cozzens rush for 15 yards to the BUHS0, clock 00:57, PENALTY LSRHS holding 7 | |
| | | yards to the BUHS22, NO PLAY. | |
| 1- | -G Buhs 22 | 2 Bridger Cozzens rush for 22 yards to the BUHS0, TOUCHDOWN, clock 00:50. | |
| 1. | -G Buhs 03 | 3 Tymber Cozzens kick attempt failed. | |
| | | Little Snake River 75, Burlington HS 50 | |

2 plays, 60 yards, 0:59

Quin Sheaman kickoff 16 yards to the BUHS34, B. Wardell return 4 yards to the BUHS38 (Haydin Davis; Ervey Marquez).

BURLINGTON HS drive start at 00:50.

1-15 Buhs 38 Kole Walker sacked for loss of 9 yards to the BUHS29 (Tymber Cozzens).

2-24 Buhs 29 Kole Walker pass intercepted by Bridger Cozzens at the BUHS30, Bridger Cozzens return 22 yards to the BUHS8 (Jordan Casey).

2 plays, minus 9 yards, 0:50

LITTLE SNAKE RIVER drive start at 00:00.

END OF 3rd QUARTER: Little Snake River 75, Burlington HS 50

| | | Time | | 1st D | owns | 3 | Conver | sions | | | |
|--------------------|-------|-------|---|-------|------|---|--------|-------|---------|----------|-----------|
| Quarter Summary | Score | Poss | R | Р | Χ | Т | 3rd | 4th | Rushing | Passing | Penalties |
| Burlington HS | 16 | 05:21 | 3 | 3 | 0 | 6 | 0-2 | 1-1 | 11-49 | 6-8-2-54 | 3-35 |
| Little Snake River | 27 | 04:39 | 4 | 2 | 1 | 7 | 0-2 | 1-2 | 9-144 | 2-6-1-74 | 3-22 |

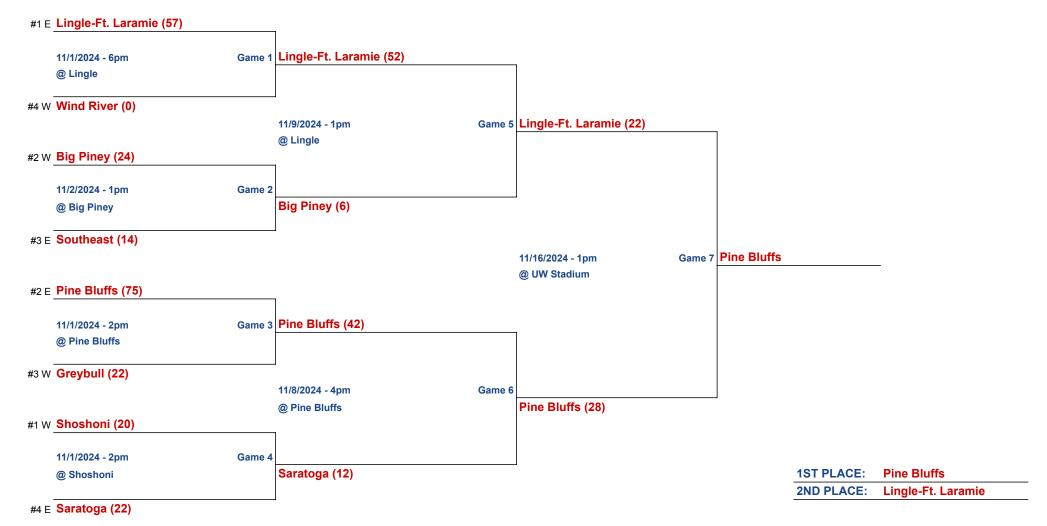
Play-by-Play Summary (4th quarter) Burlington HS vs Little Snake River (Nov 16, 2024 at Laramie, Wyo.)

| 1-G Buhs 08 1-G Buhs 08 1-G Buhs 03 | Start of 4th quarter, clock 10:00. Bridger Cozzens rush for 8 yards to the BUHSO, TOUCHDOWN, clock 09:54. Mason Jones pass attempt failed. | |
|---|--|-----|
| | Little Snake River 81, Burlington HS 50 | |
| | 1 play, 8 yards, 0:06 | |
| 5.15.11.67.61.11.6 | Quin Sheaman kickoff 11 yards to the BUHS39, downed. | |
| BURLINGTON HS drive | | |
| | e Bassett rush for 1 yard to the 40 yardline, fumble by Joe Bassett recovered by LSRHS | |
| Er | vey Marquez at 40 yardline. | |
| LITTLE SNAKE RIVER | 1 play, 1 yard, 0:14 | |
| 1-15 Lsrhs 40 | Bridger Cozzens rush for 40 yards to the BUHSO, 1ST DOWN LSRHS, TOUCHDOWN, clock 09:22. | R19 |
| 1-15 LSITIS 40 1-G Buhs 03 | Mason Jones pass attempt failed. | RIY |
| I-G Buils 03 | Little Snake River 87, Burlington HS 50 | |
| | 1 play, 40 yards, 0:18 | |
| | Quin Sheaman kickoff 18 yards to the BUHS32, downed. | |
| BURLINGTON HS drive | | |
| | Broederlow rush for 12 yards to the LSRHS36, out-of-bounds (Granit Ready). | |
| | Broederlow rush for loss of 1 yard to the LSRHS37 (Deke Latham). | |
| | Broederlow pass complete to W. Gotfredson for 12 yards to the LSRHS25, 1ST DOWN BUHS. | P16 |
| | Broederlow pass incomplete to Jesus Perez. | |
| | Broederlow pass complete to W. Gotfredson for 11 yards to the LSRHS14 (Bridger | |
| | ozzens). | |
| | Broederlow pass complete to Joe Bassett for 4 yards to the LSRHS10, 1ST DOWN BUHS | P17 |
| | ridger Cozzens). | |
| 1-G Lsrhs 10 Jo | e Bassett pass incomplete to Rykael Andrew (Granit Ready). | |
| 2-G Lsrhs 10 Ry | /kael Andrew pass complete to Joe Bassett for 5 yards to the LSRHS5 (Granit Ready). | |
| 3-G Lsrhs 05 Jo | rdan Casey pass complete to W. Gotfredson for 4 yards to the LSRHS1 (Hunter Jones). | |
| 4-G Lsrhs 01 Jo | e Bassett rush for no gain to the LSRHS1 (Ervey Marquez). | |
| | 10 plays, 47 yards, 3:50 | |
| LITTLE SNAKE RIVER | drive start at 05:32. | |
| 1-15 Lsrhs 01 | Bridger Cozzens rush for 19 yards to the LSRHS20, 1ST DOWN LSRHS (Kyler Winters). | R20 |
| 1-15 Lsrhs 20 | Bridger Cozzens rush for 2 yards to the LSRHS22 (B. Wardell). | |
| 2-13 Lsrhs 22 | Bridger Cozzens rush for 7 yards to the LSRHS29 (Kyler Winters). | |
| 3-6 Lsrhs 29 | Bridger Cozzens rush for 26 yards to the BUHS25 (Jordan Casey), PENALTY LSRHS holding 8 | |
| | yards to the LSRHS21, NO PLAY. | |
| 3-14 Lsrhs 21 | Granit Ready rush for 58 yards to the BUHS1, 1ST DOWN LSRHS (Kyler Winters). | R21 |
| 1-G Buhs 01 | TEAM rush for loss of 1 yard to the BUHS2. | |
| 2-G Buhs 02 | TEAM rush for loss of 1 yard to the BUHS3. | |
| | End of game, clock 00:00. | |
| | 6 plays, 76 yards, 5:32 | |
| | FINAL SCORE: Little Snake River 87, Burlington HS 50 | |
| | Time 1st Downs Conversions | |
| Quarter Summa | | |

| | | Time | | 1st D | owns | 5 | Conve | rsions | | | |
|--------------------|-------|-------|---|-------|------|---|-------|--------|---------|----------|-----------|
| Quarter Summary | Score | Poss | R | Р | X | Т | 3rd | 4th | Rushing | Passing | Penalties |
| Burlington HS | 0 | 04:04 | 0 | 2 | 0 | 2 | 2-3 | 0-1 | 4-12 | 5-7-0-36 | 0-0 |
| Little Snake River | 12 | 05:56 | 3 | 0 | 0 | 3 | 1-1 | 0-0 | 8-132 | 0-0-0-0 | 1-8 |

2024 WHSAA 1A-9 Man State Football Championships





Box Score (Final) The Automated ScoreBook Pine Bluffs HS vs Lingle-Fort Laramie (Nov 16, 2024 at Laramie, Wyo.)

| Score by Quarters | 1 | 2 | 3 | 4 | Total |
|---------------------|---|----|---|----|-------|
| Pine Bluffs HS | 0 | 21 | 7 | 0 | 28 |
| Lingle-Fort Laramie | 0 | 0 | 7 | 15 | 22 |

| Qtr | Time | Scoring play |
|-----|-------|---|
| 2nd | 08:46 | PBHS - Ryan Mohren 35 yd run (C. Freeburg kick failed), 7-80 2:58 |
| | 02:47 | PBHS - C. Freeburg 38 yd run (C. Freeburg rush), 7-77 2:22 |
| | 00:26 | PBHS - C. Freeburg 11 yd run (C. Freeburg kick), 6-40 1:06 |
| 3rd | 09:42 | LFLHS - Louden Bremer 1 yd run (Anthony Arnusch kick), 5-29 2:18 |
| | 02:00 | PBHS - Carl Fornstrom 18 yd pass from C. Freeburg (C. Freeburg kick), 9-55 5:27 |
| 4th | 11:19 | LFLHS - Kaiden Riggs 37 yd pass from Brady Cook (Anthony Arnusch kick), 7-68 2:41 |
| | 02:28 | LFLHS - Brody Roberts 36 yd pass from Brady Cook (Louden Bremer rush), 2-36 0:09 |

| | PBHS | <u>LFLHS</u> |
|----------------------------|---------|--------------|
| FIRST DOWNS | 18 | 12 |
| RUSHES-YARDS (NET) | 43-276 | 37-102 |
| PASSING YDS (NET) | 37 | 145 |
| Passes Att-Comp-Int | 12-4-1 | 12-6-1 |
| TOTAL OFFENSE PLAYS-YARDS | 55-313 | 49-247 |
| Fumble Returns-Yards | 0-0 | 1-2 |
| Punt Returns-Yards | 0-0 | 2-23 |
| Kickoff Returns-Yards | 0-0 | 5-103 |
| Interception Returns-Yards | 1-0 | 1-0 |
| Punts (Number-Avg) | 3-35.3 | 3-44.7 |
| Fumbles-Lost | 3-2 | 3-1 |
| Penalties-Yards | 6-35 | 8-52 |
| Possession Time | 24:15 | 23:45 |
| Third-Down Conversions | 5 of 12 | 3 of 9 |
| Fourth-Down Conversions | 2 of 2 | 1 of 3 |
| Red-Zone Scores-Chances | 2-2 | 1-1 |
| Sacks By: Number-Yards | 3-17 | 1-6 |

RUSHING: Pine Bluffs HS-C. Freeburg 17-147; Ryan Mohren 9-76; Jesus Solis 14-35; Shawn Shmidl 1-12; Gabe Federer 1-5; Justin Lerwick 1-1. Lingle-Fort Laramie-Kaiden Riggs 16-57; Louden Bremer 13-55; Colt Brown 3-5; Brady Cook 5-minus 15.

PASSING: Pine Bluffs HS-C. Freeburg 4-12-1-37. Lingle-Fort Laramie-Brady Cook 5-11-1-148; Louden Bremer 1-1-0-minus 3.

RECEIVING: Pine Bluffs HS-Shawn Shmidl 2-14; Carl Fornstrom 1-18; Justin Lerwick 1-5. Lingle-Fort Laramie-Brody Roberts 3-51; Elijah Hatch 1-60; Kaiden Riggs 1-37; Colt Brown 1-minus 3.

INTERCEPTIONS: Pine Bluffs HS-C. Freeburg 1-0. Lingle-Fort Laramie-Anthony Arnusch 1-0.

FUMBLES: Pine Bluffs HS-Jesus Solis 2-1; Ryan Mohren 1-1. Lingle-Fort Laramie-Kaiden Riggs 2-1; Brady Cook 1-0.

Pine Bluffs HS (10-1) vs. Lingle-Fort Laramie (10-1)

Date: Nov 16, 2024 • Site: Laramie, Wyo. • Stadium: War Memorial Stadium

Attendance:

Kickoff time: 1 p.m. • End of Game: 3:12 • Total elapsed time: 2:12

Officials:

Temperature: • Wind: • Weather:

SACKS (UA-A): Pine Bluffs HS-Travis Lerwick 2-0; Justin Lerwick 0-1; T.Reifschneider 0-1. Lingle-Fort Laramie-Cooper Smith 1-0.

TACKLES (UA-A): Pine Bluffs HS-Ethan Bomberger 6-4; Ryan Mohren 2-7; Travis Lerwick 3-4; Gabe Federer 2-4; C. Freeburg 3-2; T.Reifschneider 3-2; Shawn Shmidl 2-3; Justin Lerwick 1-3; Cade Fornstrom 3-0; Coalton Bymer 1-1; Colby Lerwick 1-0; Ayden Soto 1-0; Jesus Solis 1-0. Lingle-Fort Laramie-Cooper Smith 9-4; Louden Bremer 9-1; Colt Brown 5-3; Colter McFarlin 1-5; Brayden Posten 4-1; Brody Roberts 3-0; Kaiden Riggs 1-2; Ned Nelson 1-0.

Pine Bluffs HS: 3-Carl Fornstrom, 4-Shawn Shmidl, 5-C. Freeburg, 6-Cade Fornstrom, 8-Justin Lerwick, 10-Jesus Solis, 11-Colby Lerwick, 13-Ayden Soto, 23-Ryan Mohren, 32-Gabe Federer, 34-Travis Lerwick, 40-Coalton Bymer, 45-T.Reifschneider, 50-Ethan Bomberger.

Lingle-Fort Laramie: 2-Colt Brown, 5-Brayden Posten, 7-Anthony Arnusch, 8-Kaiden Riggs, 14-Louden Bremer, 17-Brady Cook, 20-Elijah Hatch, 24-Ned Nelson, 55-Colter McFarlin, 77-Cooper Smith, 88-Brody Roberts.

Scoring Summary (Final) The Automated ScoreBook

Pine Bluffs HS vs Lingle-Fort Laramie (Nov 16, 2024 at Laramie, Wyo.)

Pine Bluffs HS (10-1) vs. Lingle-Fort Laramie (10-1)

Date: Nov 16, 2024 • Site: Laramie, Wyo. • Stadium: War Memorial Stadium

Attendance:

| Score by Quarters | 1 | 2 | 3 | 4 | Total |
|---------------------|---|----|---|----|-------|
| Pine Bluffs HS | 0 | 21 | 7 | 0 | 28 |
| Lingle-Fort Laramie | 0 | 0 | 7 | 15 | 22 |

| Qtr Time | Scoring Play | V-H |
|-----------|---|---------|
| 2nd 08:46 | PBHS - Ryan Mohren 35 yd run (C. Freeburg kick failed), 7-80 2:58 | 6 - 0 |
| 02:47 | PBHS - C. Freeburg 38 yd run (C. Freeburg rush), 7-77 2:22 | 14 - 0 |
| 00:26 | PBHS - C. Freeburg 11 yd run (C. Freeburg kick), 6-40 1:06 | 21 - 0 |
| 3rd 09:42 | LFLHS - Louden Bremer 1 yd run (Anthony Arnusch kick), 5-29 2:18 | 21 - 7 |
| 02:00 | PBHS - Carl Fornstrom 18 yd pass from C. Freeburg (C. Freeburg kick), 9-55 5:27 | 28 - 7 |
| 4th 11:19 | LFLHS - Kaiden Riggs 37 yd pass from Brady Cook (Anthony Arnusch kick), 7-68 2:41 | 28 - 14 |
| 02:28 | LFLHS - Brody Roberts 36 yd pass from Brady Cook (Louden Bremer rush), 2-36 0:09 | 28 - 22 |

Kickoff time: 1 p.m. • End of Game: 3:12 • Total elapsed time: 2:12

Officials:

Temperature: • Wind: • Weather:

Team Statistics (Final) The Automated ScoreBook Pine Bluffs HS vs Lingle-Fort Laramie (Nov 16, 2024 at Laramie, Wyo.)

| | PBHS | LFLHS |
|-------------------------------------|------------|------------|
| FIRST DOWNS | 18 | 12 |
| Rushing | 15 | 7 |
| Passing | 2 | 4 |
| Penalty | 1 | 1 |
| NET YARDS RUSHING | 276 | 102 |
| Rushing Attempts | 43 | 37 |
| Average Per Rush | 6.4 | 2.8 |
| Rushing Touchdowns | 3 | 1 |
| Yards Gained Rushing | 294 | 134 |
| Yards Lost Rushing | 18 | 32 |
| NET YARDS PASSING | 37 | 145 |
| Completions-Attempts-Int | 4-12-1 | 6-12-1 |
| Average Per Attempt | 3.1 | 12.1 |
| Average Per Completion | 9.2 | 24.2 |
| Passing Touchdowns | 1 | 2 |
| TOTAL OFFENSE YARDS | 313 | 247 |
| Total offense plays | 55 | 49 |
| Average Gain Per Play | 5.7 | 5.0 |
| Fumbles: Number-Lost | 3-2 | 3-1 |
| Penalties: Number-Yards | 6-35 | 8-52 |
| PUNTS-YARDS | 3-106 | 3-134 |
| Average Yards Per Punt | 35.3 | 44.7 |
| Net Yards Per Punt | 27.7 | 31.3 |
| Inside 20 | 0 | 0 |
| 50+ Yards | 0 | 0 |
| Touchbacks | 0 | 2 |
| Fair catch | 1 | 0 |
| KICKOFFS-YARDS | 5-192 | 3-134 |
| Average Yards Per Kickoff | 38.4 | 44.7 |
| Net Yards Per Kickoff | 17.8 | 31.3 |
| Touchbacks | 0 | 2 |
| Fair Catch Yards | 0 | 0 |
| Punt returns: Number-Yards-TD | 0-0-0 | 2-23-0 |
| Average Per Return | 0.0 | 11.5 |
| Kickoff returns: Number-Yds-TD | 0-0-0 | 5-103-0 |
| Average Per Return | 0.0 | 20.6 |
| Interceptions: Number-Yds-TD | 1-0-0 | 1-0-0 |
| Fumble Returns: Number-Yds-TD | 0-0-0 | 1-2-0 |
| Miscellaneous Yards Possession Time | 0 24:15 | 0 23:45 |
| 1st Quarter | 3:55 | 8:05 |
| 2nd Quarter | 6: 26 | 5:34 |
| 3rd Quarter | 5:36 | 6:24 |
| 4th Quarter | 8:18 | 3:42 |
| Third-Down Conversions | 5 of 12 | 3 of 9 |
| Fourth-Down Conversions | 2 of 2 | 1 of 3 |
| Red-Zone Scores-Chances | 2-2 | 1-1 |
| Touchdowns | 2-2 | 1-1 |
| Field goals | 0-2 | 0-1 |
| Sacks By: Number-Yards | 3-17 | 1-6 |
| PAT Kicks | 2-3 | 2-2 |
| Field Goals | 0-0 | 0-0 |
| Points off turnovers | 7 | 0-0 |
| TOTALS OF LATIOVELS | , | J |

Individual Statistics (Final) The Automated ScoreBook

Pine Bluffs HS vs Lingle-Fort Laramie (Nov 16, 2024 at Laramie, Wyo.)

Pine Bluffs HS

Lingle-Fort Laramie

| Rushing C. Freeburg Ryan Mohren Jesus Solis Shawn Shmidl Gabe Federer Justin Lerwick Totals | No. Gain Loss Net TD Lg Avg 17 157 10 147 2 38 8.6 9 80 4 76 1 35 8.4 14 39 4 35 0 13 2.5 1 12 0 12 0 12 12.0 1 5 0 5 5 5.0 1 1 0 1 0 1 1.0 43 294 18 276 3 38 6.4 | Rushing No. Gain Loss Net TD Lg Avg Kaiden Riggs 16 62 5 57 0 11 3.6 Louden Bremer 13 63 8 55 1 14 4.2 Colt Brown 3 6 1 5 0 4 1.7 Brady Cook 5 3 18 -15 0 3 -3.0 Totals 37 134 32 102 1 14 2.8 |
|---|--|---|
| Passing C. Freeburg Totals | C-A-I Yds TD Long Sack 4-12-1 37 1 18 1 4-12-1 37 1 18 1 | Passing C-A-I Yds TD Long Sack Brady Cook 5-11-1 148 2 60 3 Louden Bremer 1-1-0 -3 0 0 0 Totals 6-12-1 145 2 60 3 |
| Receiving Shawn Shmidl Carl Fornstrom Justin Lerwick Totals | No. Yards TD Long 2 14 0 8 1 18 1 18 1 5 0 5 4 37 1 18 | Receiving No. Yards TD Long Brody Roberts 3 51 1 36 Elijah Hatch 1 60 0 60 Kaiden Riggs 1 37 1 37 Colt Brown 1 -3 0 0 Totals 6 145 2 60 |
| Punting Gabe Federer Totals | No. Yds Avg Long In20 TB 3 106 35.3 39 0 0 3 106 35.3 39 0 0 | Punting No. Yds Avg Long In20 TB Kaiden Riggs 3 134 44.7 48 0 2 Totals 3 134 44.7 48 0 2 |
| Returns C. Freeburg Totals | Punt Kickoff Intercept No Yds Lg No Yds Lg No Yds Lg 0 0 0 0 1 0 0 0 0 0 0 0 1 0 0 | Returns No Yds Lg |
| Field goals | Qtr Time Dist Result | Field goals |
| Kickoffs Gabe Federer C. Freeburg | No. Yards Avg TB OB 4 152 38.0 0 0 1 40 40.0 0 0 | Kickoffs No. Yards Avg TB OB Anthony Arnusch 3 134 44.7 2 0 |
| All-purpose C. Freeburg Ryan Mohren Jesus Solis Shawn Shmidl | Run Rcv KR PR IR Total 147 0 0 0 0 147 76 0 0 0 0 76 35 0 0 0 0 35 12 14 0 0 0 26 | All-purpose Run Rcv KR PR IR Total Kaiden Riggs 57 37 75 0 0 169 Louden Bremer 55 0 17 23 0 95 Elijah Hatch 0 60 11 0 0 71 Brody Roberts 0 51 0 0 0 51 |

FUMBLES: Pine Bluffs HS-Jesus Solis 2-1; Ryan Mohren 1-1. Lingle-Fort Laramie-Kaiden Riggs 2-1; Brady Cook 1-0.

Defensive Statistics (Final) The Automated ScoreBook Pine Bluffs HS vs Lingle-Fort Laramie (Nov 16, 2024 at Laramie, Wyo.)

| # Pine Bluffs HS | Solo | Ast | Total | Sacks-Yds | TFL-Yds | FF | FR-Yds | Int-Yds | BrUp | Blks | QBH |
|--|-----------------------|---------------------------------|------------------------------|-------------|------------------------------------|----|--------|---|---|-------------|-------------|
| 50 Ethan Bomberger | 6 | 4 | 10 | - | 1.5-4 | 1 | - | - | - | - | - |
| 23 Ryan Mohren | 2 | 7 | 9 | - | - | - | 1-0 | - | - | - | - |
| 34 Travis Lerwick | 3 | 4 | 7 | 2.0-9 | 2.5-13 | - | - | - | - | - | - |
| 32 Gabe Federer | 2 | 4 | 6 | - | 0.5-0 | - | - | - | - | - | - |
| 45 T.Reifschneider | 3 | 2 | 5 | 0.5-4 | 0.5-4 | - | - | - | - | - | - |
| 5 C. Freeburg | 3 | 2 | 5 | - | - | - | - | 1-0 | - | - | - |
| 4 Shawn Shmidl | 2 | 3 | 5 | - | 1.0-4 | - | - | - | 1 | - | - |
| 8 Justin Lerwick | 1 | 3 | 4 | 0.5-4 | 1.0-8 | - | - | - | - | - | - |
| 6 Cade Fornstrom | 3 | Ο | 3 | - | - | - | - | - | - | - | - |
| 40 Coalton Bymer | 1 | 1 | 2 | - | - | - | - | - | - | - | - |
| 13 Ayden Soto | 1 | Ο | 1 | - | - | - | - | - | - | - | - |
| 10 Jesus Solis | 1 | 0 | 1 | - | - | - | - | - | - | - | - |
| 11 Colby Lerwick | 1 | 0 | 1 | - | - | - | - | - | - | | |
| Totals | 29 | 30 | 59 | 3.0-17 | 7.0-33 | 1 | 1-0 | 1-0 | 1 | 0 | 0 |
| | | | | | | | | | | | |
| # Lingle-Fort Laram | nie Solo | Ast | Total | Sacks-Yds | TFL-Yds | FF | FR-Yds | Int-Yds | BrUp | DILC | QBH |
| 77 Cooper Smith | | | | 000110 1010 | II L-IU3 | ГГ | rk-ius | THE TUS | ы ор | Blks | <u> </u> |
| | 9 | 4 | 13 | 1.0-6 | 2.0-7 | - | 1-0 | - | <u>ыор</u> - | BIKS - | - |
| 14 Louden Bremer | 9 | | | | | | | - | - - | - - | - |
| 14 Louden Bremer2 Colt Brown | - | 4 | 13 | | 2.0-7 | | 1-0 | - - - | - - - | - - - | - - |
| | 9 | 4 1 | 13 10 | | 2.0-7 | | 1-0 | - - - | - - - - | | - - - |
| 2 Colt Brown | 9 | 4 1 3 | 13 10 8 | | 2.0-7 | | 1-0 | - - - - | - - - - - | | - |
| 2 Colt Brown55 Colter McFarlin | 9 5 1 | 4 1 3 5 | 13 10 8 6 | | 2.0-7 | | 1-0 | | - - - - - - | | - |
| 2 Colt Brown55 Colter McFarlin5 Brayden Posten | 9 5 1 4 | 4 1 3 5 1 | 13 10 8 6 5 | | 2.0-7 | | 1-0 | - - - - - | | | - |
| 2 Colt Brown55 Colter McFarlin5 Brayden Posten88 Brody Roberts | 9 5 1 4 3 | 4 1 3 5 1 0 | 13 10 8 6 5 | | 2.0-7 2.0-2 - - - - | | 1-0 | - - - - - - | - - - - - - - - | | - |
| 2 Colt Brown55 Colter McFarlin5 Brayden Posten88 Brody Roberts8 Kaiden Riggs | 9 5 1 4 3 | 4 1 3 5 1 0 2 | 13 10 8 6 5 3 | | 2.0-7 2.0-2 - - - - | | 1-0 | - - - - - - - - 1-0 | - - - - - - - - 1 | | - |

Drive Chart (By Team) (Final) The Automated ScoreBook Pine Bluffs HS vs Lingle-Fort Laramie (Nov 16, 2024 at Laramie, Wyo.)

| | | | Drive S | tarted | | Drive | e Ended | Consumed | | |
|------|-----|------|---------|--------------|------|-------|--------------|----------|--------|--|
| Team | Qtr | Spot | Time | Obtained | Spot | Time | How lost | PI - Yds | TOP | |
| PBHS | 1st | P20 | 12:00 | Kickoff | P34 | 10:16 | Punt | 4 - 14 | 1:44 | |
| PBHS | | P20 | 05:21 | Punt | P14 | 03:10 | Punt | 3 - (6) | 2:11 | |
| PBHS | 2nd | P20 | 11:44 | Punt | LOO | 08:46 | *TOUCHDOWN | 7 - 80 | 2:58 | |
| PBHS | | P23 | 05:09 | Punt | L00 | 02:47 | *TOUCHDOWN | 7 - 77 | 2:22 | |
| PBHS | | L40 | 01:32 | Fumble | L00 | 00:26 | *TOUCHDOWN | 6 - 40 | 1:06 . | |
| PBHS | 3rd | P46 | 09:42 | Kickoff | P50 | 09:33 | Fumble | 1 - 4 | 0:09 | |
| PBHS | | P45 | 07:27 | Downs | LOO | 02:00 | *TOUCHDOWN | 9 - 55 | 5:27 . | |
| PBHS | 4th | P20 | 11:19 | Kickoff | L38 | 06:40 | Interception | 10 - 42 | 4:39 | |
| PBHS | | P50 | 03:53 | Downs | P46 | 03:49 | Fumble | 1 - (4) | 0:04 | |
| PBHS | | P15 | 03:44 | Interception | P11 | 02:37 | Punt | 3 - (4) | 1:07 | |
| PBHS | | P50 | 02:28 | Kickoff | L40 | 00:00 | End of half | 4 - 10 | 2:28 | |
| | | | | | | | | | | |

| | 1st | 2nd | 3rd | 4th | 1st | 2nd | |
|------------------------|-------|-------|-------|-------|-------|-------|-------|
| Pine Bluffs HS | Qtr | Qtr | Qtr | Qtr | Half | Half | Total |
| Time of possession | 03:55 | 06:26 | 05:36 | 08:18 | 10:21 | 13:54 | 24:15 |
| 3rd down conversions | 0-2 | 3-3 | 1-2 | 1-5 | 3-5 | 2-7 | 5-12 |
| Average field position | P20 | P34 | P45 | P33 | P28 | P37 | P33 |
| 4th down conversions | 0-0 | 0-0 | 1-1 | 1-1 | 0-0 | 2-2 | 2-2 |

| | Drive Started | | | | | Drive | e Ended | Consum | ned |
|-------|---------------|------|-------|--------------|------|-------|--------------|----------|-------|
| Team | Qtr | Spot | Time | Obtained | Spot | Time | How lost | PI - Yds | TOP |
| LFLHS | 1st | L36 | 10:16 | Punt | P43 | 05:21 | Punt | 7 - 21 | 4:55 |
| LFLHS | | L41 | 03:10 | Punt | P48 | 11:44 | Punt | 7 - 11 | 3:26 |
| LFLHS | 2nd | L37 | 08:46 | Kickoff | L34 | 05:09 | Punt | 5 - (3) | 3:37 |
| LFLHS | | L25 | 02:47 | Kickoff | L40 | 01:32 | Fumble | 3 - 15 | 1:15 |
| LFLHS | | L46 | 00:26 | Kickoff | P46 | 00:00 | End of half | 1 - 8 | 0:26 |
| LFLHS | 3rd | P29 | 12:00 | Kickoff | P00 | 09:42 | *TOUCHDOWN | 5 - 29 | 2:18. |
| LFLHS | | P48 | 09:33 | Fumble | P45 | 07:27 | Downs | 4 - 3 | 2:06 |
| LFLHS | | L32 | 02:00 | Kickoff | P00 | 11:19 | *TOUCHDOWN | 7 - 68 | 2:41 |
| LFLHS | 4th | L02 | 06:40 | Interception | L50 | 03:53 | Downs | 6 - 48 | 2:47 |
| LFLHS | | P46 | 03:49 | Fumble | P40 | 03:44 | Interception | 2 - 6 | 0:05 |
| LFLHS | | P36 | 02:37 | Punt | P00 | 02:28 | *TOUCHDOWN | 2 - 36 | 0:09 |

| | 1st | 2nd | 3rd | 4th | 1st | 2nd | |
|------------------------|-------|-------|-------|-------|-------|-------|-------|
| Lingle-Fort Laramie | Qtr | Qtr | Qtr | Qtr | Half | Half | Total |
| Time of possession | 08:05 | 05:34 | 06:24 | 03:42 | 13:39 | 10:06 | 23:45 |
| 3rd down conversions | 1-3 | 0-2 | 1-2 | 1-2 | 1-5 | 2-4 | 3-9 |
| Average field position | L38 | L36 | P49 | L40 | L37 | L45 | L41 |
| 4th down conversions | 1-1 | 0-0 | 0-1 | 0-1 | 1-1 | 0-2 | 1-3 |

Drive Chart (By Quarter) (Final) The Automated ScoreBook Pine Bluffs HS vs Lingle-Fort Laramie (Nov 16, 2024 at Laramie, Wyo.)

| | | _ | Drive S | tarted | | Driv | e Ended | Consum | ned |
|-------|-----|------|---------|--------------|------|-------|--------------|----------|--------|
| Team | Qtr | Spot | Time | Obtained | Spot | Time | How lost | PI - Yds | TOP |
| PBHS | 1st | P20 | 12:00 | Kickoff | P34 | 10:16 | Punt | 4 - 14 | 1:44 |
| LFLHS | | L36 | 10:16 | Punt | P43 | 05:21 | Punt | 7 - 21 | 4:55 |
| PBHS | | P20 | 05:21 | Punt | P14 | 03:10 | Punt | 3 - (6) | 2:11 |
| LFLHS | | L41 | 03:10 | Punt | P48 | 11:44 | Punt | 7 - 11 | 3:26 |
| PBHS | 2nd | P20 | 11:44 | Punt | LOO | 08:46 | *TOUCHDOWN | 7 - 80 | 2:58 |
| LFLHS | | L37 | 08:46 | Kickoff | L34 | 05:09 | Punt | 5 - (3) | 3:37 |
| PBHS | | P23 | 05:09 | Punt | L00 | 02:47 | *TOUCHDOWN | 7 - 77 | 2:22 |
| LFLHS | | L25 | 02:47 | Kickoff | L40 | 01:32 | Fumble | 3 - 15 | 1:15 |
| PBHS | | L40 | 01:32 | Fumble | L00 | 00:26 | *TOUCHDOWN | 6 - 40 | 1:06 . |
| LFLHS | | L46 | 00:26 | Kickoff | P46 | 00:00 | End of half | 1 - 8 | 0:26 |
| LFLHS | 3rd | P29 | 12:00 | Kickoff | P00 | 09:42 | *TOUCHDOWN | 5 - 29 | 2:18 . |
| PBHS | | P46 | 09:42 | Kickoff | P50 | 09:33 | Fumble | 1 - 4 | 0:09 |
| LFLHS | | P48 | 09:33 | Fumble | P45 | 07:27 | Downs | 4 - 3 | 2:06 |
| PBHS | | P45 | 07:27 | Downs | L00 | 02:00 | *TOUCHDOWN | 9 - 55 | 5:27. |
| LFLHS | | L32 | 02:00 | Kickoff | P00 | 11:19 | *TOUCHDOWN | 7 - 68 | 2:41 |
| PBHS | 4th | P20 | 11:19 | Kickoff | L38 | 06:40 | Interception | 10 - 42 | 4:39 |
| LFLHS | | L02 | 06:40 | Interception | L50 | 03:53 | Downs | 6 - 48 | 2:47 |
| PBHS | | P50 | 03:53 | Downs | P46 | 03:49 | Fumble | 1 - (4) | 0:04 |
| LFLHS | | P46 | 03:49 | Fumble | P40 | 03:44 | Interception | 2 - 6 | 0:05 |
| PBHS | | P15 | 03:44 | Interception | P11 | 02:37 | Punt | 3 - (4) | 1:07 |
| LFLHS | | P36 | 02:37 | Punt | P00 | 02:28 | *TOUCHDOWN | 2 - 36 | 0:09 |
| PBHS | | P50 | 02:28 | Kickoff | L40 | 00:00 | End of half | 4 - 10 | 2:28 |

Quickie Statistics (Final) Pine Bluffs HS vs Lingle-Fort Laramie (Nov 16, 2024 at Laramie, Wyo.)

Score

4th 11:19

02:28

FIRST DOWNS

RUSHES-YARDS (NET)

TOTAL OFFENSE PLAYS-YARDS

PASSING YDS (NET)

Passes Att-Comp-Int

PBHS

43-276

12-4-1

55-313

28

18

37

LFLHS

37-102

12-6-1

49-247

22

12

145

28 - 14

28 - 22

| | TOTAL OFFEINSE FLATS-TAK | 03 33-313 | 49-247 | |
|--------------------------------|--|--------------------------------|-----------------------------------|------------|
| | Fumble Returns-Yards | 0-0 | 1-2 | |
| | Punt Returns-Yards | 0-0 | 2-23 | |
| | Kickoff Returns-Yards | 0-0 | 5-103 | |
| | Interception Returns-Yards | 1-0 | 1-0 | |
| | Punts (Number-Avg) | 3-35.3 | 3-44.7 | |
| | Fumbles-Lost | 3-2 | 3-1 | |
| | Penalties-Yards | 6-35 | 8-52 | |
| | Possession Time | 24:15 | 23: 45 | |
| | Third-Down Conversions | 5 of 12 | 3 of 9 | |
| | Fourth-Down Conversions | 2 of 2 | 1 of 3 | |
| | | | | |
| | Red-Zone Scores-Chances | 2-2 | 1-1 | |
| Pine Bluffs HS | | Lingle-Fort Lara | amie | |
| Rushing | No. Gain Loss Net TD Lg Avg | Rushing | No. Gain Loss Net T | D Lg Avg |
| C. Freeburg | 17 157 10 147 2 38 8.6 | Kaiden Riggs | 16 62 5 57 | 0 11 3.6 |
| Ryan Mohren | 9 80 4 76 1 35 8.4 | Louden Bremer | 13 63 8 55 | 1 14 4.2 |
| Jesus Solis | 14 39 4 35 0 13 2.5 | Colt Brown | 3 6 1 5 | 0 4 1.7 |
| Shawn Shmidl | 1 12 0 12 0 12 12.0 | Brady Cook | 5 3 18 -15 | 0 3 -3.0 |
| Passing | C-A-I Yds TD Long Sack | Passing | C-A-I Yds TD | Long Sack |
| C. Freeburg | 4-12-1 37 1 18 1 | Brady Cook | 5-11-1 148 2 | 60 3 |
| e | | Louden Bremer | 1-1-0 -3 0 | 0 0 |
| Receiving | No. Yards TD Long | Receiving | No. Yards TD Lo | ng |
| Shawn Shmidl | 2 14 0 8 | Brody Roberts | 3 51 1 | 36 |
| Carl Fornstrom | 1 18 1 18 | Elijań Hatch | 1 60 0 | 60 |
| Justin Lerwick | 1 5 0 5 | Kaiden Riggs | 1 37 1 | 37 |
| | | Colt Brown | 1 -3 0 | 0 |
| Dunting | No. Vds. Ava Long In20 TP | Dunting | No Vds Ava Lond | a In2O TP |
| <u>Punting</u> Gabe Federer | No. Yds Avg Long In20 TB 3 106 35.3 39 0 0 | <u>Punting</u> Kaiden Riggs | No. Yds Avg Long 3 134 44.7 48 | |
| Gabe rederer | 3 100 35.3 39 0 0 | Kaluen Riggs | 3 134 44.7 40 | 5 0 2 |
| Punt Returns | No. Yards TD Long | Punt Returns | No. Yards TD Lo | |
| | | Louden Bremer | 2 23 0 | 14 |
| Kick Returns | No. Yards TD Long | Kick Returns | No. Yards TD Lo | ng |
| THOIR HOLDING | 140. 14143 12 20119 | Kaiden Riggs | | 51 |
| | | Elijah Hatch | | 11 |
| | | · | | |
| Tackles | UA-A Total Sacks TFL | Tackles | UA-A Total Sacks | <u>TFL</u> |
| Ethan Bomberger | 6-4 10 0.0 1.5 | Cooper Smith | 9-4 13 1.0 | 2.0 |
| Ryan Mohren | 2-7 9 0.0 0.0 | Louden Bremer | 9-1 10 0.0 | 2.0 |
| Travis Lerwick | 3-4 7 2.0 2.5 | Colt Brown | 5-3 8 0.0 | 0.0 |
| Gabe Federer | 2-4 6 0.0 0.5 | Colter McFarlin | 1-5 6 0.0 | 0.0 |
| <u> Otr</u> Time | Scoring Play | | | V-H |
| 2nd 08:46 | PBHS - Ryan Mohren 35 yd run (C. Free | | | 6 - 0 |
| 02:47 | PBHS - C. Freeburg 38 yd run (C. Freeb | | | 14 - 0 |
| 00:26 | PBHS - C. Freeburg 11 yd run (C. Freeb | | | 21 - 0 |
| 3rd 09:42 | LFLHS - Louden Bremer 1 yd run (Antho | | -29 2:18 | 21 - 7 |
| 02:00 | PBHS - Carl Fornstrom 18 yd pass from C. Freeburg (C | C. Freeburg kick), 9-55 5:27 | | 28 - 7 |

LFLHS - Kaiden Riggs 37 yd pass from Brady Cook (Anthony Arnusch kick), 7-68 2:41

LFLHS - Brody Roberts 36 yd pass from Brady Cook (Louden Bremer rush), 2-36 0:09

Play-by-Play Summary (1st quarter) Pine Bluffs HS vs Lingle-Fort Laramie (Nov 16, 2024 at Laramie, Wyo.)

| *Pine Bluffs wins toss | | |
|------------------------------|---|-----|
| 1-10 Pbhs 40 | LFLHS ball on LFLHS40. | |
| 1-10 Pbhs 20 | Anthony Arnusch kickoff 60 yards to the PBHS0, touchback. | |
| | PENALTY LFLHS encroachment 5 yards to the PBHS25. C. Freeburg pass complete to Justin Lerwick for 5 yards to the PBHS30, 1ST DOWN PBHS | P1 |
| 1-5 1 0113 25 | (Colt Brown; Brayden Posten). | ' ' |
| 1-10 Pbhs 30 | Ryan Mohren rush for 2 yards to the PBHS32 (Colter McFarlin; Louden Bremer). | |
| | C. Freeburg pass incomplete to Carl Fornstrom. | |
| | C. Freeburg rush for 2 yards to the PBHS34 (Cooper Smith). | |
| | Gabe Federer punt 30 yards to the LFLHS36, fair catch by Louden Bremer. | |
| | 4 plays, 14 yards, 1:44 | |
| LINGLE-FORT LARA | MIE drive start at 10:16. | |
| 1-10 Lflhs 36 | Louden Bremer rush for 12 yards to the LFLHS48, 1ST DOWN LFLHS (C. Freeburg). | R1 |
| 1-10 Lflhs 48 | Kaiden Riggs rush for 4 yards to the PBHS48 (Ethan Bomberger; Ryan Mohren). | |
| 2-6 Pbhs 48 | Louden Bremer rush for 1 yard to the PBHS47 (Ryan Mohren). | |
| 3-5 Pbhs 47 | Kaiden Riggs rush for 5 yards to the PBHS42, 1ST DOWN LFLHS (Ryan Mohren; Justin Lerwick). | R2 |
| 1-10 Pbhs 42 | Colt Brown rush for 4 yards to the PBHS38 (Ryan Mohren). | |
| 2-6 Pbhs 38 | Brady Cook sacked for loss of 7 yards to the PBHS45 (Travis Lerwick). | |
| 3-13 Pbhs 45 | Kaiden Riggs rush for 7 yards to the PBHS38 (Coalton Bymer). | |
| 4-6 Pbhs 38 4-11 Pbhs 43 | PENALTY LFLHS false start 5 yards to the PBHS43. Kaiden Riggs punt 43 yards to the PBHS0, touchback. | |
| 4-11 PDHS 43 | Raiden Riggs punt 43 yards to the PBH30, touchback. 7 plays, 21 yards, 4:55 | |
| PINE BLUFFS HS dri | | |
| | Jesus Solis rush for 1 yard to the PBHS21 (Cooper Smith). | |
| | C. Freeburg sacked for loss of 6 yards to the PBHS15 (Cooper Smith). | |
| | PENALTY PBHS false start 5 yards to the PBHS10. | |
| | Ryan Mohren rush for 4 yards to the PBHS14 (Colt Brown; Colter McFarlin). | |
| | Gabe Federer punt 37 yards to the LFLHS49, Louden Bremer return 9 yards to the PBHS42 | |
| | (Shawn Shmidl), PENALTY LFLHS illegal block 17 yards to the LFLHS41, 1st and 10, LFLHS | |
| | ball on LFLHS41. | |
| | 3 plays, minus 6 yards, 2:11 | |
| LINGLE-FORT LARA | MIE drive start at 03:10. | |
| 1-10 Lflhs 41 | Louden Bremer rush for 5 yards to the LFLHS46 (Travis Lerwick; Ryan Mohren). | |
| 2-5 Lflhs 46 | Louden Bremer rush for 4 yards to the 50 yardline (C. Freeburg; Gabe Federer). | |
| 3-1 Lflhs 50 | Brady Cook rush for loss of 2 yards to the LFLHS48, fumble by Brady Cook recovered by | |
| 4.0 1.00 4.0 | LFLHS Brady Cook at LFLHS49. | Б.0 |
| 4-2 Lflhs 49 1-10 Pbhs 48 | Kaiden Riggs rush for 3 yards to the PBHS48, 1ST DOWN LFLHS (Shawn Shmidl; C. Freeburg). | R3 |
| 2-9 Pbhs 47 | Kaiden Riggs rush for 1 yard to the PBHS47 (Gabe Federer). Colt Brown rush for loss of 1 yard to the PBHS48 (Ethan Bomberger; Gabe Federer). | |
| 2-9 FDHS 47 | END OF 1st QUARTER: Lingle-Fort Laramie 0, Pine Bluffs HS 0 | |
| | LIVE OF 13t 20AKTER. Lingle-Fort Laranile 0, Fine Bluits 113 0 | |
| | Time 1st Downs Conversions | |
| Quarter Sum | | |

| | | Time | | 1st D | owns | ; | Convers | ions | | | |
|---------------------------------------|-------|----------------|---|-------|------|---|---------|------------|--------------|--------------------|-------------|
| Quarter Summary | Score | Poss | R | Р | Χ | Т | 3rd | 4th | Rushing | Passing | Penalties |
| Pine Bluffs HS Lingle-Fort Laramie | - | 03:55 08:05 | _ | - | - | | | 0-0 0-0 | 5-3 13-37 | 1-2-0-5 0-0-0-0 | 1-5 3-27 |

Play-by-Play Summary (2nd quarter) Pine Bluffs HS vs Lingle-Fort Laramie (Nov 16, 2024 at Laramie, Wyo.)

| 3-10 Pbhs 48 | Start of 2nd quarter, clock 12:00. | |
|--------------------------------|--|-----|
| 3-10 Pbhs 48 | Brady Cook pass incomplete to Ned Nelson. | |
| 4-10 Pbhs 48 | Kaiden Riggs punt 48 yards to the PBHSO, touchback. 7 plays, 11 yards, 3:26 | |
| PINE BLUFFS HS drive | | |
| | sus Solis rush for 13 yards to the PBHS33, 1ST DOWN PBHS, out-of-bounds (Brody Roberts). | R2 |
| | sus Solis rush for 2 yards to the PBHS35 (Cooper Smith; Colter McFarlin). Freeburg pass complete to Shawn Shmidl for 6 yards to the PBHS41, out-of-bounds | |
| | Brayden Posten). | |
| 3-2 Pbhs 41 Ry | yan Mohren rush for 21 yards to the LFLHS38, 1ST DOWN PBHS (Louden Bremer). | R3 |
| | Freeburg rush for 3 yards to the LFLHS35 (Cooper Smith). | |
| | Freeburg pass incomplete to Shawn Shmidl (Anthony Arnusch). yan Mohren rush for 35 yards to the LFLHSO, 1ST DOWN PBHS, TOUCHDOWN, clock 08:46. | R4 |
| | Freeburg kick attempt failed. | |
| | Pine Bluffs HS 6, Lingle-Fort Laramie 0 | |
| C | 7 plays, 80 yards, 2:58 Freeburg kickoff 40 yards to the LFLHS20, Louden Bremer return 17 yards to the LFLHS37 | |
| | ravis Lerwick; Ryan Mohren). | |
| | E drive start at 08:46. | |
| 1-10 Lflhs 37 | Louden Bremer rush for 3 yards to the LFLHS40 (Ryan Mohren; Travis Lerwick). | |
| 2-7 Lflhs 40 3-3 Lflhs 44 | Louden Bremer rush for 4 yards to the LFLHS44 (C. Freeburg). PENALTY PBHS encroachment 5 yards to the LFLHS49, 1ST DOWN LFLHS. | X4 |
| 1-10 Lflhs 49 | Kaiden Riggs rush for loss of 4 yards to the LFLHS45 (Shawn Shmidl). | 7.4 |
| 2-14 Lflhs 45 | Louden Bremer pass complete to Colt Brown for loss of 3 yards to the LFLHS42 (Ethan | |
| 2 17 1616 12 | Bomberger). | |
| 3-17 Lflhs 42 4-25 Lflhs 34 | Louden Bremer rush for loss of 8 yards to the LFLHS34 (Travis Lerwick; Justin Lerwick). Kaiden Riggs punt 43 yards to the PBHS23, downed. | |
| 1 20 21113 0 1 | 5 plays, minus 3 yards, 3:37 | |
| PINE BLUFFS HS drive | | 5.5 |
| | Freeburg rush for 12 yards to the PBHS35, 1ST DOWN PBHS (Brayden Posten). Freeburg pass complete to Shawn Shmidl for 8 yards to the PBHS43, out-of-bounds (Brody | R5 |
| | berts). | |
| 2-2 Pbhs 43 Ry | yan Mohren rush for 7 yards to the 50 yardline, 1ST DOWN PBHS (Louden Bremer). | R6 |
| | Freeburg pass incomplete to Cade Fornstrom, dropped pass. | |
| | usus Solis rush for no gain to the 50 yardline (Colter McFarlin; Cooper Smith). ENALTY LFLHS encroachment 5 yards to the LFLHS45. | |
| | sus Solis rush for 7 yards to the LFLHS38, 1ST DOWN PBHS (Ned Nelson). | R7 |
| 1-10 Lflhs 38 C. | Freeburg rush for 38 yards to the LFLHSO, 1ST DOWN PBHS, TOUCHDOWN, clock 02:47. | R8 |
| 1-G Lflhs 03 C. | Freeburg rush attempt good. Pine Bluffs HS 14, Lingle-Fort Laramie 0 | |
| | 7 plays, 77 yards, 2:22 | |
| | abe Federer kickoff 46 yards to the LFLHS14, Elijah Hatch return 11 yards to the LFLHS25 | |
| | yden Soto). E drive start at 02:47. | |
| 1-10 Lflhs 25 | Kaiden Riggs rush for 7 yards to the LFLHS32 (Ethan Bomberger). | |
| 2-3 Lflhs 32 | Louden Bremer rush for 6 yards to the LFLHS38, 1ST DOWN LFLHS (Ethan Bomberger; Ryan | R5 |
| 1 10 LEU- 20 | Mohren). | |
| 1-10 Lflhs 38 | Kaiden Riggs rush for 1 yard to the LFLHS39, fumble forced by Ethan Bomberger, fumble by Kaiden Riggs recovered by PBHS Ryan Mohren at LFLHS40. | |
| | 3 plays, 15 yards, 1:15 | |
| PINE BLUFFS HS drive | | |
| | Freeburg pass incomplete to Shawn Shmidl, dropped pass. Freeburg rush for 10 yards to the LFLHS30, 1ST DOWN PBHS (Kaiden Riggs; Cooper Smith). | R9 |
| | Freeburg pass incomplete to Travis Lerwick. | 1(7 |
| 2-10 Lflhs 30 C. | Freeburg rush for 15 yards to the LFLHS15, 1ST DOWN PBHS (Louden Bremer). | R10 |
| | usus Solis rush for 4 yards to the LFLHS11 (Colter McFarlin; Colt Brown). | D44 |
| | Freeburg rush for 11 yards to the LFLHSO, 1ST DOWN PBHS, TOUCHDOWN, clock 00:26. Freeburg kick attempt good. | R11 |
| . 5 21113 00 0. | Pine Bluffs HS 21, Lingle-Fort Laramie 0 | |
| | 6 plays, 40 yards, 1:06 | |
| | abe Federer kickoff 25 yards to the LFLHS35, Kaiden Riggs return 11 yards to the LFLHS46. E drive start at 00:26. | |
| 1-10 Lflhs 46 | Louden Bremer rush for 8 yards to the PBHS46 (Shawn Shmidl; Coalton Bymer). | |
| | End of half, clock 00:00. | |
| | 1 play 8 vards 0:26 | |

1 play, 8 yards, 0:26
END OF 2nd QUARTER: Pine Bluffs HS 21, Lingle-Fort Laramie 0

Play-by-Play Summary (2nd quarter) Pine Bluffs HS vs Lingle-Fort Laramie (Nov 16, 2024 at Laramie, Wyo.)

| | | Time | | 1st D | owns | S | Conver | rsions | | | |
|---------------------|-------|-------|----|-------|------|----|--------|--------|---------|------------|-----------|
| Quarter Summary | Score | Poss | R | Р | Χ | Т | 3rd | 4th | Rushing | Passing | Penalties |
| Pine Bluffs HS | 21 | 06:26 | 10 | 0 | 0 | 10 | 3-3 | 0-0 | 14-178 | 2-6-0-14 | 1-5 |
| Lingle-Fort Laramie | 0 | 05:34 | 1 | 0 | 1 | 2 | 0-2 | 0-0 | 8-18 | 1-2-0-(-3) | 1-5 |

Play-by-Play Summary (3rd quarter) Pine Bluffs HS vs Lingle-Fort Laramie (Nov 16, 2024 at Laramie, Wyo.)

Start of 3rd quarter, clock 12:00.

Pbhs 46 PBHS ball on PBHS40.

> Gabe Federer kickoff 40 yards to the LFLHS20, Kaiden Riggs return 51 yards to the PBHS29 (Jesus Solis).

| LINGLE-FORT | LARAMIF | drive | start | at 1 | 2.00 |
|--------------|------------|-------|-------|------|-------|
| LINGLL-I OKI | LARAIVII L | unve | Start | aιı. | Z.UU. |

| DOWN LFLHS (Cade P6 |
|---------------------|
| |
| hneider; Shawn R7 |
| |
| |
| |

2-G Pbhs 01 Louden Bremer rush for 1 yard to the PBHS0, TOUCHDOWN, clock 09:42.

1-G Pbhs 03 Anthony Arnusch kick attempt good.

Pine Bluffs HS 21, Lingle-Fort Laramie 7

5 plays, 29 yards, 2:18

Anthony Arnusch kickoff 14 yards to the PBHS46, downed.

PINE BLUFFS HS drive start at 09:42.

1-10 Pbhs 46 Jesus Solis rush for 4 yards to the 50 yardline, fumble forced by Louden Bremer, fumble by Jesus Solis recovered by LFLHS Louden Bremer at 50 yardline, Louden Bremer for 2 yards to the PBHS48.

1 play, 4 yards, 0:09

LINGLE-FORT LARAMIE drive start at 09:33, LFLHS ball on PBHS48.

1-10 Pbhs 48 Kaiden Riggs rush for no gain to the PBHS48 (Justin Lerwick). 2-10 Pbhs 48 Louden Bremer rush for 4 yards to the PBHS44 (Ethan Bomberger).

3-6 Pbhs 44 Kaiden Riggs rush for loss of 1 yard to the PBHS45, fumble by Kaiden Riggs recovered by LFLHS Kaiden Riggs at PBHS45.

4-7 Pbhs 45 Brady Cook pass incomplete to Ned Nelson.

4 plays, 3 yards, 2:06

PLNE BLUFFS HS drive start at 07:27

| ГΙ | INL DI | LULISTISUI | ive start at 07.27. | |
|----|--------|------------|---|-----|
| | 1-10 | Pbhs 45 | C. Freeburg pass incomplete to Shawn Shmidl. | |
| | 2-10 | Pbhs 45 | C. Freeburg rush for 11 yards to the LFLHS44, 1ST DOWN PBHS (Brayden Posten). | R12 |
| | 1-10 | Lflhs 44 | PENALTY PBHS false start 5 yards to the LFLHS49. | |
| | 1-15 | Lflhs 49 | PENALTY LFLHS encroachment 5 yards to the LFLHS44. | |
| | 1-10 | Lflhs 44 | PENALTY PBHS delay of game 5 yards to the LFLHS49. | |
| | 1-15 | Lflhs 49 | Ryan Mohren rush for 4 yards to the LFLHS45 (Cooper Smith). | |
| | 2-11 | Lflhs 45 | PENALTY LFLHS encroachment 5 yards to the LFLHS40. | |
| | 2-6 | Lflhs 40 | C. Freeburg rush for 4 yards to the LFLHS36 (Cooper Smith; Kaiden Riggs). | |
| | | | | |

Lflhs 36 Jesus Solis rush for loss of 1 yard to the LFLHS37, fumble by Jesus Solis recovered by 3-2 PBHS Jesus Solis at LFLHS37.

Lflhs 37 4-3 Timeout Pine Bluffs HS, clock 03:50.

Lflhs 37 C. Freeburg rush for 15 yards to the LFLHS22, 1ST DOWN PBHS (Brayden Posten). 4-3

Gabe Federer rush for 5 yards to the LFLHS17 (Cooper Smith). 1-10 Lflhs 22

2-5 Lflhs 17 Jesus Solis rush for loss of 1 yard to the LFLHS18 (Louden Bremer).

3-6 Lflhs 18 C. Freeburg pass complete to Carl Fornstrom for 18 yards to the LFLHSO, 1ST DOWN PBHS, P14 TOUCHDOWN, clock 02:00.

R13

R8

C. Freeburg kick attempt good. Lflhs 03

Pine Bluffs HS 28, Lingle-Fort Laramie 7

9 plays, 55 yards, 5:27

Gabe Federer kickoff 41 yards to the LFLHS19, Kaiden Riggs return 13 yards to the LFLHS32 (Ryan Mohren; Gabe Federer).

LINGLE-FORT LARAMIE drive start at 02:00.

1-10 Lflhs 32 Louden Bremer rush for 1 yard to the LFLHS33 (Gabe Federer; Ethan Bomberger).

2-9 Lflhs 33 Brady Cook rush for 3 yards to the LFLHS36, out-of-bounds (Cade Fornstrom).

3-6 Lflhs 36 Kaiden Riggs rush for 10 yards to the LFLHS46, 1ST DOWN LFLHS (Colby Lerwick).

1-10 Lflhs 46 Kaiden Riggs rush for 4 yards to the 50 yardline (T.Reifschneider). 2-6 Lflhs 50 Colt Brown rush for 2 yards to the PBHS48 (Gabe Federer)

END OF 3rd QUARTER: Pine Bluffs HS 28, Lingle-Fort Laramie 7

| | | Time | | 1st D | owns | 5 | Conver | sions | | | |
|---------------------|-------|-------|---|-------|------|---|--------|-------|---------|----------|-----------|
| Quarter Summary | Score | Poss | R | Р | Χ | Т | 3rd | 4th | Rushing | Passing | Penalties |
| Pine Bluffs HS | 7 | 05:36 | 2 | 1 | 0 | 3 | 1-2 | 1-1 | 8-41 | 1-2-0-18 | 2-10 |
| Lingle-Fort Laramie | 7 | 06:24 | 2 | 1 | 0 | 3 | 0-1 | 0-1 | 12-43 | 1-2-0-9 | 2-10 |

Play-by-Play Summary (4th quarter) Pine Bluffs HS vs Lingle-Fort Laramie (Nov 16, 2024 at Laramie, Wyo.)

| 0 4 Dbb - 40 | Chart of Ath according also in 40,00 | |
|--------------------------------|--|-----|
| 3-4 Pbhs 48 3-4 Pbhs 48 | ļ , | R9 |
| 1-10 Pbhs 37 | | P10 |
| | TOUCHDOWN, clock 11:19. | |
| 1-G Pbhs 03 | | |
| | Pine Bluffs HS 28, Lingle-Fort Laramie 14 | |
| | <i>7 plays, 68 yards, 2:41</i> Anthony Arnusch kickoff 60 yards to the PBHSO, touchback. | |
| PINE BLUFFS HS dr | | |
| 1-10 Pbhs 20 | Jesus Solis rush for 3 yards to the PBHS23, out-of-bounds (Louden Bremer), PENALTY PBHS | |
| 4 00 011 40 | holding 10 yards to the PBHS10, NO PLAY. | |
| 1-20 Pbhs 10 2-15 Pbhs 15 | Jesus Solis rush for 5 yards to the PBHS15 (Louden Bremer). C. Freeburg pass incomplete to Travis Lerwick, dropped pass. | |
| 3-15 Pbhs 15 | C. Freeburg rush for 21 yards to the PBHS36, 1ST DOWN PBHS (Brody Roberts). | R15 |
| 1-10 Pbhs 36 | Shawn Shmidl rush for 12 yards to the PBHS48, 1ST DOWN PBHS (Colt Brown). | R16 |
| 1-10 Pbhs 48 | Jesus Solis rush for loss of 1 yard to the PBHS47, out-of-bounds (Louden Bremer). | |
| 2-11 Pbhs 47 | C. Freeburg rush for 5 yards to the LFLHS48 (Colt Brown). | |
| 3-6 Lflhs 48 4-3 Lflhs 45 | C. Freeburg rush for 3 yards to the LFLHS45 (Louden Bremer). Timeout Pine Bluffs HS, clock 08:33. | |
| 4-3 Lflhs 45 | PENALTY LFLHS encroachment 5 yards to the LFLHS40, 1ST DOWN PBHS. | X17 |
| 1-10 Lflhs 40 | Ryan Mohren rush for 5 yards to the LFLHS35 (Colt Brown). | |
| 2-5 Lflhs 35 | PENALTY PBHS false start 5 yards to the LFLHS40. | |
| 2-10 Lflhs 40 | Jesus Solis rush for 2 yards to the LFLHS38 (Louden Bremer). | |
| 3-8 Lflhs 38 | C. Freeburg pass intercepted by Anthony Arnusch at the LFLHS2, Anthony Arnusch return 0 yards to the LFLHS2. | |
| | 10 plays, 42 yards, 4:39 | |
| LINGLE-FORT LARA | AMIE drive start at 06:40. | |
| 1-10 Lflhs 02 | 33 , | 544 |
| 2-7 Lflhs 05 | | P11 |
| 1-10 Pbhs 35 | Freeburg). PENALTY LFLHS false start 5 yards to the PBHS40. | |
| 1-15 Pbhs 40 | · · · · · · · · · · · · · · · · · · · | |
| 2-17 Pbhs 42 | Brady Cook sacked for loss of 8 yards to the 50 yardline (Justin Lerwick; T.Reifschneider). | |
| 3-25 Lflhs 50 | | |
| 4-25 Lflhs 50 4-25 Lflhs 50 | 5 | |
| 4-25 LIIIS 50 | 6 plays, 48 yards, 2:47 | |
| PINE BLUFFS HS dr | | |
| 1-10 Pbhs 50 | Ryan Mohren rush for loss of 4 yards to the PBHS46, fumble by Ryan Mohren recovered by | |
| | LFLHS Cooper Smith at PBHS46. | |
| LINGLE-FORT LARA | <i>1 play, minus 4 yards, 0:04</i> AMI E drive start at 03:49. | |
| 1-10 Pbhs 46 | | |
| | Fornstrom). | |
| 2-4 Pbhs 40 | | |
| | the PBHS15. | |
| PINE BLUFFS HS dr | 2 plays, 6 yards, 0:05 | |
| 1-10 Pbhs 15 | Jesus Solis rush for 1 yard to the PBHS16 (Colt Brown). | |
| 2-9 Pbhs 16 | Jesus Solis rush for loss of 1 yard to the PBHS15 (Cooper Smith). | |
| 3-10 Pbhs 15 | Timeout Lingle-Fort Laramie, clock 02:56. | |
| 3-10 Pbhs 15 4-14 Pbhs 11 | C. Freeburg rush for loss of 4 yards to the PBHS11 (Kaiden Riggs). Timeout Lingle-Fort Laramie, clock 02:51. | |
| 4-14 Pbhs 11 | Gabe Federer punt 39 yards to the 50 yardline, Louden Bremer return 14 yards to the | |
| | PBHS36 (T.Reifschneider). | |
| | 3 plays, minus 4 yards, 1:07 | |
| | AMIE drive start at 02:37. | |
| 1-10 Pbhs 36 2-10 Pbhs 36 | | P12 |
| 2 10 1 0115 00 | TOUCHDOWN, clock 02:28. | |
| 1-G Pbhs 03 | | |
| | Pine Bluffs HS 28, Lingle-Fort Laramie 22 | |
| | 2 plays, 36 yards, 0:09 Anthony Arnusch kickoff 10 yards to the 50 yardline, on side kick, recovered by DRHS TEAM | |
| | Anthony Arnusch kickoff 10 yards to the 50 yardline, on-side kick, recovered by PBHS TEAM on 50 yardline. | |
| PINE BLUFFS HS dr | | |
| 1-10 Pbhs 50 | C. Freeburg rush for 2 yards to the LFLHS48 (Colter McFarlin). | |
| 2-8 Lflhs 48 | Ryan Mohren rush for 2 yards to the LFLHS46 (Cooper Smith). | |
| 3-6 Lflhs 46 | C. Freeburg rush for 5 yards to the LFLHS41 (Cooper Smith). | |

Play-by-Play Summary (4th quarter) Pine Bluffs HS vs Lingle-Fort Laramie (Nov 16, 2024 at Laramie, Wyo.)

4-1 Lflhs 41

Timeout Pine Bluffs HS, clock 00:31. Justin Lerwick rush for 1 yard to the LFLHS40, 1ST DOWN PBHS (Colt Brown). Lflhs 41 4-1 End of game, clock 00:00.

R18

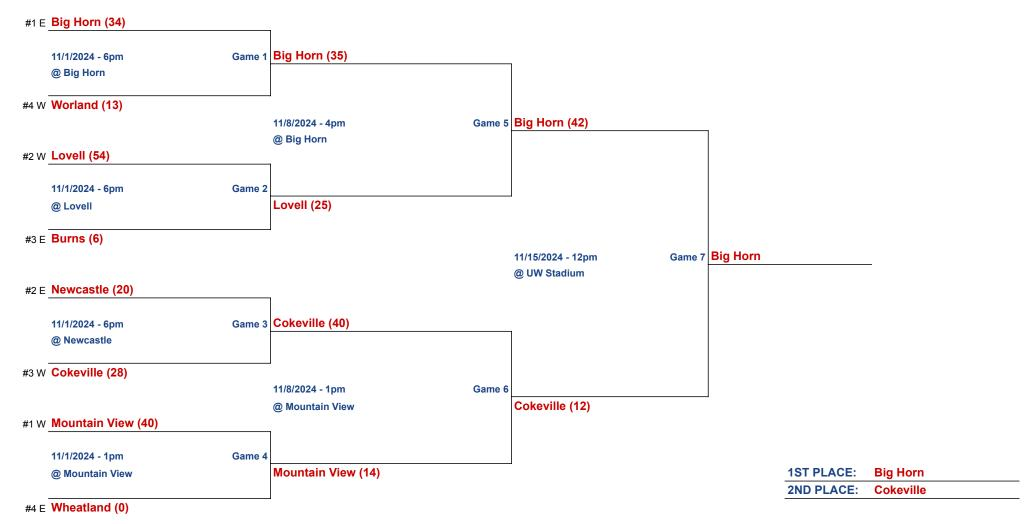
4 plays, 10 yards, 2:28

| FINAL SCORE: P | ino Pluffe US 20 | Lingle Fort I | aramia 22 |
|----------------|------------------|-----------------|------------|
| FINAL SCORE, P | THE DIGHS HS ZO | , Lingie-Foit i | _aranne zz |

| | | Time | | 1st D | owns | 5 | Conver | sions | | | |
|---------------------|-------|-------|---|-------|------|---|--------|-------|---------|-----------|-----------|
| Quarter Summary | Score | Poss | R | Р | Χ | Т | 3rd | 4th | Rushing | Passing | Penalties |
| Pine Bluffs HS | 0 | 08:18 | 3 | 0 | 1 | 4 | 1-5 | 1-1 | 16-54 | 0-2-1-0 | 2-15 |
| Lingle-Fort Laramie | 15 | 03:42 | 1 | 3 | 0 | 4 | 1-2 | 0-1 | 4-4 | 4-8-1-139 | 2-10 |

2024 WHSAA 2A State Football Championships





Scoring Summary (Final) The Automated ScoreBook

Cokeville Panthers vs Big Horn Rams (Nov 15, 2024 at Laramie, Wyo.)

Cokeville Panthers (7-3) vs. Big Horn Rams (10-0)

Date: Nov 15, 2024 • Site: Laramie, Wyo. • Stadium: War Memorial Stadium

Attendance:

| Score by Quarters | 1 | 2 | 3 | 4 | Total |
|--------------------|---|----|---|----|-------|
| Cokeville Panthers | 0 | 0 | 6 | 6 | 12 |
| Big Horn Rams | 7 | 14 | 7 | 14 | 42 |

| Qtr Time | Scoring Play | V-H |
|----------|---|---------|
| 1st 01:2 | 7 BHHS - Daniel Walker 26 yd pass from Avon Barney (Cole Connors kick), 4-70 0:54 | 0 - 7 |
| 2nd 01:2 | 1 BHHS - Owen Petty 15 yd pass from Avon Barney (Cole Connors kick), 13-90 4:23 | 0 - 14 |
| 00:0 | 7 BHHS - Bridger Doke 27 yd pass from Avon Barney (Cole Connors kick), 5-39 0:25 | 0 - 21 |
| 3rd 07:0 | 7 BHHS - Bridger Doke 27 yd pass from Avon Barney (Cole Connors kick), 10-65 4:53 | 0 - 28 |
| 01:2 | 1 CHS - Kayson Walker 1 yd run (Kashton Walker pass failed), 10-65 5:46 | 6 - 28 |
| 4th 11:0 | BHHS - Cruz Hernandez 4 yd run (Cole Connors kick), 6-65 2:18 | 6 - 35 |
| 04:2 | 2 BHHS - Avon Barney 3 yd run (Cole Connors kick), 9-58 4:04 | 6 - 42 |
| 00:0 | 4 CHS - Kayson Walker 1 yd run (Kashton Walker rush failed), 11-82 4:13 | 12 - 42 |

Kickoff time: 12:00 pm • End of Game: • Total elapsed time: -

Officials:

Temperature: • Wind: • Weather:

Quickie Statistics (Final) Cokeville Panthers vs Big Horn Rams (Nov 15, 2024 at Laramie, Wyo.)

| | CHS | BHHS |
|----------------------------|---------------|-------------|
| Score | 12 | 42 |
| FIRST DOWNS | 15 | 25 |
| RUSHES-YARDS (NET) | 46-162 | 28-146 |
| PASSING YDS (NET) | 74 | 316 |
| Passes Att-Comp-Int | 11-7-0 | 29-19-0 |
| TOTAL OFFENSE PLAYS-YAR | DS 57-236 | 57-462 |
| Fumble Returns-Yards | 0-0 | 0-0 |
| Punt Returns-Yards | 0-0 | 1-3 |
| Kickoff Returns-Yards | 5-78 | 1-3 |
| Interception Returns-Yards | 0-0 | 0-0 |
| Punts (Number-Avg) | 3-31.0 | 1-44.0 |
| Fumbles-Lost | 1-1 | 0-0 |
| Penalties-Yards | 5-39 | 8-120 |
| Possession Time | 28:23 | 19:37 |
| Third-Down Conversions | 7 of 13 | 7 of 9 |
| Fourth-Down Conversions | 2 of 3 | 1 of 1 |
| Red-Zone Scores-Chances | 2-2 | 3-3 |
| | Big Horn Rams | |
| ain Loss Net TD La Ava | Rushina | No. Gain Lo |

| | Ned Zone Scores onlinees | 2 2 | 3 3 | | | |
|----------------------------------|---|-------------------------|------------------------|-----------------|--|--|
| Cokeville Pant | hers | Big Horn Rams | | | | |
| Rushing | No. Gain Loss Net TD Lg Avg | Rushing | No. Gain Loss | Net TD Lg Avg | | |
| Kashton Walker | 17 104 24 80 0 46 4.7 | Cruz Hernandez | 18 117 7 | 110 1 13 6.1 | | |
| Kayson Walker | 22 67 2 65 2 13 3.0 | Avon Barney | 8 33 0 | 33 1 7 4.1 | | |
| Justin Moyes | 5 20 0 20 0 7 4.0 | Paul Lobdell | 1 4 0 | 4 0 4 4.0 | | |
| Flint Linford | 1 2 0 2 0 2 2.0 | TEAM | 1 0 1 | -1 0 0 -1.0 | | |
| Doccina | CAL Vdc TD Long Sock | Dassing | C A I Vd | s TD Long Sack | | |
| <u>Passing</u> Kashton Walker | C-A-I Yds TD Long Sack 7-11-0 74 0 21 3 | Passing Avon Barney | C-A-I Yd 19-29-0 31 | | | |
| Kasiituii Waikei | 7-11-0 74 0 21 3 | Avon barriey | 19-29-0 31 | 0 4 37 0 | | |
| Receiving | No. Yards TD Long | Receiving | | ΓD Long | | |
| Kayson Walker | 4 60 0 21 | Bridger Doke | 9 177 | 2 37 | | |
| Kutler Keetch | 1 15 0 15 | Daniel Walker | 3 55 | 1 26 | | |
| Ammon Hatch | 1 2 0 2 | Kolby Butler | 3 47 | 0 24 | | |
| Brodie Dean | 1 -3 0 0 | Dawson Vandyken | 2 22 | 0 13 | | |
| Punting | No. Yds Avg Long In20 TB | Punting | No. Yds Av | g Long In20 TB | | |
| Gavin Weske | 2 67 33.5 42 1 0 | Bridger Doke | 1 44 44. | | | |
| Brodie Dean | 1 26 26.0 26 1 0 | Bridger Beke | | | | |
| Brodio Bodii | 1 20 20.0 20 1 0 | | | | | |
| Punt Returns | No. Yards TD Long | Punt Returns | No. Yards T | D Long | | |
| | | Kolby Butler | 1 3 | 0 3 | | |
| W 1 5 1 | N V I TO I | W 1 5 1 | N | | | |
| Kick Returns | No. Yards TD Long | Kick Returns | | D Long | | |
| Kayson Walker | 2 13 0 13 | Noah Smith | 1 3 | 0 3 | | |
| Justin Moyes | 2 53 0 35 | | | | | |
| Tackles | UA-A Total Sacks TFL | Tackles | UA-A Total | Sacks TFL | | |
| Trip Reece | 5-2 7 0.0 0.0 | Owen Petty | 9-7 16 | 1.0 3.0 | | |
| Kashton Walker | 4-3 7 0.0 2.0 | Noah Smith | 4-6 10 | 0.0 0.5 | | |
| Justin Moyes | 5-1 6 0.0 0.0 | Jackson Davies | 4-5 9 | 0.0 0.0 | | |
| Kalob Haderlie | 4-1 5 0.0 0.0 | Ridge Franklin | 1-6 7 | 0.0 0.5 | | |
| | | | | | | |
| Otr Time | Scoring Play | 1111 470054 | | V-H | | |
| 1st 01:27 | BHHS - Daniel Walker 26 yd pass from Avon Barney (C | | | 0 - 7 0 - 14 | | |
| 2nd 01:21 | | | | | | |
| 00:07 3rd 07:07 | BHHS - Bridger Doke 27 yd pass from Avon Barney (Cole Connors kick), 5-39 0:25 O - 21 BHHS - Bridger Doke 27 yd pass from Avon Barney (Cole Connors kick), 10 45 4:53 | | | | | |
| 3rd 07:07 01:21 | BHHS - Bridger Doke 27 yd pass from Avon Barney (Cole Connors kick), 10-65 4:53 O - 28 CHS - Kayson Walker 1 yd run (Kashton Walker pass failed), 10-65 5:46 | | | | | |
| | CHS - Kayson Walker 1 yd run (Kashton Walker pass failed), 10-65 5:46 6 - 28 BHHS - Cruz Hernandez 4 yd run (Cole Connors kick), 6-65 2:18 6 - 35 | | | | | |
| 4th 11:03 04:22 | BHHS - Avon Barney 3 yd run (Cole Connors kick), 9-58 4:04 6 - 4: | | | | | |
| 00:04 | CHS - Kayson Walker 1 yd run (Kashton Walker rush failed), 11-82 4:13 | | | | | |
| 00.04 | one Rayson Walker I yaran (Rasiltor | i waiker rasir falled), | 11 02 7.10 | 12 72 | | |

Team Statistics (Final) The Automated ScoreBook Cokeville Panthers vs Big Horn Rams (Nov 15, 2024 at Laramie, Wyo.)

| | CHS | BHHS |
|--------------------------------|---------|---------|
| FIRST DOWNS | 15 | 25 |
| Rushing | 9 | 11 |
| Passing | 4 | 14 |
| Penalty | 2 | 0 |
| NET YARDS RUSHING | 162 | 146 |
| Rushing Attempts | 46 | 28 |
| Average Per Rush | 3.5 | 5.2 |
| Rushing Touchdowns | 2 | 2 |
| Yards Gained Rushing | 193 | 154 |
| Yards Lost Rushing | 31 | 8 |
| NET YARDS PASSING | 74 | 316 |
| Completions-Attempts-Int | 7-11-0 | 19-29-0 |
| Average Per Attempt | 6.7 | 10.9 |
| Average Per Completion | 10.6 | 16.6 |
| Passing Touchdowns | 0 | 4 |
| TOTAL OFFENSE YARDS | 236 | 462 |
| Total offense plays | 57 | 57 |
| Average Gain Per Play | 4.1 | 8.1 |
| Fumbles: Number-Lost | 1-1 | 0-0 |
| Penalties: Number-Yards | 5-39 | 8-120 |
| PUNTS-YARDS | 3-93 | 1-44 |
| Average Yards Per Punt | 31.0 | 44.0 |
| Net Yards Per Punt | 30.0 | 24.0 |
| Inside 20 | 2 | 0 |
| 50+ Yards | 0 | 0 |
| Touchbacks | 0 | 1 |
| Fair catch | 0 | 0 |
| KICKOFFS-YARDS | 3-117 | 7-336 |
| Average Yards Per Kickoff | 39.0 | 48.0 |
| Net Yards Per Kickoff | 38.0 | 36.9 |
| Touchbacks | 0 | 0 |
| Fair Catch Yards | 0 | 0 |
| Punt returns: Number-Yards-TD | 0-0-0 | 1-3-0 |
| Average Per Return | 0.0 | 3.0 |
| Kickoff returns: Number-Yds-TD | 5-78-0 | 1-3-0 |
| Average Per Return | 15.6 | 3.0 |
| Interceptions: Number-Yds-TD | 0-0-0 | 0-0-0 |
| Fumble Returns: Number-Yds-TD | 0-0-0 | 0-0-0 |
| Miscellaneous Yards | 0 | 0 |
| Possession Time | 28:23 | 19:37 |
| 1st Quarter | 8:30 | 3:30 |
| 2nd Quarter | 7:12 | 4:48 |
| 3rd Quarter | 5:46 | 6:14 |
| 4th Quarter | 6:55 | 5:05 |
| Third-Down Conversions | 7 of 13 | 7 of 9 |
| Fourth-Down Conversions | 2 of 3 | 1 of 1 |
| Red-Zone Scores-Chances | 2-2 | 3-3 |
| Touchdowns | 2-2 | 3-3 |
| Field goals | 0-2 | 0-3 |
| Sacks By: Number-Yards | 0-0 | 3-24 |
| PAT Kicks | 0-0 | 6-6 |
| Field Goals | 0-0 | 0-0 |
| Points off turnovers | 0 | 7 |
| | - | - |

Individual Statistics (Final) The Automated ScoreBook

Cokeville Panthers vs Big Horn Rams (Nov 15, 2024 at Laramie, Wyo.)

Cokeville Panthers

Big Horn Rams

| Rushing Kashton Walker Kayson Walker Justin Moyes Flint Linford Brodie Dean Totals | No. Gain Loss Net TD Lg Avg 17 104 24 80 0 46 4.7 22 67 2 65 2 13 3.0 5 20 0 20 0 7 4.0 1 2 0 2 0 2 2.0 1 0 5 -5 0 0 -5.0 46 193 31 162 2 46 3.5 | Rushing No. Gain Loss Net TD Lg Avg Cruz Hernandez 18 117 7 110 1 13 6.1 Avon Barney 8 33 0 33 1 7 4.1 Paul Lobdell 1 4 0 4 0 4 4.0 TEAM 1 0 1 -1 0 0 -1.0 Totals 28 154 8 146 2 13 5.2 |
|--|--|---|
| Passing | C-A-I Yds TD Long Sack | Passing C-A-I Yds TD Long Sack |
| Kashton Walker | 7-11-0 74 0 21 3 | Avon Barney 19-29-0 316 4 37 0 |
| Totals | 7-11-0 74 0 21 3 | Totals 19-29-0 316 4 37 0 |
| Receiving | No. Yards TD Long | Receiving No. Yards TD Long |
| Kayson Walker | 4 60 0 21 | Bridger Doke 9 177 2 37 |
| Kutler Keetch | 1 15 0 15 | Daniel Walker 3 55 1 26 |
| Ammon Hatch | 1 2 0 2 | Kolby Butler 3 47 0 24 |
| Brodie Dean | 1 -3 0 0 | Dawson Vandyken 2 22 0 13 |
| Totals | 7 74 0 21 | Owen Petty 1 15 1 15 |
| | | Cruz Hernandez 1 0 0 0 |
| | | Totals 19 316 4 37 |
| Punting | No. Yds Avg Long In20 TB | Punting No. Yds Avg Long In20 TB |
| Gavin Weske | 2 67 33.5 42 1 0 | Bridger Doke 1 44 44.0 44 0 1 |
| Brodie Dean | 1 26 26.0 26 1 0 | Totals 1 44 44.0 44 0 1 |
| Totals | 3 93 31.0 42 2 0 | |
| | Punt Kickoff Intercept | Punt Kickoff Intercept |
| Returns | No Yds Lg No Yds Lg No Yds Lg | Returns No Yds Lg No Yds Lg No Yds Lg |
| Justin Moyes | 0 0 0 2 53 35 0 0 0 | Kolby Butler 1 3 3 0 0 0 0 0 0 |
| Kashton Walker | 0 0 0 1 12 12 0 0 0 | Noah Smith 0 0 0 1 3 3 0 0 0 |
| Kayson Walker | 0 0 0 2 13 13 0 0 0 | Totals 1 3 3 1 3 3 0 0 0 |
| Totals | 0 0 0 5 78 35 0 0 0 | |
| Field goals | Qtr Time Dist Result | Field goals |
| Kickoffs | No. Yards Avg TB OB | Kickoffs No. Yards Avg TB OB |
| Kashton Walker | 2 86 43.0 0 1 | Cole Connors 7 336 48.0 0 2 |
| Kutler Keetch | 1 31 31.0 0 1 | |
| All-purpose | Run Rcv KR PR IR Total | All-purpose Run Rcv KR PR IR Total |
| Kayson Walker | 65 60 13 0 0 138 | Bridger Doke 0 177 0 0 0 177 |
| Kashton Walker | 80 0 12 0 0 92 | Cruz Hernandez 110 0 0 0 110 |
| Justin Moyes | 20 0 53 0 0 73 | Daniel Walker 0 55 0 0 0 55 |
| Kutler Keetch | 0 15 0 0 0 15 | Kolby Butler 0 47 0 3 0 50 |
| | | |

FUMBLES: Cokeville Panthers-Brodie Dean 1-1. Big Horn Rams-None.

Defensive Statistics (Final) The Automated ScoreBook Cokeville Panthers vs Big Horn Rams (Nov 15, 2024 at Laramie, Wyo.)

| # Cokeville Panthers | Solo | Ast | Total | Sacks-Yds | TFL-Yds | FF | FR-Yds | Int-Yds | BrUp | Blks | QBH |
|----------------------|------|-----|-------|-----------|---------|----|------------|----------|------|------|-----|
| 52 Trip Reece | 5 | 2 | 7 | - | - | | - | - | - | - | - |
| 10 Kashton Walker | 4 | 3 | 7 | - | 2.0-3 | - | - | - | - | - | _ |
| 15 Justin Moyes | 5 | 1 | 6 | - | - | _ | - | - | 1 | _ | _ |
| 65 Kalob Haderlie | 4 | 1 | 5 | _ | - | _ | - | _ | _ | _ | _ |
| 3 H. Himmerich | 2 | 3 | 5 | - | - | _ | - | - | _ | _ | _ |
| 66 Ryder Pope | 3 | 0 | 3 | _ | 1.0-4 | _ | - | _ | - | _ | _ |
| 5 Kayson Walker | 3 | 0 | 3 | - | - | - | - | - | 1 | - | _ |
| 22 Clay Teichert | 0 | 3 | 3 | - | - | - | - | - | - | - | _ |
| 25 Brodie Dean | 2 | 0 | 2 | - | - | _ | _ | - | - | _ | _ |
| 4 Ammon Hatch | 1 | 1 | 2 | - | - | - | - | - | 1 | - | _ |
| 45 Flint Linford | 0 | 2 | 2 | - | - | _ | _ | - | - | _ | _ |
| 74 J. Awtrey | 1 | 0 | 1 | - | - | - | - | - | - | - | _ |
| 35 Joey Thomas | 1 | 0 | 1 | - | - | - | - | - | - | - | - |
| 72 Brenden Hymer | 1 | 0 | 1 | - | - | - | - | - | - | - | - |
| Totals | 32 | 16 | 48 | 0.0-0 | 3.0-7 | 0 | 0-0 | 0-0 | 3 | 0 | 0 |
| # Big Horn Rams | Solo | Λct | Total | Sacks-Yds | TFL-Yds | FF | FR-Yds | Int-Yds | BrUp | Blks | QBH |
| 22 Owen Petty | 9 | 7 | 16 | 1.0-10 | 3.0-14 | | 1 IX-1 U.S | TITE-TUS | ыор | DIKS | QBH |
| 23 Noah Smith | 4 | 6 | 10 | 1.0-10 | 0.5-0 | _ | - | _ | _ | _ | _ |
| 55 Jackson Davies | 4 | 5 | 9 | _ | - | _ | 1-0 | _ | _ | _ | _ |
| 3 Ridge Franklin | 1 | 6 | 7 | | 0.5-1 | | 1-0 | | | | _ |
| 0 Bridger Doke | 4 | 2 | 6 | 1.5-12 | 1.5-12 | _ | _ | _ | _ | _ | _ |
| 21 Kolby Butler | 2 | 4 | 6 | 0.5-2 | 0.5-2 | _ | _ | _ | _ | _ | _ |
| 1 Cruz Hernandez | 4 | 0 | 4 | 0.5 2 | - | _ | _ | _ | _ | _ | _ |
| 18 Dawson Vandyken | 2 | 0 | 2 | _ | _ | _ | _ | _ | _ | _ | _ |
| 2 Daniel Walker | 1 | 1 | 2 | _ | _ | _ | _ | _ | _ | _ | _ |
| 78 Chase Garber | 1 | 1 | 2 | _ | _ | _ | _ | _ | _ | _ | _ |
| 17 Gilligan Cherry | 1 | 1 | 2 | _ | _ | _ | _ | _ | _ | _ | _ |
| 53 Connor Wood | 1 | 0 | 1 | _ | _ | _ | _ | _ | _ | _ | _ |
| 26 Finn Stalick | 1 | 0 | 1 | _ | _ | _ | _ | _ | _ | _ | _ |
| 75 Spencer McCool | 0 | 1 | 1 | _ | _ | _ | _ | _ | _ | _ | _ |
| 70 Gunnar Whyard | 0 | 1 | 1 | _ | _ | _ | _ | _ | _ | _ | _ |
| 68 William McCool | 0 | 1 | 1 | - | - | _ | _ | _ | _ | _ | _ |
| 24 Paul Lobdell | 0 | 1 | 1 | _ | _ | _ | _ | _ | _ | _ | _ |
| 79 Will Taylor | 0 | 1 | 1 | - | - | _ | _ | _ | _ | _ | _ |
| Totals | 35 | 38 | 73 | 3.0-24 | 6.0-29 | 0 | 1-0 | 0-0 | 0 | 0 | 0 |

Participation Report (Final) The Automated ScoreBook Cokeville Panthers vs Big Horn Rams (Nov 15, 2024 at Laramie, Wyo.)

Cokeville Panthers: 3-H. Himmerich, 4-Ammon Hatch, 5-Kayson Walker, 10-Kashton Walker, 15-Justin Moyes, 20-Gavin Weske, 22-Clay Teichert, 24-Kutler Keetch, 25-Brodie Dean, 35-Joey Thomas, 45-Flint Linford, 52-Trip Reece, 65-Kalob Haderlie, 66-Ryder Pope, 72-Brenden Hymer, 74-J. Awtrey.

Big Horn Rams: 0-Bridger Doke, 1-Cruz Hernandez, 2-Daniel Walker, 3-Ridge Franklin, 12-Avon Barney, 17-Gilligan Cherry, 18-Dawson Vandyken, 21-Kolby Butler, 22-Owen Petty, 23-Noah Smith, 24-Paul Lobdell, 26-Finn Stalick, 32-Cole Connors, 53-Connor Wood, 55-Jackson Davies, 68-William McCool, 70-Gunnar Whyard, 75-Spencer McCool, 78-Chase Garber, 79-Will Taylor.

Drive Chart (By Team) (Final) The Automated ScoreBook

Cokeville Panthers vs Big Horn Rams (Nov 15, 2024 at Laramie, Wyo.)

| | | | Drive : | Started | | Driv | Consumed | | |
|------|-----|------|---------|----------|------|-------|-------------|----------|-------|
| Team | Qtr | Spot | Time | Obtained | Spot | Time | How lost | PI - Yds | TOP |
| CHS | 1st | C40 | 12:00 | Kickoff | B43 | 07:58 | Punt | 6 - 17 | 4:02 |
| CHS | | C20 | 05:22 | Punt | C28 | 02:21 | Punt | 6 - 8 | 3:01 |
| CHS | | C23 | 01:21 | Kickoff | B35 | 05:44 | Punt | 13 - 42 | 7:37 |
| CHS | 2nd | C35 | 01:21 | Kickoff | C39 | 00:32 | Fumble | 5 - 4 | 0:49 |
| CHS | | C22 | 00:05 | Kickoff | C31 | 00:00 | End of half | 1 - 9 | 0:05 |
| CHS | 3rd | C35 | 07:07 | Kickoff | B00 | 01:21 | *TOUCHDOWN | 10 - 65 | 5:46. |
| CHS | 4th | C39 | 10:56 | Kickoff | B42 | 08:26 | Downs | 5 - 19 | 2:30 |
| CHS | | C18 | 04:17 | Kickoff | B00 | 00:04 | *TOUCHDOWN | 11 - 82 | 4:13 |

| | 1st | 2nd | 3rd | 4th | 1st | 2nd | |
|------------------------|-------|-------|-------|-------|-------|-------|-------|
| Cokeville Panthers | Qtr | Qtr | Qtr | Qtr | Half | Half | Total |
| Time of possession | 08:30 | 07:12 | 05:46 | 06:55 | 15:42 | 12:41 | 28:23 |
| 3rd down conversions | 2-4 | 2-3 | 2-3 | 1-3 | 4-7 | 3-6 | 7-13 |
| Average field position | C27 | C28 | C35 | C28 | C28 | C30 | C29 |
| 4th down conversions | 0-0 | 0-0 | 1-1 | 1-2 | 0-0 | 2-3 | 2-3 |

| | | | Drive S | Started | | Driv | e Ended | Consumed | | |
|------|-----|------|---------|----------|------|-------|-------------|----------|--------|--|
| Team | Qtr | Spot | Time | Obtained | Spot | Time | How lost | PI - Yds | TOP | |
| BHHS | 1st | B10 | 07:58 | Punt | C44 | 05:22 | Punt | 9 - 46 | 2:36 | |
| BHHS | | B30 | 02:21 | Punt | C00 | 01:27 | *TOUCHDOWN | 4 - 70 | 0:54 | |
| BHHS | 2nd | B10 | 05:44 | Punt | C00 | 01:21 | *TOUCHDOWN | 13 - 90 | 4:23 . | |
| BHHS | | C39 | 00:32 | Fumble | C00 | 00:07 | *TOUCHDOWN | 5 - 39 | 0:25 | |
| BHHS | 3rd | B35 | 12:00 | Kickoff | C00 | 07:07 | *TOUCHDOWN | 10 - 65 | 4:53 | |
| BHHS | | B35 | 01:21 | Kickoff | C00 | 11:03 | *TOUCHDOWN | 6 - 65 | 2:18. | |
| BHHS | 4th | B42 | 08:26 | Downs | C00 | 04:22 | *TOUCHDOWN | 9 - 58 | 4:04 . | |
| BHHS | | B15 | 00:04 | Kickoff | B14 | 00:00 | End of half | 1 - (1) | 0:04 | |

| | 1st | 2nd | 3rd | 4th | 1st | 2nd | |
|------------------------|-------|-------|-------|-------|-------|-------|-------|
| Big Horn Rams | Qtr | Qtr | Qtr | Qtr | Half | Half | Total |
| Time of possession | 03:30 | 04:48 | 06:14 | 05:05 | 08:18 | 11:19 | 19:37 |
| 3rd down conversions | 1-2 | 2-3 | 3-3 | 1-1 | 3-5 | 4-4 | 7-9 |
| Average field position | B20 | B35 | B35 | B28 | B27 | B31 | B29 |
| 4th down conversions | 0-0 | 1-1 | 0-0 | 0-0 | 1-1 | 0-0 | 1-1 |

Drive Chart (By Quarter) (Final) The Automated ScoreBook Cokeville Panthers vs Big Horn Rams (Nov 15, 2024 at Laramie, Wyo.)

| | | | Drive S | tarted | | Drive | Consumed | | |
|------|-----|------|---------|----------|------|-------|-------------|----------|--------|
| Team | Qtr | Spot | Time | Obtained | Spot | Time | How lost | PI - Yds | TOP |
| CHS | 1st | C40 | 12:00 | Kickoff | B43 | 07:58 | Punt | 6 - 17 | 4:02 |
| BHHS | | B10 | 07:58 | Punt | C44 | 05:22 | Punt | 9 - 46 | 2:36 |
| CHS | | C20 | 05:22 | Punt | C28 | 02:21 | Punt | 6 - 8 | 3:01 |
| BHHS | | B30 | 02:21 | Punt | C00 | 01:27 | *TOUCHDOWN | 4 - 70 | 0:54 |
| CHS | | C23 | 01:21 | Kickoff | B35 | 05:44 | Punt | 13 - 42 | 7:37 |
| BHHS | 2nd | B10 | 05:44 | Punt | C00 | 01:21 | *TOUCHDOWN | 13 - 90 | 4:23. |
| CHS | | C35 | 01:21 | Kickoff | C39 | 00:32 | Fumble | 5 - 4 | 0:49 |
| BHHS | | C39 | 00:32 | Fumble | C00 | 00:07 | *TOUCHDOWN | 5 - 39 | 0:25 |
| CHS | | C22 | 00:05 | Kickoff | C31 | 00:00 | End of half | 1 - 9 | 0:05 |
| BHHS | 3rd | B35 | 12:00 | Kickoff | C00 | 07:07 | *TOUCHDOWN | 10 - 65 | 4:53 |
| CHS | | C35 | 07:07 | Kickoff | B00 | 01:21 | *TOUCHDOWN | 10 - 65 | 5:46 . |
| BHHS | | B35 | 01:21 | Kickoff | C00 | 11:03 | *TOUCHDOWN | 6 - 65 | 2:18. |
| CHS | 4th | C39 | 10:56 | Kickoff | B42 | 08:26 | Downs | 5 - 19 | 2:30 |
| BHHS | | B42 | 08:26 | Downs | C00 | 04:22 | *TOUCHDOWN | 9 - 58 | 4:04. |
| CHS | | C18 | 04:17 | Kickoff | B00 | 00:04 | *TOUCHDOWN | 11 - 82 | 4:13 . |
| BHHS | | B15 | 00:04 | Kickoff | B14 | 00:00 | End of half | 1 - (1) | 0:04 |

Play-by-Play Summary (1st quarter) Cokeville Panthers vs Big Horn Rams (Nov 15, 2024 at Laramie, Wyo.)

| Big Horn will kick and 1-10 CHS 40 | BHHS ball on BHHS40. | |
|---------------------------------------|--|------|
| | Cole Connors kickoff 55 yards to the CHS5, Justin Moyes return 35 yards to the CHS40 (Gilligan Cherry). | |
| 1-10 CHS 40 | Kayson Walker rush for 2 yards to the CHS42 (Jackson Davies; Owen Petty). | |
| 2-8 CHS 42 | Justin Moyes rush for 7 yards to the CHS49 (Noah Smith). | |
| 3-1 CHS 49 | Kayson Walker rush for 9 yards to the BHHS42, 1ST DOWN CHS (Jackson Davies). | R1 |
| 1-10 Bhhs 42 | Justin Moyes rush for 7 yards to the BHHS35 (Daniel Walker), PENALTY CHS holding 10 yards to the CHS48, NO PLAY. | |
| 1-20 CHS 48 2-15 Bhhs 47 | Kashton Walker rush for 5 yards to the BHHS47 (Jackson Davies). Kashton Walker pass complete to Ammon Hatch for 2 yards to the BHHS45 (Cruz Hernandez). | |
| 3-13 Bhhs 45 | Kashton Walker rush for 2 yards to the BHHS43 (Owen Petty). | |
| 4-11 Bhhs 43 | Brodie Dean punt 26 yards to the BHHS17, Kolby Butler return 3 yards to the BHHS20 | |
| | (Kayson Walker), PENALTY BHHS IB 10 yards to the BHHS10, 1st and 10, BHHS ball on BHHS10. 6 plays, 17 yards, 4:02 | |
| BIG HORN RAMS dr | | |
| 1-10 Bhhs 10 | (Justin Moyes). | P1 |
| 1-10 Bhhs 34 | | D0 |
| 2-6 Bhhs 38 | Avon Barney pass complete to Kolby Butler for 14 yards to the CHS48, 1ST DOWN BHHS (Justin Moyes). | P2 |
| 1-10 CHS 48 | Avon Barney pass incomplete to Dawson Vandyken. | |
| 2-10 CHS 48 | Cruz Hernandez rush for no gain to the CHS48 (Trip Reece). | |
| 3-10 CHS 48 | Avon Barney pass complete to Daniel Walker for 13 yards to the CHS35, 1ST DOWN BHHS (Kalob Haderlie). | Р3 |
| 1-10 CHS 35 | Avon Barney pass incomplete to Daniel Walker, dropped pass. | |
| 2-10 CHS 35 | Avon Barney rush for 1 yard to the CHS34 (Trip Reece). | |
| 3-9 CHS 34 | Avon Barney rush for 14 yards to the CHS20 (H. Himmerich; Kayson Walker), PENALTY BHHS | |
| | holding 10 yards to the CHS44, NO PLAY. | |
| 3-19 CHS 44 | Avon Barney pass incomplete to Cruz Hernandez (Kayson Walker). | |
| 4-19 CHS 44 | Bridger Doke punt 44 yards to the CHSO, touchback. | |
| COKEVILLE DANTHE | <i>9 plays, 46 yards, 2:36</i> ERS drive start at 05:22. | |
| 1-10 CHS 20 | Kashton Walker rush for 7 yards to the CHS27 (Noah Smith; Jackson Davies). | |
| 2-3 CHS 27 | Kayson Walker rush for 2 yards to the CHS29 (Owen Petty; Ridge Franklin). | |
| 3-1 CHS 29 | Kashton Walker rush for 4 yards to the CHS33, 1ST DOWN CHS (Dawson Vandyken). | R2 |
| 1-10 CHS 33 | Kayson Walker rush for loss of 1 yard to the CHS32 (Owen Petty). | |
| 2-11 CHS 32 | Kashton Walker sacked for loss of 4 yards to the CHS28 (Kolby Butler; Bridger Doke). | |
| 3-15 CHS 28 | Kashton Walker pass incomplete. | |
| 4-15 CHS 28 | Gavin Weske punt 42 yards to the BHHS30, downed. 6 plays, 8 yards, 3:01 | |
| BIG HORN RAMS dr | , , , , | |
| 1-10 Bhhs 30 | | P4 |
| | Himmerich). | |
| 1-10 Bhhs 47 | | 1 P5 |
| 1-10 CHS 34 | Hatch). Cruz Hernandez rush for 8 yards to the CHS26 (Justin Moyes). | |
| 2-2 CHS 26 | Avon Barney pass complete to Daniel Walker for 26 yards to the CHSO, 1ST DOWN BHHS, | P6 |
| 2 2 0110 20 | TOUCHDOWN, clock 01:27. | . 0 |
| 1-G CHS 03 | Cole Connors kick attempt good. | |
| | Big Horn Rams 7, Cokeville Panthers 0 | |
| | 4 plays, 70 yards, 1:00 | |
| | Cole Connors kickoff 55 yards to the CHS5, Justin Moyes return 18 yards to the CHS23 (Connor Wood). | |
| COKEVILI F PANTHI | ERS drive start at 01:21. | |
| 1-10 CHS 23 | Kayson Walker rush for 4 yards to the CHS27 (Jackson Davies). | |
| 2-6 CHS 27 | Justin Moyes rush for 7 yards to the CHS34, 1ST DOWN CHS (Owen Petty; Jackson Davies). | R3 |
| | END OF 1st QUARTER: Big Horn Rams 7, Cokeville Panthers 0 | |

| | | Time | | 1st D | owns | 6 | Conver | sions | | | |
|--------------------|-------|-------|---|-------|------|---|--------|-------|---------|-----------|-----------|
| Quarter Summary | Score | Poss | R | Р | Χ | Т | 3rd | 4th | Rushing | Passing | Penalties |
| Cokeville Panthers | 0 | 08:24 | 3 | 0 | 0 | 3 | 2-4 | 0-0 | 12-44 | 1-2-0-2 | 1-10 |
| Big Horn Rams | 7 | 03:36 | 0 | 6 | 0 | 6 | 1-2 | 0-0 | 4-13 | 6-9-0-113 | 2-20 |

Quickie Statistics (1st quarter) Cokeville Panthers vs Big Horn Rams (Nov 15, 2024 at Laramie, Wyo.)

| | CHS | BHHS |
|----------------------------|--------|--------|
| Score | 0 | 7 |
| FIRST DOWNS | 3 | 6 |
| RUSHES-YARDS (NET) | 12-44 | 4-13 |
| PASSING YDS (NET) | 2 | 113 |
| Passes Att-Comp-Int | 2-1-0 | 9-6-0 |
| TOTAL OFFENSE PLAYS-YARDS | 14-46 | 13-126 |
| Fumble Returns-Yards | 0-0 | 0-0 |
| Punt Returns-Yards | 0-0 | 1-3 |
| Kickoff Returns-Yards | 2-53 | 0-0 |
| Interception Returns-Yards | 0-0 | 0-0 |
| Punts (Number-Avg) | 2-34.0 | 1-44.0 |
| Fumbles-Lost | 0-0 | 0-0 |
| Penalties-Yards | 1-10 | 2-20 |
| Possession Time | 08:24 | 03:36 |
| Third-Down Conversions | 2 of 4 | 1 of 2 |
| Fourth-Down Conversions | 0 of 0 | 0 of 0 |
| | | |

| Cokeville Panthers | | | Big Horn Rams | | | | | |
|----------------------|-------------|------------------------|-------------------------------|--------|----------|------------|-----------------------|----------|
| Rushing No. Gain | Loss Net TD | La Ava | Rushing | No. C | ain Loss | s Net - | TD La | Λνα |
| Kayson Walker 5 17 | 1 16 0 | <u>Lg Avg</u> 9 3.2 | Cruz Hernandez | 3 | 12 (| | <u>TD Lg .</u> 0 8 | 4.0 |
| Justin Moyes 2 14 | 0 14 0 | 7 7.0 | Avon Barney | ა 1 | |) 12 | 0 0 | 1.0 |
| Kashton Walker 5 18 | 4 14 0 | 7 7.0 7 2.8 | Avoir barriey | ı | 1 (| <i>J</i> 1 | 0 1 | 1.0 |
| Rasilton Walker 5 10 | 4 14 0 | 7 2.0 | | | | | | |
| Passing C-A-I | | ng Sack | Passing | C-A | | | Long S | ack |
| Kashton Walker 1-2-0 | 2 0 | 2 1 | Avon Barney | 6-9 | -0 1 | 113 1 | 26 | O |
| Receiving No. Yar | ds TD Long | 1 | Receiving | No. | Yards | TD Lo | ong | |
| Ammon Hatch 1 | 2 0 2 | 1 | Daniel Walker | 2 | 39 | 1 | 26 | |
| 7 THILIOT Flater | 2 0 2 | - | Kolby Butler | 2 | 38 | Ö | 24 | |
| | | | Bridger Doke | 2 | 36 | 0 | 19 | |
| | | | ziiagai zaita | _ | | · · | | |
| Punting No. Yds | s Avg Long | In20 TB | Punting | No. | Yds A | vg Lon | g In20 | ТВ |
| Brodie Dean 1 26 | | 1 0 | Bridger Doke | 1 | 44 4 | 4.0 4 | 4 0 | <u>1</u> |
| Gavin Weske 1 42 | 2 42.0 42 | 0 0 | · · | | | | | |
| | | | | | | | | |
| Punt Returns No. Yar | ds TD Long | _ | Punt Returns | No. | Yards | TD Lo | ong | |
| | | | Kolby Butler | 1 | 3 | 0 | 3 | |
| Kick Returns No. Yar | ds TD Long | | Kick Returns | No | Yards | TD Lo | ong | |
| | 53 0 35 | | KICK KCTUITIS | INO. | rarus | ID LC | <u> </u> | |
| Sustin Moyes 2 | 00 0 00 | | | | | | | |
| Tackles UA-A To | otal Sacks | TFL | Tackles | UA-A | Total | Sacks | TFL | |
| Justin Moyes 3-0 | 3 0.0 | 0.0 | Jackson Davies | 3-3 | 6 | 0.0 | 0.0 |) |
| Kalob Haderlie 2-0 | 2 0.0 | 0.0 | Owen Petty | 2-3 | 5 | 0.0 | 1.0 |) |
| Trip Reece 2-0 | 2 0.0 | 0.0 | Noah Smith | 1-1 | 2 | 0.0 | 0.0 |) |
| H. Himmerich 1-0 | 1 0.0 | 0.0 | Connor Wood | 1-0 | 1 | 0.0 | 0.0 |) |
| Qtr Time Scoring Pla | 11/ | | | | | | V-F | 4 |
| | | m Δνοη Rarney (C | Cole Connors kick), 4-70 1:00 |) | | | 0 - | |

Play-by-Play Summary (2nd quarter) Cokeville Panthers vs Big Horn Rams (Nov 15, 2024 at Laramie, Wyo.)

| | Start of 2nd quarter, clock 12:00. | |
|------------------------------|--|------|
| | Kayson Walker rush for 6 yards to the CHS40 (Jackson Davies; Kolby Butler). Kayson Walker rush for 4 yards to the CHS44, 1ST DOWN CHS (Noah Smith; Owen Petty). | R4 |
| | Kayson Walker rush for 3 yards to the CHS47 (Jackson Davies; William McCool). | K4 |
| | Kayson Walker rush for loss of 1 yard to the CHS46 (Ridge Franklin; Noah Smith). | |
| | Kashton Walker rush for 3 yards to the CHS49 (Owen Petty), PENALTY BHHS face mask 15 | X5 |
| | yards to the BHHS36, 1ST DOWN CHS. | |
| | 1st and 10. Kayson Walker rush for 4 yards to the BHHS32 (Cruz Hernandez). | |
| | Justin Moyes rush for 4 yards to the BHHS28 (Owen Petty). | |
| | Kayson Walker rush for 2 yards to the BHHS26, 1ST DOWN CHS (Owen Petty). | R6 |
| | Kayson Walker rush for 1 yard to the BHHS25 (Owen Petty). | |
| | Justin Moyes rush for no gain to the BHHS25 (Ridge Franklin). | |
| | Kashton Walker sacked for loss of 10 yards to the BHHS35 (Owen Petty). Gavin Weske punt 25 yards to the BHHS10, out-of-bounds. | |
| 4-17 DIII3 33 | 13 plays, 42 yards, 7:37 | |
| BIG HORN RAMS dri | | |
| 1-10 Bhhs 10 | Avon Barney pass complete to Cruz Hernandez for no gain to the BHHS10 (Ryder Pope). | |
| 2-10 Bhhs 10 3-10 Bhhs 10 | Avon Barney rush for no gain to the BHHS10 (Trip Reece). Avon Barney pass complete to Bridger Doke for 11 yards to the BHHS21, 1ST DOWN BHHS | P7 |
| 3-10 01113 10 | (Justin Moyes). | Г/ |
| 1-10 Bhhs 21 | PENALTY BHHS encroachment 5 yards to the BHHS16. | |
| 1-15 Bhhs 16 | Avon Barney rush for 7 yards to the BHHS23 (Clay Teichert; H. Himmerich). | |
| 2-8 Bhhs 23 | Cruz Hernandez rush for 11 yards to the BHHS34, 1ST DOWN BHHS (H. Himmerich; Flint | R8 |
| 1-10 Bhhs 34 | Linford). Avon Barney pass complete to Bridger Doke for 4 yards to the BHHS38 (Justin Moyes; Trip | |
| 1-10 DIIIS 34 | Rece). | |
| 2-6 Bhhs 38 | Avon Barney pass incomplete to Kolby Butler, dropped pass. | |
| 3-6 Bhhs 38 | Avon Barney pass complete to Dawson Vandyken for 13 yards to the CHS49, 1ST DOWN BHHS | Р9 |
| 1 10 0110 10 | (Kashton Walker). | D10 |
| 1-10 CHS 49 | Avon Barney pass complete to Bridger Doke for 21 yards to the CHS28, 1ST DOWN BHHS (Justin Moyes). | P10 |
| 1-10 CHS 28 | Timeout Cokeville Panthers, clock 01:59. | |
| 1-10 CHS 28 | Avon Barney pass incomplete to Dawson Vandyken, dropped pass. | |
| 2-10 CHS 28 | Cruz Hernandez rush for 13 yards to the CHS15, 1ST DOWN BHHS (Trip Reece). | R11 |
| 1-10 CHS 15 | Avon Barney pass incomplete to Bridger Doke (Justin Moyes). | D10 |
| 2-10 CHS 15 | Avon Barney pass complete to Owen Petty for 15 yards to the CHS0, 1ST DOWN BHHS, TOUCHDOWN, clock 01:21. | P12 |
| 1-G CHS 03 | Cole Connors kick attempt good. | |
| | Big Horn Rams 14, Cokeville Panthers 0 | |
| | 13 plays, 90 yards, 4:23 | |
| | Cole Connors kickoff 50 yards to the CHS10, out-of-bounds, PENALTY BHHS IK 25 yards to | |
| COKEVILLE PANTHE | the CHS35, 1st and 10, CHS ball on CHS35. RS drive start at 01:21. | |
| | Kashton Walker pass incomplete to Brodie Dean. | |
| 2-10 CHS 35 | Justin Moyes rush for 2 yards to the CHS37 (Cruz Hernandez). | |
| | Timeout Cokeville Panthers, clock 01:06. | |
| | PENALTY CHS delay of game 5 yards to the CHS32. Kashton Walker pass complete to Kutler Keetch for 15 yards to the CHS47, 1ST DOWN CHS | P7 |
| | (Daniel Walker). | 1 / |
| | Kashton Walker pass complete to Brodie Dean for loss of 3 yards to the CHS44 (Owen Petty). | |
| 2-13 CHS 44 | Timeout Cokeville Panthers, clock 00:37. | |
| | Brodie Dean rush for loss of 5 yards to the CHS39, fumble by Brodie Dean recovered by | |
| ļ | BHHS Jackson Davies at CHS39. <i>5 plays, 4 yards, 0:49</i> | |
| BIG HORN RAMS dri | , | |
| 1-10 CHS 39 | Avon Barney pass incomplete to Bridger Doke (Ammon Hatch). | |
| 2-10 CHS 39 | Avon Barney pass complete to Dawson Vandyken for 9 yards to the CHS30 (Joey Thomas). | |
| 3-1 CHS 30 | Timeout Big Horn Rams, clock 00:20. | |
| 3-1 CHS 30 4-1 CHS 30 | Avon Barney pass incomplete to Daniel Walker. Avon Barney rush for 3 yards to the CHS27, 1ST DOWN BHHS (Kalob Haderlie). | R13 |
| 1-10 CHS 27 | Timeout Big Horn Rams, clock 00:14. | 1113 |
| 1-10 CHS 27 | Avon Barney pass complete to Bridger Doke for 27 yards to the CHSO, 1ST DOWN BHHS, | P14 |
| | TOUCHDOWN, clock 00:07. | |
| 1-G CHS 03 | Cole Connors kick attempt good. | |
| | Big Horn Rams 21, Cokeville Panthers 0 5 plays 39 yards 0: 27 | |

5 plays, 39 yards, 0:27
Cole Connors kickoff 38 yards to the CHS22, Kayson Walker return 0 yards to the CHS22.

Play-by-Play Summary (2nd quarter) Cokeville Panthers vs Big Horn Rams (Nov 15, 2024 at Laramie, Wyo.)

1-10 CHS 22 Kashton Walker rush for 9 yards to the CHS31 (Bridger Doke). End of half, clock 00:00.

1 play, 9 yards, 0:05
END OF 2nd QUARTER: Big Horn Rams 21, Cokeville Panthers 0

| | | Time | | 1st D | owns | 6 | Conve | rsions | | | |
|--------------------|-------|-------|---|-------|------|---|-------|--------|---------|------------|-----------|
| Quarter Summary | Score | Poss | R | Ρ | Χ | Т | 3rd | 4th | Rushing | Passing | Penalties |
| Cokeville Panthers | 0 | 07:10 | 2 | 1 | 1 | 4 | 2-3 | 0-0 | 14-22 | 2-3-0-12 | 1-5 |
| Big Horn Rams | 14 | 04:50 | 3 | 5 | 0 | 8 | 2-3 | 1-1 | 5-34 | 8-13-0-100 | 3-45 |

Quickie Statistics (Halftime) Cokeville Panthers vs Big Horn Rams (Nov 15, 2024 at Laramie, Wyo.)

Score

FIRST DOWNS

RUSHES-YARDS (NET)

TOTAL OFFENSE PLAYS-YARDS

PASSING YDS (NET)

Fumble Returns-Yards

Kickoff Returns-Yards

Interception Returns-Yards

Punt Returns-Yards

Passes Att-Comp-Int

CHS

26-66

5-3-0

31-80

0-0

0-0

0-0

3-53

0

7

14

BHHS

21

14 9-47

213

0-0

1-3

0-0

0-0

22-14-0

31-260

| | Punts (Number-Avg) | 3-31.0 | 1-44.0 | | | | |
|----------------|---|-------------------------------|------------------|------------------|--|--|--|
| | Fumbles-Lost | 3-31.0 1-1 | 0-0 | | | | |
| | Penalties-Yards | 2-15 | 5-65 | | | | |
| | Possession Time | 15:34 | 08:26 | | | | |
| | Third-Down Conversions | 4 of 7 | | | | | |
| | Fourth-Down Conversions | 0 of 0 | 1 of 1 | | | | |
| | 1 out the bown conversions | 0 01 0 | 1 01 1 | | | | |
| Cokeville Pant | hers | Big Horn Rams | | | | | |
| Rushing | No. Gain Loss Net TD Lg Avg | Rushing | No. Gain Loss | s Net TD Lg Avg | | | |
| Kayson Walker | 12 37 2 35 0 9 2.9 | Cruz Hernandez | 5 36 0 | | | | |
| Justin Moyes | 5 20 0 20 0 7 4.0 | Avon Barney | 4 11 (|) 11 0 7 2.8 | | | |
| Kashton Walker | 8 30 14 16 0 9 2.0 | | | | | | |
| Brodie Dean | 1 0 5 -5 0 0 -5.0 | | | | | | |
| Passing | C-A-I Yds TD Long Sack | Passing | C-A-I Y | 'ds TD Long Sack | | | |
| Kashton Walker | 3-5-0 14 0 15 2 | Avon Barney | 14-22-0 2 | 213 3 27 0 | | | |
| Receiving | No. Yards TD Long | Receiving | No. Yards | TD Long | | | |
| Kutler Keetch | 1 15 0 15 | Bridger Doke | 6 99 | 1 27 | | | |
| Ammon Hatch | 1 2 0 2 | Daniel Walker | 2 39 | 1 26 | | | |
| Brodie Dean | 1 -3 0 0 | Kolby Butler | 2 38 | 0 24 | | | |
| Broald Boart | | Dawson Vandyken | 2 22 | 0 13 | | | |
| | | zameen ranajnen | | | | | |
| Punting | No. Yds Avg Long In20 TB | Punting | No. Yds A | vg Long In20 TB | | | |
| Gavin Weske | 2 67 33.5 42 1 0 | Bridger Doke | | 4.0 44 0 1 | | | |
| Brodie Dean | 1 26 26.0 26 1 0 | • | | | | | |
| Dunt Daturna | No Vordo TD Long | Dunt Doturno | No Vordo | TD Long | | | |
| Punt Returns | No. Yards TD Long | Punt Returns Kolby Butler | No. Yards 1 3 | TD Long 0 3 | | | |
| | | Kolby Butlet | 1 3 | 0 3 | | | |
| Kick Returns | No. Yards TD Long | Kick Returns | No. Yards | TD Long | | | |
| Justin Moyes | 2 53 0 35 | | | <u>_</u> _ | | | |
| Kayson Walker | 1 0 0 0 | | | | | | |
| Tackles | UA-A Total Sacks TFL | Tackles | UA-A Total | Sacks TFL | | | |
| Justin Moyes | 5-1 6 0.0 0.0 | Owen Petty | 8-4 12 | 1.0 3.0 | | | |
| Trip Reece | 4-1 5 0.0 0.0 | Jackson Davies | 3-5 8 | 0.0 0.0 | | | |
| Kalob Haderlie | 3-0 3 0.0 0.0 | Noah Smith | 1-3 4 | 0.0 0.5 | | | |
| H. Himmerich | 1-2 3 0.0 0.0 | Cruz Hernandez | 3-0 3 | 0.0 0.0 | | | |
| | | | | | | | |
| Otr Time | Scoring Play |) 0 | | V-H | | | |
| 1st 01:27 | BHHS - Daniel Walker 26 yd pass from Avon Barney (C | | | 0 - 7 | | | |
| 2nd 01:21 | BHHS - Owen Petty 15 yd pass from Avon Barney (Col | | | 0 - 14 | | | |
| 00:07 | BHHS - Bridger Doke 27 yd pass from Avon Barney (Co | DIE CUTITUIS KICK), 5-39 U:27 | | 0 - 21 | | | |

Play-by-Play Summary (3rd quarter) Cokeville Panthers vs Big Horn Rams (Nov 15, 2024 at Laramie, Wyo.)

Start of 3rd quarter, clock 12:00, CHS ball on CHS40. Kashton Walker kickoff 38 yards to the BHHS22, out-of-bounds, PENALTY CHS IK 13 yards to the BHHS35, 1st and 10, BHHS ball on BHHS35.

| | the Bhh535, 1st and 10, Bhh5 ball on Bhh535. | |
|-------------------|---|-----|
| BIG HORN RAMS dri | ve start at 12:00. | |
| 1-10 Bhhs 35 | Cruz Hernandez rush for loss of 2 yards to the BHHS33 (Kashton Walker). | |
| 2-12 Bhhs 33 | Cruz Hernandez rush for 10 yards to the BHHS43 (Clay Teichert; Trip Reece). | |
| 3-2 Bhhs 43 | Avon Barney rush for 6 yards to the BHHS49, 1ST DOWN BHHS (Brenden Hymer). | R15 |
| 1-10 Bhhs 49 | Cruz Hernandez rush for no gain to the BHHS49 (Kalob Haderlie), PENALTY BHHS face mask 15 | |
| | yards to the BHHS34, NO PLAY. | |
| 1-25 Bhhs 34 | Avon Barney pass complete to Daniel Walker for 16 yards to the 50 yardline (Ammon | |
| | Hatch; Kashton Walker). | |
| 2-9 Bhhs 50 | Cruz Hernandez rush for 12 yards to the CHS38, 1ST DOWN BHHS (H. Himmerich; Flint Linford). | R16 |
| 1-10 CHS 38 | Cruz Hernandez rush for 4 yards to the CHS34 (Kayson Walker). | |
| 2-6 CHS 34 | Cruz Hernandez rush for 7 yards to the CHS27, 1ST DOWN BHHS (Kalob Haderlie). | R17 |
| 1-10 CHS 27 | Paul Lobdell rush for 4 yards to the CHS23 (Kashton Walker; Clay Teichert). | |
| 2-6 CHS 23 | Cruz Hernandez rush for loss of 4 yards to the CHS27 (Ryder Pope). | |
| 3-10 CHS 27 | Avon Barney pass complete to Bridger Doke for 27 yards to the CHSO, 1ST DOWN BHHS, | P18 |
| | TOUCHDOWN, clock 07:07. | |
| 1-G CHS 03 | Cole Connors kick attempt good. | |
| | Big Horn Rams 28, Cokeville Panthers 0 | |
| | 10 plays, 65 yards, 4:53 | |
| | Cole Connors kickoff 50 yards to the CHS10, out-of-bounds, PENALTY BHHS IK 25 yards to | |
| | the CHS35, 1st and 10, CHS ball on CHS35. | |
| COKEVILLE PANTHE | RS drive start at 07:07. | |
| 1-10 CHS 35 | Kayson Walker rush for 1 yard to the CHS36 (Chase Garber). | |
| 2-9 CHS 36 | Kayson Walker rush for 1 yard to the CHS37 (Noah Smith). | |
| | Kashton Walker rush for 7 yards to the CHS44 (Owen Petty). | |
| | Kashton Walker rush for 2 yards to the CHS46, 1ST DOWN CHS (Chase Garber; Gunnar Whyard). | R8 |
| 1-10 CHS 46 | Kayson Walker rush for 1 yard to the CHS47 (Kolby Butler; Paul Lobdell). | |
| 2-9 CHS 47 | Kashton Walker rush for 3 yards to the 50 yardline (Bridger Doke). | |
| | Kashton Walker rush for 46 yards to the BHHS4, 1ST DOWN CHS (Cruz Hernandez). | R9 |
| 1-G Bhhs 04 | Flint Linford rush for 2 yards to the BHHS2 (Jackson Davies). | |
| | Kayson Walker rush for 1 yard to the BHHS1 (Owen Petty; Spencer McCool). | |
| 3-G Bhhs 01 | Kayson Walker rush for 1 yard to the BHHS0, TOUCHDOWN, clock 01:21. | |
| 1-G Bhhs 03 | Kashton Walker pass attempt failed. | |
| | Big Horn Rams 28, Cokeville Panthers 6 | |
| | 10 plays, 65 yards, 5:46 | |
| | Kutler Keetch kickoff 31 yards to the BHHS29, out-of-bounds, PENALTY CHS IK 6 yards to | |
| | the BHHS35, 1st and 10, BHHS ball on BHHS35. | |
| BIG HORN RAMS dri | | |
| 1-10 Bhhs 35 | Avon Barney pass incomplete to Kolby Butler. | |
| 2-10 Bhhs 35 | Cruz Hernandez rush for 7 yards to the BHHS42. | |
| 2.2 Dbbc 42 | Cruz Harnandaz ruah far 10 yarda ta tha CHC40, 1ST DOWN DILLC (L. Awtray) | D10 |

| NS 35 | Cruz Hern | andez | rusn for | / yar | as to the | 16 BHHS42. | |
|-------|-----------|-------|----------|-------|-----------|------------|--|
| | | | | | | | |

3-3 Bhhs 42 Cruz Hernandez rush for 10 yards to the CHS48, 1ST DOWN BHHS (J. Awtrey)

| | 211110 12 | O. GE T.O. T.G. T.G. T. GOTT TO | on no janao to ti | is site is, is bettir billie (ci ititile). | .,,, |
|------|-----------|---------------------------------|-------------------|--|------|
| | | END OF 3rd QUAR | TER: Big Horn | Rams 28, Cokeville Panthers 6 | |
| | | | | | |
| | | Times | 1-4-0 | C | |

| | | Time | | 1st D | owns | 5 | Conve | rsions | | | |
|--------------------|-------|-------|---|-------|------|---|-------|--------|---------|----------|-----------|
| Quarter Summary | Score | Poss | R | Р | Χ | Т | 3rd | 4th | Rushing | Passing | Penalties |
| Cokeville Panthers | 6 | 05:46 | 2 | 0 | 0 | 2 | 2-3 | 1-1 | 10-65 | 0-0-0-0 | 2-19 |
| Big Horn Rams | 7 | 06:14 | 4 | 1 | 0 | 5 | 2-2 | 0-0 | 10-54 | 2-3-0-43 | 2-40 |

Quickie Statistics (3rd quarter) Cokeville Panthers vs Big Horn Rams (Nov 15, 2024 at Laramie, Wyo.)

Score

FIRST DOWNS

RUSHES-YARDS (NET)

TOTAL OFFENSE PLAYS-YARDS

PASSING YDS (NET)

Fumble Returns-Yards

Kickoff Returns-Yards

Interception Returns-Yards

Punt Returns-Yards

Passes Att-Comp-Int

CHS

36-131

5-3-0

41-145

6

9

14

0-0

0-0

3-53

0-0

BHHS

28

19 19-101

256

0-0

1-3

0-0

0-0

25-16-0

44-357

| | Interception Returns-Yards | 0-0 | 0-0 | | |
|---|---|--|---|---|---|
| | Punts (Number-Avg) | 3-31.0 | 1-44.0 | | |
| | Fumbles-Lost | 1-1 | 0-0 | | |
| | Penalties-Yards | 4-34 | 7-105 | | |
| | Possession Time | 21:20 | 14:40 | | |
| | Third-Down Conversions | 6 of 10 | 6 of 8 | | |
| | Fourth-Down Conversions | 1 of 1 | 1 of 1 | | |
| Cokeville Pant | hers | Big Horn Rams | | | |
| Rushing | No. Gain Loss Net TD Lg Avg | Rushing | No. Gain Lo | ss Net TD | Lg Avg |
| Kashton Walker | 12 88 14 74 0 46 6.2 | Cruz Hernandez | 13 86 | | 13 6.2 |
| Kayson Walker | 17 42 2 40 1 9 2.4 | Avon Barney | 5 17 | 0 17 0 | 7 3.4 |
| Justin Moyes | 5 20 0 20 0 7 4.0 | Paul Lobdell | 1 4 | 0 4 0 | 4 4.0 |
| Flint Linford | 1 2 0 2 0 2 2.0 | | | | |
| Passing | C-A-I Yds TD Long Sack | Passing | C-A-I | Yds TD Lon | ig Sack |
| Kashton Walker | 3-5-0 14 0 15 2 | Avon Barney | 16-25-0 | | 27 0 |
| | | , | | | |
| Receiving | No. Yards TD Long | Receiving | No. Yards | | |
| Kutler Keetch | 1 15 0 15 | Bridger Doke | 7 126 | | |
| Ammon Hatch | 1 2 0 2 1 -3 0 0 | Daniel Walker | 3 55 | | |
| Brodie Dean | 1 -3 0 0 | Kolby Butler Dawson Vandyken | 2 38 2 22 | | |
| | | Dawson vandyken | 2 22 | U 1.5 | |
| | | · · · · · · · · · · · · · · · · · · · | | 0 10 | |
| Punting | No. Yds Avg Long In20 TB | Punting | No. Yds | Avg Long L | n20 TB |
| Gavin Weske | 2 67 33.5 42 1 0 | J | No. Yds | | n20 TB 0 1 |
| | | Punting | No. Yds 1 44 | Avg Long Li 44.0 44 | |
| Gavin Weske Brodie Dean | 2 67 33.5 42 1 0 1 26 26.0 26 1 0 | Punting Bridger Doke | No. Yds 1 44 | Avg Long Li 44.0 44 | |
| Gavin Weske | 2 67 33.5 42 1 0 1 26 26.0 26 1 0 | Punting | No. Yds | Avg Long 11 44.0 44 | |
| Gavin Weske Brodie Dean Punt Returns | 2 67 33.5 42 1 0 1 26 26.0 26 1 0 No. Yards TD Long | Punting Bridger Doke Punt Returns Kolby Butler | No. Yds 1 44 No. Yards 1 3 | Avg Long II 44.0 44 TD Long 0 3 | |
| Gavin Weske Brodie Dean Punt Returns Kick Returns | 2 67 33.5 42 1 0 1 26 26.0 26 1 0 No. Yards TD Long No. Yards TD Long | Punting Bridger Doke Punt Returns | No. Yds 1 44 | Avg Long II 44.0 44 TD Long 0 3 | |
| Gavin Weske Brodie Dean Punt Returns Kick Returns Justin Moyes | 2 67 33.5 42 1 0 1 26 26.0 26 1 0 No. Yards TD Long | Punting Bridger Doke Punt Returns Kolby Butler | No. Yds 1 44 No. Yards 1 3 | Avg Long II 44.0 44 TD Long 0 3 | |
| Gavin Weske Brodie Dean Punt Returns Kick Returns Justin Moyes Kayson Walker | 2 67 33.5 42 1 0 1 26 26.0 26 1 0 No. Yards TD Long No. Yards TD Long 2 53 0 35 1 0 0 0 | Punting Bridger Doke Punt Returns Kolby Butler Kick Returns | No. Yds 1 44 No. Yards 1 3 No. Yards | Avg Long II 44.0 44 TD Long 0 3 TD Long | 0 1 |
| Gavin Weske Brodie Dean Punt Returns Kick Returns Justin Moyes Kayson Walker Tackles | 2 67 33.5 42 1 0 1 26 26.0 26 1 0 No. Yards TD Long No. Yards TD Long 2 53 0 35 1 0 0 0 UA-A Total Sacks TFL | Punting Bridger Doke Punt Returns Kolby Butler Kick Returns Tackles | No. Yds 1 44 No. Yards 1 3 No. Yards UA-A Tota | Avg Long II 44.0 44 TD Long 0 3 TD Long | 0 1 |
| Gavin Weske Brodie Dean Punt Returns Kick Returns Justin Moyes Kayson Walker Tackles Justin Moyes | 2 67 33.5 42 1 0 1 26 26.0 26 1 0 No. Yards TD Long No. Yards TD Long 2 53 0 35 1 0 0 0 UA-A Total Sacks TFL 5-1 6 0.0 0.0 | Punting Bridger Doke Punt Returns Kolby Butler Kick Returns Tackles Owen Petty | No. Yds 1 44 No. Yards No. Yards UA-A Tota 9-5 14 | Avg Long II 44.0 44 TD Long 0 3 TD Long II Sacks 4 1.0 | 0 1 TFL 3.0 |
| Gavin Weske Brodie Dean Punt Returns Kick Returns Justin Moyes Kayson Walker Tackles Justin Moyes Trip Reece | 2 67 33.5 42 1 0 1 26 26.0 26 1 0 No. Yards TD Long 2 53 0 35 1 0 0 0 UA-A Total Sacks TFL 5-1 6 0.0 0.0 4-2 6 0.0 0.0 | Punting Bridger Doke Punt Returns Kolby Butler Kick Returns Tackles Owen Petty Jackson Davies | No. Yds 1 44 No. Yards No. Yards UA-A Tota 9-5 14 4-5 10 | Avg Long II 44.0 44 TD Long 0 3 TD Long I Sacks 1 1.0 9 0.0 | 0 1 <u>TFL</u> 3.0 0.0 |
| Gavin Weske Brodie Dean Punt Returns Kick Returns Justin Moyes Kayson Walker Tackles Justin Moyes Trip Reece Kalob Haderlie | 2 67 33.5 42 1 0 1 26 26.0 26 1 0 No. Yards TD Long 2 53 0 35 1 0 0 0 UA-A Total Sacks TFL 5-1 6 0.0 0.0 4-2 6 0.0 0.0 4-0 4 0.0 0.0 | Punting Bridger Doke Punt Returns Kolby Butler Kick Returns Tackles Owen Petty Jackson Davies Noah Smith | No. Yards 1 3 No. Yards No. Yards UA-A Tota 9-5 14 4-5 2-3 | Avg Long II 44.0 44 TD Long 0 3 TD Long I Sacks 4 1.0 9 0.0 5 0.0 | TFL 3.0 0.0 0.5 |
| Gavin Weske Brodie Dean Punt Returns Kick Returns Justin Moyes Kayson Walker Tackles Justin Moyes Trip Reece | 2 67 33.5 42 1 0 1 26 26.0 26 1 0 No. Yards TD Long 2 53 0 35 1 0 0 0 UA-A Total Sacks TFL 5-1 6 0.0 0.0 4-2 6 0.0 0.0 | Punting Bridger Doke Punt Returns Kolby Butler Kick Returns Tackles Owen Petty Jackson Davies | No. Yds 1 44 No. Yards 1 3 No. Yards UA-A Tota 9-5 14 4-5 2 2-3 5 | Avg Long II 44.0 44 TD Long 0 3 TD Long I Sacks 1 1.0 9 0.0 | 0 1 <u>TFL</u> 3.0 0.0 |
| Gavin Weske Brodie Dean Punt Returns Kick Returns Justin Moyes Kayson Walker Tackles Justin Moyes Trip Reece Kalob Haderlie Kashton Walker | 2 67 33.5 42 1 0 1 26 26.0 26 1 0 No. Yards TD Long No. Yards TD Long 2 53 0 35 1 0 0 0 UA-A Total Sacks TFL 5-1 6 0.0 0.0 4-2 6 0.0 0.0 4-0 4 0.0 0.0 2-2 4 0.0 1.0 Scoring Play | Punting Bridger Doke Punt Returns Kolby Butler Kick Returns Tackles Owen Petty Jackson Davies Noah Smith Cruz Hernandez | No. Yds 1 44 No. Yards 1 3 No. Yards UA-A Tota 9-5 14 4-5 2 2-3 5 4-0 4 | Avg Long II 44.0 44 TD Long 0 3 TD Long I Sacks 4 1.0 9 0.0 5 0.0 | TFL 3.0 0.0 0.5 0.0 V-H |
| Gavin Weske Brodie Dean Punt Returns Kick Returns Justin Moyes Kayson Walker Tackles Justin Moyes Trip Reece Kalob Haderlie Kashton Walker Otr Time 1st 01:27 | 2 67 33.5 42 1 0 1 26 26.0 26 1 0 No. Yards TD Long 2 53 0 35 1 0 0 0 UA-A Total Sacks TFL 5-1 6 0.0 0.0 4-2 6 0.0 0.0 4-0 4 0.0 0.0 2-2 4 0.0 1.0 Scoring Play BHHS - Daniel Walker 26 yd pass from Avon Barney (Company) | Punting Bridger Doke Punt Returns Kolby Butler Kick Returns Tackles Owen Petty Jackson Davies Noah Smith Cruz Hernandez | No. Yds 1 44 No. Yards 1 3 No. Yards UA-A Tota 9-5 14 4-5 2 2-3 5 4-0 4 | Avg Long II 44.0 44 TD Long 0 3 TD Long I Sacks 4 1.0 9 0.0 5 0.0 4 0.0 | TFL 3.0 0.0 0.5 0.0 V-H 0 - 7 |
| Gavin Weske Brodie Dean Punt Returns Kick Returns Justin Moyes Kayson Walker Tackles Justin Moyes Trip Reece Kalob Haderlie Kashton Walker Otr Time 1st 01:27 2nd 01:21 | 2 67 33.5 42 1 0 1 26 26.0 26 1 0 No. Yards TD Long 2 53 0 35 1 0 0 0 UA-A Total Sacks TFL 5-1 6 0.0 0.0 4-2 6 0.0 0.0 4-0 4 0.0 0.0 2-2 4 0.0 1.0 Scoring Play BHHS - Daniel Walker 26 yd pass from Avon Barney (College) BHHS - Owen Petty 15 yd pass from Avon Barney (College) BHHS - Owen Petty 15 yd pass from Avon Barney (College) BHS - Owen Petty 15 yd pass from Avon Barney (College) BHS - Owen Petty 15 yd pass from Avon Barney (College) BHS - Owen Petty 15 yd pass from Avon Barney (College) BHS - Owen Petty 15 yd pass from Avon Barney (College) BHS - Owen Petty 15 yd pass from Avon Barney (College) BHS - Owen Petty 15 yd pass from Avon Barney (College) BHS - Owen Petty 15 yd pass from Avon Barney (College) BHS - Owen Petty 15 yd pass from Avon Barney (College) BHS - Owen Petty 15 yd pass from Avon Barney (College) BHS - Owen Petty 15 yd pass from Avon Barney (College) BHS - Owen Petty 15 yd pass from Avon Barney (College) BHS - Owen Petty 15 yd pass from Avon Barney (College) BHS - Owen Petty 15 yd pass from Avon Barney (College) BHS - Owen Petty 15 yd pass from Avon Barney (College) BHS - Owen Petty 15 yd pass from Avon Barney (College) BHS - Owen Petty 15 yd pass from Avon Barney (College) BHS - Owen Petty 1 | Punting Bridger Doke Punt Returns Kolby Butler Kick Returns Tackles Owen Petty Jackson Davies Noah Smith Cruz Hernandez Cole Connors kick), 4-70 1:00 e Connors kick), 13-90 4:23 | No. Yds 1 44 No. Yards 1 3 No. Yards UA-A Tota 9-5 14 4-5 2 2-3 5 4-0 4 | Avg Long II 44.0 44 TD Long 0 3 TD Long I Sacks 4 1.0 9 0.0 5 0.0 4 0.0 | TFL 3.0 0.0 0.5 0.0 V-H 0 - 7 0 - 14 |
| Gavin Weske Brodie Dean Punt Returns Kick Returns Justin Moyes Kayson Walker Tackles Justin Moyes Trip Reece Kalob Haderlie Kashton Walker Otr Time 1st 01:27 2nd 01:21 00:07 | 2 67 33.5 42 1 0 1 26 26.0 26 1 0 No. Yards TD Long 2 53 0 35 1 0 0 0 UA-A Total Sacks TFL 5-1 6 0.0 0.0 4-2 6 0.0 0.0 4-0 4 0.0 0.0 2-2 4 0.0 1.0 Scoring Play BHHS - Daniel Walker 26 yd pass from Avon Barney (ColsphHS - Bridger Doke 27 yd pass from Avon Barney (ColsphHS - Bridger Doke 27 yd pass from Avon Barney (ColsphHS - Bridger Doke 27 yd pass from Avon Barney (ColsphHS - Bridger Doke 27 yd pass from Avon Barney (ColsphHS - Bridger Doke 27 yd pass from Avon Barney (ColsphHS - Bridger Doke 27 yd pass from Avon Barney (ColsphHS - Bridger Doke 27 yd pass from Avon Barney (ColsphHS - Bridger Doke 27 yd pass from Avon Barney (ColsphHS - Bridger Doke 27 yd pass from Avon Barney (ColsphHS - Bridger Doke 27 yd pass from Avon Barney (ColsphHS - Bridger Doke 27 yd pass from Avon Barney (ColsphHS - Bridger Doke 27 yd pass from Avon Barney (ColsphHS - Bridger Doke 27 yd pass from Avon Barney (ColsphHS - Bridger Doke 27 yd pass from Avon Barney (ColsphHS - Bridger Doke 27 yd pass from Avon Barney (ColsphHS - Bridger Doke 27 yd pass from Avon Barney (ColsphHS - Bridger Doke 27 yd pass from Avon Barney (ColsphHS - Bridger Doke 27 yd pass from Avon Barney (ColsphHS | Punting Bridger Doke Punt Returns Kolby Butler Kick Returns Tackles Owen Petty Jackson Davies Noah Smith Cruz Hernandez Cole Connors kick), 4-70 1:00 e Connors kick), 13-90 4:23 ole Connors kick), 5-39 0:27 | No. Yds 1 44 No. Yards 1 3 No. Yards UA-A Tota 9-5 14 4-5 2 2-3 5 4-0 4 | Avg Long II 44.0 44 TD Long 0 3 TD Long I Sacks 4 1.0 9 0.0 5 0.0 4 0.0 | TFL 3.0 0.0 0.5 0.0 V-H 0 - 7 0 - 14 0 - 21 |
| Gavin Weske Brodie Dean Punt Returns Kick Returns Justin Moyes Kayson Walker Tackles Justin Moyes Trip Reece Kalob Haderlie Kashton Walker Otr Time 1st 01:27 2nd 01:21 | 2 67 33.5 42 1 0 1 26 26.0 26 1 0 No. Yards TD Long 2 53 0 35 1 0 0 0 UA-A Total Sacks TFL 5-1 6 0.0 0.0 4-2 6 0.0 0.0 4-0 4 0.0 0.0 2-2 4 0.0 1.0 Scoring Play BHHS - Daniel Walker 26 yd pass from Avon Barney (College) BHHS - Owen Petty 15 yd pass from Avon Barney (College) BHHS - Owen Petty 15 yd pass from Avon Barney (College) BHS - Owen Petty 15 yd pass from Avon Barney (College) BHS - Owen Petty 15 yd pass from Avon Barney (College) BHS - Owen Petty 15 yd pass from Avon Barney (College) BHS - Owen Petty 15 yd pass from Avon Barney (College) BHS - Owen Petty 15 yd pass from Avon Barney (College) BHS - Owen Petty 15 yd pass from Avon Barney (College) BHS - Owen Petty 15 yd pass from Avon Barney (College) BHS - Owen Petty 15 yd pass from Avon Barney (College) BHS - Owen Petty 15 yd pass from Avon Barney (College) BHS - Owen Petty 15 yd pass from Avon Barney (College) BHS - Owen Petty 15 yd pass from Avon Barney (College) BHS - Owen Petty 15 yd pass from Avon Barney (College) BHS - Owen Petty 15 yd pass from Avon Barney (College) BHS - Owen Petty 15 yd pass from Avon Barney (College) BHS - Owen Petty 15 yd pass from Avon Barney (College) BHS - Owen Petty 15 yd pass from Avon Barney (College) BHS - Owen Petty 1 | Punting Bridger Doke Punt Returns Kolby Butler Kick Returns Tackles Owen Petty Jackson Davies Noah Smith Cruz Hernandez Cole Connors kick), 4-70 1:00 e Connors kick), 13-90 4:23 ole Connors kick), 10-65 4:53 | No. Yds 1 44 No. Yards 1 3 No. Yards UA-A Tota 9-5 14 4-5 2 2-3 5 4-0 4 | Avg Long II 44.0 44 TD Long 0 3 TD Long I Sacks 4 1.0 9 0.0 5 0.0 4 0.0 | TFL 3.0 0.0 0.5 0.0 V-H 0 - 7 0 - 14 |

Play-by-Play Summary (4th quarter)

Cokeville Panthers vs Big Horn Rams (Nov 15, 2024 at Laramie, Wyo.)

| 1-10 CHS 48 | Start of 4th quarter, clock 12:00. | |
|-----------------------------|--|------|
| 1-10 CHS 48 | Avon Barney pass complete to Bridger Doke for 37 yards to the CHS11, 1ST DOWN BHHS (H. | P20 |
| | Himmerich). | |
| 1-10 CHS 11 | Avon Barney rush for 7 yards to the CHS4 (Kashton Walker). | D01 |
| 2-3 CHS 04 1-G CHS 03 | Cruz Hernandez rush for 4 yards to the CHSO, 1ST DOWN BHHS, TOUCHDOWN, clock 11:03. Cole Connors kick attempt good. | R21 |
| 1-9 (113 03 | Big Horn Rams 35, Cokeville Panthers 6 | |
| | 6 plays, 65 yards, 2:25 | |
| | Cole Connors kickoff 33 yards to the CHS27, Kashton Walker return 12 yards to the CHS39 | |
| | (Ridge Franklin; Gilligan Cherry). | |
| COKEVILLE PANTHERS | Sidrive start at 10:56. | |
| | shton Walker rush for 10 yards to the CHS49, 1ST DOWN CHS (Bridger Doke). | R10 |
| | shton Walker rush for no gain to the CHS49 (Ridge Franklin; Bridger Doke). | |
| | yson Walker rush for 3 yards to the BHHS48 (Owen Petty; Noah Smith). | |
| | shton Walker rush for 4 yards to the BHHS44 (Kolby Butler). shton Walker rush for 2 yards to the BHHS42 (Noah Smith; Will Taylor). | |
| 4-5 Billis 44 Ka | 5 plays, 19 yards, 2:30 | |
| BIG HORN RAMS drive | | |
| 1-10 Bhhs 42 | Cruz Hernandez rush for 11 yards to the CHS47, 1ST DOWN BHHS (Trip Reece). | R22 |
| 1-10 CHS 47 | Avon Barney pass incomplete to Kolby Butler. | |
| 2-10 CHS 47 | Cruz Hernandez rush for loss of 1 yard to the CHS48 (Kashton Walker). | |
| 3-11 CHS 48 | Avon Barney pass complete to Bridger Doke for 14 yards to the CHS34, 1ST DOWN BHHS | P23 |
| | (Brodie Dean). | |
| 1-10 CHS 34 | Avon Barney pass complete to Kolby Butler for 9 yards to the CHS25 (Ryder Pope). | D0.4 |
| 2-1 CHS 25 1-10 CHS 16 | Cruz Hernandez rush for 9 yards to the CHS16, 1ST DOWN BHHS (Kayson Walker). Cruz Hernandez rush for 7 yards to the CHS9 (Kalob Haderlie; Kashton Walker). | R24 |
| 2-3 CHS 09 | Avon Barney rush for 6 yards to the CHS3, 1ST DOWN BHHS (Brodie Dean). | R25 |
| 1-G CHS 03 | Avon Barney rush for 3 yards to the CHSO, TOUCHDOWN, clock 04:22. | 1123 |
| 1-G CHS 03 | Cole Connors kick attempt good. | |
| | Big Horn Rams 42, Cokeville Panthers 6 | |
| | 9 plays, 58 yards, 4:09 | |
| | Cole Connors kickoff 55 yards to the CHS5, Kayson Walker return 13 yards to the CHS18 | |
| 001/51/11/5 5 4 4 7 1 5 5 6 | (Finn Stalick). | |
| COKEVILLE PANTHERS | | D11 |
| | shton Walker pass complete to Kayson Walker for 12 yards to the CHS30, 1ST DOWN CHS oah Smith). | P11 |
| • | yson Walker rush for 5 yards to the CHS35 (Daniel Walker; Owen Petty). | |
| | shton Walker pass incomplete to Joey Thomas, dropped pass. | |
| | shton Walker pass incomplete to Flint Linford. | |
| | meout Cokeville Panthers, clock 02:47. | |
| 4-5 CHS 35 Ka | yson Walker rush for 13 yards to the CHS48, 1ST DOWN CHS (Noah Smith). | R12 |
| | shton Walker pass complete to Kayson Walker for 17 yards to the BHHS35, 1ST DOWN CHS | X14 |
| | olby Butler), PENALTY BHHS personal foul 15 yards to the BHHS20, 1ST DOWN CHS. | |
| | t and 10. | |
| | shton Walker sacked for loss of 10 yards to the BHHS30 (Bridger Doke). | |
| | neout Cokeville Panthers, clock 01:22. shton Walker pass complete to Kayson Walker for 21 yards to the BHHS9, 1ST DOWN CHS | P15 |
| | awson Vandyken). | 113 |
| | NALTY CHS false start 5 yards to the BHHS14. | |
| | shton Walker pass complete to Kayson Walker for 10 yards to the BHHS4 (Ridge | |
| | anklin; Noah Smith). | |
| | yson Walker rush for 3 yards to the BHHS1 (Kolby Butler; Ridge Franklin). | |
| | neout Cokeville Panthers, clock 00:08. | |
| | yson Walker rush for 1 yard to the BHHS0, TOUCHDOWN, clock 00:04. | |
| 1-G Bhhs 03 Ka | shton Walker rush attempt failed. | |
| | Big Horn Rams 42, Cokeville Panthers 12 11 plays, 82 yards, 4:13 | |
| Ka | shton Walker kickoff 48 yards to the BHHS12, Noah Smith return 3 yards to the BHHS15. | |
| BIG HORN RAMS drive | | |
| 1-10 Bhhs 15 | TEAM rush for loss of 1 yard to the BHHS14. | |
| | End of game, clock 00:00. | |
| | 1 play, minus 1 yard, 0:04 | |

1 play, minus 1 yard, 0:04 FINAL SCORE: Big Horn Rams 42, Cokeville Panthers 12

| | | Time | | 1st D | owns | 6 | Conve | rsions | | | |
|--------------------|-------|-------|---|-------|------|---|-------|--------|---------|----------|-----------|
| Quarter Summary | Score | Poss | R | Ρ | Χ | Т | 3rd | 4th | Rushing | Passing | Penalties |
| Cokeville Panthers | 6 | 06:43 | 2 | 3 | 1 | 6 | 1-3 | 1-2 | 10-31 | 4-6-0-60 | 1-5 |
| Big Horn Rams | 14 | 05:17 | 4 | 2 | 0 | 6 | 1-1 | 0-0 | 9-45 | 3-4-0-60 | 1-15 |

Quickie Statistics (4th quarter) Cokeville Panthers vs Big Horn Rams (Nov 15, 2024 at Laramie, Wyo.)

| | CHS | BHHS | |
|-----------------------------|----------------|------------|-------------------|
| Score | 12 | 42 | |
| FIRST DOWNS | 15 | 25 | |
| RUSHES-YARDS (NET) | 46-162 | 28-146 | |
| PASSING YDS (NET) | 74 | 316 | |
| Passes Att-Comp-Int | 11-7-0 | 29-19-0 | |
| TOTAL OFFENSE PLAYS-YAR | DS 57-236 | 57-462 | |
| Fumble Returns-Yards | 0-0 | 0-0 | |
| Punt Returns-Yards | 0-0 | 1-3 | |
| Kickoff Returns-Yards | 5-78 | 1-3 | |
| Interception Returns-Yards | 0-0 | 0-0 | |
| Punts (Number-Avg) | 3-31.0 | 1-44.0 | |
| Fumbles-Lost | 1-1 | 0-0 | |
| Penalties-Yards | 5-39 | 8-120 | |
| Possession Time | 28:03 | | |
| Third-Down Conversions | 7 of 13 | | |
| Fourth-Down Conversions | 2 of 3 | 1 of 1 | |
| ers | Big Horn Rams | | |
| No. Gain Loss Net TD Lg Avg | Rushing | No. Gain L | oss Net TD Lg Avg |
| 17 104 24 80 0 46 4.7 | Cruz Hernandez | 18 117 | 7 110 1 13 6.1 |
| 22 67 2 65 2 13 3.0 | Avon Barney | 8 33 | 0 33 1 7 4.1 |
| 5 20 0 20 0 7 4.0 | Paul Lobdell | 1 4 | 0 4 0 4 4.0 |
| 1 2 0 2 0 2 2.0 | TEAM | 1 0 | 1 -1 0 0 -1.0 |
| C-A-I Yds TD Long Sack | Passing | C-A-I | Yds TD Long Sack |
| 7-11-0 74 0 21 3 | Avon Barney | 19-29-0 | 316 4 37 0 |
| No. Yards TD Long | Receiving | No. Yard | ls TD Long |
| 4 60 0 21 | Bridger Doke | 9 17 | |

3

3

55

47

22

1

0

0

26

24

13

| | | | | | | 3 |
|---------------|-----|-------|-------|----------|----|-----------------|
| Receiving | No. | Yards | TD | Long | | Receiving |
| Kayson Walker | 4 | 60 | 0 | 21 | | Bridger Doke |
| Kutler Keetch | 1 | 15 | 0 | 15 | | Daniel Walker |
| Ammon Hatch | 1 | 2 | 0 | 2 | | Kolby Butler |
| Brodie Dean | 1 | -3 | 0 | 0 | | Dawson Vandyken |
| | | | | | | • |
| Punting | No. | Yds A | Avg L | ong In20 | TB | Punting |
| Gavin Weske | 2 | 67 3 | 3.5 | 42 1 | 0 | Bridger Doke |

53

Cokeville Panthers Rushing No.

Kashton Walker

Kayson Walker

Justin Moyes

Flint Linford

Passing Kashton Walker

Justin Moyes

| Punting | No. | Yds | Avg | Long | In20 | TB | Punting | No. | Yds | Avg | Long | In20 | TB |
|-------------|-----|-----|------|------|------|----|--------------|-----|-----|------|------|------|----|
| Gavin Weske | 2 | 67 | 33.5 | 42 | 1 | 0 | Bridger Doke | 1 | 44 | 44.0 | 44 | 0 | 1 |
| Brodie Dean | 1 | 26 | 26.0 | 26 | 1 | 0 | - | | | | | | |

| Punt Returns | No. Yards | TD | Long | Punt Returns | No. | Yards | TD | Long |
|---------------|-----------|----|------|--------------|-----|-------|----|------|
| | | | | Kolby Butler | 1 | 3 | 0 | 3 |
| Kick Returns | No. Yards | TD | Long | Kick Returns | No. | Yards | TD | Long |
| Kayson Walker | 2 13 | Ω | 13 | Noah Smith | 1 | 3 | 0 | 3 |

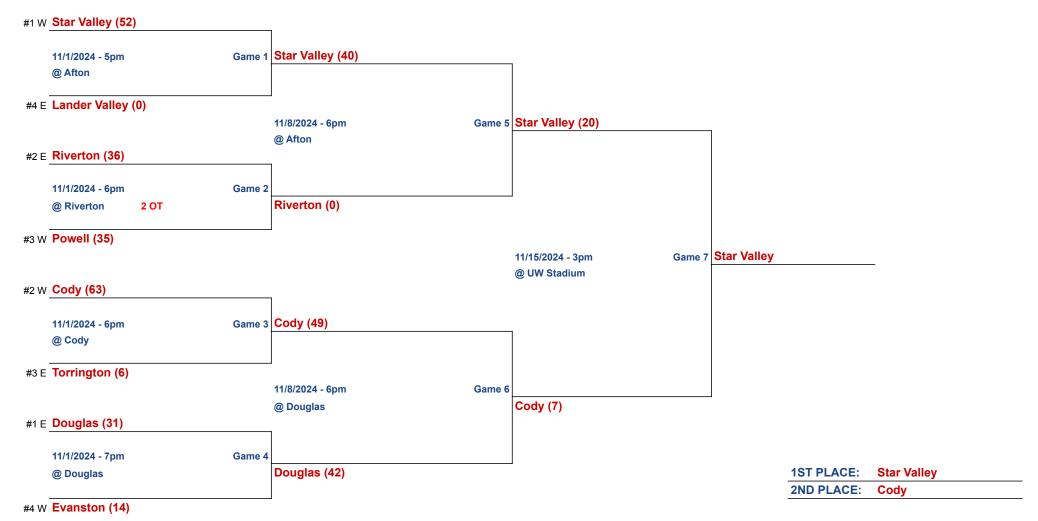
35

| Tackles | UA-A | Total | Sacks | TFL | Tackles | UA-A | Total | Sacks | TFL |
|----------------|------|-------|-------|-----|----------------|------|-------|-------|-----|
| Trip Reece | 5-2 | 7 | 0.0 | 0.0 | Owen Petty | 9-7 | 16 | 1.0 | 3.0 |
| Kashton Walker | 4-3 | 7 | 0.0 | 2.0 | Noah Smith | 4-6 | 10 | 0.0 | 0.5 |
| Justin Moyes | 5-1 | 6 | 0.0 | 0.0 | Jackson Davies | 4-5 | 9 | 0.0 | 0.0 |
| Kalob Haderlie | 4-1 | 5 | 0.0 | 0.0 | Ridge Franklin | 1-6 | 7 | 0.0 | 0.5 |

| Qtr | Time | Scoring Play | V-H |
|-----|-------|---|---------|
| 1st | 01:27 | BHHS - Daniel Walker 26 yd pass from Avon Barney (Cole Connors kick), 4-70 1:00 | 0 - 7 |
| 2nd | 01:21 | BHHS - Owen Petty 15 yd pass from Avon Barney (Cole Connors kick), 13-90 4:23 | 0 - 14 |
| | 00:07 | BHHS - Bridger Doke 27 yd pass from Avon Barney (Cole Connors kick), 5-39 0:27 | 0 - 21 |
| 3rd | 07:07 | BHHS - Bridger Doke 27 yd pass from Avon Barney (Cole Connors kick), 10-65 4:53 | 0 - 28 |
| | 01:21 | CHS - Kayson Walker 1 yd run (Kashton Walker pass failed), 10-65 5:46 | 6 - 28 |
| 4th | 11:03 | BHHS - Cruz Hernandez 4 yd run (Cole Connors kick), 6-65 2:25 | 6 - 35 |
| | 04:22 | BHHS - Avon Barney 3 yd run (Cole Connors kick), 9-58 4:09 | 6 - 42 |
| | 00:04 | CHS - Kayson Walker 1 yd run (Kashton Walker rush failed), 11-82 4:13 | 12 - 42 |

2024 WHSAA 3A State Football Championships





Scoring Summary (Final) The Automated ScoreBook

Cody Broncs vs Star Valley Braves (Nov 15, 2024 at Laramie, Wyo.)

Cody Broncs (9-1) vs. Star Valley Braves (11-0)

Date: Nov 15, 2024 • Site: Laramie, Wyo. • Stadium: War Memorial Stadium

Attendance:

| Score by Quarters | 1 | 2 | 3 | 4 | Total |
|--------------------|---|---|---|---|-------|
| Cody Broncs | 0 | 0 | 7 | 0 | 7 |
| Star Valley Braves | 7 | 7 | 6 | 0 | 20 |

| Qtr Time | Scoring Play | V-H |
|-----------|--|--------|
| 1st 00:10 | SVHS - Grant Thomson 4 yd run (K. Buehler kick), 12-63 6:03 | 0 - 7 |
| 2nd 00:55 | SVHS - Smith McClure 1 yd run (K. Buehler kick), 16-78 8:41 | 0 - 14 |
| 3rd 06:15 | COHS - Grady McCarten 2 yd run (Zach Nelson kick), 8-76 2:25 | 7 - 14 |
| 00:36 | SVHS - Smith McClure 1 yd run (K. Buehler kick failed), 11-80 5:39 | 7 - 20 |

Kickoff time: 3 p.m. • End of Game: • Total elapsed time: -

Officials:

Temperature: • Wind: • Weather:

Quickie Statistics (Final) Cody Broncs vs Star Valley Braves (Nov 15, 2024 at Laramie, Wyo.)

| | COHS | SVHS |
|----------------------------|---------|----------|
| Score | 7 | 20 |
| FIRST DOWNS | 15 | 15 |
| RUSHES-YARDS (NET) | 30-141 | 45-147 |
| PASSING YDS (NET) | 123 | 131 |
| Passes Att-Comp-Int | 25-12-0 | 15-10-0 |
| TOTAL OFFENSE PLAYS-YARDS | 55-264 | 60-278 |
| Fumble Returns-Yards | 0-0 | 0-0 |
| Punt Returns-Yards | 1-17 | 1-2 |
| Kickoff Returns-Yards | 1-18 | 1-13 |
| Interception Returns-Yards | 0-0 | 0-0 |
| Punts (Number-Avg) | 2-35.5 | 2-43.5 |
| Fumbles-Lost | 1-1 | 0-0 |
| Penalties-Yards | 8-63 | 10-55 |
| Possession Time | 15:02 | 32:58 |
| Third-Down Conversions | 2 of 10 | 10 of 16 |
| Fourth-Down Conversions | 4 of 6 | 1 of 1 |
| Red-Zone Scores-Chances | 1-1 | 3-4 |

| Cody Broncs Rushing Grady McCarten Maddax Ball Owen Petersen | No. Gain Loss Net TD Lg Avg 11 88 0 88 1 41 8.0 13 47 16 31 0 7 2.4 6 22 0 22 0 8 3.7 | Star Valley Braves Rushing No. Gain Loss Net Grant Thomson 18 78 0 78 Smith McClure 19 78 6 72 Elijah Matautia 2 5 0 5 Kyan Watson 1 1 0 1 | TD Lg Avg 1 14 4.3 2 13 3.8 0 3 2.5 0 1 1.0 |
|---|---|---|---|
| Passing Maddax Ball TEAM | C-A-I Yds TD Long Sack 12-24-0 123 0 29 2 0-1-0 0 0 0 0 | Passing C-A-I Yds TD Smith McClure 9-14-0 97 0 K. Buehler 1-1-0 34 0 | Long Sack 47 1 |
| Receiving Trey Smith Chase Hatch Jarom Beardall Nathaniel Pryor | No. Yards TD Long 6 70 0 29 2 15 0 8 2 13 0 9 1 17 0 17 | Receiving No. Yards TD L Bryson Nield 5 24 0 Travis Thomson 2 46 0 Roman Erickson 1 47 0 Wyatt Martini 1 11 0 | ong 14 34 47 11 |
| <u>Punting</u> Maddax Ball | No. Yds Avg Long In20 TB 2 71 35.5 41 0 0 | Punting No. Yds Avg Lor K. Buehler 2 87 43.5 | ng In20 TB 49 0 1 |
| Punt Returns Chase Hatch | No. Yards TD Long 1 17 0 17 | Punt Returns No. Yards TD L Bryson Nield 1 2 0 | ong 2 |
| Kick Returns B. Cronebaugh | No. Yards TD Long 1 18 0 18 | Kick ReturnsNo. YardsTD LTravis Thomson1130 | ong 13 |
| Tackles Chase Hatch Cache McFadden Owen Petersen Jarom Beardall | UA-A Total Sacks TFL 5-5 10 0.0 0.0 4-4 8 0.0 0.0 2-6 8 0.0 0.0 6-0 6 0.0 1.0 | TacklesUA-ATotalSacksKunz Jayden4-590.0Hayden Morgan4-590.0Grant Thomson1-670.0Riley Erickson3-361.0 | 0.5 0.0 0.0 |
| Otr Time 1st 00:10 2nd 00:55 3rd 06:15 00:36 | Scoring Play SVHS - Grant Thomson 4 yd run (K. Bue SVHS - Smith McClure 1 yd run (K. Bue COHS - Grady McCarten 2 yd run (Zach SVHS - Smith McClure 1 yd run (K. Bue | hler kick), 16-78 8:41 Nelson kick), 8-76 2:25 | V-H 0 - 7 0 - 14 7 - 14 7 - 20 |

Team Statistics (Final) The Automated ScoreBook Cody Broncs vs Star Valley Braves (Nov 15, 2024 at Laramie, Wyo.)

| | COHS | SVHS |
|--------------------------------|---------|----------|
| FIRST DOWNS | 15 | 15 |
| Rushing | 9 | 8 |
| Passing | 4 | 5 |
| Penalty | 2 | 2 |
| NET YARDS RUSHING | 141 | 147 |
| Rushing Attempts | 30 | 45 |
| Average Per Rush | 4.7 | 3.3 |
| Rushing Touchdowns | 1 | 3 |
| Yards Gained Rushing | 157 | 162 |
| Yards Lost Rushing | 16 | 15 |
| NET YARDS PASSING | 123 | 131 |
| Completions-Attempts-Int | 12-25-0 | 10-15-0 |
| Average Per Attempt | 4.9 | 8.7 |
| Average Per Completion | 10.2 | 13.1 |
| Passing Touchdowns | 0 | 0 |
| TOTAL OFFENSE YARDS | 264 | 278 |
| Total offense plays | 55 | 60 |
| Average Gain Per Play | 4.8 | 4.6 |
| Fumbles: Number-Lost | 1-1 | 0-0 |
| Penalties: Number-Yards | 8-63 | 10-55 |
| PUNTS-YARDS | 2-71 | 2-87 |
| Average Yards Per Punt | 35.5 | 43.5 |
| Net Yards Per Punt | 34.5 | 25.0 |
| Inside 20 | 0 | 0 |
| 50+ Yards | 0 | 0 |
| Touchbacks | 0 | 1 |
| Fair catch | 0 | 0 |
| KICKOFFS-YARDS | 2-117 | 4-239 |
| Average Yards Per Kickoff | 58.5 | 59.8 |
| Net Yards Per Kickoff | 42.0 | 40.2 |
| Touchbacks | 1 | 3 |
| Fair Catch Yards | 0 | 0 |
| Punt returns: Number-Yards-TD | 1-17-0 | 1-2-0 |
| Average Per Return | 17.0 | 2.0 |
| Kickoff returns: Number-Yds-TD | 1-18-0 | 1-13-0 |
| Average Per Return | 18.0 | 13.0 |
| Interceptions: Number-Yds-TD | 0-0-0 | 0-0-0 |
| Fumble Returns: Number-Yds-TD | 0-0-0 | 0-0-0 |
| Miscellaneous Yards | 0 | 0 |
| Possession Time | 15:02 | 32:58 |
| 1st Quarter | 4:27 | 7:33 |
| 2nd Quarter | 3:19 | 8:41 |
| 3rd Quarter | 3:01 | 8:59 |
| 4th Quarter | 4:15 | 7:45 |
| Third-Down Conversions | 2 of 10 | 10 of 16 |
| Fourth-Down Conversions | 4 of 6 | 1 of 1 |
| Red-Zone Scores-Chances | 1-1 | 3-4 |
| Touchdowns | 1-1 | 3-4 |
| Field goals | 0-1 | 0-4 |
| Sacks By: Number-Yards | 1-6 | 2-15 |
| PAT Kicks | 1-1 | 2-3 |
| Field Goals | 0-0 | 0-1 |
| Points off turnovers | 0 | 7 |
| - | _ | • |

Individual Statistics (Final) The Automated ScoreBook

Cody Broncs vs Star Valley Braves (Nov 15, 2024 at Laramie, Wyo.)

Cody Broncs

Star Valley Braves

| Rushing Grady McCarten Maddax Ball Owen Petersen Totals | No. Gain Loss Net TD Lg Avg 11 88 0 88 1 41 8.0 13 47 16 31 0 7 2.4 6 22 0 22 0 8 3.7 30 157 16 141 1 41 4.7 | Rushing No. Gain Loss Net TD Lg Avg Grant Thomson 18 78 0 78 1 14 4.3 Smith McClure 19 78 6 72 2 13 3.8 Elijah Matautia 2 5 0 5 0 3 2.5 Kyan Watson 1 1 0 1 0 1 1.0 Wyatt Martini 1 0 1 -1 0 0 -1.0 TEAM 3 0 2 -2 0 0 -0.7 Hayden Morgan 1 0 6 -6 0 0 -6.0 Totals 45 162 15 147 3 14 3.3 |
|--|--|---|
| Passing Maddax Ball TEAM Totals | C-A-I Yds TD Long Sack 12-24-0 123 0 29 2 0-1-0 0 0 0 0 12-25-0 123 0 29 2 | Passing C-A-I Yds TD Long Sack Smith McClure 9-14-0 97 0 47 1 K. Buehler 1-1-0 34 0 34 0 Totals 10-15-0 131 0 47 1 |
| Receiving Trey Smith Chase Hatch Jarom Beardall Nathaniel Pryor Myles Hensley Totals | No. Yards TD Long 6 70 0 29 2 15 0 8 2 13 0 9 1 17 0 17 1 8 0 8 12 123 0 29 | Receiving No. Yards TD Long Bryson Nield 5 24 0 14 Travis Thomson 2 46 0 34 Roman Erickson 1 47 0 47 Wyatt Martini 1 11 0 11 Preston Ross 1 3 0 3 Totals 10 131 0 47 |
| Punting Maddax Ball Totals | No. Yds Avg Long In20 TB 2 71 35.5 41 0 0 2 71 35.5 41 0 0 | Punting No. Yds Avg Long In20 TB K. Buehler 2 87 43.5 49 0 1 Totals 2 87 43.5 49 0 1 |
| Returns Chase Hatch B. Cronebaugh Totals | Punt Kickoff Intercept No Yds Lg No Yds Lg No Yds Lg 1 17 17 0 0 0 0 0 0 0 0 0 1 18 18 0 0 0 1 17 17 1 18 18 0 0 0 | Returns Punt No Yds Kickoff Lg No Yds Intercept No Yds Lg No Yds< |
| Field goals | Qtr Time Dist Result | Field goalsQtrTimeDistResultK. Buehler4th06:5643 yardsMissed |
| Kickoffs Zach Nelson | No. Yards Avg TB OB 2 117 58.5 1 0 | KickoffsNo. YardsAvgTBOBK. Buehler423959.830 |
| All-purpose Grady McCarten Trey Smith Chase Hatch Maddax Ball | Run Rcv KR PR IR Total 88 0 0 0 0 88 0 70 0 0 70 0 15 0 17 0 32 31 0 0 0 31 | All-purpose Run Rcv KR PR IR Total Grant Thomson 78 0 0 0 78 Smith McClure 72 0 0 0 72 Travis Thomson 0 46 13 0 0 59 Roman Erickson 0 47 0 0 0 47 |

FUMBLES: Cody Broncs-Trey Smith 1-1. Star Valley Braves-None.

Defensive Statistics (Final) The Automated ScoreBook Cody Broncs vs Star Valley Braves (Nov 15, 2024 at Laramie, Wyo.)

| " O I D | C 1 | | - | o 1 2/1 | TEL 1/1 | | ED 1/ 1 | 1 1 37 1 | Б | DII | 0.01.1 |
|--|---|--|--|---|--|----------------------------|--|-------------------|--|--------------------------|---|
| # Cody Broncs 2 Chase Hatch | Solo | | | Sacks-Yds | TFL-Yds | FF | FR-Yds | Int-Yds | BrUp | Blks | QBH |
| | 5 | 5 4 | 10 | - | - | - | - | - | - | - | - |
| 9 Cache McFadden | 4 | • | 8 | - | - | - | - | - | - | - | - |
| 3 Owen Petersen | 2 | 6 | 8 | - | - | - | - | - | - | - | - |
| 0 Jarom Beardall | 6 | 0 | 6 | - | 1.0-6 | - | - | - | 1 | - | - |
| 5 Grady McCarten | 6 | 0 | 6 | - | - | - | - | - | - | - | - |
| 1 Trey Smith | 2 | 3 | 5 | - | 0.5-0 | - | - | - | - | - | - |
| 50 Alex Sitz | 2 | 2 | 4 | 1.0-6 | 1.5-7 | - | - | - | - | - | - |
| 85 Ben Stewart | 2 | 1 | 3 | - | - | - | - | - | - | - | - |
| 33 Owen Monfeldt | 2 | 0 | 2 | - | - | - | - | - | - | - | - |
| 52 Jesse Hatch | 2 | 0 | 2 | - | - | - | - | - | - | - | - |
| 59 Cinch Dalton | 0 | 2 | 2 | - | - | - | - | - | - | - | - |
| 11 Myles Hensley | 1 | 0 | 1 | - | - | - | - | - | - | - | - |
| 15 Kannon Grant | 1 | 0 | 1 | - | - | - | - | - | - | - | - |
| 17 Landon Schulz | 1 | 0 | 1 | - | - | - | - | - | - | - | - |
| 31 Lane Stevenson | 1 | 0 | 1 | - | - | - | - | - | - | - | - |
| 24 Aaron Trotter | 0 | 1 | 1 | - | - | - | - | - | - | - | - |
| 55 Zach Nelson | 0 | 0 | 0 | - | = | - | | - | 1 | - | |
| Totals | 37 | 24 | 61 | 1.0-6 | 3.0-13 | 0 | 0-0 | 0-0 | 2 | 0 | 0 |
| | | | | | | | | | | | |
| | | | | | | | | | | | |
| # Star Valley Braves | Solo | | | Sacks-Yds | TFL-Yds | FF | FR-Yds | Int-Yds | BrUp | Blks | QBH |
| 14 Hayden Morgan | 4 | 5 | 9 | Sacks-Yds - | - | FF - | FR-Yds - | Int-Yds - | BrUp - | Blks - | QBH - |
| 14 Hayden Morgan39 Kunz Jayden | | 5 5 | 9 9 | Sacks-Yds - - | TFL-Yds - 0.5-0 | FF - - | FR-Yds - - | Int-Yds - - | BrUp - - | Blks - - | <u>QBH</u> - - |
| 14 Hayden Morgan39 Kunz Jayden31 Grant Thomson | 4 4 1 | 5 5 6 | 9 9 7 | - | - 0.5-0 - | - | FR-Yds - - - | - | - | Blks - - | QBH - - |
| 14 Hayden Morgan39 Kunz Jayden | 4 4 | 5 5 6 3 | 9 9 | - | - | - | - | - | - | Blks - - - - | <u>QBH</u> |
| 14 Hayden Morgan39 Kunz Jayden31 Grant Thomson | 4 4 1 | 5 5 6 | 9 9 7 | - | - 0.5-0 - | - | - | - | - | Blks | QBH - - - - |
| 14 Hayden Morgan39 Kunz Jayden31 Grant Thomson44 Riley Erickson | 4 4 1 3 | 5 5 6 3 | 9 9 7 6 | - - - 1.0-9 | - 0.5-0 - 1.5-10 | - - - - | - | - | - | Blks | QBH - - - - - |
| 14 Hayden Morgan39 Kunz Jayden31 Grant Thomson44 Riley Erickson11 Roman Erickson | 4 4 1 3 3 | 5 5 6 3 2 | 9 9 7 6 5 | - - - 1.0-9 | - 0.5-0 - 1.5-10 | - - - - | - | - | - - - - | Blks | QBH - - - - - - |
| 14 Hayden Morgan39 Kunz Jayden31 Grant Thomson44 Riley Erickson11 Roman Erickson12 Gunner Brog | 4 4 1 3 3 4 | 5 5 6 3 2 | 9 9 7 6 5 | - - - 1.0-9 | - 0.5-0 - 1.5-10 | - - - - | - | - | - - - - 1 | Blks | QBH - - - - - - |
| 14 Hayden Morgan 39 Kunz Jayden 31 Grant Thomson 44 Riley Erickson 11 Roman Erickson 12 Gunner Brog 24 Travis Thomson | 4 4 1 3 3 4 4 | 5 6 3 2 0 | 9 7 6 5 4 | - - - 1.0-9 - - | - 0.5-0 - 1.5-10 | - - - - | - | - | - - - - 1 | Blks | QBH - - - - - - - |
| 14 Hayden Morgan 39 Kunz Jayden 31 Grant Thomson 44 Riley Erickson 11 Roman Erickson 12 Gunner Brog 24 Travis Thomson 78 Cooper Lawson | 4 4 1 3 3 4 4 2 | 5 6 3 2 0 0 | 9 7 6 5 4 4 | - - - 1.0-9 - - - | - 0.5-0 - 1.5-10 - - - | - - - 1 - - | - | - | - - - - 1 | Blks | QBH - - - - - - - - |
| 14 Hayden Morgan 39 Kunz Jayden 31 Grant Thomson 44 Riley Erickson 11 Roman Erickson 12 Gunner Brog 24 Travis Thomson 78 Cooper Lawson 23 Tayson Titensor | 4 4 1 3 3 4 4 2 | 5 6 3 2 0 0 2 | 9 7 6 5 4 4 4 2 | - - - 1.0-9 - - - | - 0.5-0 - 1.5-10 - - - | - - - 1 - - | - | - | - - - - 1 | Blks | QBH |
| 14 Hayden Morgan 39 Kunz Jayden 31 Grant Thomson 44 Riley Erickson 11 Roman Erickson 12 Gunner Brog 24 Travis Thomson 78 Cooper Lawson 23 Tayson Titensor 34 Nathan Haderlie 5 Dax Button | 4 4 1 3 3 4 4 2 1 | 5 6 3 2 0 0 2 1 | 9 7 6 5 4 4 2 | - - 1.0-9 - - - 1.0-6 | - 0.5-0 - 1.5-10 - - - - 1.0-6 | - - - 1 - - | - | - | - - - - 1 1 - - | Blks | QBH |
| 14 Hayden Morgan 39 Kunz Jayden 31 Grant Thomson 44 Riley Erickson 11 Roman Erickson 12 Gunner Brog 24 Travis Thomson 78 Cooper Lawson 23 Tayson Titensor 34 Nathan Haderlie 5 Dax Button 43 Kyan Watson | 4 4 1 3 3 4 4 2 1 1 | 5 6 3 2 0 0 2 1 0 | 9 7 6 5 4 4 2 1 | - - 1.0-9 - - - 1.0-6 | - 0.5-0 - 1.5-10 - - - - 1.0-6 | - - - 1 - - | - | - | - - - - 1 1 - - | Blks | QBH |
| 14 Hayden Morgan 39 Kunz Jayden 31 Grant Thomson 44 Riley Erickson 11 Roman Erickson 12 Gunner Brog 24 Travis Thomson 78 Cooper Lawson 23 Tayson Titensor 34 Nathan Haderlie 5 Dax Button 43 Kyan Watson 51 Andrew Taylor | 4 4 1 3 3 4 4 2 1 1 1 0 | 5 6 3 2 0 0 2 1 0 0 | 9 9 7 6 5 4 4 2 1 1 | - - 1.0-9 - - - 1.0-6 | - 0.5-0 - 1.5-10 - - - - 1.0-6 | - - - 1 - - | - | - | - - - - 1 1 - - | Blks | QBH |
| 14 Hayden Morgan 39 Kunz Jayden 31 Grant Thomson 44 Riley Erickson 11 Roman Erickson 12 Gunner Brog 24 Travis Thomson 78 Cooper Lawson 23 Tayson Titensor 34 Nathan Haderlie 5 Dax Button 43 Kyan Watson 51 Andrew Taylor 0 Elijah Matautia | 4 4 1 3 3 4 4 2 1 1 1 0 0 | 5 6 3 2 0 0 2 1 0 0 | 9 9 7 6 5 4 4 2 1 1 1 | - - 1.0-9 - - - 1.0-6 | - 0.5-0 - 1.5-10 - - - - 1.0-6 | - - - 1 - - | - | - | - - - 1 1 - - 1 - | Blks | QBH |
| 14 Hayden Morgan 39 Kunz Jayden 31 Grant Thomson 44 Riley Erickson 11 Roman Erickson 12 Gunner Brog 24 Travis Thomson 78 Cooper Lawson 23 Tayson Titensor 34 Nathan Haderlie 5 Dax Button 43 Kyan Watson 51 Andrew Taylor 0 Elijah Matautia 2 Preston Ross | 4 4 1 3 3 4 4 2 1 1 1 0 0 | 5 5 6 3 2 0 0 2 1 0 0 1 1 1 | 9 9 7 6 5 4 4 2 1 1 1 1 | - - 1.0-9 - - - 1.0-6 | - 0.5-0 - 1.5-10 - - - - 1.0-6 | - - - 1 - - | - | - | - - - 1 1 - - 1 - | Blks | QBH |
| 14 Hayden Morgan 39 Kunz Jayden 31 Grant Thomson 44 Riley Erickson 11 Roman Erickson 12 Gunner Brog 24 Travis Thomson 78 Cooper Lawson 23 Tayson Titensor 34 Nathan Haderlie 5 Dax Button 43 Kyan Watson 51 Andrew Taylor 0 Elijah Matautia | 4 4 1 3 3 4 4 2 1 1 1 0 0 | 5 6 3 2 0 0 2 1 0 0 1 1 | 9 9 7 6 5 4 4 2 1 1 1 | - - 1.0-9 - - - 1.0-6 | - 0.5-0 - 1.5-10 - - - - 1.0-6 | - - - 1 - - | - - - - - - - - - - | - | - - - 1 1 - - 1 - 1 | Blks | QBH |

Participation Report (Final) The Automated ScoreBook Cody Broncs vs Star Valley Braves (Nov 15, 2024 at Laramie, Wyo.)

Cody Broncs: 0-Jarom Beardall, 1-Trey Smith, 2-Chase Hatch, 3-G. Mortenson, 3-Owen Petersen, 5-Grady McCarten, 7-Maddax Ball, 8-Nathaniel Pryor, 9-Cache McFadden, 11-Myles Hensley, 15-Kannon Grant, 17-Landon Schulz, 19-B. Cronebaugh, 24-Aaron Trotter, 31-Lane Stevenson, 33-Owen Monfeldt, 50-Alex Sitz, 52-Jesse Hatch, 55-Zach Nelson, 59-Cinch Dalton, 85-Ben Stewart.

Star Valley Braves: 0-Elijah Matautia, 2-Preston Ross, 3-Bryson Nield, 4-Smith McClure, 5-Dax Button, 6-Ross Hilton, 11-Roman Erickson, 12-Gunner Brog, 14-Hayden Morgan, 15-Wyatt Martini, 22-K. Buehler, 23-Tayson Titensor, 24-Travis Thomson, 31-Grant Thomson, 34-Nathan Haderlie, 39-Kunz Jayden, 43-Kyan Watson, 44-Riley Erickson, 51-Andrew Taylor, 78-Cooper Lawson.

Drive Chart (By Team) (Final) The Automated ScoreBook Cody Broncs vs Star Valley Braves (Nov 15, 2024 at Laramie, Wyo.)

| | | Drive Started | | | | Driv | Consumed | | |
|------|-----|---------------|-------|-----------|------|-------|-------------|----------|--------|
| Team | Qtr | Spot | Time | Obtained | Spot | Time | How Iost | PI - Yds | TOP |
| COHS | 1st | C20 | 12:00 | Kickoff | C25 | 10:30 | Punt | 3 - 5 | 1:30 |
| COHS | | C20 | 09:00 | Punt | S37 | 06:13 | Downs | 11 - 43 | 2:47 |
| COHS | | C20 | 00:10 | Kickoff | S22 | 09:36 | Fumble | 9 - 58 | 2:34 |
| COHS | 2nd | C24 | 00:49 | Kickoff | S35 | 00:00 | End of half | 8 - 41 | 0:49 |
| COHS | 3rd | C24 | 08:40 | Punt | S00 | 06:15 | *TOUCHDOWN | 8 - 76 | 2:25 . |
| COHS | | C20 | 00:36 | Kickoff | C09 | 11:24 | Punt | 3 - (11) | 1:12 |
| COHS | 4th | C20 | 06:56 | Missed FG | S23 | 03:17 | Downs | 13 - 57 | 3:39 |

| | 1st | 2nd | 3rd | 4th | 1st | 2nd | |
|------------------------|-------|-------|-------|-------|-------|-------|-------|
| Cody Broncs | Qtr | Qtr | Qtr | Qtr | Half | Half | Total |
| Time of possession | 04:27 | 03:19 | 03:01 | 04:15 | 07:46 | 07:16 | 15:02 |
| 3rd down conversions | 0-3 | 0-2 | 1-1 | 1-4 | 0-5 | 2-5 | 2-10 |
| Average field position | C20 | C24 | C22 | C20 | C21 | C21 | C21 |
| 4th down conversions | 2-3 | 1-1 | 0-0 | 1-2 | 3-4 | 1-2 | 4-6 |

| | | | Drive S | Started | | Driv | re Ended | Consum | ned |
|------|-----|------|---------|----------|------|-------|-------------|----------|-------|
| Team | Qtr | Spot | Time | Obtained | Spot | Time | How lost | PI - Yds | TOP |
| SVHS | 1st | S47 | 10:30 | Punt | C49 | 09:00 | Punt | 3 - 4 | 1:30 |
| SVHS | | S37 | 06:13 | Downs | C00 | 00:10 | *TOUCHDOWN | 12 - 63 | 6:03. |
| SVHS | 2nd | S22 | 09:36 | Fumble | C00 | 00:55 | *TOUCHDOWN | 16 - 78 | 8:41. |
| SVHS | 3rd | S16 | 11:53 | Kickoff | S32 | 08:40 | Punt | 5 - 16 | 3:13 |
| SVHS | | S20 | 06:15 | Kickoff | C00 | 00:36 | *TOUCHDOWN | 11 - 80 | 5:39. |
| SVHS | 4th | S50 | 11:24 | Punt | C26 | 06:56 | Missed FG | 8 - 24 | 4:28. |
| SVHS | | S23 | 03:17 | Downs | S31 | 00:00 | End of half | 6 - 8 | 3:17 |

| | 1st | 2nd | 3rd | 4th | 1st | 2nd | |
|------------------------|-------|-------|-------|-------|-------|-------|-------|
| Star Valley Braves | Qtr | Qtr | Qtr | Qtr | Half | Half | Total |
| Time of possession | 07:33 | 08:41 | 08:59 | 07:45 | 16:14 | 16:44 | 32:58 |
| 3rd down conversions | 3-4 | 3-5 | 3-4 | 1-3 | 6-9 | 4-7 | 10-16 |
| Average field position | S42 | S22 | S18 | S36 | S35 | S27 | S30 |
| 4th down conversions | 0-0 | 1-1 | 0-0 | 0-0 | 1-1 | 0-0 | 1-1 |

Drive Chart (By Quarter) (Final) The Automated ScoreBook Cody Broncs vs Star Valley Braves (Nov 15, 2024 at Laramie, Wyo.)

| | | | Drive S | tarted | | Driv | e Ended | Consum | ned |
|------|-----|------|---------|-----------|------|-------|-------------|----------|--------|
| Team | Qtr | Spot | Time | Obtained | Spot | Time | How lost | PI - Yds | TOP |
| COHS | 1st | C20 | 12:00 | Kickoff | C25 | 10:30 | Punt | 3 - 5 | 1:30 |
| SVHS | | S47 | 10:30 | Punt | C49 | 09:00 | Punt | 3 - 4 | 1:30 |
| COHS | | C20 | 09:00 | Punt | S37 | 06:13 | Downs | 11 - 43 | 2:47 |
| SVHS | | S37 | 06:13 | Downs | C00 | 00:10 | *TOUCHDOWN | 12 - 63 | 6:03. |
| COHS | | C20 | 00:10 | Kickoff | S22 | 09:36 | Fumble | 9 - 58 | 2:34 |
| SVHS | 2nd | S22 | 09:36 | Fumble | C00 | 00:55 | *TOUCHDOWN | 16 - 78 | 8:41. |
| COHS | | C24 | 00:49 | Kickoff | S35 | 00:00 | End of half | 8 - 41 | 0:49 |
| SVHS | 3rd | S16 | 11:53 | Kickoff | S32 | 08:40 | Punt | 5 - 16 | 3:13 |
| COHS | | C24 | 08:40 | Punt | S00 | 06:15 | *TOUCHDOWN | 8 - 76 | 2:25 . |
| SVHS | | S20 | 06:15 | Kickoff | C00 | 00:36 | *TOUCHDOWN | 11 - 80 | 5:39. |
| COHS | | C20 | 00:36 | Kickoff | C09 | 11:24 | Punt | 3 - (11) | 1:12 |
| SVHS | 4th | S50 | 11:24 | Punt | C26 | 06:56 | Missed FG | 8 - 24 | 4:28. |
| COHS | | C20 | 06:56 | Missed FG | S23 | 03:17 | Downs | 13 - 57 | 3:39 |
| SVHS | | S23 | 03:17 | Downs | S31 | 00:00 | End of half | 6 - 8 | 3:17 |

Play-by-Play Summary (1st quarter) Cody Broncs vs Star Valley Braves (Nov 15, 2024 at Laramie, Wyo.)

| | nd defend the south endzone | |
|-----------------------------|--|------|
| 1-10 Cohs 40 | SVHS ball on SVHS40. | |
| | K. Buehler kickoff 60 yards to the COHSO, touchback. | |
| | G. Mortenson rush for 2 yards to the COHS22 (Cooper Lawson). | |
| | G. Mortenson rush for 1 yard to the COHS23 (Grant Thomson; Tayson Titensor). | |
| | G. Mortenson rush for 2 yards to the COHS25 (Dax Button). | |
| | Maddax Ball punt 30 yards to the SVHS45, Bryson Nield return 2 yards to the SVHS47 | |
| | (Kannon Grant). | |
| CTAD MALLEY DDAM | 3 plays, 5 yards, 1:30 | |
| | ES drive start at 10:30. | |
| 1-10 Svhs 47 2-7 Svhs 50 | Smith McClure pass complete to Preston Ross for 3 yards to the 50 yardline (Chase Hatch). | |
| 3-6 Cohs 49 | Smith McClure rush for 1 yard to the COHS49 (Grady McCarten). Smith McClure pass incomplete to C. Lancaster. | |
| 4-6 Cohs 49 | K. Buehler punt 49 yards to the COHSO, touchback. | |
| 4-0 CONS 49 | 3 plays, 4 yards, 1:30 | |
| CODY BRONCS drive | , , , , , | |
| | Maddax Ball rush for 7 yards to the COHS27 (Grant Thomson; Roman Erickson). | |
| | Maddax Ball rush for 4 yards to the COHS31, 1ST DOWN COHS (Grant Thomson; Roman Erickson). | R1 |
| | Grady McCarten rush for 1 yard to the COHS32 (Kunz Jayden). | IX I |
| | Maddax Ball pass incomplete (Dax Button). | |
| | Maddax Ball pass complete (Dax Button). Maddax Ball pass complete to Chase Hatch for 7 yards to the COHS39 (Kunz Jayden). | |
| | Grady McCarten rush for 9 yards to the COHS48, 1ST DOWN COHS (Grant Thomson). | R2 |
| | Maddax Ball pass complete to Myles Hensley for 8 yards to the SVHS44 (Travis Thomson). | 112 |
| | Maddax Ball pass incomplete to Myles Herisley for a yards to the syris44 (Havis Hiorison). | |
| | Maddax Ball pass incomplete to Chase Hatch (Travis Thomson). | |
| | Maddax Ball pass complete to Trey Smith for 7 yards to the SVHS37, 1ST DOWN COHS (Hayden | P3 |
| | Morgan). | . 0 |
| | 4th and 3. | |
| | Maddax Ball pass incomplete to Grady McCarten (Elijah Matautia). | |
| | 11 plays, 43 yards, 2:47 | |
| STAR VALLEY BRAVI | ES drive start at 06:13. | |
| 1-10 Svhs 37 | Grant Thomson rush for 3 yards to the SVHS40. | |
| 2-7 Svhs 40 | Grant Thomson rush for 1 yard to the SVHS41 (Grady McCarten). | |
| 3-6 Svhs 41 | Smith McClure pass complete to Travis Thomson for 12 yards to the COHS47, 1ST DOWN SVHS | P1 |
| | (Cache McFadden). | |
| 1-10 Cohs 47 | Smith McClure pass complete to Bryson Nield for 8 yards to the COHS39 (Grady McCarten). | |
| 2-2 Cohs 39 | Smith McClure rush for 7 yards to the COHS32 (Jarom Beardall), PENALTY SVHS holding 10 | |
| | yards to the COHS49, NO PLAY. | |
| 2-12 Cohs 49 | Timeout Star Valley Braves, clock 03:56. | |
| 2-12 Cohs 49 | Smith McClure rush for 3 yards to the COHS46 (Jarom Beardall). | - |
| 3-9 Cohs 46 | Smith McClure pass complete to Bryson Nield for 14 yards to the COHS32, 1ST DOWN SVHS. | P2 |
| 1-10 Cohs 32 | Grant Thomson rush for 2 yards to the COHS30 (Alex Sitz). | |
| 2-8 Cohs 30 | PENALTY SVHS offside 5 yards to the COHS35. | |
| 2-13 Cohs 35 | Timeout Star Valley Braves, clock 01:39. | |
| 2-13 Cohs 35 | Smith McClure rush for 9 yards to the COHS26 (Trey Smith; Cache McFadden). | Da |
| 3-4 Cohs 26 | Smith McClure rush for 7 yards to the COHS19, 1ST DOWN SVHS (Cache McFadden). | R3 |
| 1-10 Cohs 19 2-4 Cohs 13 | Smith McClure rush for 6 yards to the COHS13 (Owen Monfeldt). | R4 |
| 1-G Cohs 04 | Grant Thomson rush for 9 yards to the COHS4, 1ST DOWN SVHS (Chase Hatch; G. Mortenson). Grant Thomson rush for 4 yards to the COHS0, TOUCHDOWN, clock 00:10. | K4 |
| 1-G Cons 04 | K. Buehler kick attempt good. | |
| 1-0 00115 03 | Star Valley Braves 7, Cody Broncs 0 | |
| | 12 plays, 63 yards, 6:03 | |
| | K. Buehler kickoff 60 yards to the COHSO, touchback. | |

K. Buehler kickoff 60 yards to the COHSO, touchback.

CODY BRONCS drive start at 00:10.

Maddax Ball pass complete to Trey Smith for 5 yards to the COHS25.

END OF 1st QUARTER: Star Valley Braves 7, Cody Broncs 0 1-10 Cohs 20

| | | Time | | 1st D | owns | ; | Convers | ions | | | |
|--------------------|-------|-------|---|-------|------|---|---------|------|---------|----------|-----------|
| Quarter Summary | Score | Poss | R | Р | Χ | Т | 3rd | 4th | Rushing | Passing | Penalties |
| Cody Broncs | 0 | 04:27 | 2 | 1 | 0 | 3 | 0-3 | 2-3 | 7-26 | 4-8-0-27 | 0-0 |
| Star Valley Braves | 7 | 07:33 | 2 | 2 | 0 | 4 | 3-4 | 0-0 | 10-45 | 4-5-0-37 | 2-15 |

Quickie Statistics (1st quarter) Cody Broncs vs Star Valley Braves (Nov 15, 2024 at Laramie, Wyo.)

| | COHS | SVHS |
|----------------------------|--------|--------|
| Score | 0 | 7 |
| FIRST DOWNS | 3 | 4 |
| RUSHES-YARDS (NET) | 7-26 | 10-45 |
| PASSING YDS (NET) | 27 | 37 |
| Passes Att-Comp-Int | 8-4-0 | 5-4-0 |
| TOTAL OFFENSE PLAYS-YARDS | 15-53 | 15-82 |
| Fumble Returns-Yards | 0-0 | 0-0 |
| Punt Returns-Yards | 0-0 | 1-2 |
| Kickoff Returns-Yards | 0-0 | 0-0 |
| Interception Returns-Yards | 0-0 | 0-0 |
| Punts (Number-Avg) | 1-30.0 | 1-49.0 |
| Fumbles-Lost | 0-0 | 0-0 |
| Penalties-Yards | 0-0 | 2-15 |
| Possession Time | 04:27 | 07:33 |
| Third-Down Conversions | 0 of 3 | 3 of 4 |
| Fourth-Down Conversions | 2 of 3 | 0 of 0 |

| Cody Broncs | | Star Valley Braves | |
|----------------|-------------------------------------|------------------------------------|-----------|
| Rushing | No. Gain Loss Net TD Lg Avg | Rushing No. Gain Loss Net TD Lg Av | /a |
| Maddax Ball | 2 11 0 11 0 7 5.5 | | .2 |
| Grady McCarten | 2 10 0 10 0 9 5.0 | | .8 |
| Owen Petersen | 3 5 0 5 0 2 1.7 | | |
| Passing | C-A-I Yds TD Long Sack | Passing C-A-I Yds TD Long Sad | <u>ck</u> |
| Maddax Ball | 4-8-0 27 0 8 0 | Smith McClure 4-5-0 37 0 14 | 0 |
| Receiving | No. Yards TD Long | Receiving No. Yards TD Long | |
| Trey Smith | 2 	 12 	 0 	 7 | Bryson Nield 2 22 0 14 | |
| Myles Hensley | 1 8 0 8 | Travis Thomson 1 12 0 12 | |
| Chase Hatch | 1 7 0 7 | Preston Ross 1 3 0 3 | |
| Punting | No. Yds Avg Long In20 TB | Punting No. Yds Avg Long In20 | TB |
| Maddax Ball | 1 30 30.0 30 0 0 | K. Buehler 1 49 49.0 49 0 | 1 |
| Punt Returns | No. Yards TD Long | Punt Returns No. Yards TD Long | |
| | | Bryson Nield 1 2 0 2 | |
| Kick Returns | No. Yards TD Long | Kick Returns No. Yards TD Long | |
| Tackles | UA-A Total Sacks TFL | Tackles UA-A Total Sacks TFL | |
| Grady McCarten | 3-0 3 0.0 0.0 | Grant Thomson 1-3 4 0.0 0.0 | |
| Cache McFadden | 2-1 3 0.0 0.0 | Kunz Jayden 2-0 2 0.0 0.0 | |
| Chase Hatch | 1-1 2 0.0 0.0 | Roman Erickson 0-2 2 0.0 0.0 | |
| Kannon Grant | 1-0 1 0.0 0.0 | Hayden Morgan 1-0 1 0.0 0.0 | |
| Otr Time | Scoring Play | V-H | |
| 1st 00:10 | SVHS - Grant Thomson 4 yd run (K. B | uehler kick), 12-63 6:03 0 - 7 | _ |

Play-by-Play Summary (2nd quarter) Cody Broncs vs Star Valley Braves (Nov 15, 2024 at Laramie, Wyo.)

| 2-5 Cohs 25 | Start of 2nd quarter, clock 12:00. | | | | | | | | |
|------------------------------|--|-----|--|--|--|--|--|--|--|
| 2-5 Cohs 25 | Maddax Ball rush for 7 yards to the COHS32, 1ST DOWN COHS (Travis Thomson). | R4 | | | | | | | |
| 1-10 Cohs 32 | Owen Petersen rush for 4 yards to the COHS36 (Cooper Lawson; Riley Erickson). | | | | | | | | |
| 2-6 Cohs 36 | Maddax Ball rush for 5 yards to the COHS41 (Kunz Jayden; Hayden Morgan). | | | | | | | | |
| 3-1 Cohs 41 | PENALTY SVHS encroachment 5 yards to the COHS46, 1ST DOWN COHS. | X5 | | | | | | | |
| 1-10 Cohs 46 | addax Ball pass complete to Chase Hatch for 8 yards to the SVHS46 (Travis Thomson). | | | | | | | | |
| 2-2 Svhs 46 | Maddax Ball pass complete to Trey Smith for 13 yards to the SVHS33, 1ST DOWN COHS (Travis | P6 | | | | | | | |
| 1 10 Subs 22 | Thomson). Modday Ball ruch for loss of 1 yard to the SV/US24 (Bilay Frickson, Kupz, layden). | | | | | | | | |
| 1-10 Svhs 33 2-11 Svhs 34 | Maddax Ball rush for loss of 1 yard to the SVHS34 (Riley Erickson; Kunz Jayden). PENALTY SVHS encroachment 5 yards to the SVHS29. | | | | | | | | |
| 2-11 3vns 34 2-6 Svhs 29 | Maddax Ball pass incomplete to Grady McCarten, dropped pass. | | | | | | | | |
| 3-6 Svhs 29 | Maddax Ball pass complete to Trey Smith for 4 yards to the SVHS25, fumble forced by Roman | | | | | | | | |
| 0 0 0VII3 27 | Erickson, fumble by Trey Smith recovered by SVHS Bryson Nield at SVHS22. | | | | | | | | |
| | 9 plays, 58 yards, 2:34 | | | | | | | | |
| STAR VALLEY BRAY | VES drive start at 09:36. | | | | | | | | |
| 1-10 Svhs 22 | | | | | | | | | |
| 2-7 Svhs 25 | | | | | | | | | |
| 3-7 Svhs 25 | | | | | | | | | |
| 3-2 Svhs 30 | Grant Thomson rush for 3 yards to the SVHS33, 1ST DOWN SVHS (Grady McCarten). | R5 | | | | | | | |
| 1-10 Svhs 33 | | | | | | | | | |
| 1-15 Svhs 28 | | | | | | | | | |
| 2-12 Svhs 31 | , | | | | | | | | |
| 3-9 Svhs 34 | | R6 | | | | | | | |
| 1-10 Svhs 47 | | | | | | | | | |
| 2-10 Svhs 47 | | | | | | | | | |
| 3-11 Svhs 46 | | D.7 | | | | | | | |
| 4-11 Svhs 46 | K. Buehler pass complete to Travis Thomson for 34 yards to the COHS20, 1ST DOWN SVHS (Landon Schulz). | P7 | | | | | | | |
| 1-10 Cohs 20 | | | | | | | | | |
| 2-8 Cohs 18 | | | | | | | | | |
| 3-6 Cohs 16 | | | | | | | | | |
| 4-2 Cohs 12 | · · · · · · · · · · · · · · · · · · · | X8 | | | | | | | |
| 1-G Cohs 07 | | λο | | | | | | | |
| 2-G Cohs 04 | | | | | | | | | |
| 3-G Cohs 01 | | | | | | | | | |
| 3-G Cohs 0° | | | | | | | | | |
| 1-G Cohs 03 | | | | | | | | | |
| | Star Valley Braves 14, Cody Broncs 0 | | | | | | | | |
| 1-G Svhs 40 | PENALTY SVHS offside 5 yards to the SVHS35. | | | | | | | | |
| | 16 plays, 78 yards, 8:47 | | | | | | | | |
| | K. Buehler kickoff 59 yards to the COHS6, B. Cronebaugh return 18 yards to the COHS24 | | | | | | | | |
| 0001/000100 11 | (Preston Ross; Kyan Watson). | | | | | | | | |
| CODY BRONCS driv | | | | | | | | | |
| 1-10 Cohs 24 | Maddax Ball pass complete to Trey Smith for 9 yards to the COHS33 (Gunner Brog). | D.7 | | | | | | | |
| 2-1 Cohs 33 | Maddax Ball pass complete to Nathaniel Pryor for 17 yards to the 50 yardline, 1ST DOWN | P7 | | | | | | | |
| 1-10 Cohs 50 | COHS (Riley Erickson). Maddax Ball pass incomplete to Nathaniel Pryor (Gunner Brog). | | | | | | | | |
| 2-10 Cohs 50 | Maddax Ball pass complete to Nathanier Hydr (Gunner Brog). Maddax Ball pass complete to Jarom Beardall for 9 yards to the SVHS41 (Gunner Brog). | | | | | | | | |
| 3-1 Svhs 41 | Timeout Cody Broncs, clock 00:21. | | | | | | | | |
| 3-1 Svhs 41 | Maddax Ball pass incomplete to Jarom Beardall, dropped pass. | | | | | | | | |
| 4-1 Svhs 41 | Timeout Star Valley Braves, clock 00:13. | | | | | | | | |
| 4-1 Svhs 41 | Grady McCarten rush for 6 yards to the SVHS35, 1ST DOWN COHS (Hayden Morgan). | R8 | | | | | | | |
| 1-10 Svhs 35 | TEAM pass incomplete. | | | | | | | | |
| 2-10 Svhs 35 | Maddax Ball pass incomplete to Chase Hatch (Wyatt Martini). | | | | | | | | |
| | End of half, clock 00:00. | | | | | | | | |
| | 8 plays, 41 yards, 0:49 | 1 | | | | | | | |
| | END OF 2nd QUARTER: Star Valley Braves 14, Cody Broncs 0 | | | | | | | | |

| | | Time | | 1st D | owns | ; | Conversi | ions | | | |
|--------------------|-------|-------|---|-------|------|---|----------|------|---------|-----------|-----------|
| Quarter Summary | Score | Poss | R | Р | Χ | Т | 3rd 4 | 4th | Rushing | Passing | Penalties |
| Cody Broncs | 0 | 03:13 | 2 | 2 | 1 | 5 | 0-2 | 1-1 | 5-21 | 6-11-0-63 | 2-10 |
| Star Valley Braves | 7 | 08:47 | 2 | 1 | 1 | 4 | 3-5 | 1-1 | 11-37 | 3-5-0-36 | 4-20 |

Quickie Statistics (Halftime) Cody Broncs vs Star Valley Braves (Nov 15, 2024 at Laramie, Wyo.)

| | COHS | SVHS |
|----------------------------|---------|--------|
| Score | 0 | 14 |
| FIRST DOWNS | 8 | 8 |
| RUSHES-YARDS (NET) | 12-47 | 21-82 |
| PASSING YDS (NET) | 90 | 73 |
| Passes Att-Comp-Int | 19-10-0 | 10-7-0 |
| TOTAL OFFENSE PLAYS-YARDS | 31-137 | 31-155 |
| Fumble Returns-Yards | 0-0 | 0-0 |
| Punt Returns-Yards | 0-0 | 1-2 |
| Kickoff Returns-Yards | 1-18 | 0-0 |
| Interception Returns-Yards | 0-0 | 0-0 |
| Punts (Number-Avg) | 1-30.0 | 1-49.0 |
| Fumbles-Lost | 1-1 | 0-0 |
| Penalties-Yards | 2-10 | 6-35 |
| Possession Time | 07:40 | 16:20 |
| Third-Down Conversions | 0 of 5 | 6 of 9 |
| Fourth-Down Conversions | 3 of 4 | 1 of 1 |
| | | |

| Cody Broncs | | Star Valley Braves |
|-----------------|--|--|
| · · | | |
| Rushing | No. Gain Loss Net TD Lg Avg | Rushing No. Gain Loss Net TD Lg Avg |
| Maddax Ball | 5 23 1 22 0 7 4.4 | Smith McClure 10 49 0 49 1 13 4.9 |
| Grady McCarten | 3 16 0 16 0 9 5.3 | Grant Thomson 8 29 0 29 1 9 3.6 |
| Owen Petersen | 4 9 0 9 0 4 2.2 | Elijah Matautia 2 5 0 5 0 3 2.5 |
| | | Wyatt Martini 1 0 1 -1 0 0 -1.0 |
| Passing | C-A-I Yds TD Long Sack | Passing C-A-I Yds TD Long Sack |
| Maddax Ball | 10-18-0 90 0 17 0 | Smith McClure 6-9-0 39 0 14 0 |
| TEAM | 0-1-0 0 0 0 | K. Buehler 1-1-0 34 0 34 0 |
| Receiving | No. Yards TD Long | Receiving No. Yards TD Long |
| Trey Smith | 5 41 0 13 | Bryson Nield 4 24 0 14 |
| Chase Hatch | 2 15 0 8 | Travis Thomson 2 46 0 34 |
| Nathaniel Pryor | 1 17 0 17 | Preston Ross 1 3 0 3 |
| Jarom Beardall | 1 9 0 9 | |
| Punting | No. Yds Avg Long In20 TB | Punting No. Yds Avg Long In20 TB |
| Maddax Ball | 1 30 30.0 30 0 0 | Punting No. Yds Avg Long In20 TB K. Buehler 1 49 49.0 49 0 1 |
| Waddax Dali | 1 30 30.0 30 0 0 | R. Bueillei 1 47 47.0 47 0 1 |
| Punt Returns | No. Yards TD Long | Punt Returns No. Yards TD Long |
| | | Bryson Nield 1 2 0 2 |
| Kick Returns | No. Yards TD Long | Kick Returns No. Yards TD Long |
| B. Cronebaugh | 1 18 0 18 | NICK RETUITIS NO. Talus ID Long |
| _ | | |
| Tackles | UA-A Total Sacks TFL | Tackles UA-A Total Sacks TFL |
| Grady McCarten | 5-0 5 0.0 0.0 | Travis Thomson 4-0 4 0.0 0.0 |
| Cache McFadden | 3-2 5 0.0 0.0 | Kunz Jayden 2-2 4 0.0 0.5 |
| Chase Hatch | 2-3 5 0.0 0.0 | Grant Thomson 1-3 4 0.0 0.0 |
| Owen Petersen | 1-4 5 0.0 0.0 | Hayden Morgan 2-1 3 0.0 0.0 |
| Qtr Time | Scoring Play | V-H |
| 1st 00:10 | SVHS - Grant Thomson 4 yd run (K. Bue | |
| | SVHS - GIAIIL INOMISON 4 YO TUN (K. BU | 5111E1 KICK), 12-03 0.03 |

Play-by-Play Summary (3rd quarter) Cody Broncs vs Star Valley Braves (Nov 15, 2024 at Laramie, Wyo.)

Start of 3rd quarter, clock 12:00, COHS ball on COHS40.

Zach Nelson kickoff 57 yards to the SVHS3, Travis Thomson return 13 yards to the SVHS16 (Lane Stevenson).

| STAR VALLEY | BRAVES | drive start | at 11:53. |
|-------------|--------|-------------|-----------|
| | | | |

CODY BRONCS drive start at 08:40.

| ٩R | VALLI | EY BRAVES (| drive start at 11:53. | |
|----|-------|-------------|--|----|
| | 1-10 | Svhs 16 | Smith McClure rush for 8 yards to the SVHS24 (Jesse Hatch). | |
| | 2-2 | Svhs 24 | Grant Thomson rush for 3 yards to the SVHS27, 1ST DOWN SVHS (Cinch Dalton; Owen Petersen). | R9 |
| | 1-10 | Svhs 27 | Smith McClure rush for 1 yard to the SVHS28 (Owen Petersen). | |
| | 2-9 | Svhs 28 | Smith McClure rush for 4 yards to the SVHS32 (Trey Smith). | |
| | 3-5 | Svhs 32 | Grant Thomson rush for no gain to the SVHS32 (Chase Hatch). | |
| | 4-5 | Svhs 32 | K. Buehler punt 38 yards to the COHS30, Chase Hatch return 17 yards to the COHS47 (Nathan | |
| | | | Haderlie), PENALTY COHS IB 23 yards to the COHS24, 1st and 10, COHS ball on COHS24. | |
| | | | | |

5 plays, 16 yards, 3:13

| 000.0 | oo arrootare at oor to | |
|------------|---|-----|
| 1-10 Cohs | Grady McCarten rush for 41 yards to the SVHS35, 1ST DOWN COHS (Hayden Morgan; Kunz Jayden). | R9 |
| 1-10 Svhs | Owen Petersen rush for 8 yards to the SVHS27 (Kunz Jayden). | |
| 2-2 Svhs | 27 Maddax Ball rush for 4 yards to the SVHS23, 1ST DOWN COHS (Riley Erickson). | R10 |
| 1-10 Svhs | 23 Maddax Ball pass incomplete to Chase Hatch. | |
| 2 10 Culso | Crady McCartan ruch for E yards to the CVIIC10 (Cooper Layren) | |

2-10 Svhs 23 Grady McCarten rush for 5 yards to the SVHS18 (Cooper Lawson). 3-5 Svhs 18 Grady McCarten rush for 8 yards to the SVHS10, 1ST DOWN COHS (Gunner Brog). R11

Svhs 10 Maddax Ball pass incomplete to Chase Hatch, PENALTY SVHS pass interference 5 yards to the X12 1-G SVHS5, 1ST DOWN COHS, NO PLAY.

Maddax Ball rush for 3 yards to the SVHS2 (Grant Thomson; Hayden Morgan). Svhs 05 1-G Svhs 02 Grady McCarten rush for 2 yards to the SVHSO, TOUCHDOWN, clock 06:15. 2-G

Zach Nelson kick attempt good 1-G Svhs 03

Star Valley Braves 14, Cody Broncs 7

8 plays, 76 yards, 2:25 Zach Nelson kickoff 60 yards to the SVHSO, touchback.

STAR VALLEY BRAVES drive start at 06:15

| ` | VALL | LIDIAVES | arive start at 66.15. | |
|---|------|----------|---|-----|
| | 1-10 | Svhs 20 | Smith McClure pass incomplete (Zach Nelson). | |
| | 2-10 | Svhs 20 | Smith McClure pass complete to Roman Erickson for 47 yards to the COHS33, 1ST DOWN SVHS (Jarom Beardall). | P10 |
| | 1-10 | Cohs 33 | Smith McClure rush for 6 yards to the COHS27 (Jarom Beardall). | |
| | 2-4 | Cohs 27 | Smith McClure sacked for loss of 6 yards to the COHS33 (Alex Sitz). | |
| | 3-10 | Cohs 33 | Timeout Star Valley Braves, clock 04:18. | |
| | 3-10 | Cohs 33 | Smith McClure pass complete to Wyatt Martini for 11 yards to the COHS22, 1ST DOWN SVHS (Mercy Buck). | P11 |
| | 1-10 | Cohs 22 | Grant Thomson rush for 8 yards to the COHS14 (Owen Monfeldt). | |
| | 2-2 | Cohs 14 | PENALTY SVHS false start 5 yards to the COHS19. | |
| | 2-7 | Cohs 19 | Kyan Watson rush for 1 yard to the COHS18 (Chase Hatch). | |
| | 3-6 | Cohs 18 | PENALTY COHS encroachment 5 yards to the COHS13. | |
| | | | | |

Grant Thomson rush for 6 yards to the COHS7, 1ST DOWN SVHS (Grady McCarten). 3-1 Cohs 13

R12 1-G Cohs 07 Grant Thomson rush for 6 yards to the COHS1 (Cache McFadden; Owen Petersen).

Cohs 01 Smith McClure rush for no gain to the COHS1 (Ben Stewart). 2-G

3-G Cohs 01 Timeout Cody Broncs, clock 00:40.

Smith McClure rush for 1 yard to the COHSO, TOUCHDOWN, clock 00:36. 3-G Cohs 01

K. Buehler kick attempt failed. 1-G Cohs 03

Star Valley Braves 20, Cody Broncs 7

11 plays, 80 yards, 5:39

K. Buehler kickoff 60 yards to the COHSO, touchback.

CODY BRONCS drive start at 00:36.

1-10 Cohs 20 Owen Petersen rush for 5 yards to the COHS25 (Cooper Lawson; Grant Thomson).

Cohs 25 Maddax Ball rush for 3 yards to the COHS28 (Kunz Jayden; Hayden Morgan)

END OF 3rd QUARTER: Star Valley Braves 20, Cody Broncs 7

| | | Time | | 1st D | owns | 5 | Conver | sions | | | |
|--------------------|-------|-------|---|-------|------|---|--------|-------|---------|----------|-----------|
| Quarter Summary | Score | Poss | R | Р | Χ | Т | 3rd | 4th | Rushing | Passing | Penalties |
| Cody Broncs | 7 | 03:01 | 3 | 0 | 1 | 4 | 1-1 | 0-0 | 9-79 | 0-1-0-0 | 2-28 |
| Star Valley Braves | 6 | 08:52 | 2 | 2 | 0 | 4 | 3-4 | 0-0 | 13-38 | 2-3-0-58 | 2-10 |

Quickie Statistics (3rd quarter) Cody Broncs vs Star Valley Braves (Nov 15, 2024 at Laramie, Wyo.)

| | COHS | SVHS |
|----------------------------|--------------|---------|
| Score | 7 | 20 |
| FIRST DOWNS | 12 | 12 |
| RUSHES-YARDS (NET) | 21-126 | 34-120 |
| PASSING YDS (NET) | 90 | 131 |
| Passes Att-Comp-Int | 20-10-0 | 13-9-0 |
| TOTAL OFFENSE PLAYS-YARDS | 41-216 | 47-251 |
| Fumble Returns-Yards | 0-0 | 0-0 |
| Punt Returns-Yards | 1-17 | 1-2 |
| Kickoff Returns-Yards | 1-18 | 1-13 |
| Interception Returns-Yards | 0-0 | 0-0 |
| Punts (Number-Avg) | 1-30.0 | 2-43.5 |
| Fumbles-Lost | 1-1 | 0-0 |
| Penalties-Yards | 4-38 | 8-45 |
| Possession Time | 10:41 | 25:12 |
| Third-Down Conversions | 1 of 6 | 9 of 13 |
| Fourth-Down Conversions | 3 of 4 | 1 of 1 |
| | | |
| C+0 | r Vallay Dra | 11.400 |

| Cody Broncs | | Star Valley Braves |
|------------------------|---|--------------------------------------|
| Rushing | No. Gain Loss Net TD Lg Avg | Rushing No. Gain Loss Net TD Lg Avg |
| Grady McCarten | 7 72 0 72 1 41 10.3 | Smith McClure 17 69 6 63 2 13 3.7 |
| Maddax Ball | 8 33 1 32 0 7 4.0 | Grant Thomson 13 52 0 52 1 9 4.0 |
| Owen Petersen | 6 22 0 22 0 8 3.7 | Elijah Matautia 2 5 0 5 0 3 2.5 |
| | | Kyan Watson 1 1 0 1 0 1 1.0 |
| Passing | C-A-I Yds TD Long Sack | Passing C-A-I Yds TD Long Sack |
| Maddax Ball | 10-19-0 90 0 17 0 | Smith McClure 8-12-0 97 0 47 1 |
| TEAM | 0-1-0 0 0 0 0 | K. Buehler 1-1-0 34 0 34 0 |
| Receiving | No. Yards TD Long | Receiving No. Yards TD Long |
| Trey Smith | 5 41 0 13 | Bryson Nield 4 24 0 14 |
| Chase Hatch | 2 15 0 8 | Travis Thomson 2 46 0 34 |
| Nathaniel Pryor | 1 17 0 17 | Roman Erickson 1 47 0 47 |
| Jarom Beardall | 1 9 0 9 | Wyatt Martini 1 11 0 11 |
| Punting | No. Yds Avg Long In20 TB | Punting No. Yds Avg Long In20 TB |
| Maddax Ball | 1 30 30.0 30 0 0 | K. Buehler 2 87 43.5 49 0 1 |
| | | |
| Punt Returns | No. Yards TD Long | Punt Returns No. Yards TD Long |
| Chase Hatch | 1 17 0 17 | Bryson Nield 1 2 0 2 |
| Kick Returns | No. Yards TD Long | Kick Returns No. Yards TD Long |
| B. Cronebaugh | 1 18 0 18 | Travis Thomson 1 13 0 13 |
| Tackles | UA-A Total Sacks TFL | Tackles UA-A Total Sacks TFL |
| Owen Petersen | 2-6 8 0.0 0.0 | Kunz Jayden 3-4 7 0.0 0.5 |
| Chase Hatch | 4-3 7 0.0 0.0 | Hayden Morgan 2-4 6 0.0 0.0 |
| Grady McCarten | 6-0 6 0.0 0.0 | Grant Thomson 1-5 6 0.0 0.0 |
| Cache McFadden | 3-3 6 0.0 0.0 | Travis Thomson 4-0 4 0.0 0.0 |
| Otro Tiron | Capating Disc | V II |
| <u> </u> | Scoring Play SVHS - Grant Thomson 4 yd run (K. Bu | V-H ehler kick), 12-63 6:03 0 - 7 |
| 1st 00:10 2nd 00:55 | SVHS - Smith McClure 1 yd run (K. Bue | |
| 3rd 06:15 | COHS - Grady McCarten 2 yd run (Zach | Nelson kick), 8-76 2:25 7 - 14 |
| 00:36 | SVHS - Smith McClure 1 yd run (K. Bue | |

Play-by-Play Summary (4th quarter) Cody Broncs vs Star Valley Braves (Nov 15, 2024 at Laramie, Wyo.)

| 3-2 | | | |
|--|------------------|---|------|
| 3-2 Cohs 28 PENALTY COH's false start 5 yards to the COHS28. 3-12 Cohs 18 Maddax Ball sacked for loss of 9 yards to the COHS18. 3-12 Cohs 18 Maddax Ball sacked for loss of 9 yards to the COHS18. 3-12 Cohs 18 Maddax Ball sacked for loss of 9 yards to the COHS26 (Riley Erickson). 3-2 Penalty 1 yards 1-12 Penalty 1 yards 1-13 Penalty 1 yards 1-14 Penalty 1 yards 1-1 | 3-2 Cohs 28 | Start of 4th quarter, clock 12:00. | |
| 3-12 Cohs 23 PENALTY COHS delay of game 5 yards to the COHS18. | | · · · | |
| 3-12 Cohs 18 | | 9 | |
| ### A | | | |
| 3 plays minus 11 yards 1.12 | | | |
| STAR VALLEY BRAVES drive start at 11:24. | | · · · · · · · · · · · · · · · · · · · | |
| 1-10 Svhs 50 | STAR VALLEY BRAV | · · · | |
| 3-1 Cohs 41 Grant Thomson rush for no gain to the COHS41 (Chase Hatch), PENALTY COHS IB 10 yards to the COHS31. 15T DOWN SVHS. NO PLAY 1-10 Cohs 31 PENALTY SVHS false start 5 yards to the COHS34. (Chase Hatch: Cinch Dalton). 1-15 Cohs 36 Grant Thomson rush for 14 yards to the COHS34 (Chase Hatch: Cinch Dalton). 2-13 Cohs 20 Grant Thomson rush for 14 yards to the COHS26 (Jarom Beardall). 3-16 Cohs 26 Smith McClure pass complete to Bryson Nield for no gain to the COHS26 (Chase Hatch: Cache McFadden). 3-16 Cohs 25 Smith McClure pass complete to Ryson Nield for no gain to the COHS26 (Chase Hatch: Cache McFadden). 3-16 Cohs 26 Smith McClure pass incomplete to Ryson Nield for no gain to the COHS26 (Chase Hatch: Cache McFadden). 3-16 Cohs 25 Smith McClure pass incomplete to Roman Erickson (Jarom Beardall). 4-16 Cohs 26 Smith McClure pass incomplete to Roman Erickson (Jarom Beardall). 5-25 Cohs 25 Maddax Ball pass incomplete to Horox 43 MISSED - wide left, spot at COHS20, clock 06:56. 6-25 Cohs 25 Maddax Ball pass incomplete to Jarom Beardall. 6-26 Grady McCarten rush for 5 yards to the COHS25 (Grant Thomson; Hayden Morgan). 8-27 Sohs 29 Maddax Ball pass incomplete to Jarom Beardall. 1-10 Sohs 29 Maddax Ball pass incomplete to Chase Hatch: 1-10 Sohs 29 Maddax Ball pass complete to Chase Hatch: 1-10 Sohs 32 Maddax Ball pass complete to Trey Smith for 29 yards to the SVHS42, 1ST DOWN COHS (Hayden Morgan). 1-10 Sohs 32 Maddax Ball pass complete to Syle Stinson (Bryson Nield). 1-10 Sohs 32 Maddax Ball pass incomplete to Keyler Stinson (Bryson Nield). 1-10 Sohs 32 Maddax Ball pass complete to Syle Stinson (Bryson Nield). 1-10 Sohs 32 Maddax Ball pass sincomplete to Keyler Stinson (Bryson Nield). 1-10 Sohs 32 Maddax Ball pass complete to Syle Stinson (Bryson Nield). 1-10 Sohs 32 Maddax Ball pass sincomplete to Keyler Stinson (Bryson Nield). 1-10 Sohs 32 Maddax Ball pass complete to Fire Syle Roman Erickson). 1-10 Sohs 32 Maddax Ball pass complete to Fire Syle Roman Erickson). 1-10 Sohs 32 Maddax Ball | | | |
| the COHS31, 1ST DOWN SVHS, NO PLAY. 1-10 Cohs 31 1-15 Cohs 36 1-15 Cohs 36 1-15 Cohs 36 1-16 Cohs 36 1-17 Cohs 31 1-17 Cohs 34 1-17 Cohs 36 1-18 Cohs 36 1-19 Cohs 36 1-10 Cohs 30 1-10 Cohs 20 1-10 Co | 2-4 Cohs 44 | Grant Thomson rush for 3 yards to the COHS41 (Jesse Hatch). | |
| 1-10 Cohs 31 PENALTY SVHS false start 5 yards to the COHS36. 1-15 Cohs 36 Grant Thomson rush for 2 yards to the COHS34 (Chase Hatch; Cinch Dalton). 2-13 Cohs 34 Grant Thomson rush for 14 yards to the COHS20, 1ST DOWN SVHS (Trey Smith). R14 1-10 Cohs 20 Smith McClure pass complete to Bryson Nield for no gain to the COHS26 (Chase Hatch; Cache McFadden). 3-16 Cohs 26 Smith McClure pass incomplete to Roman Erickson (Jarom Beardall). 4-16 Cohs 26 Smith McClure pass complete to Bryson Nield for no gain to the COHS26 (Chase Hatch; Cache McFadden). 3-16 Cohs 25 Smith McClure pass incomplete to Roman Erickson (Jarom Beardall). 4-16 Cohs 26 Smith McClure pass incomplete to Roman Erickson (Jarom Beardall). 4-16 Cohs 26 Grady McCarten rush for 5 yards to the COHS25 (Grant Thomson: Hayden Morgan). 4-17 Cohs 20 Grady McCarten rush for 7 yards to the COHS25 (Grant Thomson: Hayden Morgan). 4-18 Cohs 25 Maddax Ball pass incomplete to Jarom Beardall. 5-2-5 Cohs 25 Grady McCarten rush for 7 yards to the COHS25 (Grant Thomson: Hayden Morgan). 4-19 Cohs 26 Maddax Ball pass incomplete to Jarom Beardall. 5-2-10 Cohs 26 Maddax Ball pass incomplete to Ches 24 (Tayson Titensor). 4-19 Cohs 29 Maddax Ball pass incomplete to Maddax Ball pass incomplete to Maddax Ball pass incomplete to Ches Patach. 4-10 Cohs 29 Maddax Ball pass complete to Trey Smith for 29 yards to the SVHS42, TST DOWN COHS (Hayden Morgan). 4-10 Svhs 32 Maddax Ball pass complete to New SvHS32, TST DOWN COHS (Kunz Jayden). 4-10 Svhs 32 Maddax Ball pass incomplete to Kyler Stinson (Bryson Nield). 5-2-10 Svhs 32 Maddax Ball pass incomplete to New SvHS32, TST DOWN COHS (Kunz Jayden). 4-10 Svhs 32 Maddax Ball pass incomplete to SvHS32, TST DOWN COHS (Kunz Jayden). 5-2-10 Svhs 32 Maddax Ball rush for 6 yards to the SVHS29 (Roman Erickson). 6-2-2-2-2-2-2-2-2-2-2-2-2-2-2-2-2-2-2- | 3-1 Cohs 41 | Grant Thomson rush for no gain to the COHS41 (Chase Hatch), PENALTY COHS IB 10 yards to | X13 |
| 1-15 Cohs 36 Grant Thomson rush for 2 yards to the COHS34 (Chase Hatch: Cinch Dalton). 2-18 Cohs 34 Grant Thomson rush for 14 yards to the COHS20, 1ST DOWN SVHS (Trey Smith). 2-16 Cohs 20 Hayden Morgan rush for loss of 6 yards to the COHS26 (Jarom Beardall). 3-16 Cohs 26 Smith McClure pass complete to Bryson Nield for no gain to the COHS26 (Chase Hatch: Cache McFadden). 3-16 Cohs 26 Smith McClure pass incomplete to Roman Erickson (Jarom Beardall). 4-16 Cohs 26 Smith McClure pass incomplete to Roman Erickson (Jarom Beardall). 8 Plays, 24 yards, 4:28 CODY BRONCS drive start at 06:56. 3-10 Cohs 20 Grady McCarten rush for 5 yards to the COHS25 (Grant Thomson: Hayden Morgan). 3-5 Cohs 25 Grady McCarten rush for 5 yards to the COHS25 (Grant Thomson: Hayden Morgan). 3-10 Cohs 20 Maddax Ball pass incomplete to Jarom Beardall. 3-11 Cohs 20 Maddax Ball pass incomplete to Jarom Beardall. 3-12 Cohs 26 Maddax Ball pass incomplete to CoHS25 (Riley Erickson: Elijah Matautia). 3-13 Cohs 29 Maddax Ball pass incomplete to Chase Hatch. 4-13 Cohs 29 Maddax Ball pass incomplete to Trey Smith for 2 yards to the SVHS42, 1ST DOWN COHS (Hayden Morgan). 3-10 Svhs 32 Maddax Ball pass incomplete to Jarom Beardall for 4 yards to the SVHS42, 1ST DOWN COHS (Hayden Morgan). 3-10 Svhs 32 Maddax Ball pass incomplete to SVHS32, 1ST DOWN COHS (Kunz Jayden). 3-10 Svhs 32 Maddax Ball pass incomplete to SVHS32, 1ST DOWN COHS (Kunz Jayden). 3-10 Svhs 32 Maddax Ball rush for 6 yards to the SVHS29 (Roman Erickson). 3-11 Svhs 32 Maddax Ball rush for 5 yards to the SVHS29 (Roman Erickson). 3-11 Svhs 32 Maddax Ball rush for 5 yards to the SVHS29 (Roman Erickson). 3-12 Svhs 24 Maddax Ball rush for 5 yards to the SVHS29 (Roman Erickson). 3-13 Svhs 29 Maddax Ball rush for 5 yards to the SVHS29 (Roman Erickson). 3-14 Svhs 39 Timeout Cody Broncs, clock 03:22. 3-15 Svhs 39 Svhs 24 Maddax Ball rush for 1 yard to the SVHS29. 3-16 Svhs 31 FEAM LIVE SVHS 18 Substart 5 yards to the SVHS24 (Chase Hatch). 3-17 Svhs 32 Timeout Cody Broncs, clock 03:22. 3-18 Svhs 29 Ma | | the COHS31, 1ST DOWN SVHS, NO PLAY. | |
| 2-13 Cohs 34 | 1-10 Cohs 31 | PENALTY SVHS false start 5 yards to the COHS36. | |
| 1-10 Cohs 20 Hayden Morgan rush for loss of 6 yards to the COHS26 (Jarom Beardall). 3-16 Cohs 26 Smith McClure pass complete to Bryson Nield for no gain to the COHS26 (Chase Hatch; Cache McFadden). 3-16 Cohs 26 Smith McClure pass incomplete to Roman Erickson (Jarom Beardall). 5-16 Cohs 26 K. Buehler field goal attempt from 43 MISSED - wide left, spot at COHS20, clock 06:56. 8 Plays, 24 yards, 4:28 CODY BRONCS drive start at 06:56. 1-10 Cohs 20 Grady McCarten rush for 5 yards to the COHS25 (Grant Thomson; Hayden Morgan). 8 Plays, 24 yards, 4:28 CODY BRONCS drive start at 06:56. 1-10 Cohs 20 Grady McCarten rush for 5 yards to the COHS25 (Grant Thomson; Hayden Morgan). 8 Maddax Ball pass incomplete to Jarom Beardall. 9 Maddax Ball pass incomplete to Darom Beardall. 9 Maddax Ball pass incomplete to The COHS26 (Tayson Titensor). 1-10 Cohs 32 Maddax Ball pass incomplete to ChS29 (Ribey Erickson; Elijah Matautia). 1-10 Cohs 20 Maddax Ball pass incomplete to They Smith for 29 yards to the SVHS42, 1ST DOWN COHS (Hayden Morgan). 1-10 Svhs 42 Maddax Ball pass complete to Darom Beardall for 4 yards to the SVHS43 (Gunner Brog). 1-10 Svhs 32 Maddax Ball pass incomplete to Kyler Stinson (Bryson Nield). 1-10 Svhs 32 Maddax Ball pass incomplete to Kyler Stinson (Bryson Nield). 1-10 Svhs 32 Maddax Ball pass incomplete to Kyler Stinson (Bryson Nield). 1-10 Svhs 32 Maddax Ball pass incomplete to Kyler Stinson (Bryson Nield). 1-10 Svhs 32 Maddax Ball rush for 6 yards to the SVHS24 (Andrew Taylor; Kunz Jayden). 1-10 Svhs 32 Maddax Ball rush for 5 yards to the SVHS24 (Andrew Taylor; Kunz Jayden). 1-10 Svhs 32 Fandy McCarten rush for 5 yards to the SVHS24 (Chase Hatch). 1-10 Svhs 33 Fandy rush for 5 yards to the SVHS3 (Bayden Morgan). 1-10 Svhs 33 Fandy rush for 5 yards to the SVHS3 (Bayden Morgan). 1-10 Svhs 33 Fandy rush for 5 yards to the SVHS3 (Bayden Morgan). 1-10 Svhs 33 Fandy rush for 5 yards to the SVHS3 (Bayden Morgan). 1-10 Svhs 33 Fandy rush for 1 yard to the SVHS3 (Bayden Morgan). 1-10 Svhs 33 F | 1-15 Cohs 36 | Grant Thomson rush for 2 yards to the COHS34 (Chase Hatch; Cinch Dalton). | |
| 2-16 Cohs 26 Smith McClure pass complete to Bryson Nield for no gain to the COHS26 (Chase Hatch; Cache McFadden). 3-16 Cohs 26 Smith McClure pass incomplete to Roman Erickson (Jarom Beardall). 4-16 Cohs 26 K. Buehler field goal attempt from 43 MISSED - wide left, spot at COHS20, clock 06:56. 8 plays, 24 yards, 4:28 CODY BRONCS drive start at 06:56. 1-10 Cohs 20 Grady McCarten rush for 5 yards to the COHS25 (Grant Thomson; Hayden Morgan). Maddax Ball pass incomplete to Jarom Beardall. 1-10 Cohs 32 Maddax Ball pass incomplete to Jarom Beardall. 1-10 Cohs 32 Maddax Ball sacked for loss of 6 yards to the COHS32, 1ST DOWN COHS (Roman Erickson). 2-16 Cohs 26 Maddax Ball sacked for loss of 6 yards to the COHS32 (Tayson Titensor). 2-16 Cohs 29 Maddax Ball pass incomplete to Chase Hatch. 4-13 Cohs 29 Maddax Ball pass incomplete to Trey Smith for 29 yards to the SVHS42, 1ST DOWN COHS (Hayden Morgan). 1-10 Svhs 42 Maddax Ball pass complete to Trey Smith for 29 yards to the SVHS48 (Gunner Brog). 4-10 Svhs 38 Maddax Ball pass incomplete to Varom Beardall for 4 yards to the SVHS38 (Gunner Brog). 4-10 Svhs 32 Maddax Ball pass incomplete to Viery Stitison (Bryson Nield). 2-10 Svhs 32 Grady McCarten rush for 3 yards to the SVHS29 (Roman Erickson). 3-7 Svhs 29 Timeout Cody Bronos, clock 04:06. 4-12 Svhs 24 Grady McCarten rush for 3 yards to the SVHS24 (Andrew Taylor; Kunz Jayden). 4-2 Svhs 24 Grady McCarten rush for 1 yard to the SVHS23 (Hayden Morgan). 3-7 Svhs 29 Timeout Cody Bronos, clock 03:22. 4-2 Svhs 24 Grady McCarten rush for 1 yard to the SVHS24 (Chase Hatch). 3-9 Svhs 24 FEALTY SVHS false start 5 yards to the SVHS18. 3-1 Svhs 32 FEAM rush for 1 yard to the SVHS29. 3-9 Svhs 24 FEALTY COHS encroachment 5 yards to the SVHS29. 3-1 Svhs 29 Timeout Star Valley Braves, clock 01:49. 3-9 Svhs 24 FEAM rush for 1 yards to the SVHS33. 4-1 Svhs 29 Swhs 24 FEAM rush for 1 yards to the SVHS32. 3-1 Svhs 32 FEAM rush for 1 yard to the SVHS32. 3-1 Svhs 32 FEAM rush for 1 yard to the SVHS32. 3-1 Svhs 32 FEAM | 2-13 Cohs 34 | Grant Thomson rush for 14 yards to the COHS20, 1ST DOWN SVHS (Trey Smith). | R14 |
| McFadden]. McFadden]. Simith McClure pass incomplete to Roman Erickson (Jarom Beardall). K. Buehler field goal attempt from 43 MISSED - wide left, spot at COHS20, clock 06:56. 8 plays, 24 yards, 4:28 | 1-10 Cohs 20 | Hayden Morgan rush for loss of 6 yards to the COHS26 (Jarom Beardall). | |
| 3-16 Cohs 26 Smith McClure pass incomplete to Roman Erickson (Jarom Beardall), 4-16 Cohs 26 K. Buehler field goal attempt from 43 MISSED - wide left, spot at COHS20, clock 06:56. 8 plays, 24 yards, 4:28 CODY BRONCS drive start at 06:56. 1-10 Cohs 20 Grady McCarten rush for 5 yards to the COHS25 (Grant Thomson; Hayden Morgan). 2-5 Cohs 25 Grady McCarten rush for 7 yards to the COHS32, 1ST DOWN COHS (Roman Erickson). R13 1-10 Cohs 25 Grady McCarten rush for 6 yards to the COHS32, 1ST DOWN COHS (Roman Erickson). R13 1-10 Cohs 25 Grady McCarten rush for 7 yards to the COHS32, 1ST DOWN COHS (Roman Erickson). R14 1-10 Cohs 26 Maddax Ball pass incomplete to Chase Hatch. 4-13 Cohs 29 Maddax Ball pass incomplete to Chase Hatch. 4-13 Cohs 29 Maddax Ball pass incomplete to Trey Smith for 29 yards to the SVHS42, 1ST DOWN COHS (Hayden Morgan). 1-10 Svhs 42 Maddax Ball pass complete to Jarom Beardall for 4 yards to the SVHS42, 1ST DOWN COHS (Hayden Morgan). 1-10 Svhs 32 Maddax Ball pass incomplete to Svhs32, 1ST DOWN COHS (Kunz Jayden). R15 1-10 Svhs 32 Grady McCarten rush for 6 yards to the SVHS29 (Roman Erickson). 3-7 Svhs 29 Timeout Cody Broncs, clock 04:06. 3-7 Svhs 29 Timeout Cody Broncs, clock 03:22. 1-10 Svhs 24 Grady McCarten rush for 3 yards to the SVHS24 (Andrew Taylor; Kunz Jayden). 1-15 Svhs 24 Timeout Cody Broncs, clock 03:22. 13 plays, 57 yards, 3:39 STAR VALLEY BRAVES drive start at 03:17. 1-10 Svhs 23 FENALTY SVHS false start 5 yards to the SVHS18. 1-15 Svhs 24 Timeout Star Valley Braves, clock 01:49. 3-9 Svhs 24 FENALTY COHS encroachment 5 yards to the SVHS29. 3-4 Svhs 29 Timeout Star Valley Braves, clock 01:49. 3-5 Svhs 29 Timeout Star Valley Braves, clock 01:49. 3-7 Svhs 29 Timeout Star Valley Braves, clock 01:49. 3-8 Svhs 29 Timeout Star Valley Braves, clock 01:49. 3-9 Svhs 24 FEAM Tush for no gain to the SVHS32. 1-10 Svhs 33 TEAM rush for no gain to the SVHS32. 1-10 Svhs 33 TEAM rush for no gain to the SVHS31. 1-10 Svhs 32 FEAM rush for no gain to the SVHS31. 1-10 Svhs 3 | 2-16 Cohs 26 | Smith McClure pass complete to Bryson Nield for no gain to the COHS26 (Chase Hatch; Cache | |
| 4-16 Cohs 26 K. Buehler field goal attempt from 43 MISSED - wide left, spot at COHS20, clock 06:56. 8 plays, 24 yards 4:28 CODY BRONCS drive start at 06:56. 1-10 Cohs 20 Grady McCarten rush for 5 yards to the COHS25 (Grant Thomson; Hayden Morgan). 2-5 Cohs 25 Grady McCarten rush for 7 yards to the COHS32, 1ST DOWN COHS (Roman Erickson). R13 1-10 Cohs 32 Maddax Ball pass incomplete to Jarom Beardall. 3-13 Cohs 29 Maddax Ball rush for 3 yards to the COHS26 (Tayson Titensor). Maddax Ball rush for 3 yards to the COHS29 (Riley Erickson; Ellijah Matautla). 3-13 Cohs 29 Maddax Ball pass incomplete to Chase Hatch. Morgan). 1-10 Svhs 42 Maddax Ball pass complete to Trey Smith for 29 yards to the SVHS42, 1ST DOWN COHS (Hayden P14 Morgan). 1-10 Svhs 32 Maddax Ball pass complete to Jarom Beardall for 4 yards to the SVHS38 (Gunner Brog). Maddax Ball pass complete to Jarom Beardall for 4 yards to the SVHS38 (Gunner Brog). Maddax Ball pass complete to Jarom Beardall for 4 yards to the SVHS38 (Gunner Brog). Maddax Ball rush for 6 yards to the SVHS32, 1ST DOWN COHS (Kunz Jayden). R15 1-10 Svhs 32 Grady McCarten rush for 3 yards to the SVHS29 (Roman Erickson). Timeout Cody Broncs, clock 04:06. 3-7 Svhs 29 Timeout Cody Broncs, clock 04:06. 3-7 Svhs 24 Grady McCarten rush for 1 yard to the SVHS23 (Hayden Morgan). 1-10 Svhs 32 PENALTY SVHS false start 5 yards to the SVHS18. 1-10 Svhs 29 Timeout Cody Broncs, clock 01:49. STAR VALLEY BRAVES drive start at 03:17. 1-10 Svhs 31 Grant Thomson rush for 5 yards to the SVHS24 (Chase Hatch). 3-9 Svhs 24 Timeout Cody Broncs, clock 01:49. 3-9 Svhs 24 PENALTY COHS encroachment 5 yards to the SVHS29. 3-1 Svhs 29 Timeout Star Valley Braves, clock 01:49. 3-2 Svhs 29 Timeout Star Valley Braves, clock 01:49. Svhs 32 TEAM rush for no again to the SVHS32. 1-15 Svhs 32 TEAM rush for no again to the SVHS32. TEAM rush for no again to the SVHS32. TEAM rush for no again to the SVHS31. End of game, clock 00:00. | | | |
| CODY BRONCS drive start at 06:56. 1-10 Cohs 20 | | | |
| CODY BRONCS drive start at 06:56. | 4-16 Cohs 26 | | |
| 1-10 Cohs 20 Grady McCarten rush for 5 yards to the COHS25 (Grant Thomson; Hayden Morgan). 2-5 Cohs 25 Maddax Ball pass incomplete to Jarom Beardall. 3-5 Cohs 25 Maddax Ball sacked for loss of 6 yards to the COHS26 (Tayson Titensor). 2-16 Cohs 26 Maddax Ball rush for 3 yards to the COHS29 (Riley Erickson; Elijah Matautia). 3-13 Cohs 29 Maddax Ball pass incomplete to Chase Hatch. 4-13 Cohs 29 Maddax Ball pass complete to Trey Smith for 29 yards to the SVHS42, 1ST DOWN COHS (Hayden Morgan). 1-10 Svhs 42 Maddax Ball pass complete to Jarom Beardall for 4 yards to the SVHS48 (Gunner Brog). 2-6 Svhs 38 Maddax Ball pass incomplete to Verlag Sylvand Sylv | | · · · | |
| 2-5 Cohs 25 Maddax Ball pass incomplete to Jarom Beardall. 3-5 Cohs 25 Grady McCarten rush for 7 yards to the COHS32, 1ST DOWN COHS (Roman Erickson). 1-10 Cohs 32 Maddax Ball sacked for loss of 6 yards to the COHS26 (Tayson Titensor). 2-16 Cohs 26 Maddax Ball rush for 3 yards to the COHS29 (Riley Erickson; Elijah Matautia). 3-13 Cohs 29 Maddax Ball pass incomplete to Chase Hatch. 4-13 Cohs 29 Maddax Ball pass complete to Trey Smith for 29 yards to the SVHS42, 1ST DOWN COHS (Hayden Morgan). 1-10 Svhs 42 Maddax Ball pass complete to Jarom Beardall for 4 yards to the SVHS38 (Gunner Brog). 2-6 Svhs 38 Maddax Ball rush for 6 yards to the SVHS32, 1ST DOWN COHS (Kunz Jayden). 1-10 Svhs 32 Maddax Ball rush for 6 yards to the SVHS32, 1ST DOWN COHS (Kunz Jayden). 1-10 Svhs 32 Grady McCarten rush for 3 yards to the SVHS29 (Roman Erickson). 3-7 Svhs 29 Maddax Ball pass incomplete to Kyler Stinson (Bryson Nield). 2-10 Svhs 32 Grady McCarten rush for 3 yards to the SVHS29 (Roman Erickson). 3-7 Svhs 29 Maddax Ball rush for 5 yards to the SVHS29 (Roman Erickson). 3-7 Svhs 29 Maddax Ball rush for 5 yards to the SVHS24 (Andrew Taylor; Kunz Jayden). 4-2 Svhs 24 Timeout Cody Broncs, clock 04:06. 3-7 Svhs 29 Maddax Ball rush for 1 yard to the SVHS23 (Hayden Morgan). 3-8 SVhs 24 Timeout Cody Broncs, clock 03:22. 3-10 Svhs 33 PENALTY SVHS false start 5 yards to the SVHS18. 3-9 Svhs 24 Sitz Start 4 O3:17. 3-9 Svhs 24 Sitz Start 5 yards to the SVHS24 (Chase Hatch). 3-9 Svhs 24 Timeout Star Valley Braves, clock 01:49. 3-9 Svhs 24 PENALTY COHS encroachment 5 yards to the SVHS29. 3-4 Svhs 29 Smith McClure rush for 6 yards to the SVHS33, 1ST DOWN SVHS (Cache McFadden). 8-15 RAM rush for loss of 1 yard to the SVHS32. 3-11 Svhs 32 TEAM rush for loss of 1 yard to the SVHS32. 3-11 Svhs 32 TEAM rush for loss of 1 yard to the SVHS31. End of game, clock 00:00. | | | |
| 3-5 Cohs 25 Grady McCarten rush for 7 yards to the COHS32, 1ST DOWN COHS (Roman Erickson). 1-10 Cohs 32 Maddax Ball sacked for loss of 6 yards to the COHS26 (Rayson Titensor). 2-16 Cohs 26 Maddax Ball rush for 3 yards to the COHS29 (Riley Erickson; Elijah Matautia). 3-13 Cohs 29 Maddax Ball pass incomplete to Chase Hatch. 4-13 Cohs 29 Maddax Ball pass complete to Trey Smith for 29 yards to the SVHS42, 1ST DOWN COHS (Hayden Morgan). 1-10 Svhs 42 Maddax Ball pass complete to Jarom Beardall for 4 yards to the SVHS38 (Gunner Brog). 4-10 Svhs 32 Maddax Ball pass incomplete to Syrhs 38 Maddax Ball pass incomplete to Kyler Stinson (Bryson Nied). 3-10 Svhs 32 Grady McCarten rush for 6 yards to the SVHS23, 1ST DOWN COHS (Kunz Jayden). 3-10 Svhs 32 Grady McCarten rush for 3 yards to the SVHS29 (Roman Erickson). 3-10 Svhs 29 Timeout Cody Broncs, clock 04:06. 3-10 Svhs 29 Maddax Ball rush for 5 yards to the SVHS24 (Andrew Taylor; Kunz Jayden). 3-10 Svhs 29 Grady McCarten rush for 1 yard to the SVHS23 (Hayden Morgan). 3-10 Svhs 24 Grady McCarten rush for 1 yard to the SVHS23 (Hayden Morgan). 3-10 Svhs 23 PENALTY SVHS false start 5 yards to the SVHS18. 3-10 Svhs 24 Timeout Start at 03:17. 3-10 Svhs 24 Timeout Start valley Braves, clock 01:49. 3-9 Svhs 24 Timeout Star Valley Braves, clock 01:49. 3-9 Svhs 24 Timeout Star Valley Braves, clock 01:49. 3-9 Svhs 29 Smith McClure rush for 4 yards to the SVHS29. 3-10 Svhs 29 Smith McClure rush for 4 yards to the SVHS32. 3-11 Svhs 32 TEAM rush for loss of 1 yard to the SVHS32. 3-11 Svhs 32 TEAM rush for loss of 1 yard to the SVHS31. 5-1-10 Svhs 33 TEAM rush for loss of 1 yard to the SVHS31. 5-1-10 Svhs 34 TEAM rush for loss of 1 yard to the SVHS31. 5-1-10 Svhs 35 TEAM rush for loss of 1 yard to the SVHS31. 5-1-10 Svhs 31 TEAM rush for loss of 1 yard to the SVHS31. 5-1-10 Svhs 32 TEAM rush for loss of 1 yard to the SVHS31. 5-1-10 Svhs 31 TEAM rush for loss of 1 yard to the SVHS31. 5-1-10 Svhs 32 TEAM rush for loss of 1 yard to the SVHS31. 5-1-10 Svhs 32 TEAM rush for loss of 1 yard to | | , | |
| 1-10 Cohs 32 Maddax Ball sacked for loss of 6 yards to the COHS26 (Tayson Titensor). 2-16 Cohs 26 Maddax Ball rush for 3 yards to the COHS26 (Riley Erickson; Elijah Matautia). 3-13 Cohs 29 Maddax Ball pass incomplete to Chase Hatch. 4-13 Cohs 29 Maddax Ball pass complete to Trey Smith for 29 yards to the SVHS42, 1ST DOWN COHS (Hayden Morgan). 1-10 Svhs 42 Maddax Ball pass complete to Jarom Beardall for 4 yards to the SVHS38 (Gunner Brog). 2-6 Svhs 38 Maddax Ball pass incomplete to Kyler Stinson (Bryson Nield). 2-10 Svhs 32 Grady McCarten rush for 3 yards to the SVHS29 (Roman Erickson). 3-7 Svhs 29 Timeout Cody Broncs, clock 04:06. 3-7 Svhs 29 Maddax Ball rush for 5 yards to the SVHS24 (Andrew Taylor; Kunz Jayden). 1-10 Svhs 32 Grady McCarten rush for 1 yard to the SVHS23 (Hayden Morgan). 1-2 Svhs 24 Grady McCarten rush for 1 yard to the SVHS23 (Hayden Morgan). 1-3 plays, 57 yards, 3:39 STAR VALLEY BRAVES drive start at 03:17. 1-10 Svhs 23 PENALTY SVHS false start 5 yards to the SVHS18. 1-15 Svhs 18 Grant Thomson rush for 1 yard to the SVHS19 (Ben Stewart; Alex Sitz). 3-9 Svhs 24 Timeout Star Valley Braves, clock 01:49. 3-9 Svhs 24 Timeout Star Valley Braves, clock 01:49. 3-9 Svhs 29 Timeout Star Valley Braves, clock 01:49. 3-9 Svhs 29 Smith McClure rush for 5 yards to the SVHS29. 1-10 Svhs 30 TEAM rush for loss of 1 yard to the SVHS31. 1-10 Svhs 31 TEAM rush for loss of 1 yard to the SVHS32. 3-11 Svhs 32 TEAM rush for loss of 1 yard to the SVHS31. End of game, clock 00:00. | | | D4.0 |
| 2-16 Cohs 26 3-13 Cohs 29 3-14 Cohs 29 4-15 Cohs 29 4-16 Cohs 29 4-17 Cohs 29 4-18 Cohs 29 4-19 Cohs 29 4-19 Cohs 29 4-19 Cohs 29 4-10 Cohs 20 4-10 | | | RT3 |
| 3-13 Cohs 29 Maddax Ball pass incomplete to Chase Hatch. 4-13 Cohs 29 Maddax Ball pass complete to Trey Smith for 29 yards to the SVHS42, 1ST DOWN COHS (Hayden Morgan). 1-10 Svhs 42 Maddax Ball pass complete to Jarom Beardall for 4 yards to the SVHS38 (Gunner Brog). 2-6 Svhs 38 Maddax Ball pass incomplete to Kyler Stinson (Bryson Nield). 2-10 Svhs 32 Maddax Ball pass incomplete to Kyler Stinson (Bryson Nield). 2-10 Svhs 32 Grady McCarten rush for 3 yards to the SVHS29 (Roman Erickson). 3-7 Svhs 29 Timeout Cody Broncs, clock 04:06. 3-7 Svhs 29 Maddax Ball rush for 5 yards to the SVHS29 (Roman Erickson). 4-2 Svhs 24 Timeout Cody Broncs, clock 03:22. 4-2 Svhs 24 Grady McCarten rush for 1 yard to the SVHS23 (Hayden Morgan). 13 plays, 57 yards, 3:39 STAR VALLEY BRAVES drive start at 03:17. 1-10 Svhs 23 PENALTY SVHS false start 5 yards to the SVHS18. 1-15 Svhs 18 Grant Thomson rush for 1 yard to the SVHS19 (Ben Stewart; Alex Sitz). 3-9 Svhs 24 Timeout Star Valley Braves, clock 01:49. 3-9 Svhs 24 Timeout Star Valley Braves, clock 01:49. 3-9 Svhs 29 Smith McClure rush for 4 yards to the SVHS29. 3-1 Svhs 33 TEAM rush for loss of 1 yard to the SVHS32. 3-11 Svhs 32 TEAM rush for loss of 1 yard to the SVHS31. End of game, clock 00:00. | | | |
| 4-13 Cohs 29 Maddax Ball pass complete to Trey Smith for 29 yards to the SVHS42, 1ST DOWN COHS (Hayden Morgan). 1-10 Svhs 42 Maddax Ball pass complete to Jarom Beardall for 4 yards to the SVHS38 (Gunner Brog). 2-6 Svhs 38 Maddax Ball rush for 6 yards to the SVHS32, 1ST DOWN COHS (Kunz Jayden). R15 1-10 Svhs 32 Maddax Ball pass incomplete to Kyler Stinson (Bryson Nield). 2-10 Svhs 32 Grady McCarten rush for 3 yards to the SVHS29 (Roman Erickson). 3-7 Svhs 29 Timeout Cody Broncs, clock 04:06. 3-7 Svhs 24 Grady McCarten rush for 5 yards to the SVHS24 (Andrew Taylor; Kunz Jayden). 1-2 Svhs 24 Grady McCarten rush for 1 yard to the SVHS23 (Hayden Morgan). 13 plays, 57 yards, 3:39 STAR VALLEY BRAVES drive start at 03:17. 1-10 Svhs 23 PENALTY SVHS false start 5 yards to the SVHS18. 1-15 Svhs 18 Grant Thomson rush for 1 yard to the SVHS19 (Ben Stewart; Alex Sitz). 2-14 Svhs 19 Swhs 24 Timeout Star Valley Braves, clock 01:49. 3-9 Svhs 24 PENALTY COHS encroachment 5 yards to the SVHS29. 3-4 Svhs 29 Timeout Star Valley Braves, clock 01:49. 3-4 Svhs 29 Smith McClure rush for 6 yards to the SVHS32. 1-10 Svhs 33 TEAM rush for loss of 1 yard to the SVHS32. 3-11 Svhs 32 TEAM rush for loss of 1 yard to the SVHS32. 1-11 Svhs 32 TEAM rush for loss of 1 yard to the SVHS31. End of game, clock 00:00. | | | |
| Morgan). 1-10 SVhs 42 Maddax Ball pass complete to Jarom Beardall for 4 yards to the SVHS38 (Gunner Brog). 2-6 SVhs 38 Maddax Ball rush for 6 yards to the SVHS32, 1ST DOWN COHS (Kunz Jayden). 1-10 SVhs 32 Maddax Ball pass incomplete to Kyler Stinson (Bryson Nield). 2-10 SVhs 32 Grady McCarten rush for 3 yards to the SVHS29 (Roman Erickson). 3-7 SVhs 29 Timeout Cody Broncs, clock 04:06. 3-7 SVhs 29 Maddax Ball rush for 5 yards to the SVHS24 (Andrew Taylor; Kunz Jayden). 4-2 SVhs 24 Timeout Cody Broncs, clock 03:22. 4-2 SVhs 24 Grady McCarten rush for 1 yard to the SVHS23 (Hayden Morgan). 13 plays, 57 yards, 3:39 STAR VALLEY BRAVES drive start at 03:17. 1-10 SVhs 23 PENALTY SVHS false start 5 yards to the SVHS18. 1-15 SVhs 18 Grant Thomson rush for 1 yard to the SVHS19 (Ben Stewart; Alex Sitz). 2-14 SVhs 19 Smith McClure rush for 5 yards to the SVHS24 (Chase Hatch). 3-9 SVhs 24 Timeout Star Valley Braves, clock 01:49. 3-9 SVhs 29 Timeout Star Valley Braves, clock 01:49. 3-4 SVhs 29 Smith McClure rush for 4 yards to the SVHS32. 1-10 SVhs 33 TEAM rush for loss of 1 yard to the SVHS32. 3-11 SVhs 32 TEAM rush for loss of 1 yard to the SVHS31. End of game, clock 00:00. | | · ' | D1 / |
| 1-10 Svhs 42 Maddax Ball pass complete to Jarom Beardall for 4 yards to the SVHS38 (Gunner Brog). 2-6 Svhs 38 Maddax Ball rush for 6 yards to the SVHS32, 1ST DOWN COHS (Kunz Jayden). R15 1-10 Svhs 32 Maddax Ball pass incomplete to Kyler Stinson (Bryson Nield). 2-10 Svhs 32 Grady McCarten rush for 3 yards to the SVHS29 (Roman Erickson). 3-7 Svhs 29 Timeout Cody Broncs, clock 04:06. 3-7 Svhs 29 Maddax Ball rush for 5 yards to the SVHS24 (Andrew Taylor; Kunz Jayden). 4-2 Svhs 24 Timeout Cody Broncs, clock 03:22. 4-2 Svhs 24 Grady McCarten rush for 1 yard to the SVHS23 (Hayden Morgan). 13 plays, 57 yards, 3:39 STAR VALLEY BRAVES drive start at 03:17. 1-10 Svhs 23 PENALTY SVHS false start 5 yards to the SVHS18. 1-15 Svhs 18 Grant Thomson rush for 1 yard to the SVHS19 (Ben Stewart; Alex Sitz). 2-14 Svhs 19 Smith McClure rush for 5 yards to the SVHS24 (Chase Hatch). 3-9 Svhs 24 Timeout Star Valley Braves, clock 01:49. 3-9 Svhs 29 Smith McClure rush for 4 yards to the SVHS29. 3-4 Svhs 29 Smith McClure rush for 4 yards to the SVHS33, 1ST DOWN SVHS (Cache McFadden). R15 1-10 Svhs 33 TEAM rush for loss of 1 yard to the SVHS31. End of game, clock 00:00. | 4-13 CONS 29 | | P14 |
| 2-6 Svhs 38 Maddax Ball rush for 6 yards to the SVHS32, 1ST DOWN COHS (Kunz Jayden). 1-10 Svhs 32 Maddax Ball pass incomplete to Kyler Stinson (Bryson Nield). 2-10 Svhs 32 Grady McCarten rush for 3 yards to the SVHS29 (Roman Erickson). 3-7 Svhs 29 Timeout Cody Broncs, clock 04:06. 3-7 Svhs 29 Maddax Ball rush for 5 yards to the SVHS24 (Andrew Taylor; Kunz Jayden). 4-2 Svhs 24 Timeout Cody Broncs, clock 03:22. 4-2 Svhs 24 Grady McCarten rush for 1 yard to the SVHS23 (Hayden Morgan). 13 plays, 57 yards, 3:39 STAR VALLEY BRAVES drive start at 03:17. 1-10 Svhs 23 PENALTY SVHS false start 5 yards to the SVHS18. 1-15 Svhs 18 Grant Thomson rush for 1 yard to the SVHS19 (Ben Stewart; Alex Sitz). 2-14 Svhs 19 Smith McClure rush for 5 yards to the SVHS24 (Chase Hatch). 3-9 Svhs 24 Timeout Star Valley Braves, clock 01:49. 3-9 Svhs 29 Timeout Star Valley Braves, clock 01:49. 3-4 Svhs 29 Smith McClure rush for 4 yards to the SVHS32. 2-11 Svhs 32 TEAM rush for loss of 1 yard to the SVHS32. 3-11 Svhs 32 TEAM rush for loss of 1 yard to the SVHS31. End of game, clock 00:00. | 1-10 Sybs 42 | 0 , | |
| 1-10 Svhs 32 Maddax Ball pass incomplete to Kyler Stinson (Bryson Nield). 2-10 Svhs 32 Grady McCarten rush for 3 yards to the SVHS29 (Roman Erickson). 3-7 Svhs 29 Timeout Cody Broncs, clock 04:06. 3-7 Svhs 29 Maddax Ball rush for 5 yards to the SVHS24 (Andrew Taylor; Kunz Jayden). 4-2 Svhs 24 Timeout Cody Broncs, clock 03:22. 4-2 Svhs 24 Grady McCarten rush for 1 yard to the SVHS23 (Hayden Morgan). 13 plays, 57 yards, 3:39 STAR VALLEY BRAVES drive start at 03:17. 1-10 Svhs 23 PENALTY SVHS false start 5 yards to the SVHS18. 1-15 Svhs 18 Grant Thomson rush for 1 yard to the SVHS19 (Ben Stewart; Alex Sitz). 2-14 Svhs 19 Smith McClure rush for 5 yards to the SVHS24 (Chase Hatch). 3-9 Svhs 24 Timeout Star Valley Braves, clock 01:49. 3-9 Svhs 24 PENALTY COHS encroachment 5 yards to the SVHS29. 3-4 Svhs 29 Timeout Star Valley Braves, clock 01:49. 3-4 Svhs 29 Smith McClure rush for 4 yards to the SVHS33, 1ST DOWN SVHS (Cache McFadden). R15 1-10 Svhs 31 TEAM rush for loss of 1 yard to the SVHS32. 3-11 Svhs 32 TEAM rush for loss of 1 yard to the SVHS31. End of game, clock 00:00. | | , , , | R15 |
| 2-10 Svhs 32 Grady McCarten rush for 3 yards to the SVHS29 (Roman Erickson). 3-7 Svhs 29 Timeout Cody Broncs, clock 04:06. 3-7 Svhs 29 Maddax Ball rush for 5 yards to the SVHS24 (Andrew Taylor; Kunz Jayden). 4-2 Svhs 24 Timeout Cody Broncs, clock 03:22. 4-2 Svhs 24 Grady McCarten rush for 1 yard to the SVHS23 (Hayden Morgan). 13 plays, 57 yards, 3:39 STAR VALLEY BRAVES drive start at 03:17. 1-10 Svhs 23 PENALTY SVHS false start 5 yards to the SVHS18. 1-15 Svhs 18 Grant Thomson rush for 1 yard to the SVHS19 (Ben Stewart; Alex Sitz). 2-14 Svhs 19 Smith McClure rush for 5 yards to the SVHS24 (Chase Hatch). 3-9 Svhs 24 Timeout Star Valley Braves, clock 01:49. 3-9 Svhs 24 PENALTY COHS encroachment 5 yards to the SVHS29. 3-4 Svhs 29 Timeout Star Valley Braves, clock 01:49. 3-4 Svhs 29 Smith McClure rush for 4 yards to the SVHS33, 1ST DOWN SVHS (Cache McFadden). R15 1-10 Svhs 33 TEAM rush for loss of 1 yard to the SVHS31. End of game, clock 00:00. | | | 1(15 |
| 3-7 Svhs 29 Timeout Cody Broncs, clock 04:06. 3-7 Svhs 29 Maddax Ball rush for 5 yards to the SVHS24 (Andrew Taylor; Kunz Jayden). 4-2 Svhs 24 Timeout Cody Broncs, clock 03:22. 4-2 Svhs 24 Grady McCarten rush for 1 yard to the SVHS23 (Hayden Morgan). 13 plays, 57 yards, 3:39 STAR VALLEY BRAVES drive start at 03:17. 1-10 Svhs 23 PENALTY SVHS false start 5 yards to the SVHS18. 1-15 Svhs 18 Grant Thomson rush for 1 yard to the SVHS19 (Ben Stewart; Alex Sitz). 2-14 Svhs 19 Smith McClure rush for 5 yards to the SVHS24 (Chase Hatch). 3-9 Svhs 24 Timeout Star Valley Braves, clock 01:49. 3-9 Svhs 29 Timeout Star Valley Braves, clock 01:49. 3-4 Svhs 29 Timeout Star Valley Braves, clock 01:49. 3-4 Svhs 29 Smith McClure rush for 4 yards to the SVHS33, 1ST DOWN SVHS (Cache McFadden). R15 1-10 Svhs 33 TEAM rush for loss of 1 yard to the SVHS32. 3-11 Svhs 32 TEAM rush for loss of 1 yard to the SVHS31. End of game, clock 00:00. | | | |
| 3-7 Svhs 29 Maddax Ball rush for 5 yards to the SVHS24 (Andrew Taylor; Kunz Jayden). Timeout Cody Broncs, clock 03:22. Grady McCarten rush for 1 yard to the SVHS23 (Hayden Morgan). 13 plays, 57 yards, 3:39 STAR VALLEY BRAVES drive start at 03:17. 1-10 Svhs 23 PENALTY SVHS false start 5 yards to the SVHS18. 1-15 Svhs 18 Grant Thomson rush for 1 yard to the SVHS19 (Ben Stewart; Alex Sitz). 2-14 Svhs 19 Smith McClure rush for 5 yards to the SVHS24 (Chase Hatch). 3-9 Svhs 24 Timeout Star Valley Braves, clock 01:49. 3-9 Svhs 24 PENALTY COHS encroachment 5 yards to the SVHS29. 3-4 Svhs 29 Timeout Star Valley Braves, clock 01:49. 3-5 Swhs 29 Smith McClure rush for 4 yards to the SVHS31, 1ST DOWN SVHS (Cache McFadden). R15 TEAM rush for loss of 1 yard to the SVHS32. 3-11 Svhs 32 TEAM rush for loss of 1 yard to the SVHS31. End of game, clock 00:00. | | · · · · · · · · · · · · · · · · · · · | |
| 4-2 Svhs 24 Timeout Cody Broncs, clock 03:22. 4-2 Svhs 24 Grady McCarten rush for 1 yard to the SVHS23 (Hayden Morgan). 13 plays, 57 yards, 3:39 STAR VALLEY BRAVES drive start at 03:17. 1-10 Svhs 23 PENALTY SVHS false start 5 yards to the SVHS18. 1-15 Svhs 18 Grant Thomson rush for 1 yard to the SVHS19 (Ben Stewart; Alex Sitz). 2-14 Svhs 19 Smith McClure rush for 5 yards to the SVHS24 (Chase Hatch). 3-9 Svhs 24 Timeout Star Valley Braves, clock 01:49. 3-9 Svhs 24 PENALTY COHS encroachment 5 yards to the SVHS29. 3-4 Svhs 29 Timeout Star Valley Braves, clock 01:49. 3-4 Svhs 29 Smith McClure rush for 4 yards to the SVHS33, 1ST DOWN SVHS (Cache McFadden). 1-10 Svhs 33 TEAM rush for loss of 1 yard to the SVHS32. 2-11 Svhs 32 TEAM rush for loss of 1 yard to the SVHS31. End of game, clock 00:00. | | | |
| 4-2 Svhs 24 Grady McCarten rush for 1 yard to the SVHS23 (Hayden Morgan). 13 plays, 57 yards, 3:39 STAR VALLEY BRAVES drive start at 03:17. 1-10 Svhs 23 PENALTY SVHS false start 5 yards to the SVHS18. 1-15 Svhs 18 Grant Thomson rush for 1 yard to the SVHS19 (Ben Stewart; Alex Sitz). 2-14 Svhs 19 Smith McClure rush for 5 yards to the SVHS24 (Chase Hatch). 3-9 Svhs 24 Timeout Star Valley Braves, clock 01:49. 3-9 Svhs 29 PENALTY COHS encroachment 5 yards to the SVHS29. 3-4 Svhs 29 Smith McClure rush for 4 yards to the SVHS33, 1ST DOWN SVHS (Cache McFadden). 1-10 Svhs 33 TEAM rush for loss of 1 yard to the SVHS32. 2-11 Svhs 32 TEAM rush for no gain to the SVHS32. TEAM rush for loss of 1 yard to the SVHS31. End of game, clock 00:00. | | | |
| STAR VALLEY BRAVES drive start at 03:17. 1-10 Svhs 23 PENALTY SVHS false start 5 yards to the SVHS18. 1-15 Svhs 18 Grant Thomson rush for 1 yard to the SVHS19 (Ben Stewart; Alex Sitz). 2-14 Svhs 19 Smith McClure rush for 5 yards to the SVHS24 (Chase Hatch). 3-9 Svhs 24 Timeout Star Valley Braves, clock 01:49. 3-9 Svhs 24 PENALTY COHS encroachment 5 yards to the SVHS29. 3-4 Svhs 29 Timeout Star Valley Braves, clock 01:49. 3-5 Smith McClure rush for 4 yards to the SVHS33, 1ST DOWN SVHS (Cache McFadden). 1-10 Svhs 33 TEAM rush for loss of 1 yard to the SVHS32. 2-11 Svhs 32 TEAM rush for no gain to the SVHS32. 1-10 Svhs 32 TEAM rush for loss of 1 yard to the SVHS31. End of game, clock 00:00. | 4-2 Svhs 24 | 9 | |
| 1-10 Svhs 23 PENALTY SVHS false start 5 yards to the SVHS18. 1-15 Svhs 18 Grant Thomson rush for 1 yard to the SVHS19 (Ben Stewart; Alex Sitz). 2-14 Svhs 19 Smith McClure rush for 5 yards to the SVHS24 (Chase Hatch). 3-9 Svhs 24 Timeout Star Valley Braves, clock 01: 49. 3-9 Svhs 24 PENALTY COHS encroachment 5 yards to the SVHS29. 3-4 Svhs 29 Timeout Star Valley Braves, clock 01: 49. 3-5 Swhs 29 Smith McClure rush for 4 yards to the SVHS33, 1ST DOWN SVHS (Cache McFadden). 3-6 Svhs 29 Timeout Star Valley Braves, clock 01: 49. 3-7 Svhs 30 Smith McClure rush for 4 yards to the SVHS33, 1ST DOWN SVHS (Cache McFadden). 3-8 Svhs 29 TEAM rush for loss of 1 yard to the SVHS32. 3-10 Svhs 30 TEAM rush for loss of 1 yard to the SVHS31. 3-11 Svhs 31 End of game, clock 00:00. | | , | |
| 1-15 Svhs 18 Grant Thomson rush for 1 yard to the SVHS19 (Ben Stewart; Alex Sitz). 2-14 Svhs 19 Smith McClure rush for 5 yards to the SVHS24 (Chase Hatch). 3-9 Svhs 24 Timeout Star Valley Braves, clock 01:49. 3-14 Svhs 29 FENALTY COHS encroachment 5 yards to the SVHS29. 3-2 Svhs 29 Timeout Star Valley Braves, clock 01:49. 3-3 Svhs 29 Smith McClure rush for 4 yards to the SVHS33, 1ST DOWN SVHS (Cache McFadden). 3-4 Svhs 30 TEAM rush for loss of 1 yard to the SVHS32. 3-11 Svhs 32 TEAM rush for loss of 1 yard to the SVHS31. End of game, clock 00:00. | STAR VALLEY BRAV | ES drive start at 03:17. | |
| 2-14 Svhs 19 Smith McClure rush for 5 yards to the SVHS24 (Chase Hatch). 3-9 Svhs 24 Timeout Star Valley Braves, clock 01:49. 3-9 Svhs 24 PENALTY COHS encroachment 5 yards to the SVHS29. 3-4 Svhs 29 Timeout Star Valley Braves, clock 01:49. 3-4 Svhs 29 Smith McClure rush for 4 yards to the SVHS33, 1ST DOWN SVHS (Cache McFadden). 1-10 Svhs 33 TEAM rush for loss of 1 yard to the SVHS32. 3-11 Svhs 32 TEAM rush for loss of 1 yard to the SVHS31. End of game, clock 00:00. | 1-10 Svhs 23 | PENALTY SVHS false start 5 yards to the SVHS18. | |
| 3-9 Svhs 24 Timeout Star Valley Braves, clock 01:49. 3-9 Svhs 24 PENALTY COHS encroachment 5 yards to the SVHS29. 3-4 Svhs 29 Timeout Star Valley Braves, clock 01:49. 3-4 Svhs 29 Smith McClure rush for 4 yards to the SVHS33, 1ST DOWN SVHS (Cache McFadden). R15 1-10 Svhs 33 TEAM rush for loss of 1 yard to the SVHS32. 2-11 Svhs 32 TEAM rush for loss of 1 yard to the SVHS31. End of game, clock 00:00. | 1-15 Svhs 18 | Grant Thomson rush for 1 yard to the SVHS19 (Ben Stewart; Alex Sitz). | |
| 3-9 Svhs 24 PENALTY COHS encroachment 5 yards to the SVHS29. 3-4 Svhs 29 Timeout Star Valley Braves, clock 01:49. 3-4 Svhs 29 Smith McClure rush for 4 yards to the SVHS33, 1ST DOWN SVHS (Cache McFadden). R15 1-10 Svhs 33 TEAM rush for loss of 1 yard to the SVHS32. 2-11 Svhs 32 TEAM rush for no gain to the SVHS32. 3-11 Svhs 32 TEAM rush for loss of 1 yard to the SVHS31. End of game, clock 00:00. | | Smith McClure rush for 5 yards to the SVHS24 (Chase Hatch). | |
| 3-4 Svhs 29 Timeout Star Valley Braves, clock 01:49. 3-4 Svhs 29 Smith McClure rush for 4 yards to the SVHS33, 1ST DOWN SVHS (Cache McFadden). R15 1-10 Svhs 33 TEAM rush for loss of 1 yard to the SVHS32. 2-11 Svhs 32 TEAM rush for no gain to the SVHS32. 3-11 Svhs 32 TEAM rush for loss of 1 yard to the SVHS31. End of game, clock 00:00. | 3-9 Svhs 24 | | |
| 3-4 Svhs 29 Smith McClure rush for 4 yards to the SVHS33, 1ST DOWN SVHS (Cache McFadden). R15 1-10 Svhs 33 TEAM rush for loss of 1 yard to the SVHS32. 2-11 Svhs 32 TEAM rush for no gain to the SVHS32. 3-11 Svhs 32 TEAM rush for loss of 1 yard to the SVHS31. End of game, clock 00:00. | | | |
| 1-10 Svhs 33 TEAM rush for loss of 1 yard to the SVHS32. 2-11 Svhs 32 TEAM rush for no gain to the SVHS32. 3-11 Svhs 32 TEAM rush for loss of 1 yard to the SVHS31. End of game, clock 00:00. | | g · · · · · · · · · · · · · · · · · · · | _ |
| 2-11 Svhs 32 TEAM rush for no gain to the SVHS32. 3-11 Svhs 32 TEAM rush for loss of 1 yard to the SVHS31. End of game, clock 00:00. | | | R15 |
| 3-11 Svhs 32 TEAM rush for loss of 1 yard to the SVHS31. End of game, clock 00:00. | | 3 | |
| End of game, clock 00:00. | | | |
| | 3-11 SVNS 32 | | |
| | | End of game, clock ou: ou. 6 plays 8 yards 3:17 | |

6 plays, 8 yards, 3:17 FINAL SCORE: Star Valley Braves 20, Cody Broncs 7

| | | Time | | 1st D | owns | ; | Conver | sions | | | |
|--------------------|-------|-------|---|-------|------|---|--------|-------|---------|----------|-----------|
| Quarter Summary | Score | Poss | R | Р | Χ | Т | 3rd | 4th | Rushing | Passing | Penalties |
| Cody Broncs | 0 | 04:15 | 2 | 1 | 0 | 3 | 1-4 | 1-2 | 9-15 | 2-5-0-33 | 4-25 |
| Star Valley Braves | 0 | 07:45 | 2 | 0 | 1 | 3 | 1-3 | 0-0 | 11-27 | 1-2-0-0 | 2-10 |

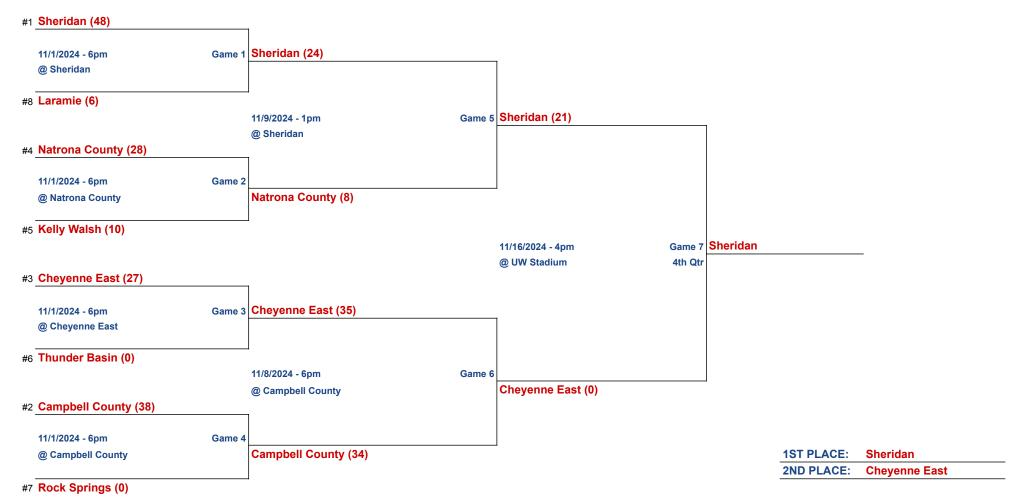
Quickie Statistics (4th quarter) Cody Broncs vs Star Valley Braves (Nov 15, 2024 at Laramie, Wyo.)

| | COHS | SVHS |
|----------------------------|---------|----------|
| Score | 7 | 20 |
| FIRST DOWNS | 15 | 15 |
| RUSHES-YARDS (NET) | 30-141 | 45-147 |
| PASSING YDS (NET) | 123 | 131 |
| Passes Att-Comp-Int | 25-12-0 | 15-10-0 |
| TOTAL OFFENSE PLAYS-YARDS | 55-264 | 60-278 |
| Fumble Returns-Yards | 0-0 | 0-0 |
| Punt Returns-Yards | 1-17 | 1-2 |
| Kickoff Returns-Yards | 1-18 | 1-13 |
| Interception Returns-Yards | 0-0 | 0-0 |
| Punts (Number-Avg) | 2-35.5 | 2-43.5 |
| Fumbles-Lost | 1-1 | 0-0 |
| Penalties-Yards | 8-63 | 10-55 |
| Possession Time | 14:56 | 32:57 |
| Third-Down Conversions | 2 of 10 | 10 of 16 |
| Fourth-Down Conversions | 4 of 6 | 1 of 1 |
| | | |

| | Tourth bown conversions | 4 01 0 1 01 1 | | | | | |
|------------------|---|-------------------------------------|--|--|--|--|--|
| Cody Broncs | | Star Valley Braves | | | | | |
| Rushing | No. Gain Loss Net TD Lg Avg | Rushing No. Gain Loss Net TD Lg Avg | | | | | |
| Grady McCarten | 11 88 0 88 1 41 8.0 | Grant Thomson 18 78 0 78 1 14 4.3 | | | | | |
| Maddax Ball | 13 47 16 31 0 7 2.4 | Smith McClure 19 78 6 72 2 13 3.8 | | | | | |
| Owen Petersen | 6 22 0 22 0 8 3.7 | Elijah Matautia 2 5 0 5 0 3 2.5 | | | | | |
| | | Kyan Watson 1 1 0 1 0 1 1.0 | | | | | |
| Passing | C-A-I Yds TD Long Sack | Passing C-A-I Yds TD Long Sack | | | | | |
| Maddax Ball | 12-24-0 123 0 29 2 | Smith McClure 9-14-0 97 0 47 1 | | | | | |
| TEAM | 0-1-0 0 0 0 0 | K. Buehler 1-1-0 34 0 34 0 | | | | | |
| Receiving | No. Yards TD Long | Receiving No. Yards TD Long | | | | | |
| Trey Smith | 6 70 0 29 | Bryson Nield 5 24 0 14 | | | | | |
| Chase Hatch | 2 15 0 8 | Travis Thomson 2 46 0 34 | | | | | |
| Jarom Beardall | 2 13 0 9 | Roman Erickson 1 47 0 47 | | | | | |
| Nathaniel Pryor | 1 17 0 17 | Wyatt Martini 1 11 0 11 | | | | | |
| Punting | No. Yds Avg Long In20 TB | Punting No. Yds Avg Long In20 TB | | | | | |
| Maddax Ball | 2 71 35.5 41 0 0 | K. Buehler 2 87 43.5 49 0 1 | | | | | |
| Punt Returns | No. Yards TD Long | Punt Returns No. Yards TD Long | | | | | |
| Chase Hatch | 1 17 0 17 | Bryson Nield 1 2 0 2 | | | | | |
| Kick Returns | No. Yards TD Long | Kick Returns No. Yards TD Long | | | | | |
| B. Cronebaugh | 1 18 0 18 | Travis Thomson 1 13 0 13 | | | | | |
| Tackles | UA-A Total Sacks TFL | Tackles UA-A Total Sacks TFL | | | | | |
| Chase Hatch | 5-5 10 0.0 0.0 | Kunz Jayden 4-5 9 0.0 0.5 | | | | | |
| Cache McFadden | 4-4 8 0.0 0.0 | Hayden Morgan 4-5 9 0.0 0.0 | | | | | |
| Owen Petersen | 2-6 8 0.0 0.0 | Grant Thomson 1-6 7 0.0 0.0 | | | | | |
| Jarom Beardall | 6-0 6 0.0 1.0 | Riley Erickson 3-3 6 1.0 1.5 | | | | | |
| <u> Qtr Time</u> | Scoring Play | V-H | | | | | |
| 1st 00:10 | SVHS - Grant Thomson 4 yd run (K. Bu | | | | | | |
| 2nd 00:55 | SVHS - Smith McClure 1 yd run (K. Bue | | | | | | |
| 3rd 06:15 | COHS - Grady McCarten 2 yd run (Zach | | | | | | |
| 00:36 | 00:36 SVHS - Smith McClure 1 yd run (K. Buehler kick failed), 11-80 5:39 7 - 20 | | | | | | |

2024 WHSAA 4A State Football Championships





Box Score (Final) The Automated ScoreBook Cheyenne East HS vs Sheridan HS (Nov 16, 2024 at Laramie, Wyo.)

| Score by Quarters | 1 | 2 | 3 | 4 | Total |
|-------------------|---|----|---|---|-------|
| Cheyenne East HS | 0 | 0 | 0 | 0 | 0 |
| Sheridan HS | 0 | 14 | 7 | 0 | 21 |

Qtr Time Scoring play

2nd 05:37 SHS - Breck Reed 80 yd pass from Ty Gilbertson (Ty Gilbertson kick), 1-80 0:13 01:06 SHS - Breck Reed 80 yd pass from Ty Gilbertson (Ty Gilbertson kick), 1-80 0:15

3rd 01:12 SHS - Kelten Crow 1 yd run (Ty Gilbertson kick), 11-73 4:19

| | CEHS | SHS |
|----------------------------|---------|---------|
| FIRST DOWNS | 15 | 12 |
| RUSHES-YARDS (NET) | 38-116 | 39-156 |
| PASSING YDS (NET) | 104 | 189 |
| Passes Att-Comp-Int | 16-10-1 | 11-7-1 |
| TOTAL OFFENSE PLAYS-YARDS | 54-220 | 50-345 |
| Fumble Returns-Yards | 0-0 | 0-0 |
| Punt Returns-Yards | 16 | 1-9 |
| Kickoff Returns-Yards | 2-41 | 1-5 |
| Interception Returns-Yards | 1-0 | 1-15 |
| Punts (Number-Avg) | 4-32.5 | 3-42.7 |
| Fumbles-Lost | 3-3 | 4-0 |
| Penalties-Yards | 3-15 | 7-89 |
| Possession Time | 24:15 | 23:45 |
| Third-Down Conversions | 4 of 11 | 4 of 11 |
| Fourth-Down Conversions | 1 of 2 | 0 of 2 |
| Red-Zone Scores-Chances | 0-2 | 1-4 |
| Sacks By: Number-Yards | 0-0 | 2-17 |
| | | |

RUSHING: Cheyenne East HS-Keyshawn Brown 22-55; Nolan Horton 10-41; Kaenen Zowada 5-18; Wyatt Sellnow 1-2. Sheridan HS-Kelten Crow 14-89; Garrett Way 11-65; Keegan Rager 1-14; R. Underwood 2-8; D. Johnston 1-4; Chance Morris 2-0; TEAM 2-minus 10; Ty Gilbertson 6-minus 14.

PASSING: Cheyenne East HS-Kaenen Zowada 8-12-1-80; Nolan Horton 2-4-0-24. Sheridan HS-Ty Gilbertson 7-11-1-189.

RECEIVING: Cheyenne East HS-Aydan Riccardo 4-31; Hunter Sallee 2-24; Wyatt Dean 2-6; Nolan Horton 1-41; Keyshawn Brown 1-2. Sheridan HS-Breck Reed 4-183; Karson Chase 1-4; Beck Haswell 1-2; Garrett Way 1-0.

INTERCEPTIONS: Cheyenne East HS-Wyatt Dean 1-0. Sheridan HS-Breck Reed 1-15.

FUMBLES: Cheyenne East HS-Kaenen Zowada 2-2; Keyshawn Brown 1-1. Sheridan HS-Ty Gilbertson 3-0; TEAM 1-0.

Cheyenne East HS (9-3) vs. Sheridan HS (12-0)

Date: Nov 16, 2024 • Site: Laramie, Wyo. • Stadium: War Memorial Stadium

Attendance:

Kickoff time: 4 p.m. • End of Game: 6 pm. • Total elapsed time: 2:00

Officials:

Temperature: • Wind: • Weather:

SACKS (UA-A): Cheyenne East HS-None. Sheridan HS-Samuel Huffman 1-0; Chance Morris 1-0.

TACKLES (UA-A): Cheyenne East HS-Clayton Zahm 5-3; Bobby Mathews 6-1; Anthony Pacheco 4-1; Nolan Horton 3-1; Tanner Stehwien 2-0; Dane Wilcox 2-0; Troy Speakman 2-0; Steele Hamilton 2-0; R. Johnson 1-1; Hunter Sallee 1-1; Wyatt Dean 0-2; Camden Hassler 1-0; Cameron Griffin 1-0; Wyatt Sellnow 1-0; Kaden Nessland 1-0; Kaenen Zowada 1-0; Reid Horton 0-1; Lance Davis 0-1. Sheridan HS-Keegan Rager 8-1; H. Fryberger 4-5; Garrett Way 5-1; Karson Chase 4-1; Kelten Crow 3-2; Ty Gilbertson 3-1; Samuel Huffman 1-3; Beck Haswell 3-0; Rudy Green 2-0; Ryan Taylor 2-0; Andrew Stewart 1-1; Braxten Crow 1-0; Chance Morris 1-0; Breck Reed 1-0; Gauge Rodgers 1-0; Brady Hartman 0-1.

Cheyenne East HS: 2-Keyshawn Brown, 4-Tanner Stehwien, 5-Anthony Pacheco, 6-Camden Hassler, 8-Kaenen Zowada, 9-R. Johnson, 10-Aydan Riccardo, 13-Kaden Nessland, 15-Nolan Horton, 18-Hunter Sallee, 20-Cameron Griffin, 23-Wyatt Sellnow, 25- Reid Horton, 26-Clayton Zahm, 27-Wyatt Dean, 30-Bobby Mathews, 38-Blake Nuse, 52-Steele Hamilton, 55-Troy Speakman, 71-Lance Davis, 72-Dane Wilcox.

Sheridan HS: 0-R. Underwood, 1-Ryan Taylor, 2-Chance Morris, 3-Karson Chase, 4-Breck Reed, 5-Kelten Crow, 6-Keegan Rager, 6-Keegan Rager, 7-Gauge Rodgers, 10-Andrew Stewart, 11-Rudy Green, 12-Ty Gilbertson, 14-Beck Haswell, 21-Braxten Crow, 27-D. Johnston, 28-Garrett Way, 68-Samuel Huffman, 71-H. Fryberger, 73-Brady Hartman.

Scoring Summary (Final) The Automated ScoreBook Cheyenne East HS vs Sheridan HS (Nov 16, 2024 at Laramie, Wyo.)

Cheyenne East HS (9-3) vs. Sheridan HS (12-0)

Date: Nov 16, 2024 • Site: Laramie, Wyo. • Stadium: War Memorial Stadium

Attendance:

| Score by Quarters | 1 | 2 | 3 | 4 | Total |
|-------------------|---|----|---|---|-------|
| Cheyenne East HS | 0 | 0 | 0 | 0 | 0 |
| Sheridan HS | 0 | 14 | 7 | 0 | 21 |

| Qtr Time | Scoring Play | V-H |
|-----------|--|--------|
| 2nd 05:37 | SHS - Breck Reed 80 yd pass from Ty Gilbertson (Ty Gilbertson kick), 1-80 0:13 | 0 - 7 |
| 01:06 | SHS - Breck Reed 80 yd pass from Ty Gilbertson (Ty Gilbertson kick), 1-80 0:15 | 0 - 14 |
| 3rd 01:12 | SHS - Kelten Crow 1 yd run (Ty Gilbertson kick), 11-73 4:19 | 0 - 21 |

Kickoff time: 4 p.m. • End of Game: 6 pm. • Total elapsed time: 2:00

Officials:

Temperature: • Wind: • Weather:

Team Statistics (Final) The Automated ScoreBook Cheyenne East HS vs Sheridan HS (Nov 16, 2024 at Laramie, Wyo.)

| | CEHS | SHS |
|--|---------------|---------------|
| FIRST DOWNS | 15 | 12 |
| Rushing | 8 | 9 |
| Passing | 5 | 3 |
| Penalty | 2 | 0 |
| NET YARDS RUSHING | 116 | 156 |
| Rushing Attempts | 38 | 39 |
| Average Per Rush | 3.1 | 4.0 |
| Rushing Touchdowns | 0 | 1 |
| Yards Gained Rushing | 144 | 194 |
| Yards Lost Rushing | 28 | 38 |
| NET YARDS PASSING | 104 | 189 |
| Completions-Attempts-Int | 10-16-1 | 7-11-1 |
| Average Per Attempt | 6.5 | 17.2 |
| Average Per Completion | 10.4 | 27.0 |
| Passing Touchdowns | 0 | 2 |
| TOTAL OFFENSE YARDS | 220 | 345 |
| Total offense plays | 54 | 50 |
| Average Gain Per Play | 4.1 | 6.9 |
| Fumbles: Number-Lost | 3-3 | 4-0 7-89 |
| Penalties: Number-Yards PUNTS-YARDS | 3-15 4-130 | 3-128 |
| | 32.5 | 3-128 42.7 |
| Average Yards Per Punt Net Yards Per Punt | 32.5 25.2 | 44.7 |
| Inside 20 | 25.2 | 44.7 |
| 50+ Yards | 0 | 1 |
| Touchbacks | 1 | 0 |
| Fair catch | 0 | 0 |
| KICKOFFS-YARDS | 1-35 | 4-234 |
| Average Yards Per Kickoff | 35.0 | 58.5 |
| Net Yards Per Kickoff | 30.0 | 38.2 |
| Touchbacks | 0 | 2 |
| Fair Catch Yards | 0 | 0 |
| Punt returns: Number-Yards-TD | 16-0 | 1-9-0 |
| Average Per Return | -6.0 | 9.0 |
| Kickoff returns: Number-Yds-TD | 2-41-0 | 1-5-0 |
| Average Per Return | 20.5 | 5.0 |
| Interceptions: Number-Yds-TD | 1-0-0 | 1-15-0 |
| Fumble Returns: Number-Yds-TD | 0-0-0 | 0-0-0 |
| Miscellaneous Yards | 0 | 0 |
| Possession Time | 24:15 | 23:45 |
| 1st Quarter | 5:52 | 6:08 |
| 2nd Quarter | 8:45 | 3:15 |
| 3rd Quarter | 6:18 | 5:42 |
| 4th Quarter | 3:20 | 8:40 |
| Third-Down Conversions | 4 of 11 | 4 of 11 |
| Fourth-Down Conversions | 1 of 2 | 0 of 2 |
| Red-Zone Scores-Chances | 0-2 | 1-4 |
| Touchdowns | 0-2 | 1-4 |
| Field goals | 0-2 | 0-4 |
| Sacks By: Number-Yards | 0-0 | 2-17 |
| PAT Kicks | 0-0 | 3-3 |
| Field Goals | 0-1 | 0-0 |
| Points off turnovers | 0 | 0 |

Individual Statistics (Final) The Automated ScoreBook

Cheyenne East HS vs Sheridan HS (Nov 16, 2024 at Laramie, Wyo.)

Cheyenne East HS

Sheridan HS

| Rushing | No. Gain Loss Net TD Lg Avg | Rushing | No. Gain Loss Net TD Lg Avg |
|---|--|---|--|
| Keyshawn Brown | 22 61 6 55 0 14 2.5 | Kelten Crow | 14 89 0 89 1 20 6.4 |
| Nolan Horton | 10 53 12 41 0 13 4.1 | Garrett Way | 11 66 1 65 0 21 5.9 |
| Kaenen Zowada | 5 28 10 18 0 9 3.6 | Keegan Rager | 1 14 0 14 0 14 14.0 |
| Wyatt Sellnow | 1 2 0 2 0 2 2.0 | R. Underwood | 2 8 0 8 0 5 4.0 |
| Totals | 38 144 28 116 0 14 3.1 | D. Johnston | 1 4 0 4 0 4 4.0 |
| | | Chance Morris | 2 2 2 0 0 2 0.0 |
| | | TEAM | 2 0 10 -10 0 0 -5.0 |
| | | Ty Gilbertson | 6 11 25 -14 0 10 -2.3 |
| | | Totals | 39 194 38 156 1 21 4.0 |
| <u>Passing</u> | C-A-I Yds TD Long Sack | Passing | C-A-I Yds TD Long Sack |
| Kaenen Zowada | 8-12-1 80 0 41 1 | Ty Gilbertson | 7-11-1 189 2 80 <u>0</u> |
| Nolan Horton | 2-4-0 24 0 12 1 | Totals | 7-11-1 189 2 80 0 |
| Totals | 10-16-1 104 0 41 2 | | |
| Receiving | No. Yards TD Long | Receiving | No. Yards TD Long |
| Aydan Riccardo | 4 31 0 11 | Breck Reed | 4 183 2 80 |
| Hunter Sallee | 2 24 0 12 | Karson Chase | 1 4 0 4 |
| Wyatt Dean | 2 6 0 4 | Beck Haswell | 1 2 0 2 |
| Nolan Horton | 1 41 0 41 | Garrett Way | 1 0 0 0 |
| Keyshawn Brown | <u>1 2 0 2</u> | Totals | 7 189 2 80 |
| Totals | 10 104 0 41 | | |
| | | | |
| Punting | No. Yds Avg Long In20 TB | Punting | No. Yds Avg Long In20 TB |
| Punting Nolan Horton | No. Yds Avg Long In20 TB 2 81 40.5 47 1 1 | Punting Breck Reed | No. Yds Avg Long In20 TB 3 128 42.7 57 0 0 |
| | 2 81 40.5 47 1 1 2 49 24.5 26 0 0 | | 3 3 |
| Nolan Horton | 2 81 40.5 47 1 1 | Breck Reed | 3 128 42.7 57 0 0 |
| Nolan Horton Kaenen Zowada | 2 81 40.5 47 1 1 2 49 24.5 26 0 0 | Breck Reed | 3 128 42.7 57 0 0 |
| Nolan Horton Kaenen Zowada | 2 81 40.5 47 1 1 2 49 24.5 26 0 0 4 130 32.5 47 1 1 | Breck Reed | 3 128 42.7 57 0 0 3 128 42.7 57 0 0 Punt Kickoff Intercept |
| Nolan Horton Kaenen Zowada Totals Returns | 2 81 40.5 47 1 1 2 49 24.5 26 0 0 4 130 32.5 47 1 1 Punt Kickoff Intercept | Breck Reed Totals | 3 128 42.7 57 0 0 3 128 42.7 57 0 0 Punt Kickoff Intercept |
| Nolan Horton Kaenen Zowada Totals | 2 81 40.5 47 1 1 2 49 24.5 26 0 0 4 130 32.5 47 1 1 Punt Kickoff Intercept No Yds Lg No Yds Lg No Yds Lg | Breck Reed Totals Returns Karson Chase | 3 128 42.7 57 0 0 3 128 42.7 57 0 0 Punt Kickoff Intercept No Yds Lg No Yds Lg No Yds Lg |
| Nolan Horton Kaenen Zowada Totals Returns Clayton Zahm | 2 81 40.5 47 1 1 2 49 24.5 26 0 0 4 130 32.5 47 1 1 Punt Kickoff Intercept No Yds Lg No Yds Lg No Yds Lg 1 -6 0 0 0 0 0 0 0 0 0 0 0 0 0 1 0 0 0 0 0 0 | Breck Reed Totals Returns | 3 128 42.7 57 0 0 3 128 42.7 57 0 0 Punt Kickoff Intercept No Yds Lg No Yds Lg No Yds Lg 1 9 9 1 5 5 0 0 0 |
| Nolan Horton Kaenen Zowada Totals Returns Clayton Zahm Wyatt Dean | 2 81 40.5 47 1 1 2 49 24.5 26 0 0 4 130 32.5 47 1 1 Punt Kickoff Intercept No Yds Lg No Yds Lg No Yds Lg 1 -6 0 0 0 0 0 0 0 0 0 0 0 0 0 0 0 0 | Breck Reed Totals Returns Karson Chase Breck Reed | 3 128 42.7 57 0 0 3 128 42.7 57 0 0 Punt Kickoff Intercept No Yds Lg No Yds Lg No Yds Lg 1 9 9 1 5 5 0 0 0 0 0 0 0 0 1 15 15 |
| Nolan Horton Kaenen Zowada Totals Returns Clayton Zahm Wyatt Dean Keyshawn Brown Totals | 2 81 40.5 47 1 1 2 49 24.5 26 0 0 4 130 32.5 47 1 1 Punt Kickoff Intercept No Yds Lg No Yds Lg No Yds Lg 1 -6 0 0 0 0 0 0 0 0 0 0 0 0 2 41 21 0 0 0 1 -6 0 2 41 21 1 0 0 | Returns Karson Chase Breck Reed Totals | 3 128 42.7 57 0 0 3 128 42.7 57 0 0 Punt Kickoff Intercept No Yds Lg No Yds Lg 1 9 9 1 5 5 0 0 0 0 0 0 0 0 1 15 15 1 9 9 1 5 5 1 15 15 |
| Nolan Horton Kaenen Zowada Totals Returns Clayton Zahm Wyatt Dean Keyshawn Brown | 2 81 40.5 47 1 1 2 49 24.5 26 0 0 4 130 32.5 47 1 1 Punt Kickoff Intercept No Yds Lg No Yds Lg No Yds Lg 1 -6 0 0 0 0 0 0 0 0 0 0 0 0 0 1 0 0 0 0 0 0 | Breck Reed Totals Returns Karson Chase Breck Reed | 3 128 42.7 57 0 0 3 128 42.7 57 0 0 Punt Kickoff Intercept No Yds Lg No Yds Lg No Yds Lg 1 9 9 1 5 5 0 0 0 0 0 0 0 0 1 15 15 |
| Nolan Horton Kaenen Zowada Totals Returns Clayton Zahm Wyatt Dean Keyshawn Brown Totals Field goals Nolan Horton | 2 81 40.5 47 1 1 2 49 24.5 26 0 0 4 130 32.5 47 1 1 Punt Kickoff Intercept No Yds Lg No Yds Lg 1 -6 0 0 0 0 0 0 0 0 0 0 0 0 0 0 0 0 0 0 2 41 21 0 0 0 0 0 0 2 41 21 1 0 0 0 0 0 2 41 21 1 0 0 0 0 0 5 47 1 1 0 0 0 <td>Breck Reed Totals Returns Karson Chase Breck Reed Totals Field goals</td> <td>3 128 42.7 57 0 0 3 128 42.7 57 0 0 Punt Kickoff Intercept No Yds Lg 1 9 9 1 5 5 0 0 0 0 0 0 0 0 1 15 15 1 9 9 1 5 5 1 15 15 Qtr Time Dist Result</td> | Breck Reed Totals Returns Karson Chase Breck Reed Totals Field goals | 3 128 42.7 57 0 0 3 128 42.7 57 0 0 Punt Kickoff Intercept No Yds Lg 1 9 9 1 5 5 0 0 0 0 0 0 0 0 1 15 15 1 9 9 1 5 5 1 15 15 Qtr Time Dist Result |
| Nolan Horton Kaenen Zowada Totals Returns Clayton Zahm Wyatt Dean Keyshawn Brown Totals Field goals Nolan Horton Kickoffs | 2 81 40.5 47 1 1 2 49 24.5 26 0 0 4 130 32.5 47 1 1 Punt Kickoff Intercept No Yds Lg No Yds Lg 1 -6 0 0 0 0 0 0 0 0 0 0 0 0 0 0 0 0 0 0 0 0 0 0 0 0 0 0 2 41 21 0 0 0 0 0 0 2 41 21 1 0 0 0 0 0 1 2 1 0 0 0 0 0 0 2 41 21 1 0 0 0 0 0 1 2 1 1 0 0 0 0 0 1< | Breck Reed Totals Returns Karson Chase Breck Reed Totals Field goals Kickoffs | 3 128 42.7 57 0 0 3 128 42.7 57 0 0 Punt Kickoff Intercept No Yds Lg No Yds Lg No Yds Lg No Yds Lg No Yds Lg No Yds Lg No Yds Lg No Yards Dist Result No. Yards Avg TB OB |
| Nolan Horton Kaenen Zowada Totals Returns Clayton Zahm Wyatt Dean Keyshawn Brown Totals Field goals Nolan Horton | 2 81 40.5 47 1 1 2 49 24.5 26 0 0 4 130 32.5 47 1 1 Punt Kickoff Intercept No Yds Lg No Yds Lg 1 -6 0 0 0 0 0 0 0 0 0 0 0 0 0 0 0 0 0 0 2 41 21 0 0 0 0 0 0 2 41 21 1 0 0 0 0 0 2 41 21 1 0 0 0 0 0 5 47 1 1 0 0 0 <td>Breck Reed Totals Returns Karson Chase Breck Reed Totals Field goals</td> <td>3 128 42.7 57 0 0 3 128 42.7 57 0 0 Punt Kickoff Intercept No Yds Lg 1 9 9 1 5 5 0 0 0 0 0 0 0 0 1 15 15 1 9 9 1 5 5 1 15 15 Qtr Time Dist Result</td> | Breck Reed Totals Returns Karson Chase Breck Reed Totals Field goals | 3 128 42.7 57 0 0 3 128 42.7 57 0 0 Punt Kickoff Intercept No Yds Lg 1 9 9 1 5 5 0 0 0 0 0 0 0 0 1 15 15 1 9 9 1 5 5 1 15 15 Qtr Time Dist Result |
| Nolan Horton Kaenen Zowada Totals Returns Clayton Zahm Wyatt Dean Keyshawn Brown Totals Field goals Nolan Horton Kickoffs Blake Nuse All-purpose | 2 81 40.5 47 1 1 2 49 24.5 26 0 0 4 130 32.5 47 1 1 Punt Kickoff Intercept No Yds Lg No Yds Lg 1 -6 0 0 0 0 0 0 0 <td>Breck Reed Totals Returns Karson Chase Breck Reed Totals Field goals Kickoffs Beck Haswell All-purpose</td> <td>3 128 42.7 57 0 0 3 128 42.7 57 0 0 Punt Kickoff Intercept No Yds Lg No Yds Lg No Yds Lg No Yds Lg No Do O Do O Do Qtr Time Dist Result No. Yards Avg TB OB 4 234 58.5 2 0 Run Rcv KR PR IR Total</td> | Breck Reed Totals Returns Karson Chase Breck Reed Totals Field goals Kickoffs Beck Haswell All-purpose | 3 128 42.7 57 0 0 3 128 42.7 57 0 0 Punt Kickoff Intercept No Yds Lg No Yds Lg No Yds Lg No Yds Lg No Do O Do O Do Qtr Time Dist Result No. Yards Avg TB OB 4 234 58.5 2 0 Run Rcv KR PR IR Total |
| Nolan Horton Kaenen Zowada Totals Returns Clayton Zahm Wyatt Dean Keyshawn Brown Totals Field goals Nolan Horton Kickoffs Blake Nuse All-purpose Keyshawn Brown | 2 81 40.5 47 1 1 2 49 24.5 26 0 0 4 130 32.5 47 1 1 Punt Kickoff Intercept No Yds Lg No Yds Lg 1 -6 0 0 0 0 0 0 0 0 0 0 0 0 0 0 0 0 0 0 | Breck Reed Totals Returns Karson Chase Breck Reed Totals Field goals Kickoffs Beck Haswell | 3 128 42.7 57 0 0 3 128 42.7 57 0 0 Punt Kickoff Intercept No Yds Lg No Yds Lg 1 9 9 1 5 5 0 0 0 0 0 0 0 0 0 1 15 15 15 Otr Time Dist Result No. Yards Avg TB OB 4 234 58.5 2 0 Run Rcv KR PR IR Total 0 183 0 0 15 198 |
| Nolan Horton Kaenen Zowada Totals Returns Clayton Zahm Wyatt Dean Keyshawn Brown Totals Field goals Nolan Horton Kickoffs Blake Nuse All-purpose Keyshawn Brown Nolan Horton | 2 81 40.5 47 1 1 2 49 24.5 26 0 0 4 130 32.5 47 1 1 Punt Kickoff Intercept No Yds Lg No Yds Lg 1 -6 0 0 0 0 0 0 0 0 0 0 0 0 0 0 0 0 0< | Breck Reed Totals Returns Karson Chase Breck Reed Totals Field goals Kickoffs Beck Haswell All-purpose | 3 128 42.7 57 0 0 3 128 42.7 57 0 0 Punt Kickoff Intercept No Yds Lg No Yds Lg 1 9 9 1 5 5 0 |
| Nolan Horton Kaenen Zowada Totals Returns Clayton Zahm Wyatt Dean Keyshawn Brown Totals Field goals Nolan Horton Kickoffs Blake Nuse All-purpose Keyshawn Brown Nolan Horton Aydan Riccardo | 2 81 40.5 47 1 1 2 49 24.5 26 0 0 4 130 32.5 47 1 1 Punt Kickoff Intercept No Yds Lg No Yds Lg 1 -6 0 0 0 0 0 0 0 0 <td>Breck Reed Totals Returns Karson Chase Breck Reed Totals Field goals Kickoffs Beck Haswell All-purpose Breck Reed Kelten Crow Garrett Way</td> <td>3 128 42.7 57 0 0 3 128 42.7 57 0 0 3 128 42.7 57 0 0 Punt Kickoff Intercept No Yds Lg No Yds Lg No Yds Lg 1 9 9 1 5 5 0 0 0 0 0 0 0 0 0 0 1 15 15 1 9 9 1 5 5 1 15 1 9 9 1 5 5 1 15 1 9 9 1 5 5 0 0 0 0 0 0 0 0 0 1 15 15 Otr Time Dist Result No. Yards Avg TB OB 4 234 58.5 2 0 Run Rcv KR PR IR Total 0 183 0 0 15 198 89 0 0 0 0 0 0 89 65 0 0 0 0 0 0 65</td> | Breck Reed Totals Returns Karson Chase Breck Reed Totals Field goals Kickoffs Beck Haswell All-purpose Breck Reed Kelten Crow Garrett Way | 3 128 42.7 57 0 0 3 128 42.7 57 0 0 3 128 42.7 57 0 0 Punt Kickoff Intercept No Yds Lg No Yds Lg No Yds Lg 1 9 9 1 5 5 0 0 0 0 0 0 0 0 0 0 1 15 15 1 9 9 1 5 5 1 15 1 9 9 1 5 5 1 15 1 9 9 1 5 5 0 0 0 0 0 0 0 0 0 1 15 15 Otr Time Dist Result No. Yards Avg TB OB 4 234 58.5 2 0 Run Rcv KR PR IR Total 0 183 0 0 15 198 89 0 0 0 0 0 0 89 65 0 0 0 0 0 0 65 |
| Nolan Horton Kaenen Zowada Totals Returns Clayton Zahm Wyatt Dean Keyshawn Brown Totals Field goals Nolan Horton Kickoffs Blake Nuse All-purpose Keyshawn Brown Nolan Horton | 2 81 40.5 47 1 1 2 49 24.5 26 0 0 4 130 32.5 47 1 1 Punt Kickoff Intercept No Yds Lg No Yds Lg 1 -6 0 0 0 0 0 0 0 0 0 0 0 0 0 0 0 0 0< | Breck Reed Totals Returns Karson Chase Breck Reed Totals Field goals Kickoffs Beck Haswell All-purpose Breck Reed Kelten Crow | 3 128 42.7 57 0 0 3 128 42.7 57 0 0 Punt Kickoff Intercept No Yds Lg No Yds Lg 1 9 9 1 5 5 0 |

FUMBLES: Cheyenne East HS-Kaenen Zowada 2-2; Keyshawn Brown 1-1. Sheridan HS-Ty Gilbertson 3-0; TEAM 1-0.

Defensive Statistics (Final) The Automated ScoreBook Cheyenne East HS vs Sheridan HS (Nov 16, 2024 at Laramie, Wyo.)

| 26 Clayton Zahm | # Cheyenne East HS | Solo | Ast | Total | Sacks-Yds | TFL-Yds | FF | FR-Yds | Int-Yds | BrUp | Blks | QBH |
|---|--------------------|------|-----|-------|-----------|---------|----|--------|---------|------|------|-----|
| 5 Anthóny Pacheco 4 1 5 - 1.0-2 - | 26 Clayton Zahm | 5 | 3 | 8 | - | - | - | - | - | - | - | _ |
| 15 Nolan Horton 52 Steele Hamilton 2 0 2 | 30 Bobby Mathews | 6 | 1 | 7 | - | 2.0-3 | - | - | - | - | - | - |
| 52 Steele Hamilton 2 0 2 - | 5 Anthony Pacheco | 4 | 1 | 5 | - | 1.0-2 | - | - | - | 1 | - | - |
| 4 Tanner Stehwien 2 0 2 - | 15 Nolan Horton | 3 | 1 | 4 | - | - | - | - | - | - | - | - |
| 55 Troy Speakman 2 0 2 - | 52 Steele Hamilton | 2 | 0 | 2 | - | - | - | - | - | - | - | - |
| 72 Dane Wilcox 2 0 2 - | 4 Tanner Stehwien | 2 | 0 | 2 | - | - | - | - | - | - | - | - |
| 18 Hunter Sallee 1 1 2 - | 55 Troy Speakman | 2 | 0 | 2 | - | - | - | - | - | - | - | - |
| 9 R. Johnson 1 1 2 - - - - 1 1 - - - 1 0 - - - 1 0 - | 72 Dane Wilcox | 2 | 0 | 2 | - | - | - | - | - | - | - | - |
| 27 Wyatt Dean 0 2 2 - - - 1-0 - | 18 Hunter Sallee | 1 | 1 | 2 | - | - | - | - | - | - | - | - |
| 6 Camden Hassler 1 0 1 - | 9 R. Johnson | 1 | 1 | 2 | - | - | - | - | - | 1 | - | - |
| 8 Kaenen Zowada 1 0 1 - | 27 Wyatt Dean | 0 | 2 | 2 | - | - | - | - | 1-0 | - | - | - |
| 13 Kaden Nessland 1 0 1 - | 6 Camden Hassler | 1 | 0 | 1 | - | - | - | - | - | - | - | - |
| 20 Cameron Griffin 1 0 1 | 8 Kaenen Zowada | 1 | 0 | 1 | - | - | - | - | - | - | - | - |
| 23 Wyatt Sellnow 1 0 1 - | 13 Kaden Nessland | 1 | 0 | 1 | - | - | - | - | - | - | - | - |
| The control of the | 20 Cameron Griffin | 1 | 0 | 1 | - | - | - | - | - | - | - | - |
| 25 Reid Horton 0 1 1 - | 23 Wyatt Sellnow | 1 | 0 | 1 | - | - | - | - | - | - | - | - |
| Totals 33 12 45 0.0-0 3.0-5 0 0-0 1-0 2 0 0 # Sheridan HS Solo Ast Total Sacks-Yds TFL-Yds FF FR-Yds Int-Yds BrUp Blks QBH 6 Keegan Rager 8 1 9 - 1.0-5 1 - - - - - 71 H. Fryberger 4 5 9 - 1.0-1 - | 71 Lance Davis | 0 | 1 | 1 | - | - | - | - | - | - | - | - |
| # Sheridan HS | 25 Reid Horton | 0 | | | - | - | - | - | - | - | - | - |
| 6 Keegan Rager 8 1 9 - 1.0-5 1 - | Totals | 33 | 12 | 45 | 0.0-0 | 3.0-5 | 0 | 0-0 | 1-0 | 2 | 0 | 0 |
| 6 Keegan Rager 8 1 9 - 1.0-5 1 - | | | | | | | | | | | | |
| 71 H. Fryberger 4 5 9 - 1.0-1 - | | Solo | Ast | Total | Sacks-Yds | TFL-Yds | FF | FR-Yds | Int-Yds | BrUp | Blks | QBH |
| 28 Garrett Way 5 1 6 1-0 | 6 Keegan Rager | 8 | 1 | 9 | - | 1.0-5 | 1 | - | - | - | - | - |
| 3 Karson Chase 4 1 5 - <t< td=""><td>71 H. Fryberger</td><td>4</td><td>5</td><td>9</td><td>-</td><td>1.0-1</td><td>-</td><td>-</td><td>-</td><td>-</td><td>-</td><td>-</td></t<> | 71 H. Fryberger | 4 | 5 | 9 | - | 1.0-1 | - | - | - | - | - | - |
| 5 Kelten Crow 3 2 5 - - - 1-0 - - - - 1-10 - | 28 Garrett Way | 5 | 1 | | - | - | - | 1-0 | - | - | - | - |
| 12 Ty Gilbertson 3 1 4 - 1.0-1 - | 3 Karson Chase | 4 | 1 | 5 | - | - | - | - | - | - | - | - |
| 68 Samuel Huffman 1 3 4 1.0-7 1.0-7 | | | | 5 | - | - | - | 1-0 | - | - | - | - |
| 14 Beck Haswell 3 0 3 - 1.0-4 1 - | | 3 | - | 4 | | | - | - | - | - | - | - |
| 11 Rudy Green 2 0 2 - < | | - | | | 1.0-7 | | - | - | - | - | - | - |
| 1 Ryan Taylor 2 0 2 - - 1 - < | | | 0 | _ | - | 1.0-4 | 1 | - | - | - | - | - |
| 10 Andrew Stewart 1 1 2 - - - 1-0 - - - 4 Breck Reed 1 0 1 - - - 1-15 1 - - 21 Braxten Crow 1 0 1 - | | | 0 | | - | - | - | - | - | - | - | - |
| 4 Breck Reed 1 0 1 - - - 1-15 1 - - 21 Braxten Crow 1 0 1 - | | 2 | 0 | | - | - | 1 | | - | - | - | - |
| 21 Braxten Crow 1 0 1 - | | 1 | 1 | | - | - | - | 1-0 | - | - | - | - |
| 7 Gauge Rodgers 1 0 1 | 4 Breck Reed | 1 | 0 | 1 | - | - | - | - | 1-15 | 1 | - | - |
| 2 Chance Morris 1 0 1 1.0-10 1.0-10 | | 1 | 0 | 1 | - | - | - | - | - | - | - | - |
| 73 Brady Hartman 0 1 1 | 7 Gauge Rodgers | 1 | 0 | 1 | - | - | - | - | - | - | - | - |
| | | 1 | 0 | 1 | 1.0-10 | 1.0-10 | - | - | - | - | - | - |
| Totals 40 16 56 2.0-17 6.0-28 3 3-0 1-15 1 0 0 | 73 Brady Hartman | _ | - | | | | | | | | | |
| | | | | - | - | - | - | - | - | - | - | - |

Drive Chart (By Team) (Final) The Automated ScoreBook Cheyenne East HS vs Sheridan HS (Nov 16, 2024 at Laramie, Wyo.)

| | | | Drive St | tarted | | Drive Ended | | | Consumed | | |
|------|-----|------|----------|--------------|------|-------------|--------------|----------|----------|--|--|
| Team | Qtr | Spot | Time | Obtained | Spot | Time | How lost | PI - Yds | TOP | | |
| CEHS | 1st | C26 | 09:31 | Punt | S48 | 05:21 | Punt | 8 - 26 | 4:10 | | |
| CEHS | | S40 | 04:19 | Punt | S25 | 02:37 | Fumble | 5 - 15 | 1:42 | | |
| CEHS | 2nd | C26 | 10:01 | Downs | S34 | 05:50 | Punt | 10 - 40 | 4:11 | | |
| CEHS | | C20 | 05:37 | Kickoff | S16 | 01:21 | Missed FG | 7 - 64 | 4:16. | | |
| CEHS | | C20 | 01:06 | Kickoff | C39 | 00:48 | Fumble | 3 - 19 | 0:18 | | |
| CEHS | 3rd | C26 | 12:00 | Kickoff | C42 | 09:00 | Punt | 6 - 16 | 3:00 | | |
| CEHS | | S27 | 07:37 | Interception | S27 | 05:31 | Downs | 4 - 0 | 2:06 | | |
| CEHS | | C11 | 01:12 | Kickoff | S19 | 11:43 | Interception | 6 - 70 | 1:29. | | |
| CEHS | 4th | C20 | 09:42 | Punt | C08 | 07:25 | Punt | 3 - (12) | 2:17 | | |
| CEHS | | C16 | 04:32 | Downs | C28 | 03:46 | Fumble | 3 - 12 | 0:46 | | |

| | 1st | 2nd | 3rd | 4th | 1st | 2nd | |
|------------------------|-------|-------|-------|-------|-------|-------|-------|
| Cheyenne East HS | Qtr | Qtr | Qtr | Qtr | Half | Half | Total |
| Time of possession | 05:52 | 08:45 | 06:18 | 03:20 | 14:37 | 09:38 | 24:15 |
| 3rd down conversions | 1-3 | 1-2 | 2-4 | 0-2 | 2-5 | 2-6 | 4-11 |
| Average field position | C43 | C22 | C36 | C18 | C30 | C29 | C29 |
| 4th down conversions | 1-1 | 0-0 | 0-1 | 0-0 | 1-1 | 0-1 | 1-2 |

| | | | Drive S | tarted | | Driv | Consumed | | |
|------|-----|------|---------|--------------|------|-------|--------------|----------|--------|
| Team | Qtr | Spot | Time | Obtained | Spot | Time | How lost | PI - Yds | TOP |
| SHS | 1st | S30 | 12:00 | Kickoff | S34 | 09:31 | Punt | 3 - 4 | 2:29 |
| SHS | | S01 | 05:21 | Punt | S03 | 04:19 | Punt | 3 - 2 | 1:02 |
| SHS | | S25 | 02:37 | Fumble | C26 | 10:01 | Downs | 9 - 49 | 4:36 . |
| SHS | 2nd | S20 | 05:50 | Punt | C00 | 05:37 | *TOUCHDOWN | 1 - 80 | 0:13 |
| SHS | | S20 | 01:21 | Missed FG | C00 | 01:06 | *TOUCHDOWN | 1 - 80 | 0:15 |
| SHS | | C39 | 00:48 | Fumble | C36 | 00:00 | End of half | 3 - 3 | 0:48 |
| SHS | 3rd | S35 | 09:00 | Punt | S31 | 07:37 | Interception | 3 - (4) | 1:23 |
| SHS | | S27 | 05:31 | Downs | C00 | 01:12 | *TOUCHDOWN | 11 - 73 | 4:19. |
| SHS | 4th | S23 | 11:43 | Interception | S23 | 09:42 | Punt | 3 - 0 | 2:01 |
| SHS | | C35 | 07:25 | Punt | C16 | 04:32 | Downs | 6 - 19 | 2:53. |
| SHS | | C28 | 03:46 | Fumble | C03 | 00:00 | End of half | 7 - 25 | 3:46 . |

| | 1st | 2nd | 3rd | 4th | 1st | 2nd | |
|------------------------|-------|-------|-------|-------|-------|-------|-------|
| Sheridan HS | Qtr | Qtr | Qtr | Qtr | Half | Half | Total |
| Time of possession | 06:08 | 03:15 | 05:42 | 08:40 | 09:23 | 14:22 | 23:45 |
| 3rd down conversions | 1-3 | 0-2 | 2-3 | 1-3 | 1-5 | 3-6 | 4-11 |
| Average field position | S18 | S33 | S31 | C47 | S26 | S44 | S34 |
| 4th down conversions | 0-0 | 0-1 | 0-0 | 0-1 | 0-1 | 0-1 | 0-2 |

Drive Chart (By Quarter) (Final) The Automated ScoreBook Cheyenne East HS vs Sheridan HS (Nov 16, 2024 at Laramie, Wyo.)

| | | | Drive S | tarted | | Driv | Consumed | | |
|------|-----|------|---------|--------------|------|-------|--------------|----------|--------|
| Team | Qtr | Spot | Time | Obtained | Spot | Time | How lost | PI - Yds | TOP |
| SHS | 1st | S30 | 12:00 | Kickoff | S34 | 09:31 | Punt | 3 - 4 | 2:29 |
| CEHS | | C26 | 09:31 | Punt | S48 | 05:21 | Punt | 8 - 26 | 4:10 |
| SHS | | S01 | 05:21 | Punt | S03 | 04:19 | Punt | 3 - 2 | 1:02 |
| CEHS | | S40 | 04:19 | Punt | S25 | 02:37 | Fumble | 5 - 15 | 1:42 |
| SHS | | S25 | 02:37 | Fumble | C26 | 10:01 | Downs | 9 - 49 | 4:36 . |
| CEHS | 2nd | C26 | 10:01 | Downs | S34 | 05:50 | Punt | 10 - 40 | 4:11 |
| SHS | | S20 | 05:50 | Punt | C00 | 05:37 | *TOUCHDOWN | 1 - 80 | 0:13 |
| CEHS | | C20 | 05:37 | Kickoff | S16 | 01:21 | Missed FG | 7 - 64 | 4:16. |
| SHS | | S20 | 01:21 | Missed FG | C00 | 01:06 | *TOUCHDOWN | 1 - 80 | 0:15 |
| CEHS | | C20 | 01:06 | Kickoff | C39 | 00:48 | Fumble | 3 - 19 | 0:18 |
| SHS | | C39 | 00:48 | Fumble | C36 | 00:00 | End of half | 3 - 3 | 0:48 |
| CEHS | 3rd | C26 | 12:00 | Kickoff | C42 | 09:00 | Punt | 6 - 16 | 3:00 |
| SHS | | S35 | 09:00 | Punt | S31 | 07:37 | Interception | 3 - (4) | 1:23 |
| CEHS | | S27 | 07:37 | Interception | S27 | 05:31 | Downs | 4 - 0 | 2:06 |
| SHS | | S27 | 05:31 | Downs | C00 | 01:12 | *TOUCHDOWN | 11 - 73 | 4:19 . |
| CEHS | | C11 | 01:12 | Kickoff | S19 | 11:43 | Interception | 6 - 70 | 1:29 . |
| SHS | 4th | S23 | 11:43 | Interception | S23 | 09:42 | Punt | 3 - 0 | 2:01 |
| CEHS | | C20 | 09:42 | Punt | C08 | 07:25 | Punt | 3 - (12) | 2:17 |
| SHS | | C35 | 07:25 | Punt | C16 | 04:32 | Downs | 6 - 19 | 2:53 . |
| CEHS | | C16 | 04:32 | Downs | C28 | 03:46 | Fumble | 3 - 12 | 0:46 |
| SHS | | C28 | 03:46 | Fumble | C03 | 00:00 | End of half | 7 - 25 | 3:46 . |

Quickie Statistics (Final) Cheyenne East HS vs Sheridan HS (Nov 16, 2024 at Laramie, Wyo.)

CEHS

0

| | 50010 | • | | | | | | U | | 21 | | | | |
|-------------|--------------------|----------|--------|-------|----------|--------|----|---------------|-----|-------|------|------|-----|----|
| | FIRST DOWNS | | | | | | | 15 | | 12 | | | | |
| | RUSHES-YARDS (NET) | | | | | | | 38-116 | 30 | 9-156 | | | | |
| | PASSING YDS (NET) | | | | | | | 104 | | 189 | | | | |
| | Passe | es At | t-Con | np-I | nt | | | 16-10-1 | 1 | 1-7-1 | | | | |
| | TOTA | AL O | FFEN | ISE I | PLA' | YS-YA | RD | S 54-220 | 50 | 0-345 | | | | |
| | Fumb | le R | eturn | s-Ya | rds | | | 0-0 | | 0-0 | | | | |
| | Punt | Retu | ırns-Y | ards | 6 | | | 16 | | 1-9 | | | | |
| | Kicko | ff Re | eturns | s-Yar | ds. | | | 2-41 | | 1-5 | | | | |
| | Interd | cepti | ion Re | eturr | าร-Ya | ırds | | 1-0 | | 1-15 | | | | |
| | Punts | (Nu | ımber | -Ανί | g) | | | 4-32.5 | 3 | -42.7 | | | | |
| | Fumb | les-l | Lost | | | | | 3-3 | | 4-0 | | | | |
| | Penal | ties- | Yards | 5 | | | | 3-15 | | 7-89 | | | | |
| | Posse | essio | n Tim | ne | | | | 24:15 | : | 23:45 | | | | |
| | Third | -Dov | vn Co | nver | rsion | S | | 4 of 11 | 4 | of 11 | | | | |
| | Fourt | h-Do | own C | onv | ersio | ns | | 1 of 2 | | of 2 | | | | |
| | Red-Z | Zone | Scor | es-C | Chan | ces | | 0-2 | | 1-4 | | | | |
| łS | | | | | | | | Sheridan HS | | | | | | |
| | ain Lo | SS | | TD | | Avg | | Rushing | No. | | Loss | | | L |
| 22 | 61 | 6 | 55 | 0 | 14 | 2.5 | | Kelten Crow | 14 | 89 | 0 | 89 | 1 | 2 |
| 10 | | 12 | 41 | 0 | 13 | 4.1 | | Garrett Way | 11 | 66 | 1 | 65 | 0 | 2 |
| 5 | | 10 | 18 | 0 | 9 | 3.6 | | Keegan Rager | 1 | 14 | 0 | 14 | 0 | 1 |
| 1 | 2 | 0 | 2 | 0 | 2 | 2.0 | | R. Underwood | 2 | 8 | 0 | 8 | 0 | |
| C-A | \-l | Yds | s TD | Lo | ng : | Sack | | Passing | C- | -A-I | Yds | s TD | Loi | nç |
| 8-12 2-4 | | 80 24 | | | 41 12 | 1 1 | | Ty Gilbertson | 7- | 11-1 | 189 | 9 2 | | 80 |

| Receiving | No. | Yards | TD | Long |
|----------------|-----|-------|----|------|
| Aydan Riccardo | 4 | 31 | 0 | 11 |
| Hunter Sallee | 2 | 24 | 0 | 12 |
| Wyatt Dean | 2 | 6 | 0 | 4 |
| Nolan Horton | 1 | 41 | Ο | 41 |

Score

| Punting | No. | Yds | Avg | Long | In20 | ТВ |
|---------------|-----|-----|------|------|------|----|
| Nolan Horton | 2 | 81 | 40.5 | 47 | 1 | 1 |
| Kaenen Zowada | 2 | 49 | 24.5 | 26 | 0 | 0 |

| Punt Returns | No. | Yards | TD | Long |
|--------------|-----|-------|----|------|
| Clayton Zahm | 1 | -6 | 0 | 0 |

Cheyenne East HS

Keyshawn Brown

Kaenen Zowada

Nolan Horton

Wyatt Sellnow

Nolan Horton

Rushing

Passing Kaenen Zowada

| Kick Returns | No. | Yards | TD | Long |
|----------------|-----|-------|----|------|
| Keyshawn Brown | 2 | 41 | 0 | 21 |

| <u> Lackies</u> | UA-A | Total | Sacks | <u>IFL</u> |
|-----------------|------|-------|-------|------------|
| Clayton Zahm | 5-3 | 8 | 0.0 | 0.0 |
| Bobby Mathews | 6-1 | 7 | 0.0 | 2.0 |
| Anthony Pacheco | 4-1 | 5 | 0.0 | 1.0 |
| Nolan Horton | 3-1 | 4 | 0.0 | 0.0 |
| | | | | |

| Rushing | No. | Gain | Loss | Net | TD | Lg | Avg |
|-------------|-----|------|------|-----|----|----|-----|
| Kelten Crow | 14 | 89 | 0 | 89 | 1 | 20 | 6.4 |

| Kelten Crow | 14 | 89 | 0 | 89 | 1 | 20 | 6.4 |
|--------------|----|----|---|----|---|----|------|
| Garrett Way | 11 | 66 | 1 | 65 | 0 | 21 | 5.9 |
| Keegan Rager | 1 | 14 | 0 | 14 | 0 | 14 | 14.0 |
| R. Underwood | 2 | 8 | 0 | 8 | 0 | 5 | 4.0 |

21

| Passing | C-A-I | Yds | TD | Long | Sack |
|---------------|--------|-----|----|------|------|
| Ty Gilbertson | 7-11-1 | 189 | 2 | 80 | 0 |

| Receiving | No. | Yards | TD | Long |
|--------------|-----|-------|----|------|
| Breck Reed | 4 | 183 | 2 | 80 |
| Karson Chase | 1 | 4 | 0 | 4 |
| Beck Haswell | 1 | 2 | 0 | 2 |
| Garrett Way | 1 | 0 | 0 | 0 |

| Punting | No. | Yds | Avg | Long | In20 | TB |
|------------|-----|-----|------|------|------|----|
| Breck Reed | 3 | 128 | 42.7 | 57 | 0 | 0 |

| Punt Returns | No. | Yards | TD | Long |
|--------------|-----|-------|----|------|
| Karson Chase | 1 | 9 | 0 | 9 |

| Kick Returns | No. | Yards | TD | Long |
|--------------|-----|-------|----|------|
| Karson Chase | 1 | 5 | 0 | 5 |

| <u>Tackles</u> | UA-A | Total | Sacks | TFL |
|----------------|------|-------|-------|-----|
| Keegan Rager | 8-1 | 9 | 0.0 | 1.0 |
| H. Fryberger | 4-5 | 9 | 0.0 | 1.0 |
| Garrett Way | 5-1 | 6 | 0.0 | 0.0 |
| Karson Chase | 4-1 | 5 | 0.0 | 0.0 |

| Qtr | Time | Scoring Play | V-H |
|-----|-------|--|--------|
| 2nd | 05:37 | SHS - Breck Reed 80 yd pass from Ty Gilbertson (Ty Gilbertson kick), 1-80 0:13 | 0 - 7 |
| | 01:06 | SHS - Breck Reed 80 yd pass from Ty Gilbertson (Ty Gilbertson kick), 1-80 0:15 | 0 - 14 |
| 3rd | 01.12 | SHS - Kelten Crow 1 vd run (Tv Gilbertson kick) 11-73 4:19 | 0 - 21 |

Play-by-Play Summary (1st quarter) Cheyenne East HS vs Sheridan HS (Nov 16, 2024 at Laramie, Wyo.)

| *Sheridan will receiv | e kickoff | |
|-----------------------|---|-----|
| | Blake Nuse kickoff 35 yards to the SHS25, Karson Chase return 5 yards to the SHS30 | |
| | (Kaenen Zowada). | |
| 1-10 SHS 30 | | |
| 2-6 SHS 34 | | |
| 3-5 SHS 35 | | |
| 4-6 SHS 34 | , | |
| | Rodgers). | |
| | 3 plays, 4 yards, 2:29 | |
| | S drive start at 09:31. | |
| 1-10 Cehs 26 | Keyshawn Brown rush for 2 yards to the CEHS28 (Brady Hartman; H. Fryberger). | |
| 2-8 Cehs 28 | Keyshawn Brown rush for 1 yard to the CEHS29 (Garrett Way). | 5.4 |
| 3-7 Cehs 29 | Nolan Horton pass complete to Hunter Sallee for 12 yards to the CEHS41, 1ST DOWN CEHS (Ty Gilbertson). | P1 |
| 1-10 Cehs 41 | Keyshawn Brown rush for 9 yards to the 50 yardline (Karson Chase; Garrett Way). | |
| 2-1 Cehs 50 | Keyshawn Brown rush for 1 yard to the SHS49, 1ST DOWN CEHS (Samuel Huffman; H. Fryberger). | R2 |
| 1-10 SHS 49 | Keyshawn Brown rush for loss of 1 yard to the 50 yardline (Ty Gilbertson). | |
| 2-11 Cehs 50 | Keyshawn Brown rush for no gain to the 50 yardline (H. Fryberger). | |
| 3-11 Cehs 50 | Keyshawn Brown rush for 2 yards to the SHS48 (H. Fryberger; Samuel Huffman). | |
| 4-9 SHS 48 | Nolan Horton punt 47 yards to the SHS1, downed. | |
| | 8 plays, 26 yards, 4:10 | |
| SHERIDAN HS driv | | |
| 1-10 SHS 01 | Garrett Way rush for 4 yards to the SHS5 (Tanner Stehwien), PENALTY SHS holding 0 yards to the SHS1, NO PLAY. | |
| 1-10 SHS 01 | | |
| 2-10 SHS 01 | | |
| 3-8 SHS 03 | | |
| 4-8 SHS 03 | i j | |
| | 3 plays, 2 yards, 1:02 | |
| | S drive start at 04:19. | |
| 1-10 SHS 40 | Nolan Horton rush for 3 yards to the SHS37, out-of-bounds (Karson Chase). | |
| 2-7 SHS 37 | Wyatt Sellnow rush for 2 yards to the SHS35 (Keegan Rager). | |
| 3-5 SHS 35 | Keyshawn Brown rush for 3 yards to the SHS32 (Garrett Way). | |
| 4-2 SHS 32 | Nolan Horton rush for 5 yards to the SHS27, 1ST DOWN CEHS (Karson Chase). | R3 |
| 1-10 SHS 27 | Keyshawn Brown rush for no gain to the SHS27, fumble forced by Beck Haswell, fumble by | |
| | Keyshawn Brown recovered by SHS Garrett Way at SHS25. | |
| | 5 plays, 15 yards, 1:42 | |
| SHERIDAN HS driv | | |
| 1-10 SHS 25 | Chance Morris rush for 2 yards to the SHS27 (Wyatt Sellnow). | |
| 2-8 SHS 27 | | R1 |
| 1-10 SHS 47 | | |
| | holding 9 yards to the SHS38, NO PLAY. | |
| 1-19 SHS 38 | | |
| 2-5 Cehs 48 | , , , , , , , , , , , , , , , , , , , | |
| 3-3 Cehs 46 | | R2 |
| | END OF 1st QUARTER: Sheridan HS 0, Cheyenne East HS 0 | |
| | | |
| | Time 1st Downs Conversions | |

| | | Time | | 1st D | owns | 5 | Conve | rsions | | | |
|------------------|-------|-------|---|-------|------|---|-------|--------|---------|----------|-----------|
| Quarter Summary | Score | Poss | R | Р | X | Т | 3rd | 4th | Rushing | Passing | Penalties |
| Cheyenne East HS | 0 | 05:52 | 2 | 1 | 0 | 3 | 1-3 | 1-1 | 12-29 | 1-1-0-12 | 0-0 |
| Sheridan HS | 0 | 06:08 | 2 | 0 | 0 | 2 | 0-2 | 0-0 | 8-61 | 1-3-0-4 | 2-9 |

Play-by-Play Summary (2nd quarter) Cheyenne East HS vs Sheridan HS (Nov 16, 2024 at Laramie, Wyo.)

| 1-10 Cehs 25 St | tart of 2nd quarter, clock 12:00. | |
|---|--|-----|
| | elten Crow rush for 4 yards to the CEHS21 (Steele Hamilton). | |
| | arrett Way rush for 2 yards to the CEHS19 (Hunter Sallee; Nolan Horton). y Gilbertson pass complete to Beck Haswell for 2 yards to the CEHS17 (Clayton Zahm). | |
| | y Gilbertson rush for loss of 9 yards to the CEHS26, fumble by Ty Gilbertson recovered | |
| | y SHS Ty Gilbertson at CEHS26. | |
| _ | 9 plays, 49 yards, 4:36 | |
| CHEYENNE EAST HS drive | | |
| | Horton rush for 5 yards to the CEHS31, out-of-bounds (Karson Chase). awn Brown rush for 5 yards to the CEHS36, 1ST DOWN CEHS (Keegan Rager). | R4 |
| 3 | Horton rush for loss of 1 yard to the CEHS35 (H. Fryberger). | Κ4 |
| | awn Brown rush for 14 yards to the CEHS49, 1ST DOWN CEHS (Breck Reed). | R5 |
| | awn Brown rush for 3 yards to the SHS48 (Garrett Way). | |
| | awn Brown rush for no gain to the SHS48 (Beck Haswell). | Б. |
| | Horton rush for 12 yards to the SHS36, 1ST DOWN CEHS (Andrew Stewart; H. Fryberger). awn Brown rush for 1 yard to the SHS35 (H. Fryberger; Kelten Crow). | R6 |
| 3 | awn Brown rush for 1 yard to the SHS34 (Keegan Rager). | |
| | Horton pass incomplete to Clayton Zahm. | |
| | ut Cheyenne East HS, clock 05:57. | |
| 4-8 SHS 34 Nolan | Horton punt 34 yards to the SHSO, touchback. | |
| SHERI DAN HS drive start | 10 plays, 40 yards, 4:11 | |
| | y Gilbertson pass complete to Breck Reed for 80 yards to the CEHSO, 1ST DOWN SHS, | P3 |
| T | OUCHDOWN, clock 05:37. | |
| 1-G Cehs 03 Tv | y Gilbertson kick attempt good. | |
| | Sheridan HS 7, Cheyenne East HS 0 | |
| В | <i>1 play, 80 yards, 0:13</i> eck Haswell kickoff 60 yards to the CEHSO, touchback. | |
| CHEYENNE EAST HS drive | | |
| | awn Brown rush for 4 yards to the CEHS24 (Garrett Way). | |
| | Horton pass complete to Keyshawn Brown for 4 yards to the CEHS28 (Karson Chase), | X7 |
| | TY SHS holding 10 yards to the CEHS34, 1ST DOWN CEHS, NO PLAY. Horton rush for 13 yards to the CEHS47, 1ST DOWN CEHS (Keegan Rager). | R8 |
| | Horton pass complete to Hunter Sallee for 12 yards to the SHS41, 1ST DOWN CEHS | P9 |
| | Green). | |
| | Horton rush for 9 yards to the SHS32 (Kelten Crow), PENALTY SHS illegal helmet | X10 |
| contact 1-10 SHS 17 1st an | ct 15 yards to the SHS17, 1ST DOWN CEHS. | |
| | Horton rush for loss of 4 yards to the SHS21 (Beck Haswell). | |
| | awn Brown rush for loss of 5 yards to the SHS26 (Keegan Rager). | |
| | ut Cheyenne East HS, clock 01:38. | |
| | Horton pass incomplete to Hunter Sallee, PENALTY CEHS illegal forward pass 0 yards | |
| | SHS26, NO PLAY. en Zowada pass complete to Hunter Sallee for 13 yards to the SHS13, PENALTY SHS pass | |
| | erence 10 yards to the SHS16, NO PLAY. | |
| 3-9 SHS 16 4th an | | |
| 4-9 SHS 16 Nolan | Horton field goal attempt from 33 MISSED - wide left, spot at SHS20, clock 01:21. | |
| CUEDIDAN IIC daine et est | 7 plays, 64 yards, 4:16 | |
| SHERIDAN HS drive start 1-10 SHS 20 TV | y Gilbertson pass complete to Breck Reed for 80 yards to the CEHSO, 1ST DOWN SHS, | P4 |
| | OUCHDOWN, clock 01:06. | 14 |
| | y Gilbertson kick attempt good. | |
| | Sheridan HS 14, Cheyenne East HS 0 | |
| R | <i>1 play, 80 yards, 0:15</i> eck Haswell kickoff 60 yards to the CEHSO, touchback. | |
| CHEYENNE EAST HS drive | | |
| 1-10 Cehs 20 Kaene | en Zowada pass incomplete to Wyatt Dean (Breck Reed). | |
| | en Zowada pass complete to Aydan Riccardo for 10 yards to the CEHS30, 1ST DOWN CEHS, | P11 |
| | -bounds. | |
| | en Zowada rush for 9 yards to the CEHS39, fumble forced by Ryan Taylor, fumble by en Zowada recovered by SHS Kelten Crow at CEHS39. | |
| Raene | 3 plays, 19 yards, 0:18 | |
| SHERIDAN HS drive start | at 00:48. | |
| | y Gilbertson pass incomplete to Breck Reed (Anthony Pacheco). | |
| | y Gilbertson rush for loss of 7 yards to the CEHS46, fumble by Ty Gilbertson recovered y SHS Ty Gilbertson at CEHS46. | |
| | y Gilbertson rush for 10 yards to the CEHS36 (Anthony Pacheco; Clayton Zahm). | |
| | nd of half, clock 00:00. | |
| | 3 plays 3 yards 0:48 | |

3 plays, 3 yards, 0:48

Play-by-Play Summary (2nd quarter) Cheyenne East HS vs Sheridan HS (Nov 16, 2024 at Laramie, Wyo.)

END OF 2nd QUARTER: Sheridan HS 14, Cheyenne East HS 0

| | | Time | | 1st D | owns | 6 | Convers | sions | | | |
|------------------|-------|-------|---|-------|------|---|---------|-------|---------|-----------|-----------|
| Quarter Summary | Score | Poss | R | Р | Χ | Т | 3rd | 4th | Rushing | Passing | Penalties |
| Cheyenne East HS | 0 | 08:45 | 4 | 2 | 2 | 8 | 1-2 | 0-0 | 15-66 | 2-4-0-22 | 1-0 |
| Sheridan HS | 14 | 03:15 | 0 | 2 | 0 | 2 | 0-2 | 0-1 | 5-0 | 3-4-0-162 | 3-35 |

Play-by-Play Summary (3rd quarter) Cheyenne East HS vs Sheridan HS (Nov 16, 2024 at Laramie, Wyo.)

Start of 3rd quarter, clock 12:00, SHS ball on SHS40.

| Beck Haswell kickoff 55 yards to the CEHS5 | , Keyshawn Brown return 21 yards to the CEHS26 |
|--|--|
| (Andrew Stewart). | |

| | (Andrew Stewart). | |
|-------------------|--|------|
| CHEYENNE EAST HS | drive start at 12:00. | |
| 1-10 Cehs 26 | Keyshawn Brown rush for 3 yards to the CEHS29 (Ty Gilbertson). | |
| 2-7 Cehs 29 | Keyshawn Brown rush for 2 yards to the CEHS31 (Garrett Way). | |
| 3-5 Cehs 31 | Nolan Horton rush for 6 yards to the CEHS37, 1ST DOWN CEHS, out-of-bounds (Ryan Taylor). | R12 |
| 1-10 Cehs 37 | Nolan Horton pass incomplete. | |
| 2-10 Cehs 37 | Keyshawn Brown rush for 3 yards to the CEHS40 (Samuel Huffman; Keegan Rager). | |
| 3-7 Cehs 40 | Kaenen Zowada pass complete to Keyshawn Brown for 2 yards to the CEHS42 (Ty | |
| | Gilbertson; Kelten Crow). | |
| 4-5 Cehs 42 | Kaenen Zowada punt 23 yards to the SHS35, out-of-bounds. | |
| | 6 plays, 16 yards, 3:00 | |
| SHERIDAN HS drive | | |
| 1-10 SHS 35 | Ty Gilbertson rush for loss of 7 yards to the SHS28, fumble by Ty Gilbertson recovered by | |
| | SHS Ty Gilbertson at SHS28. | |
| 2-17 SHS 28 | Kelten Crow rush for 3 yards to the SHS31 (Anthony Pacheco). | |
| 3-14 SHS 31 | Ty Gilbertson pass intercepted by Wyatt Dean at the SHS27, Wyatt Dean return 0 yards to | |
| | the SHS27. | |
| | 3 plays, minus 4 yards, 1:23 | |
| | drive start at 07:37. | |
| | Keyshawn Brown rush for 3 yards to the SHS24 (Kelten Crow). | |
| | Keyshawn Brown rush for 2 yards to the SHS22 (Kelten Crow). | |
| | Nolan Horton sacked for loss of 7 yards to the SHS29 (Samuel Huffman). | |
| 4-12 SHS 29 | Kaenen Zowada pass complete to Wyatt Dean for 2 yards to the SHS27 (H. Fryberger). | |
| | 4 plays, 0 yards, 2:06 | |
| SHERIDAN HS drive | | |
| 1-10 SHS 27 | Chance Morris rush for loss of 2 yards to the SHS25 (Bobby Mathews). | |
| 2-12 SHS 25 | Kelten Crow rush for 10 yards to the SHS35 (Camden Hassler). | D.F. |
| 3-2 SHS 35 | Garrett Way rush for 6 yards to the SHS41, 1ST DOWN SHS (Bobby Mathews). | R5 |
| 1-10 SHS 41 | Kelten Crow rush for 12 yards to the CEHS47, 1ST DOWN SHS, out-of-bounds (Bobby Mathews). | R6 |
| 1-10 Cehs 47 | PENALTY SHS false start 5 yards to the SHS48. | |
| 1-15 SHS 48 | Garrett Way rush for 7 yards to the CEHS45 (Nolan Horton). | |
| 2-8 Cehs 45 | Garrett Way rush for 6 yards to the CEHS39 (Tanner Stehwien). | D.7 |
| 3-2 Cehs 39 | Garrett Way rush for 2 yards to the CEHS37, 1ST DOWN SHS (Wyatt Dean; Clayton Zahm). | R7 |
| 1-10 Cehs 37 | Ty Gilbertson pass complete to Breck Reed for 16 yards to the CEHS21, 1ST DOWN SHS (R. | P8 |
| 1 10 Caba 21 | Johnson). | DO |
| 1-10 Cehs 21 | Kelten Crow rush for 16 yards to the CEHS5, 1ST DOWN SHS, out-of-bounds (Steele Hamilton). | R9 |
| 1-G Cehs 05 | Kelten Crow rush for 4 yards to the CEHS1 (Dane Wilcox). | |
| 2-G Cehs 01 | Kelten Crow rush for 1 yard to the CEHSO, TOUCHDOWN, clock 01:12. | |
| 1-G Cehs 03 | Ty Gilbertson kick attempt good. | |
| | Sheridan HS 21, Cheyenne East HS 0 11 plays, 73 yards, 4:19 | |
| | Beck Haswell kickoff 59 yards to the CEHS1, Keyshawn Brown return 20 yards to the CEHS21 | |
| | (Braxten Crow), PENALTY CEHS holding 10 yards to the CEHS11, 1st and 10, CEHS ball on | |
| | CEHS11. | |
| CHEYENNE FAST HS | drive start at 01:12 | |

CH

| CHEYENNE EAST I | HS drive start at 01:12. | |
|-----------------|--|-----|
| 1-10 Cehs 11 | Kaenen Zowada pass incomplete to Aydan Riccardo. | |
| 2-10 Cehs 11 | Kaenen Zowada pass complete to Aydan Riccardo for 9 yards to the CEHS20 (Rudy Green). | |
| 3-1 Cehs 20 | Kaenen Zowada rush for 9 yards to the CEHS29, 1ST DOWN CEHS, out-of-bounds (Karson Chase). | R13 |
| 1-10 Cehs 29 | Kaenen Zowada pass complete to Aydan Riccardo for 11 yards to the CEHS40, 1ST DOWN CEHS. | P14 |
| 1-10 Cehs 40 | Kaenen Zowada pass complete to Nolan Horton for 41 yards to the SHS19, 1ST DOWN CEHS. | P15 |
| | END OF 3rd QUARTER: Sheridan HS 21, Cheyenne East HS 0 | |
| | | |

| | | Time | | 1st D | owns | ; | Conver | sions | | | |
|------------------|-------|-------|---|-------|------|---|--------|-------|---------|----------|-----------|
| Quarter Summary | Score | Poss | R | Р | Χ | Т | 3rd | 4th | Rushing | Passing | Penalties |
| Cheyenne East HS | - | 06:18 | 2 | 2 | 0 | 4 | 1 0 | 0-1 | 8-21 | 5-7-0-65 | 1-10 |
| Sheridan HS | 7 | 05:42 | 4 | 1 | 0 | 5 | 2-3 | 0-0 | 12-58 | 1-2-1-16 | 1-5 |

Play-by-Play Summary (4th quarter) Cheyenne East HS vs Sheridan HS (Nov 16, 2024 at Laramie, Wyo.)

| 1-10 SHS 19 | Start of 4th quarter, clock 12:00. | |
|------------------------------|---|-----|
| 1-10 SHS 19 | Kaenen Zowada pass intercepted by Breck Reed at the SHS8, Breck Reed return 15 yards to | |
| | the SHS23 (Wyatt Dean; Lance Davis). 6 plays, 70 yards, 1:29 | |
| SHERIDAN HS drive | , | |
| 1-10 SHS 23 | | |
| 2-8 SHS 25 | | |
| 3-10 SHS 23 | | |
| | PENALTY SHS ineligible downfield on pass declined. | |
| 4-10 SHS 23 | , | |
| | 3 plays, 0 yards, 2:01 | |
| | S drive start at 09:42. | |
| 1-10 Cehs 20 | Kaenen Zowada sacked for loss of 10 yards to the CEHS10 (Chance Morris). | |
| 2-20 Cehs 10 3-19 Cehs 11 | Kaenen Zowada pass complete to Aydan Riccardo for 1 yard to the CEHS11 (Keegan Rager). PENALTY CEHS false start 5 yards to the CEHS6. | |
| 3-19 Cens 11 3-24 Cehs 06 | Kaenen Zowada rush for 2 yards to the CEHS8 (H. Fryberger). | |
| 4-22 Cehs 08 | Kaenen Zowada rush for 2 yards to the CEHS34, Karson Chase return 9 yards to the CEHS25, | |
| 4 22 Octis 00 | clock 07:25, PENALTY SHS holding 40 yards to the SHS35, 1st and 10, SHS ball on CEHS35. | |
| | 3 plays, minus 12 yards, 5:10 | |
| 1-10 Cehs 35 | | |
| 2-9 Cehs 34 | Garrett Way rush for 18 yards to the CEHS16, 1ST DOWN SHS (Tanner Stehwien). | R10 |
| 1-10 Cehs 16 | · , , | |
| 2-10 Cehs 16 | , , | |
| 2-10 Cehs 16 | y , , , , , , , , , , , , , , , , , , , | |
| 3-3 Cehs 09 | (Clayton Zahm). Garrett Way rush for 2 yards to the CEHS7 (Troy Speakman). | |
| 4-1 Cehs 07 | | |
| 4-1 CC13 07 | CEHS16. | |
| | 6 plays, 19 yards, 0:00 | |
| CHEYENNE EAST H | S drive start at 04:32. | |
| 1-10 Cehs 16 | Kaenen Zowada pass incomplete to Nolan Horton. | |
| 2-10 Cehs 16 | Kaenen Zowada pass complete to Wyatt Dean for 4 yards to the CEHS20 (Keegan Rager). | |
| 3-6 Cehs 20 | Kaenen Zowada rush for 5 yards to the CEHS25, fumble forced by Keegan Rager, fumble by | |
| | Kaenen Zowada recovered by SHS Andrew Stewart at CEHS28. | |
| SHERIDAN HS drive | 3 plays, 12 yards, 0:46 | |
| 1-10 Cehs 28 | | |
| 2-4 Cehs 22 | | R11 |
| 1-10 Cehs 18 | | |
| 2-6 Cehs 14 | | |
| 3-2 Cehs 10 | , | R12 |
| 1-G Cehs 07 | | |
| 2-G Cehs 02 | | |
| | End of game, clock 00:00. | |
| | 7 plays, 25 yards, 3:46 FINAL SCORE: Sheridan HS 21, Cheyenne East HS 0 | |
| | THIME SOUNCE SHOULD LIFE OF CONTROL LAST HIS U | |
| | Time 1st Downs Conversions | |

| | | Time | | 1st D | owns | 3 | Conver | sions | | | |
|------------------|-------|-------|---|-------|------|---|--------|-------|---------|---------|-----------|
| Quarter Summary | Score | Poss | R | Р | Χ | Т | 3rd | 4th | Rushing | Passing | Penalties |
| Cheyenne East HS | 0 | 06:13 | 0 | 0 | 0 | 0 | 0-2 | 0-0 | 3-0 | 2-4-1-5 | 1-5 |
| Sheridan HS | 0 | 05:47 | 3 | 0 | 0 | 3 | 1-3 | 0-1 | 14-37 | 2-2-0-7 | 1-40 |